

Global Wet Glue Labeling Machine Market Growth 2024-2030

https://marketpublishers.com/r/GCFF4564B612EN.html

Date: October 2024

Pages: 116

Price: US\$ 3,660.00 (Single User License)

ID: GCFF4564B612EN

Abstracts

The report requires updating with new data and is sent in 48 hours after order is placed.

According to our LPI (LP Information) latest study, the global Wet Glue Labeling Machine market size was valued at US\$ million in 2023. With growing demand in downstream market, the Wet Glue Labeling Machine is forecast to a readjusted size of US\$ million by 2030 with a CAGR of % during review period.

The research report highlights the growth potential of the global Wet Glue Labeling Machine market. Wet Glue Labeling Machine are expected to show stable growth in the future market. However, product differentiation, reducing costs, and supply chain optimization remain crucial for the widespread adoption of Wet Glue Labeling Machine. Market players need to invest in research and development, forge strategic partnerships, and align their offerings with evolving consumer preferences to capitalize on the immense opportunities presented by the Wet Glue Labeling Machine market.

Key Features:

The report on Wet Glue Labeling Machine market reflects various aspects and provide valuable insights into the industry.

Market Size and Growth: The research report provide an overview of the current size and growth of the Wet Glue Labeling Machine market. It may include historical data, market segmentation by Type (e.g., Paper, Plastic), and regional breakdowns.

Market Drivers and Challenges: The report can identify and analyse the factors driving the growth of the Wet Glue Labeling Machine market, such as government regulations,



environmental concerns, technological advancements, and changing consumer preferences. It can also highlight the challenges faced by the industry, including infrastructure limitations, range anxiety, and high upfront costs.

Competitive Landscape: The research report provides analysis of the competitive landscape within the Wet Glue Labeling Machine market. It includes profiles of key players, their market share, strategies, and product offerings. The report can also highlight emerging players and their potential impact on the market.

Technological Developments: The research report can delve into the latest technological developments in the Wet Glue Labeling Machine industry. This include advancements in Wet Glue Labeling Machine technology, Wet Glue Labeling Machine new entrants, Wet Glue Labeling Machine new investment, and other innovations that are shaping the future of Wet Glue Labeling Machine.

Downstream Procumbent Preference: The report can shed light on customer procumbent behaviour and adoption trends in the Wet Glue Labeling Machine market. It includes factors influencing customer 'purchasing decisions, preferences for Wet Glue Labeling Machine product.

Government Policies and Incentives: The research report analyse the impact of government policies and incentives on the Wet Glue Labeling Machine market. This may include an assessment of regulatory frameworks, subsidies, tax incentives, and other measures aimed at promoting Wet Glue Labeling Machine market. The report also evaluates the effectiveness of these policies in driving market growth.

Environmental Impact and Sustainability: The research report assess the environmental impact and sustainability aspects of the Wet Glue Labeling Machine market.

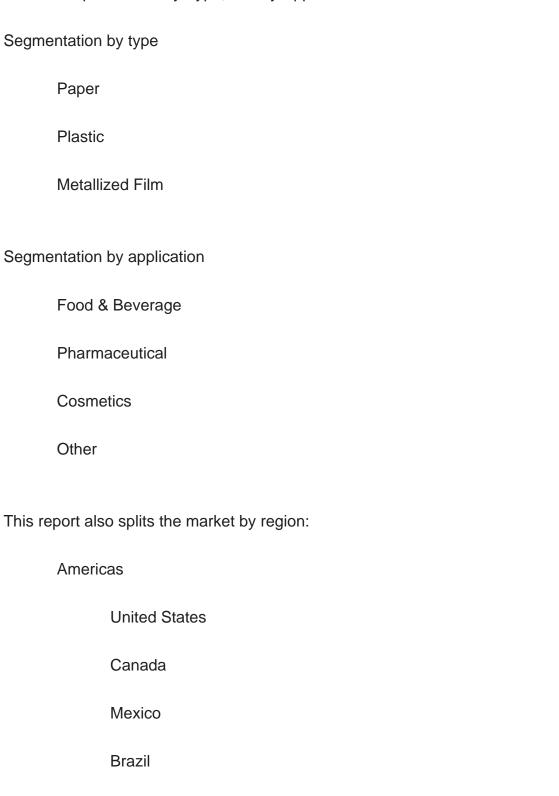
Market Forecasts and Future Outlook: Based on the analysis conducted, the research report provide market forecasts and outlook for the Wet Glue Labeling Machine industry. This includes projections of market size, growth rates, regional trends, and predictions on technological advancements and policy developments.

Recommendations and Opportunities: The report conclude with recommendations for industry stakeholders, policymakers, and investors. It highlights potential opportunities for market players to capitalize on emerging trends, overcome challenges, and contribute to the growth and development of the Wet Glue Labeling Machine market.

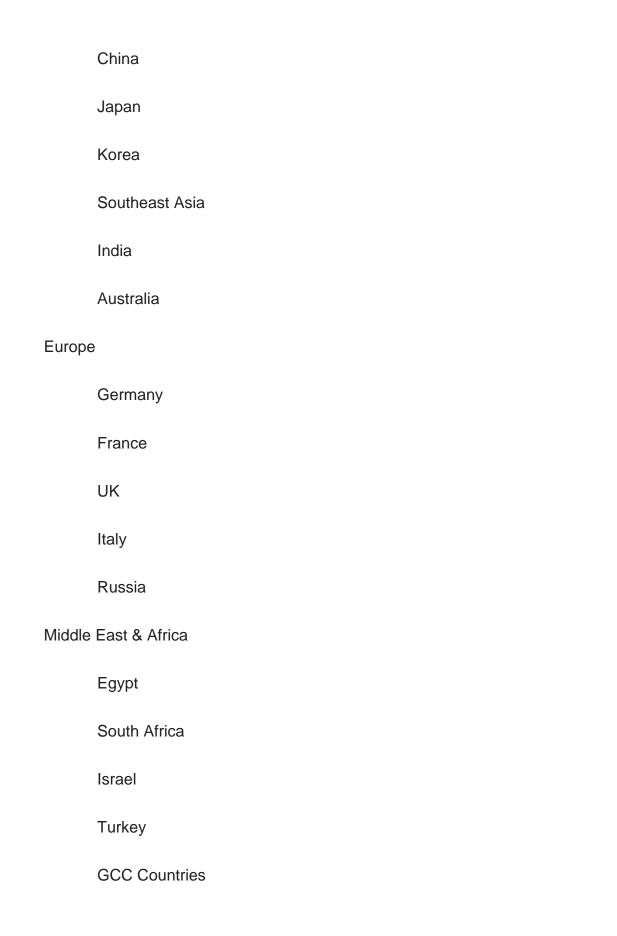


Market Segmentation:

Wet Glue Labeling Machine market is split by Type and by Application. For the period 2019-2030, the growth among segments provides accurate calculations and forecasts for consumption value by Type, and by Application in terms of volume and value.



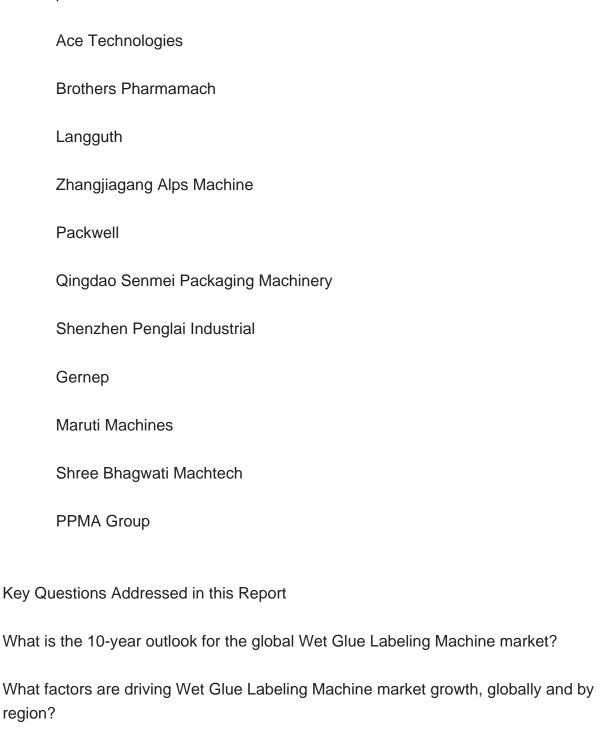




The below companies that are profiled have been selected based on inputs gathered



from primary experts and analyzing the company's coverage, product portfolio, its market penetration.



Which technologies are poised for the fastest growth by market and region?

How does Wet Glue Labeling Machine break out type, application?

How do Wet Glue Labeling Machine market opportunities vary by end market size?



Contents

1 SCOPE OF THE REPORT

- 1.1 Market Introduction
- 1.2 Years Considered
- 1.3 Research Objectives
- 1.4 Market Research Methodology
- 1.5 Research Process and Data Source
- 1.6 Economic Indicators
- 1.7 Currency Considered
- 1.8 Market Estimation Caveats

2 EXECUTIVE SUMMARY

- 2.1 World Market Overview
 - 2.1.1 Global Wet Glue Labeling Machine Annual Sales 2019-2030
- 2.1.2 World Current & Future Analysis for Wet Glue Labeling Machine by Geographic Region, 2019, 2023 & 2030
- 2.1.3 World Current & Future Analysis for Wet Glue Labeling Machine by Country/Region, 2019, 2023 & 2030
- 2.2 Wet Glue Labeling Machine Segment by Type
 - 2.2.1 Paper
 - 2.2.2 Plastic
 - 2.2.3 Metallized Film
- 2.3 Wet Glue Labeling Machine Sales by Type
- 2.3.1 Global Wet Glue Labeling Machine Sales Market Share by Type (2019-2024)
- 2.3.2 Global Wet Glue Labeling Machine Revenue and Market Share by Type (2019-2024)
- 2.3.3 Global Wet Glue Labeling Machine Sale Price by Type (2019-2024)
- 2.4 Wet Glue Labeling Machine Segment by Application
 - 2.4.1 Food & Beverage
 - 2.4.2 Pharmaceutical
 - 2.4.3 Cosmetics
 - 2.4.4 Other
- 2.5 Wet Glue Labeling Machine Sales by Application
- 2.5.1 Global Wet Glue Labeling Machine Sale Market Share by Application (2019-2024)
- 2.5.2 Global Wet Glue Labeling Machine Revenue and Market Share by Application



(2019-2024)

2.5.3 Global Wet Glue Labeling Machine Sale Price by Application (2019-2024)

3 GLOBAL WET GLUE LABELING MACHINE BY COMPANY

- 3.1 Global Wet Glue Labeling Machine Breakdown Data by Company
 - 3.1.1 Global Wet Glue Labeling Machine Annual Sales by Company (2019-2024)
- 3.1.2 Global Wet Glue Labeling Machine Sales Market Share by Company (2019-2024)
- 3.2 Global Wet Glue Labeling Machine Annual Revenue by Company (2019-2024)
 - 3.2.1 Global Wet Glue Labeling Machine Revenue by Company (2019-2024)
- 3.2.2 Global Wet Glue Labeling Machine Revenue Market Share by Company (2019-2024)
- 3.3 Global Wet Glue Labeling Machine Sale Price by Company
- 3.4 Key Manufacturers Wet Glue Labeling Machine Producing Area Distribution, Sales Area, Product Type
 - 3.4.1 Key Manufacturers Wet Glue Labeling Machine Product Location Distribution
 - 3.4.2 Players Wet Glue Labeling Machine Products Offered
- 3.5 Market Concentration Rate Analysis
 - 3.5.1 Competition Landscape Analysis
 - 3.5.2 Concentration Ratio (CR3, CR5 and CR10) & (2019-2024)
- 3.6 New Products and Potential Entrants
- 3.7 Mergers & Acquisitions, Expansion

4 WORLD HISTORIC REVIEW FOR WET GLUE LABELING MACHINE BY GEOGRAPHIC REGION

- 4.1 World Historic Wet Glue Labeling Machine Market Size by Geographic Region (2019-2024)
- 4.1.1 Global Wet Glue Labeling Machine Annual Sales by Geographic Region (2019-2024)
- 4.1.2 Global Wet Glue Labeling Machine Annual Revenue by Geographic Region (2019-2024)
- 4.2 World Historic Wet Glue Labeling Machine Market Size by Country/Region (2019-2024)
 - 4.2.1 Global Wet Glue Labeling Machine Annual Sales by Country/Region (2019-2024)
- 4.2.2 Global Wet Glue Labeling Machine Annual Revenue by Country/Region (2019-2024)
- 4.3 Americas Wet Glue Labeling Machine Sales Growth



- 4.4 APAC Wet Glue Labeling Machine Sales Growth
- 4.5 Europe Wet Glue Labeling Machine Sales Growth
- 4.6 Middle East & Africa Wet Glue Labeling Machine Sales Growth

5 AMERICAS

- 5.1 Americas Wet Glue Labeling Machine Sales by Country
 - 5.1.1 Americas Wet Glue Labeling Machine Sales by Country (2019-2024)
 - 5.1.2 Americas Wet Glue Labeling Machine Revenue by Country (2019-2024)
- 5.2 Americas Wet Glue Labeling Machine Sales by Type
- 5.3 Americas Wet Glue Labeling Machine Sales by Application
- 5.4 United States
- 5.5 Canada
- 5.6 Mexico
- 5.7 Brazil

6 APAC

- 6.1 APAC Wet Glue Labeling Machine Sales by Region
 - 6.1.1 APAC Wet Glue Labeling Machine Sales by Region (2019-2024)
 - 6.1.2 APAC Wet Glue Labeling Machine Revenue by Region (2019-2024)
- 6.2 APAC Wet Glue Labeling Machine Sales by Type
- 6.3 APAC Wet Glue Labeling Machine Sales by Application
- 6.4 China
- 6.5 Japan
- 6.6 South Korea
- 6.7 Southeast Asia
- 6.8 India
- 6.9 Australia
- 6.10 China Taiwan

7 EUROPE

- 7.1 Europe Wet Glue Labeling Machine by Country
 - 7.1.1 Europe Wet Glue Labeling Machine Sales by Country (2019-2024)
 - 7.1.2 Europe Wet Glue Labeling Machine Revenue by Country (2019-2024)
- 7.2 Europe Wet Glue Labeling Machine Sales by Type
- 7.3 Europe Wet Glue Labeling Machine Sales by Application
- 7.4 Germany



- 7.5 France
- 7.6 UK
- 7.7 Italy
- 7.8 Russia

8 MIDDLE EAST & AFRICA

- 8.1 Middle East & Africa Wet Glue Labeling Machine by Country
 - 8.1.1 Middle East & Africa Wet Glue Labeling Machine Sales by Country (2019-2024)
- 8.1.2 Middle East & Africa Wet Glue Labeling Machine Revenue by Country (2019-2024)
- 8.2 Middle East & Africa Wet Glue Labeling Machine Sales by Type
- 8.3 Middle East & Africa Wet Glue Labeling Machine Sales by Application
- 8.4 Egypt
- 8.5 South Africa
- 8.6 Israel
- 8.7 Turkey
- 8.8 GCC Countries

9 MARKET DRIVERS, CHALLENGES AND TRENDS

- 9.1 Market Drivers & Growth Opportunities
- 9.2 Market Challenges & Risks
- 9.3 Industry Trends

10 MANUFACTURING COST STRUCTURE ANALYSIS

- 10.1 Raw Material and Suppliers
- 10.2 Manufacturing Cost Structure Analysis of Wet Glue Labeling Machine
- 10.3 Manufacturing Process Analysis of Wet Glue Labeling Machine
- 10.4 Industry Chain Structure of Wet Glue Labeling Machine

11 MARKETING, DISTRIBUTORS AND CUSTOMER

- 11.1 Sales Channel
 - 11.1.1 Direct Channels
 - 11.1.2 Indirect Channels
- 11.2 Wet Glue Labeling Machine Distributors
- 11.3 Wet Glue Labeling Machine Customer



12 WORLD FORECAST REVIEW FOR WET GLUE LABELING MACHINE BY GEOGRAPHIC REGION

- 12.1 Global Wet Glue Labeling Machine Market Size Forecast by Region
 - 12.1.1 Global Wet Glue Labeling Machine Forecast by Region (2025-2030)
- 12.1.2 Global Wet Glue Labeling Machine Annual Revenue Forecast by Region (2025-2030)
- 12.2 Americas Forecast by Country
- 12.3 APAC Forecast by Region
- 12.4 Europe Forecast by Country
- 12.5 Middle East & Africa Forecast by Country
- 12.6 Global Wet Glue Labeling Machine Forecast by Type
- 12.7 Global Wet Glue Labeling Machine Forecast by Application

13 KEY PLAYERS ANALYSIS

- 13.1 Ace Technologies
 - 13.1.1 Ace Technologies Company Information
- 13.1.2 Ace Technologies Wet Glue Labeling Machine Product Portfolios and Specifications
- 13.1.3 Ace Technologies Wet Glue Labeling Machine Sales, Revenue, Price and Gross Margin (2019-2024)
 - 13.1.4 Ace Technologies Main Business Overview
 - 13.1.5 Ace Technologies Latest Developments
- 13.2 Brothers Pharmamach
 - 13.2.1 Brothers Pharmamach Company Information
- 13.2.2 Brothers Pharmamach Wet Glue Labeling Machine Product Portfolios and Specifications
- 13.2.3 Brothers Pharmamach Wet Glue Labeling Machine Sales, Revenue, Price and Gross Margin (2019-2024)
 - 13.2.4 Brothers Pharmamach Main Business Overview
 - 13.2.5 Brothers Pharmamach Latest Developments
- 13.3 Langguth
 - 13.3.1 Langguth Company Information
 - 13.3.2 Langguth Wet Glue Labeling Machine Product Portfolios and Specifications
- 13.3.3 Langguth Wet Glue Labeling Machine Sales, Revenue, Price and Gross Margin (2019-2024)
 - 13.3.4 Langguth Main Business Overview



- 13.3.5 Langguth Latest Developments
- 13.4 Zhangjiagang Alps Machine
 - 13.4.1 Zhangjiagang Alps Machine Company Information
- 13.4.2 Zhangjiagang Alps Machine Wet Glue Labeling Machine Product Portfolios and Specifications
- 13.4.3 Zhangjiagang Alps Machine Wet Glue Labeling Machine Sales, Revenue, Price and Gross Margin (2019-2024)
 - 13.4.4 Zhangjiagang Alps Machine Main Business Overview
 - 13.4.5 Zhangjiagang Alps Machine Latest Developments
- 13.5 Packwell
 - 13.5.1 Packwell Company Information
 - 13.5.2 Packwell Wet Glue Labeling Machine Product Portfolios and Specifications
- 13.5.3 Packwell Wet Glue Labeling Machine Sales, Revenue, Price and Gross Margin (2019-2024)
 - 13.5.4 Packwell Main Business Overview
 - 13.5.5 Packwell Latest Developments
- 13.6 Qingdao Senmei Packaging Machinery
- 13.6.1 Qingdao Senmei Packaging Machinery Company Information
- 13.6.2 Qingdao Senmei Packaging Machinery Wet Glue Labeling Machine Product Portfolios and Specifications
- 13.6.3 Qingdao Senmei Packaging Machinery Wet Glue Labeling Machine Sales, Revenue, Price and Gross Margin (2019-2024)
- 13.6.4 Qingdao Senmei Packaging Machinery Main Business Overview
- 13.6.5 Qingdao Senmei Packaging Machinery Latest Developments
- 13.7 Shenzhen Penglai Industrial
 - 13.7.1 Shenzhen Penglai Industrial Company Information
- 13.7.2 Shenzhen Penglai Industrial Wet Glue Labeling Machine Product Portfolios and Specifications
- 13.7.3 Shenzhen Penglai Industrial Wet Glue Labeling Machine Sales, Revenue, Price and Gross Margin (2019-2024)
 - 13.7.4 Shenzhen Penglai Industrial Main Business Overview
 - 13.7.5 Shenzhen Penglai Industrial Latest Developments
- 13.8 Gernep
- 13.8.1 Gernep Company Information
- 13.8.2 Gernep Wet Glue Labeling Machine Product Portfolios and Specifications
- 13.8.3 Gernep Wet Glue Labeling Machine Sales, Revenue, Price and Gross Margin (2019-2024)
 - 13.8.4 Gernep Main Business Overview
 - 13.8.5 Gernep Latest Developments



- 13.9 Maruti Machines
 - 13.9.1 Maruti Machines Company Information
- 13.9.2 Maruti Machines Wet Glue Labeling Machine Product Portfolios and Specifications
- 13.9.3 Maruti Machines Wet Glue Labeling Machine Sales, Revenue, Price and Gross Margin (2019-2024)
 - 13.9.4 Maruti Machines Main Business Overview
 - 13.9.5 Maruti Machines Latest Developments
- 13.10 Shree Bhagwati Machtech
- 13.10.1 Shree Bhagwati Machtech Company Information
- 13.10.2 Shree Bhagwati Machtech Wet Glue Labeling Machine Product Portfolios and Specifications
- 13.10.3 Shree Bhagwati Machtech Wet Glue Labeling Machine Sales, Revenue, Price and Gross Margin (2019-2024)
 - 13.10.4 Shree Bhagwati Machtech Main Business Overview
 - 13.10.5 Shree Bhagwati Machtech Latest Developments
- 13.11 PPMA Group
 - 13.11.1 PPMA Group Company Information
- 13.11.2 PPMA Group Wet Glue Labeling Machine Product Portfolios and Specifications
- 13.11.3 PPMA Group Wet Glue Labeling Machine Sales, Revenue, Price and Gross Margin (2019-2024)
 - 13.11.4 PPMA Group Main Business Overview
 - 13.11.5 PPMA Group Latest Developments

14 RESEARCH FINDINGS AND CONCLUSION



List Of Tables

LIST OF TABLES

- Table 1. Wet Glue Labeling Machine Annual Sales CAGR by Geographic Region (2019, 2023 & 2030) & (\$ millions)
- Table 2. Wet Glue Labeling Machine Annual Sales CAGR by Country/Region (2019, 2023 & 2030) & (\$ millions)
- Table 3. Major Players of Paper
- Table 4. Major Players of Plastic
- Table 5. Major Players of Metallized Film
- Table 6. Global Wet Glue Labeling Machine Sales by Type (2019-2024) & (K Units)
- Table 7. Global Wet Glue Labeling Machine Sales Market Share by Type (2019-2024)
- Table 8. Global Wet Glue Labeling Machine Revenue by Type (2019-2024) & (\$ million)
- Table 9. Global Wet Glue Labeling Machine Revenue Market Share by Type (2019-2024)
- Table 10. Global Wet Glue Labeling Machine Sale Price by Type (2019-2024) & (US\$/Unit)
- Table 11. Global Wet Glue Labeling Machine Sales by Application (2019-2024) & (K Units)
- Table 12. Global Wet Glue Labeling Machine Sales Market Share by Application (2019-2024)
- Table 13. Global Wet Glue Labeling Machine Revenue by Application (2019-2024)
- Table 14. Global Wet Glue Labeling Machine Revenue Market Share by Application (2019-2024)
- Table 15. Global Wet Glue Labeling Machine Sale Price by Application (2019-2024) & (US\$/Unit)
- Table 16. Global Wet Glue Labeling Machine Sales by Company (2019-2024) & (K Units)
- Table 17. Global Wet Glue Labeling Machine Sales Market Share by Company (2019-2024)
- Table 18. Global Wet Glue Labeling Machine Revenue by Company (2019-2024) (\$ Millions)
- Table 19. Global Wet Glue Labeling Machine Revenue Market Share by Company (2019-2024)
- Table 20. Global Wet Glue Labeling Machine Sale Price by Company (2019-2024) & (US\$/Unit)
- Table 21. Key Manufacturers Wet Glue Labeling Machine Producing Area Distribution and Sales Area



- Table 22. Players Wet Glue Labeling Machine Products Offered
- Table 23. Wet Glue Labeling Machine Concentration Ratio (CR3, CR5 and CR10) & (2019-2024)
- Table 24. New Products and Potential Entrants
- Table 25. Mergers & Acquisitions, Expansion
- Table 26. Global Wet Glue Labeling Machine Sales by Geographic Region (2019-2024) & (K Units)
- Table 27. Global Wet Glue Labeling Machine Sales Market Share Geographic Region (2019-2024)
- Table 28. Global Wet Glue Labeling Machine Revenue by Geographic Region (2019-2024) & (\$ millions)
- Table 29. Global Wet Glue Labeling Machine Revenue Market Share by Geographic Region (2019-2024)
- Table 30. Global Wet Glue Labeling Machine Sales by Country/Region (2019-2024) & (K Units)
- Table 31. Global Wet Glue Labeling Machine Sales Market Share by Country/Region (2019-2024)
- Table 32. Global Wet Glue Labeling Machine Revenue by Country/Region (2019-2024) & (\$ millions)
- Table 33. Global Wet Glue Labeling Machine Revenue Market Share by Country/Region (2019-2024)
- Table 34. Americas Wet Glue Labeling Machine Sales by Country (2019-2024) & (K Units)
- Table 35. Americas Wet Glue Labeling Machine Sales Market Share by Country (2019-2024)
- Table 36. Americas Wet Glue Labeling Machine Revenue by Country (2019-2024) & (\$ Millions)
- Table 37. Americas Wet Glue Labeling Machine Revenue Market Share by Country (2019-2024)
- Table 38. Americas Wet Glue Labeling Machine Sales by Type (2019-2024) & (K Units)
- Table 39. Americas Wet Glue Labeling Machine Sales by Application (2019-2024) & (K Units)
- Table 40. APAC Wet Glue Labeling Machine Sales by Region (2019-2024) & (K Units)
- Table 41. APAC Wet Glue Labeling Machine Sales Market Share by Region (2019-2024)
- Table 42. APAC Wet Glue Labeling Machine Revenue by Region (2019-2024) & (\$ Millions)
- Table 43. APAC Wet Glue Labeling Machine Revenue Market Share by Region (2019-2024)



- Table 44. APAC Wet Glue Labeling Machine Sales by Type (2019-2024) & (K Units)
- Table 45. APAC Wet Glue Labeling Machine Sales by Application (2019-2024) & (K Units)
- Table 46. Europe Wet Glue Labeling Machine Sales by Country (2019-2024) & (K Units)
- Table 47. Europe Wet Glue Labeling Machine Sales Market Share by Country (2019-2024)
- Table 48. Europe Wet Glue Labeling Machine Revenue by Country (2019-2024) & (\$ Millions)
- Table 49. Europe Wet Glue Labeling Machine Revenue Market Share by Country (2019-2024)
- Table 50. Europe Wet Glue Labeling Machine Sales by Type (2019-2024) & (K Units)
- Table 51. Europe Wet Glue Labeling Machine Sales by Application (2019-2024) & (K Units)
- Table 52. Middle East & Africa Wet Glue Labeling Machine Sales by Country (2019-2024) & (K Units)
- Table 53. Middle East & Africa Wet Glue Labeling Machine Sales Market Share by Country (2019-2024)
- Table 54. Middle East & Africa Wet Glue Labeling Machine Revenue by Country (2019-2024) & (\$ Millions)
- Table 55. Middle East & Africa Wet Glue Labeling Machine Revenue Market Share by Country (2019-2024)
- Table 56. Middle East & Africa Wet Glue Labeling Machine Sales by Type (2019-2024) & (K Units)
- Table 57. Middle East & Africa Wet Glue Labeling Machine Sales by Application (2019-2024) & (K Units)
- Table 58. Key Market Drivers & Growth Opportunities of Wet Glue Labeling Machine
- Table 59. Key Market Challenges & Risks of Wet Glue Labeling Machine
- Table 60. Key Industry Trends of Wet Glue Labeling Machine
- Table 61. Wet Glue Labeling Machine Raw Material
- Table 62. Key Suppliers of Raw Materials
- Table 63. Wet Glue Labeling Machine Distributors List
- Table 64. Wet Glue Labeling Machine Customer List
- Table 65. Global Wet Glue Labeling Machine Sales Forecast by Region (2025-2030) & (K Units)
- Table 66. Global Wet Glue Labeling Machine Revenue Forecast by Region (2025-2030) & (\$ millions)
- Table 67. Americas Wet Glue Labeling Machine Sales Forecast by Country (2025-2030) & (K Units)
- Table 68. Americas Wet Glue Labeling Machine Revenue Forecast by Country



(2025-2030) & (\$ millions)

Table 69. APAC Wet Glue Labeling Machine Sales Forecast by Region (2025-2030) & (K Units)

Table 70. APAC Wet Glue Labeling Machine Revenue Forecast by Region (2025-2030) & (\$ millions)

Table 71. Europe Wet Glue Labeling Machine Sales Forecast by Country (2025-2030) & (K Units)

Table 72. Europe Wet Glue Labeling Machine Revenue Forecast by Country (2025-2030) & (\$ millions)

Table 73. Middle East & Africa Wet Glue Labeling Machine Sales Forecast by Country (2025-2030) & (K Units)

Table 74. Middle East & Africa Wet Glue Labeling Machine Revenue Forecast by Country (2025-2030) & (\$ millions)

Table 75. Global Wet Glue Labeling Machine Sales Forecast by Type (2025-2030) & (K Units)

Table 76. Global Wet Glue Labeling Machine Revenue Forecast by Type (2025-2030) & (\$ Millions)

Table 77. Global Wet Glue Labeling Machine Sales Forecast by Application (2025-2030) & (K Units)

Table 78. Global Wet Glue Labeling Machine Revenue Forecast by Application (2025-2030) & (\$ Millions)

Table 79. Ace Technologies Basic Information, Wet Glue Labeling Machine Manufacturing Base, Sales Area and Its Competitors

Table 80. Ace Technologies Wet Glue Labeling Machine Product Portfolios and Specifications

Table 81. Ace Technologies Wet Glue Labeling Machine Sales (K Units), Revenue (\$ Million), Price (US\$/Unit) and Gross Margin (2019-2024)

Table 82. Ace Technologies Main Business

Table 83. Ace Technologies Latest Developments

Table 84. Brothers Pharmamach Basic Information, Wet Glue Labeling Machine Manufacturing Base, Sales Area and Its Competitors

Table 85. Brothers Pharmamach Wet Glue Labeling Machine Product Portfolios and Specifications

Table 86. Brothers Pharmamach Wet Glue Labeling Machine Sales (K Units), Revenue (\$ Million), Price (US\$/Unit) and Gross Margin (2019-2024)

Table 87. Brothers Pharmamach Main Business

Table 88. Brothers Pharmamach Latest Developments

Table 89. Langguth Basic Information, Wet Glue Labeling Machine Manufacturing Base, Sales Area and Its Competitors



Table 90. Langguth Wet Glue Labeling Machine Product Portfolios and Specifications

Table 91. Langguth Wet Glue Labeling Machine Sales (K Units), Revenue (\$ Million),

Price (US\$/Unit) and Gross Margin (2019-2024)

Table 92. Langguth Main Business

Table 93. Langguth Latest Developments

Table 94. Zhangjiagang Alps Machine Basic Information, Wet Glue Labeling Machine Manufacturing Base, Sales Area and Its Competitors

Table 95. Zhangjiagang Alps Machine Wet Glue Labeling Machine Product Portfolios and Specifications

Table 96. Zhangjiagang Alps Machine Wet Glue Labeling Machine Sales (K Units),

Revenue (\$ Million), Price (US\$/Unit) and Gross Margin (2019-2024)

Table 97. Zhangjiagang Alps Machine Main Business

Table 98. Zhangjiagang Alps Machine Latest Developments

Table 99. Packwell Basic Information, Wet Glue Labeling Machine Manufacturing Base, Sales Area and Its Competitors

Table 100. Packwell Wet Glue Labeling Machine Product Portfolios and Specifications

Table 101. Packwell Wet Glue Labeling Machine Sales (K Units), Revenue (\$ Million),

Price (US\$/Unit) and Gross Margin (2019-2024)

Table 102. Packwell Main Business

Table 103. Packwell Latest Developments

Table 104. Qingdao Senmei Packaging Machinery Basic Information, Wet Glue

Labeling Machine Manufacturing Base, Sales Area and Its Competitors

Table 105. Qingdao Senmei Packaging Machinery Wet Glue Labeling Machine Product Portfolios and Specifications

Table 106. Qingdao Senmei Packaging Machinery Wet Glue Labeling Machine Sales (K

Units), Revenue (\$ Million), Price (US\$/Unit) and Gross Margin (2019-2024)

Table 107. Qingdao Senmei Packaging Machinery Main Business

Table 108. Qingdao Senmei Packaging Machinery Latest Developments

Table 109. Shenzhen Penglai Industrial Basic Information, Wet Glue Labeling Machine Manufacturing Base, Sales Area and Its Competitors

Table 110. Shenzhen Penglai Industrial Wet Glue Labeling Machine Product Portfolios and Specifications

Table 111. Shenzhen Penglai Industrial Wet Glue Labeling Machine Sales (K Units),

Revenue (\$ Million), Price (US\$/Unit) and Gross Margin (2019-2024)

Table 112. Shenzhen Penglai Industrial Main Business

Table 113. Shenzhen Penglai Industrial Latest Developments

Table 114. Gernep Basic Information, Wet Glue Labeling Machine Manufacturing Base, Sales Area and Its Competitors

Table 115. Gernep Wet Glue Labeling Machine Product Portfolios and Specifications



Table 116. Gernep Wet Glue Labeling Machine Sales (K Units), Revenue (\$ Million),

Price (US\$/Unit) and Gross Margin (2019-2024)

Table 117. Gernep Main Business

Table 118. Gernep Latest Developments

Table 119. Maruti Machines Basic Information, Wet Glue Labeling Machine

Manufacturing Base, Sales Area and Its Competitors

Table 120. Maruti Machines Wet Glue Labeling Machine Product Portfolios and

Specifications

Table 121. Maruti Machines Wet Glue Labeling Machine Sales (K Units), Revenue (\$

Million), Price (US\$/Unit) and Gross Margin (2019-2024)

Table 122. Maruti Machines Main Business

Table 123. Maruti Machines Latest Developments

Table 124. Shree Bhagwati Machtech Basic Information, Wet Glue Labeling Machine

Manufacturing Base, Sales Area and Its Competitors

Table 125. Shree Bhagwati Machtech Wet Glue Labeling Machine Product Portfolios

and Specifications

Table 126. Shree Bhagwati Machtech Wet Glue Labeling Machine Sales (K Units),

Revenue (\$ Million), Price (US\$/Unit) and Gross Margin (2019-2024)

Table 127. Shree Bhagwati Machtech Main Business

Table 128. Shree Bhagwati Machtech Latest Developments

Table 129. PPMA Group Basic Information, Wet Glue Labeling Machine Manufacturing

Base, Sales Area and Its Competitors

Table 130. PPMA Group Wet Glue Labeling Machine Product Portfolios and

Specifications

Table 131. PPMA Group Wet Glue Labeling Machine Sales (K Units), Revenue (\$

Million), Price (US\$/Unit) and Gross Margin (2019-2024)

Table 132. PPMA Group Main Business

Table 133. PPMA Group Latest Developments



List Of Figures

LIST OF FIGURES

- Figure 1. Picture of Wet Glue Labeling Machine
- Figure 2. Wet Glue Labeling Machine Report Years Considered
- Figure 3. Research Objectives
- Figure 4. Research Methodology
- Figure 5. Research Process and Data Source
- Figure 6. Global Wet Glue Labeling Machine Sales Growth Rate 2019-2030 (K Units)
- Figure 7. Global Wet Glue Labeling Machine Revenue Growth Rate 2019-2030 (\$ Millions)
- Figure 8. Wet Glue Labeling Machine Sales by Region (2019, 2023 & 2030) & (\$ Millions)
- Figure 9. Product Picture of Paper
- Figure 10. Product Picture of Plastic
- Figure 11. Product Picture of Metallized Film
- Figure 12. Global Wet Glue Labeling Machine Sales Market Share by Type in 2023
- Figure 13. Global Wet Glue Labeling Machine Revenue Market Share by Type (2019-2024)
- Figure 14. Wet Glue Labeling Machine Consumed in Food & Beverage
- Figure 15. Global Wet Glue Labeling Machine Market: Food & Beverage (2019-2024) & (K Units)
- Figure 16. Wet Glue Labeling Machine Consumed in Pharmaceutical
- Figure 17. Global Wet Glue Labeling Machine Market: Pharmaceutical (2019-2024) & (K Units)
- Figure 18. Wet Glue Labeling Machine Consumed in Cosmetics
- Figure 19. Global Wet Glue Labeling Machine Market: Cosmetics (2019-2024) & (K Units)
- Figure 20. Wet Glue Labeling Machine Consumed in Other
- Figure 21. Global Wet Glue Labeling Machine Market: Other (2019-2024) & (K Units)
- Figure 22. Global Wet Glue Labeling Machine Sales Market Share by Application (2023)
- Figure 23. Global Wet Glue Labeling Machine Revenue Market Share by Application in 2023
- Figure 24. Wet Glue Labeling Machine Sales Market by Company in 2023 (K Units)
- Figure 25. Global Wet Glue Labeling Machine Sales Market Share by Company in 2023
- Figure 26. Wet Glue Labeling Machine Revenue Market by Company in 2023 (\$ Million)
- Figure 27. Global Wet Glue Labeling Machine Revenue Market Share by Company in 2023



- Figure 28. Global Wet Glue Labeling Machine Sales Market Share by Geographic Region (2019-2024)
- Figure 29. Global Wet Glue Labeling Machine Revenue Market Share by Geographic Region in 2023
- Figure 30. Americas Wet Glue Labeling Machine Sales 2019-2024 (K Units)
- Figure 31. Americas Wet Glue Labeling Machine Revenue 2019-2024 (\$ Millions)
- Figure 32. APAC Wet Glue Labeling Machine Sales 2019-2024 (K Units)
- Figure 33. APAC Wet Glue Labeling Machine Revenue 2019-2024 (\$ Millions)
- Figure 34. Europe Wet Glue Labeling Machine Sales 2019-2024 (K Units)
- Figure 35. Europe Wet Glue Labeling Machine Revenue 2019-2024 (\$ Millions)
- Figure 36. Middle East & Africa Wet Glue Labeling Machine Sales 2019-2024 (K Units)
- Figure 37. Middle East & Africa Wet Glue Labeling Machine Revenue 2019-2024 (\$ Millions)
- Figure 38. Americas Wet Glue Labeling Machine Sales Market Share by Country in 2023
- Figure 39. Americas Wet Glue Labeling Machine Revenue Market Share by Country in 2023
- Figure 40. Americas Wet Glue Labeling Machine Sales Market Share by Type (2019-2024)
- Figure 41. Americas Wet Glue Labeling Machine Sales Market Share by Application (2019-2024)
- Figure 42. United States Wet Glue Labeling Machine Revenue Growth 2019-2024 (\$ Millions)
- Figure 43. Canada Wet Glue Labeling Machine Revenue Growth 2019-2024 (\$ Millions)
- Figure 44. Mexico Wet Glue Labeling Machine Revenue Growth 2019-2024 (\$ Millions)
- Figure 45. Brazil Wet Glue Labeling Machine Revenue Growth 2019-2024 (\$ Millions)
- Figure 46. APAC Wet Glue Labeling Machine Sales Market Share by Region in 2023
- Figure 47. APAC Wet Glue Labeling Machine Revenue Market Share by Regions in 2023
- Figure 48. APAC Wet Glue Labeling Machine Sales Market Share by Type (2019-2024)
- Figure 49. APAC Wet Glue Labeling Machine Sales Market Share by Application (2019-2024)
- Figure 50. China Wet Glue Labeling Machine Revenue Growth 2019-2024 (\$ Millions)
- Figure 51. Japan Wet Glue Labeling Machine Revenue Growth 2019-2024 (\$ Millions)
- Figure 52. South Korea Wet Glue Labeling Machine Revenue Growth 2019-2024 (\$ Millions)
- Figure 53. Southeast Asia Wet Glue Labeling Machine Revenue Growth 2019-2024 (\$ Millions)
- Figure 54. India Wet Glue Labeling Machine Revenue Growth 2019-2024 (\$ Millions)



- Figure 55. Australia Wet Glue Labeling Machine Revenue Growth 2019-2024 (\$ Millions)
- Figure 56. China Taiwan Wet Glue Labeling Machine Revenue Growth 2019-2024 (\$ Millions)
- Figure 57. Europe Wet Glue Labeling Machine Sales Market Share by Country in 2023
- Figure 58. Europe Wet Glue Labeling Machine Revenue Market Share by Country in 2023
- Figure 59. Europe Wet Glue Labeling Machine Sales Market Share by Type (2019-2024)
- Figure 60. Europe Wet Glue Labeling Machine Sales Market Share by Application (2019-2024)
- Figure 61. Germany Wet Glue Labeling Machine Revenue Growth 2019-2024 (\$ Millions)
- Figure 62. France Wet Glue Labeling Machine Revenue Growth 2019-2024 (\$ Millions)
- Figure 63. UK Wet Glue Labeling Machine Revenue Growth 2019-2024 (\$ Millions)
- Figure 64. Italy Wet Glue Labeling Machine Revenue Growth 2019-2024 (\$ Millions)
- Figure 65. Russia Wet Glue Labeling Machine Revenue Growth 2019-2024 (\$ Millions)
- Figure 66. Middle East & Africa Wet Glue Labeling Machine Sales Market Share by Country in 2023
- Figure 67. Middle East & Africa Wet Glue Labeling Machine Revenue Market Share by Country in 2023
- Figure 68. Middle East & Africa Wet Glue Labeling Machine Sales Market Share by Type (2019-2024)
- Figure 69. Middle East & Africa Wet Glue Labeling Machine Sales Market Share by Application (2019-2024)
- Figure 70. Egypt Wet Glue Labeling Machine Revenue Growth 2019-2024 (\$ Millions)
- Figure 71. South Africa Wet Glue Labeling Machine Revenue Growth 2019-2024 (\$ Millions)
- Figure 72. Israel Wet Glue Labeling Machine Revenue Growth 2019-2024 (\$ Millions)
- Figure 73. Turkey Wet Glue Labeling Machine Revenue Growth 2019-2024 (\$ Millions)
- Figure 74. GCC Country Wet Glue Labeling Machine Revenue Growth 2019-2024 (\$ Millions)
- Figure 75. Manufacturing Cost Structure Analysis of Wet Glue Labeling Machine in 2023
- Figure 76. Manufacturing Process Analysis of Wet Glue Labeling Machine
- Figure 77. Industry Chain Structure of Wet Glue Labeling Machine
- Figure 78. Channels of Distribution
- Figure 79. Global Wet Glue Labeling Machine Sales Market Forecast by Region (2025-2030)



Figure 80. Global Wet Glue Labeling Machine Revenue Market Share Forecast by Region (2025-2030)

Figure 81. Global Wet Glue Labeling Machine Sales Market Share Forecast by Type (2025-2030)

Figure 82. Global Wet Glue Labeling Machine Revenue Market Share Forecast by Type (2025-2030)

Figure 83. Global Wet Glue Labeling Machine Sales Market Share Forecast by Application (2025-2030)

Figure 84. Global Wet Glue Labeling Machine Revenue Market Share Forecast by Application (2025-2030)



I would like to order

Product name: Global Wet Glue Labeling Machine Market Growth 2024-2030

Product link: https://marketpublishers.com/r/GCFF4564B612EN.html

Price: US\$ 3,660.00 (Single User License / Electronic Delivery)

If you want to order Corporate License or Hard Copy, please, contact our Customer

Service:

info@marketpublishers.com

Payment

To pay by Credit Card (Visa, MasterCard, American Express, PayPal), please, click button on product page https://marketpublishers.com/r/GCFF4564B612EN.html

To pay by Wire Transfer, please, fill in your contact details in the form below:

i iiot riairio.	
Last name:	
Email:	
Company:	
Address:	
City:	
Zip code:	
Country:	
Tel:	
Fax:	
Your message:	
	**All fields are required
	Custumer signature

Please, note that by ordering from marketpublishers.com you are agreeing to our Terms & Conditions at https://marketpublishers.com/docs/terms.html

To place an order via fax simply print this form, fill in the information below and fax the completed form to +44 20 7900 3970