

Global Welcome Mat Market Growth 2024-2030

https://marketpublishers.com/r/G46653A72EF2EN.html

Date: June 2024

Pages: 156

Price: US\$ 3,660.00 (Single User License)

ID: G46653A72EF2EN

Abstracts

The report requires updating with new data and is sent in 48 hours after order is placed.

According to our LPI (LP Information) latest study, the global Welcome Mat market size was valued at US\$ million in 2023. With growing demand in downstream market, the Welcome Mat is forecast to a readjusted size of US\$ million by 2030 with a CAGR of % during review period.

The research report highlights the growth potential of the global Welcome Mat market. Welcome Mat are expected to show stable growth in the future market. However, product differentiation, reducing costs, and supply chain optimization remain crucial for the widespread adoption of Welcome Mat. Market players need to invest in research and development, forge strategic partnerships, and align their offerings with evolving consumer preferences to capitalize on the immense opportunities presented by the Welcome Mat market.

Doormat is a product that can effectively scrape away mud, dust and water at the entrance and keep the indoor floor clean and tidy. It is elastic, soft and comfortable. The unique anti ultraviolet additive can prevent fading and embrittlement, and can withstand the outdoor environment exposed to the sun and rain.

Key Features:

The report on Welcome Mat market reflects various aspects and provide valuable insights into the industry.

Market Size and Growth: The research report provide an overview of the current size and growth of the Welcome Mat market. It may include historical data, market segmentation by Type (e.g., Indoor Mats, Outdoor Mats), and regional breakdowns.



Market Drivers and Challenges: The report can identify and analyse the factors driving the growth of the Welcome Mat market, such as government regulations, environmental concerns, technological advancements, and changing consumer preferences. It can also highlight the challenges faced by the industry, including infrastructure limitations, range anxiety, and high upfront costs.

Competitive Landscape: The research report provides analysis of the competitive landscape within the Welcome Mat market. It includes profiles of key players, their market share, strategies, and product offerings. The report can also highlight emerging players and their potential impact on the market.

Technological Developments: The research report can delve into the latest technological developments in the Welcome Mat industry. This include advancements in Welcome Mat technology, Welcome Mat new entrants, Welcome Mat new investment, and other innovations that are shaping the future of Welcome Mat.

Downstream Procumbent Preference: The report can shed light on customer procumbent behaviour and adoption trends in the Welcome Mat market. It includes factors influencing customer 'purchasing decisions, preferences for Welcome Mat product.

Government Policies and Incentives: The research report analyse the impact of government policies and incentives on the Welcome Mat market. This may include an assessment of regulatory frameworks, subsidies, tax incentives, and other measures aimed at promoting Welcome Mat market. The report also evaluates the effectiveness of these policies in driving market growth.

Environmental Impact and Sustainability: The research report assess the environmental impact and sustainability aspects of the Welcome Mat market.

Market Forecasts and Future Outlook: Based on the analysis conducted, the research report provide market forecasts and outlook for the Welcome Mat industry. This includes projections of market size, growth rates, regional trends, and predictions on technological advancements and policy developments.

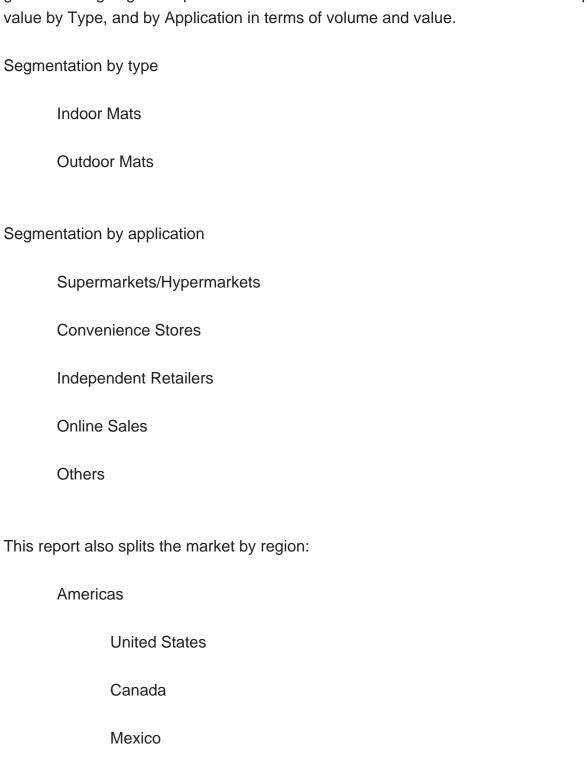
Recommendations and Opportunities: The report conclude with recommendations for industry stakeholders, policymakers, and investors. It highlights potential opportunities for market players to capitalize on emerging trends, overcome challenges, and



contribute to the growth and development of the Welcome Mat market.

Market Segmentation:

Welcome Mat market is split by Type and by Application. For the period 2019-2030, the growth among segments provides accurate calculations and forecasts for consumption value by Type, and by Application in terms of volume and value.



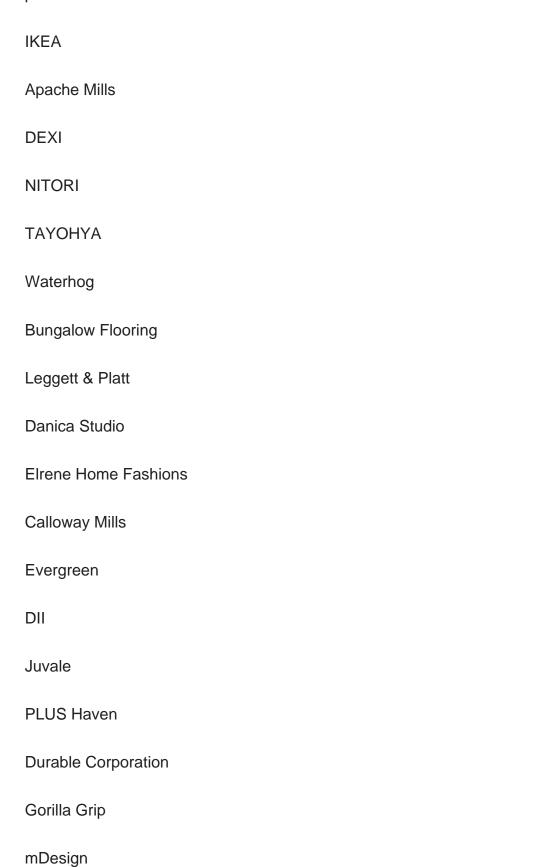
Brazil



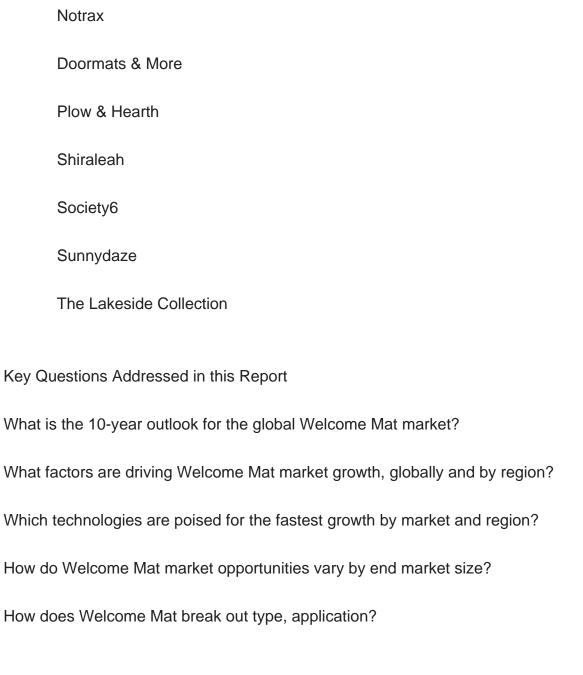
APAC		
	China	
	Japan	
	Korea	
	Southeast Asia	
	India	
	Australia	
Europe		
	Germany	
	France	
	UK	
	Italy	
	Russia	
Middle East & Africa		
	Egypt	
	South Africa	
	Israel	
	Turkey	
	GCC Countries	



The below companies that are profiled have been selected based on inputs gathered from primary experts and analyzing the company's coverage, product portfolio, its market penetration.









Contents

1 SCOPE OF THE REPORT

- 1.1 Market Introduction
- 1.2 Years Considered
- 1.3 Research Objectives
- 1.4 Market Research Methodology
- 1.5 Research Process and Data Source
- 1.6 Economic Indicators
- 1.7 Currency Considered
- 1.8 Market Estimation Caveats

2 EXECUTIVE SUMMARY

- 2.1 World Market Overview
 - 2.1.1 Global Welcome Mat Annual Sales 2019-2030
- 2.1.2 World Current & Future Analysis for Welcome Mat by Geographic Region, 2019, 2023 & 2030
- 2.1.3 World Current & Future Analysis for Welcome Mat by Country/Region, 2019, 2023 & 2030
- 2.2 Welcome Mat Segment by Type
 - 2.2.1 Indoor Mats
 - 2.2.2 Outdoor Mats
- 2.3 Welcome Mat Sales by Type
 - 2.3.1 Global Welcome Mat Sales Market Share by Type (2019-2024)
 - 2.3.2 Global Welcome Mat Revenue and Market Share by Type (2019-2024)
 - 2.3.3 Global Welcome Mat Sale Price by Type (2019-2024)
- 2.4 Welcome Mat Segment by Application
 - 2.4.1 Supermarkets/Hypermarkets
 - 2.4.2 Convenience Stores
 - 2.4.3 Independent Retailers
 - 2.4.4 Online Sales
 - 2.4.5 Others
- 2.5 Welcome Mat Sales by Application
 - 2.5.1 Global Welcome Mat Sale Market Share by Application (2019-2024)
 - 2.5.2 Global Welcome Mat Revenue and Market Share by Application (2019-2024)
 - 2.5.3 Global Welcome Mat Sale Price by Application (2019-2024)



3 GLOBAL WELCOME MAT BY COMPANY

- 3.1 Global Welcome Mat Breakdown Data by Company
 - 3.1.1 Global Welcome Mat Annual Sales by Company (2019-2024)
 - 3.1.2 Global Welcome Mat Sales Market Share by Company (2019-2024)
- 3.2 Global Welcome Mat Annual Revenue by Company (2019-2024)
 - 3.2.1 Global Welcome Mat Revenue by Company (2019-2024)
- 3.2.2 Global Welcome Mat Revenue Market Share by Company (2019-2024)
- 3.3 Global Welcome Mat Sale Price by Company
- 3.4 Key Manufacturers Welcome Mat Producing Area Distribution, Sales Area, Product Type
 - 3.4.1 Key Manufacturers Welcome Mat Product Location Distribution
 - 3.4.2 Players Welcome Mat Products Offered
- 3.5 Market Concentration Rate Analysis
 - 3.5.1 Competition Landscape Analysis
 - 3.5.2 Concentration Ratio (CR3, CR5 and CR10) & (2019-2024)
- 3.6 New Products and Potential Entrants
- 3.7 Mergers & Acquisitions, Expansion

4 WORLD HISTORIC REVIEW FOR WELCOME MAT BY GEOGRAPHIC REGION

- 4.1 World Historic Welcome Mat Market Size by Geographic Region (2019-2024)
- 4.1.1 Global Welcome Mat Annual Sales by Geographic Region (2019-2024)
- 4.1.2 Global Welcome Mat Annual Revenue by Geographic Region (2019-2024)
- 4.2 World Historic Welcome Mat Market Size by Country/Region (2019-2024)
 - 4.2.1 Global Welcome Mat Annual Sales by Country/Region (2019-2024)
 - 4.2.2 Global Welcome Mat Annual Revenue by Country/Region (2019-2024)
- 4.3 Americas Welcome Mat Sales Growth
- 4.4 APAC Welcome Mat Sales Growth
- 4.5 Europe Welcome Mat Sales Growth
- 4.6 Middle East & Africa Welcome Mat Sales Growth

5 AMERICAS

- 5.1 Americas Welcome Mat Sales by Country
 - 5.1.1 Americas Welcome Mat Sales by Country (2019-2024)
 - 5.1.2 Americas Welcome Mat Revenue by Country (2019-2024)
- 5.2 Americas Welcome Mat Sales by Type
- 5.3 Americas Welcome Mat Sales by Application



- 5.4 United States
- 5.5 Canada
- 5.6 Mexico
- 5.7 Brazil

6 APAC

- 6.1 APAC Welcome Mat Sales by Region
 - 6.1.1 APAC Welcome Mat Sales by Region (2019-2024)
 - 6.1.2 APAC Welcome Mat Revenue by Region (2019-2024)
- 6.2 APAC Welcome Mat Sales by Type
- 6.3 APAC Welcome Mat Sales by Application
- 6.4 China
- 6.5 Japan
- 6.6 South Korea
- 6.7 Southeast Asia
- 6.8 India
- 6.9 Australia
- 6.10 China Taiwan

7 EUROPE

- 7.1 Europe Welcome Mat by Country
 - 7.1.1 Europe Welcome Mat Sales by Country (2019-2024)
 - 7.1.2 Europe Welcome Mat Revenue by Country (2019-2024)
- 7.2 Europe Welcome Mat Sales by Type
- 7.3 Europe Welcome Mat Sales by Application
- 7.4 Germany
- 7.5 France
- 7.6 UK
- 7.7 Italy
- 7.8 Russia

8 MIDDLE EAST & AFRICA

- 8.1 Middle East & Africa Welcome Mat by Country
 - 8.1.1 Middle East & Africa Welcome Mat Sales by Country (2019-2024)
- 8.1.2 Middle East & Africa Welcome Mat Revenue by Country (2019-2024)
- 8.2 Middle East & Africa Welcome Mat Sales by Type



- 8.3 Middle East & Africa Welcome Mat Sales by Application
- 8.4 Egypt
- 8.5 South Africa
- 8.6 Israel
- 8.7 Turkey
- 8.8 GCC Countries

9 MARKET DRIVERS, CHALLENGES AND TRENDS

- 9.1 Market Drivers & Growth Opportunities
- 9.2 Market Challenges & Risks
- 9.3 Industry Trends

10 MANUFACTURING COST STRUCTURE ANALYSIS

- 10.1 Raw Material and Suppliers
- 10.2 Manufacturing Cost Structure Analysis of Welcome Mat
- 10.3 Manufacturing Process Analysis of Welcome Mat
- 10.4 Industry Chain Structure of Welcome Mat

11 MARKETING, DISTRIBUTORS AND CUSTOMER

- 11.1 Sales Channel
 - 11.1.1 Direct Channels
 - 11.1.2 Indirect Channels
- 11.2 Welcome Mat Distributors
- 11.3 Welcome Mat Customer

12 WORLD FORECAST REVIEW FOR WELCOME MAT BY GEOGRAPHIC REGION

- 12.1 Global Welcome Mat Market Size Forecast by Region
 - 12.1.1 Global Welcome Mat Forecast by Region (2025-2030)
- 12.1.2 Global Welcome Mat Annual Revenue Forecast by Region (2025-2030)
- 12.2 Americas Forecast by Country
- 12.3 APAC Forecast by Region
- 12.4 Europe Forecast by Country
- 12.5 Middle East & Africa Forecast by Country
- 12.6 Global Welcome Mat Forecast by Type
- 12.7 Global Welcome Mat Forecast by Application



13 KEY PLAYERS ANALYSIS

1	١3.	1	ΙK	EΑ
- 1	J		111	-

- 13.1.1 IKEA Company Information
- 13.1.2 IKEA Welcome Mat Product Portfolios and Specifications
- 13.1.3 IKEA Welcome Mat Sales, Revenue, Price and Gross Margin (2019-2024)
- 13.1.4 IKEA Main Business Overview
- 13.1.5 IKEA Latest Developments
- 13.2 Apache Mills
 - 13.2.1 Apache Mills Company Information
- 13.2.2 Apache Mills Welcome Mat Product Portfolios and Specifications
- 13.2.3 Apache Mills Welcome Mat Sales, Revenue, Price and Gross Margin (2019-2024)
 - 13.2.4 Apache Mills Main Business Overview
 - 13.2.5 Apache Mills Latest Developments

13.3 DEXI

- 13.3.1 DEXI Company Information
- 13.3.2 DEXI Welcome Mat Product Portfolios and Specifications
- 13.3.3 DEXI Welcome Mat Sales, Revenue, Price and Gross Margin (2019-2024)
- 13.3.4 DEXI Main Business Overview
- 13.3.5 DEXI Latest Developments

13.4 NITORI

- 13.4.1 NITORI Company Information
- 13.4.2 NITORI Welcome Mat Product Portfolios and Specifications
- 13.4.3 NITORI Welcome Mat Sales, Revenue, Price and Gross Margin (2019-2024)
- 13.4.4 NITORI Main Business Overview
- 13.4.5 NITORI Latest Developments

13.5 TAYOHYA

- 13.5.1 TAYOHYA Company Information
- 13.5.2 TAYOHYA Welcome Mat Product Portfolios and Specifications
- 13.5.3 TAYOHYA Welcome Mat Sales, Revenue, Price and Gross Margin (2019-2024)
- 13.5.4 TAYOHYA Main Business Overview
- 13.5.5 TAYOHYA Latest Developments

13.6 Waterhog

- 13.6.1 Waterhog Company Information
- 13.6.2 Waterhog Welcome Mat Product Portfolios and Specifications
- 13.6.3 Waterhog Welcome Mat Sales, Revenue, Price and Gross Margin (2019-2024)
- 13.6.4 Waterhog Main Business Overview



- 13.6.5 Waterhog Latest Developments
- 13.7 Bungalow Flooring
 - 13.7.1 Bungalow Flooring Company Information
 - 13.7.2 Bungalow Flooring Welcome Mat Product Portfolios and Specifications
- 13.7.3 Bungalow Flooring Welcome Mat Sales, Revenue, Price and Gross Margin (2019-2024)
 - 13.7.4 Bungalow Flooring Main Business Overview
- 13.7.5 Bungalow Flooring Latest Developments
- 13.8 Leggett & Platt
 - 13.8.1 Leggett & Platt Company Information
 - 13.8.2 Leggett & Platt Welcome Mat Product Portfolios and Specifications
- 13.8.3 Leggett & Platt Welcome Mat Sales, Revenue, Price and Gross Margin (2019-2024)
 - 13.8.4 Leggett & Platt Main Business Overview
 - 13.8.5 Leggett & Platt Latest Developments
- 13.9 Danica Studio
 - 13.9.1 Danica Studio Company Information
 - 13.9.2 Danica Studio Welcome Mat Product Portfolios and Specifications
- 13.9.3 Danica Studio Welcome Mat Sales, Revenue, Price and Gross Margin (2019-2024)
 - 13.9.4 Danica Studio Main Business Overview
 - 13.9.5 Danica Studio Latest Developments
- 13.10 Elrene Home Fashions
 - 13.10.1 Elrene Home Fashions Company Information
 - 13.10.2 Elrene Home Fashions Welcome Mat Product Portfolios and Specifications
- 13.10.3 Elrene Home Fashions Welcome Mat Sales, Revenue, Price and Gross Margin (2019-2024)
 - 13.10.4 Elrene Home Fashions Main Business Overview
 - 13.10.5 Elrene Home Fashions Latest Developments
- 13.11 Calloway Mills
 - 13.11.1 Calloway Mills Company Information
 - 13.11.2 Calloway Mills Welcome Mat Product Portfolios and Specifications
- 13.11.3 Calloway Mills Welcome Mat Sales, Revenue, Price and Gross Margin (2019-2024)
 - 13.11.4 Calloway Mills Main Business Overview
 - 13.11.5 Calloway Mills Latest Developments
- 13.12 Evergreen
 - 13.12.1 Evergreen Company Information
 - 13.12.2 Evergreen Welcome Mat Product Portfolios and Specifications



- 13.12.3 Evergreen Welcome Mat Sales, Revenue, Price and Gross Margin (2019-2024)
 - 13.12.4 Evergreen Main Business Overview
 - 13.12.5 Evergreen Latest Developments
- 13.13 DII
 - 13.13.1 DII Company Information
 - 13.13.2 DII Welcome Mat Product Portfolios and Specifications
 - 13.13.3 DII Welcome Mat Sales, Revenue, Price and Gross Margin (2019-2024)
 - 13.13.4 DII Main Business Overview
 - 13.13.5 DII Latest Developments
- 13.14 Juvale
 - 13.14.1 Juvale Company Information
 - 13.14.2 Juvale Welcome Mat Product Portfolios and Specifications
- 13.14.3 Juvale Welcome Mat Sales, Revenue, Price and Gross Margin (2019-2024)
- 13.14.4 Juvale Main Business Overview
- 13.14.5 Juvale Latest Developments
- 13.15 PLUS Haven
 - 13.15.1 PLUS Haven Company Information
 - 13.15.2 PLUS Haven Welcome Mat Product Portfolios and Specifications
- 13.15.3 PLUS Haven Welcome Mat Sales, Revenue, Price and Gross Margin (2019-2024)
 - 13.15.4 PLUS Haven Main Business Overview
 - 13.15.5 PLUS Haven Latest Developments
- 13.16 Durable Corporation
 - 13.16.1 Durable Corporation Company Information
 - 13.16.2 Durable Corporation Welcome Mat Product Portfolios and Specifications
- 13.16.3 Durable Corporation Welcome Mat Sales, Revenue, Price and Gross Margin (2019-2024)
 - 13.16.4 Durable Corporation Main Business Overview
 - 13.16.5 Durable Corporation Latest Developments
- 13.17 Gorilla Grip
 - 13.17.1 Gorilla Grip Company Information
 - 13.17.2 Gorilla Grip Welcome Mat Product Portfolios and Specifications
- 13.17.3 Gorilla Grip Welcome Mat Sales, Revenue, Price and Gross Margin (2019-2024)
 - 13.17.4 Gorilla Grip Main Business Overview
 - 13.17.5 Gorilla Grip Latest Developments
- 13.18 mDesign
- 13.18.1 mDesign Company Information



- 13.18.2 mDesign Welcome Mat Product Portfolios and Specifications
- 13.18.3 mDesign Welcome Mat Sales, Revenue, Price and Gross Margin (2019-2024)
- 13.18.4 mDesign Main Business Overview
- 13.18.5 mDesign Latest Developments
- 13.19 Notrax
 - 13.19.1 Notrax Company Information
 - 13.19.2 Notrax Welcome Mat Product Portfolios and Specifications
 - 13.19.3 Notrax Welcome Mat Sales, Revenue, Price and Gross Margin (2019-2024)
 - 13.19.4 Notrax Main Business Overview
 - 13.19.5 Notrax Latest Developments
- 13.20 Doormats & More
 - 13.20.1 Doormats & More Company Information
- 13.20.2 Doormats & More Welcome Mat Product Portfolios and Specifications
- 13.20.3 Doormats & More Welcome Mat Sales, Revenue, Price and Gross Margin (2019-2024)
- 13.20.4 Doormats & More Main Business Overview
- 13.20.5 Doormats & More Latest Developments
- 13.21 Plow & Hearth
 - 13.21.1 Plow & Hearth Company Information
 - 13.21.2 Plow & Hearth Welcome Mat Product Portfolios and Specifications
- 13.21.3 Plow & Hearth Welcome Mat Sales, Revenue, Price and Gross Margin (2019-2024)
 - 13.21.4 Plow & Hearth Main Business Overview
 - 13.21.5 Plow & Hearth Latest Developments
- 13.22 Shiraleah
 - 13.22.1 Shiraleah Company Information
 - 13.22.2 Shiraleah Welcome Mat Product Portfolios and Specifications
 - 13.22.3 Shiraleah Welcome Mat Sales, Revenue, Price and Gross Margin (2019-2024)
 - 13.22.4 Shiraleah Main Business Overview
 - 13.22.5 Shiraleah Latest Developments
- 13.23 Society6
 - 13.23.1 Society6 Company Information
 - 13.23.2 Society 6 Welcome Mat Product Portfolios and Specifications
 - 13.23.3 Society6 Welcome Mat Sales, Revenue, Price and Gross Margin (2019-2024)
 - 13.23.4 Society6 Main Business Overview
 - 13.23.5 Society6 Latest Developments
- 13.24 Sunnydaze
 - 13.24.1 Sunnydaze Company Information
 - 13.24.2 Sunnydaze Welcome Mat Product Portfolios and Specifications



- 13.24.3 Sunnydaze Welcome Mat Sales, Revenue, Price and Gross Margin (2019-2024)
 - 13.24.4 Sunnydaze Main Business Overview
 - 13.24.5 Sunnydaze Latest Developments
- 13.25 The Lakeside Collection
 - 13.25.1 The Lakeside Collection Company Information
 - 13.25.2 The Lakeside Collection Welcome Mat Product Portfolios and Specifications
- 13.25.3 The Lakeside Collection Welcome Mat Sales, Revenue, Price and Gross Margin (2019-2024)
 - 13.25.4 The Lakeside Collection Main Business Overview
 - 13.25.5 The Lakeside Collection Latest Developments

14 RESEARCH FINDINGS AND CONCLUSION



List Of Tables

LIST OF TABLES

- Table 1. Welcome Mat Annual Sales CAGR by Geographic Region (2019, 2023 & 2030) & (\$ millions)
- Table 2. Welcome Mat Annual Sales CAGR by Country/Region (2019, 2023 & 2030) & (\$ millions)
- Table 3. Major Players of Indoor Mats
- Table 4. Major Players of Outdoor Mats
- Table 5. Global Welcome Mat Sales by Type (2019-2024) & (K Sqm)
- Table 6. Global Welcome Mat Sales Market Share by Type (2019-2024)
- Table 7. Global Welcome Mat Revenue by Type (2019-2024) & (\$ million)
- Table 8. Global Welcome Mat Revenue Market Share by Type (2019-2024)
- Table 9. Global Welcome Mat Sale Price by Type (2019-2024) & (US\$/Sqm)
- Table 10. Global Welcome Mat Sales by Application (2019-2024) & (K Sqm)
- Table 11. Global Welcome Mat Sales Market Share by Application (2019-2024)
- Table 12. Global Welcome Mat Revenue by Application (2019-2024)
- Table 13. Global Welcome Mat Revenue Market Share by Application (2019-2024)
- Table 14. Global Welcome Mat Sale Price by Application (2019-2024) & (US\$/Sqm)
- Table 15. Global Welcome Mat Sales by Company (2019-2024) & (K Sqm)
- Table 16. Global Welcome Mat Sales Market Share by Company (2019-2024)
- Table 17. Global Welcome Mat Revenue by Company (2019-2024) (\$ Millions)
- Table 18. Global Welcome Mat Revenue Market Share by Company (2019-2024)
- Table 19. Global Welcome Mat Sale Price by Company (2019-2024) & (US\$/Sqm)
- Table 20. Key Manufacturers Welcome Mat Producing Area Distribution and Sales Area
- Table 21. Players Welcome Mat Products Offered
- Table 22. Welcome Mat Concentration Ratio (CR3, CR5 and CR10) & (2019-2024)
- Table 23. New Products and Potential Entrants
- Table 24. Mergers & Acquisitions, Expansion
- Table 25. Global Welcome Mat Sales by Geographic Region (2019-2024) & (K Sqm)
- Table 26. Global Welcome Mat Sales Market Share Geographic Region (2019-2024)
- Table 27. Global Welcome Mat Revenue by Geographic Region (2019-2024) & (\$ millions)
- Table 28. Global Welcome Mat Revenue Market Share by Geographic Region (2019-2024)
- Table 29. Global Welcome Mat Sales by Country/Region (2019-2024) & (K Sqm)
- Table 30. Global Welcome Mat Sales Market Share by Country/Region (2019-2024)
- Table 31. Global Welcome Mat Revenue by Country/Region (2019-2024) & (\$ millions)



- Table 32. Global Welcome Mat Revenue Market Share by Country/Region (2019-2024)
- Table 33. Americas Welcome Mat Sales by Country (2019-2024) & (K Sqm)
- Table 34. Americas Welcome Mat Sales Market Share by Country (2019-2024)
- Table 35. Americas Welcome Mat Revenue by Country (2019-2024) & (\$ Millions)
- Table 36. Americas Welcome Mat Revenue Market Share by Country (2019-2024)
- Table 37. Americas Welcome Mat Sales by Type (2019-2024) & (K Sqm)
- Table 38. Americas Welcome Mat Sales by Application (2019-2024) & (K Sqm)
- Table 39. APAC Welcome Mat Sales by Region (2019-2024) & (K Sqm)
- Table 40. APAC Welcome Mat Sales Market Share by Region (2019-2024)
- Table 41. APAC Welcome Mat Revenue by Region (2019-2024) & (\$ Millions)
- Table 42. APAC Welcome Mat Revenue Market Share by Region (2019-2024)
- Table 43. APAC Welcome Mat Sales by Type (2019-2024) & (K Sqm)
- Table 44. APAC Welcome Mat Sales by Application (2019-2024) & (K Sqm)
- Table 45. Europe Welcome Mat Sales by Country (2019-2024) & (K Sqm)
- Table 46. Europe Welcome Mat Sales Market Share by Country (2019-2024)
- Table 47. Europe Welcome Mat Revenue by Country (2019-2024) & (\$ Millions)
- Table 48. Europe Welcome Mat Revenue Market Share by Country (2019-2024)
- Table 49. Europe Welcome Mat Sales by Type (2019-2024) & (K Sqm)
- Table 50. Europe Welcome Mat Sales by Application (2019-2024) & (K Sqm)
- Table 51. Middle East & Africa Welcome Mat Sales by Country (2019-2024) & (K Sqm)
- Table 52. Middle East & Africa Welcome Mat Sales Market Share by Country (2019-2024)
- Table 53. Middle East & Africa Welcome Mat Revenue by Country (2019-2024) & (\$ Millions)
- Table 54. Middle East & Africa Welcome Mat Revenue Market Share by Country (2019-2024)
- Table 55. Middle East & Africa Welcome Mat Sales by Type (2019-2024) & (K Sqm)
- Table 56. Middle East & Africa Welcome Mat Sales by Application (2019-2024) & (K Sqm)
- Table 57. Key Market Drivers & Growth Opportunities of Welcome Mat
- Table 58. Key Market Challenges & Risks of Welcome Mat
- Table 59. Key Industry Trends of Welcome Mat
- Table 60. Welcome Mat Raw Material
- Table 61. Key Suppliers of Raw Materials
- Table 62. Welcome Mat Distributors List
- Table 63. Welcome Mat Customer List
- Table 64. Global Welcome Mat Sales Forecast by Region (2025-2030) & (K Sqm)
- Table 65. Global Welcome Mat Revenue Forecast by Region (2025-2030) & (\$ millions)
- Table 66. Americas Welcome Mat Sales Forecast by Country (2025-2030) & (K Sqm)



- Table 67. Americas Welcome Mat Revenue Forecast by Country (2025-2030) & (\$ millions)
- Table 68. APAC Welcome Mat Sales Forecast by Region (2025-2030) & (K Sqm)
- Table 69. APAC Welcome Mat Revenue Forecast by Region (2025-2030) & (\$ millions)
- Table 70. Europe Welcome Mat Sales Forecast by Country (2025-2030) & (K Sqm)
- Table 71. Europe Welcome Mat Revenue Forecast by Country (2025-2030) & (\$ millions)
- Table 72. Middle East & Africa Welcome Mat Sales Forecast by Country (2025-2030) & (K Sqm)
- Table 73. Middle East & Africa Welcome Mat Revenue Forecast by Country (2025-2030) & (\$ millions)
- Table 74. Global Welcome Mat Sales Forecast by Type (2025-2030) & (K Sqm)
- Table 75. Global Welcome Mat Revenue Forecast by Type (2025-2030) & (\$ Millions)
- Table 76. Global Welcome Mat Sales Forecast by Application (2025-2030) & (K Sqm)
- Table 77. Global Welcome Mat Revenue Forecast by Application (2025-2030) & (\$ Millions)
- Table 78. IKEA Basic Information, Welcome Mat Manufacturing Base, Sales Area and Its Competitors
- Table 79. IKEA Welcome Mat Product Portfolios and Specifications
- Table 80. IKEA Welcome Mat Sales (K Sqm), Revenue (\$ Million), Price (US\$/Sqm) and Gross Margin (2019-2024)
- Table 81. IKEA Main Business
- Table 82. IKEA Latest Developments
- Table 83. Apache Mills Basic Information, Welcome Mat Manufacturing Base, Sales Area and Its Competitors
- Table 84. Apache Mills Welcome Mat Product Portfolios and Specifications
- Table 85. Apache Mills Welcome Mat Sales (K Sqm), Revenue (\$ Million), Price (US\$/Sqm) and Gross Margin (2019-2024)
- Table 86. Apache Mills Main Business
- Table 87. Apache Mills Latest Developments
- Table 88. DEXI Basic Information, Welcome Mat Manufacturing Base, Sales Area and Its Competitors
- Table 89. DEXI Welcome Mat Product Portfolios and Specifications
- Table 90. DEXI Welcome Mat Sales (K Sqm), Revenue (\$ Million), Price (US\$/Sqm) and Gross Margin (2019-2024)
- Table 91. DEXI Main Business
- Table 92. DEXI Latest Developments
- Table 93. NITORI Basic Information, Welcome Mat Manufacturing Base, Sales Area and Its Competitors



Table 94. NITORI Welcome Mat Product Portfolios and Specifications

Table 95. NITORI Welcome Mat Sales (K Sqm), Revenue (\$ Million), Price (US\$/Sqm) and Gross Margin (2019-2024)

Table 96. NITORI Main Business

Table 97. NITORI Latest Developments

Table 98. TAYOHYA Basic Information, Welcome Mat Manufacturing Base, Sales Area and Its Competitors

Table 99. TAYOHYA Welcome Mat Product Portfolios and Specifications

Table 100. TAYOHYA Welcome Mat Sales (K Sqm), Revenue (\$ Million), Price

(US\$/Sqm) and Gross Margin (2019-2024)

Table 101. TAYOHYA Main Business

Table 102. TAYOHYA Latest Developments

Table 103. Waterhog Basic Information, Welcome Mat Manufacturing Base, Sales Area and Its Competitors

Table 104. Waterhog Welcome Mat Product Portfolios and Specifications

Table 105. Waterhog Welcome Mat Sales (K Sqm), Revenue (\$ Million), Price

(US\$/Sqm) and Gross Margin (2019-2024)

Table 106. Waterhog Main Business

Table 107. Waterhog Latest Developments

Table 108. Bungalow Flooring Basic Information, Welcome Mat Manufacturing Base,

Sales Area and Its Competitors

Table 109. Bungalow Flooring Welcome Mat Product Portfolios and Specifications

Table 110. Bungalow Flooring Welcome Mat Sales (K Sqm), Revenue (\$ Million), Price (US\$/Sqm) and Gross Margin (2019-2024)

Table 111. Bungalow Flooring Main Business

Table 112. Bungalow Flooring Latest Developments

Table 113. Leggett & Platt Basic Information, Welcome Mat Manufacturing Base, Sales Area and Its Competitors

Table 114. Leggett & Platt Welcome Mat Product Portfolios and Specifications

Table 115. Leggett & Platt Welcome Mat Sales (K Sqm), Revenue (\$ Million), Price (US\$/Sqm) and Gross Margin (2019-2024)

Table 116. Leggett & Platt Main Business

Table 117. Leggett & Platt Latest Developments

Table 118. Danica Studio Basic Information, Welcome Mat Manufacturing Base, Sales Area and Its Competitors

Table 119. Danica Studio Welcome Mat Product Portfolios and Specifications

Table 120. Danica Studio Welcome Mat Sales (K Sqm), Revenue (\$ Million), Price

(US\$/Sqm) and Gross Margin (2019-2024)

Table 121. Danica Studio Main Business



Table 122. Danica Studio Latest Developments

Table 123. Elrene Home Fashions Basic Information, Welcome Mat Manufacturing

Base, Sales Area and Its Competitors

Table 124. Elrene Home Fashions Welcome Mat Product Portfolios and Specifications

Table 125. Elrene Home Fashions Welcome Mat Sales (K Sqm), Revenue (\$ Million),

Price (US\$/Sqm) and Gross Margin (2019-2024)

Table 126. Elrene Home Fashions Main Business

Table 127. Elrene Home Fashions Latest Developments

Table 128. Calloway Mills Basic Information, Welcome Mat Manufacturing Base, Sales Area and Its Competitors

Table 129. Calloway Mills Welcome Mat Product Portfolios and Specifications

Table 130. Calloway Mills Welcome Mat Sales (K Sqm), Revenue (\$ Million), Price

(US\$/Sqm) and Gross Margin (2019-2024)

Table 131. Calloway Mills Main Business

Table 132. Calloway Mills Latest Developments

Table 133. Evergreen Basic Information, Welcome Mat Manufacturing Base, Sales Area and Its Competitors

Table 134. Evergreen Welcome Mat Product Portfolios and Specifications

Table 135. Evergreen Welcome Mat Sales (K Sqm), Revenue (\$ Million), Price

(US\$/Sqm) and Gross Margin (2019-2024)

Table 136. Evergreen Main Business

Table 137. Evergreen Latest Developments

Table 138. DII Basic Information, Welcome Mat Manufacturing Base, Sales Area and Its Competitors

Table 139. DII Welcome Mat Product Portfolios and Specifications

Table 140. DII Welcome Mat Sales (K Sqm), Revenue (\$ Million), Price (US\$/Sqm) and Gross Margin (2019-2024)

Table 141. DII Main Business

Table 142. DII Latest Developments

Table 143. Juvale Basic Information, Welcome Mat Manufacturing Base, Sales Area and Its Competitors

Table 144. Juvale Welcome Mat Product Portfolios and Specifications

Table 145. Juvale Welcome Mat Sales (K Sqm), Revenue (\$ Million), Price (US\$/Sqm) and Gross Margin (2019-2024)

Table 146. Juvale Main Business

Table 147. Juvale Latest Developments

Table 148. PLUS Haven Basic Information, Welcome Mat Manufacturing Base, Sales Area and Its Competitors

Table 149. PLUS Haven Welcome Mat Product Portfolios and Specifications



Table 150. PLUS Haven Welcome Mat Sales (K Sqm), Revenue (\$ Million), Price

(US\$/Sqm) and Gross Margin (2019-2024)

Table 151. PLUS Haven Main Business

Table 152. PLUS Haven Latest Developments

Table 153. Durable Corporation Basic Information, Welcome Mat Manufacturing Base,

Sales Area and Its Competitors

Table 154. Durable Corporation Welcome Mat Product Portfolios and Specifications

Table 155. Durable Corporation Welcome Mat Sales (K Sqm), Revenue (\$ Million),

Price (US\$/Sqm) and Gross Margin (2019-2024)

Table 156. Durable Corporation Main Business

Table 157. Durable Corporation Latest Developments

Table 158. Gorilla Grip Basic Information, Welcome Mat Manufacturing Base, Sales

Area and Its Competitors

Table 159. Gorilla Grip Welcome Mat Product Portfolios and Specifications

Table 160. Gorilla Grip Welcome Mat Sales (K Sqm), Revenue (\$ Million), Price

(US\$/Sqm) and Gross Margin (2019-2024)

Table 161. Gorilla Grip Main Business

Table 162. Gorilla Grip Latest Developments

Table 163. mDesign Basic Information, Welcome Mat Manufacturing Base, Sales Area

and Its Competitors

Table 164. mDesign Welcome Mat Product Portfolios and Specifications

Table 165. mDesign Welcome Mat Sales (K Sqm), Revenue (\$ Million), Price

(US\$/Sqm) and Gross Margin (2019-2024)

Table 166. mDesign Main Business

Table 167. mDesign Latest Developments

Table 168. Notrax Basic Information, Welcome Mat Manufacturing Base, Sales Area

and Its Competitors

Table 169. Notrax Welcome Mat Product Portfolios and Specifications

Table 170. Notrax Welcome Mat Sales (K Sqm), Revenue (\$ Million), Price (US\$/Sqm)

and Gross Margin (2019-2024)

Table 171. Notrax Main Business

Table 172. Notrax Latest Developments

Table 173. Doormats & More Basic Information, Welcome Mat Manufacturing Base,

Sales Area and Its Competitors

Table 174. Doormats & More Welcome Mat Product Portfolios and Specifications

Table 175. Doormats & More Welcome Mat Sales (K Sqm), Revenue (\$ Million), Price

(US\$/Sqm) and Gross Margin (2019-2024)

Table 176. Doormats & More Main Business

Table 177. Doormats & More Latest Developments



Table 178. Plow & Hearth Basic Information, Welcome Mat Manufacturing Base, Sales Area and Its Competitors

Table 179. Plow & Hearth Welcome Mat Product Portfolios and Specifications

Table 180. Plow & Hearth Welcome Mat Sales (K Sqm), Revenue (\$ Million), Price (US\$/Sqm) and Gross Margin (2019-2024)

Table 181. Plow & Hearth Main Business

Table 182. Plow & Hearth Latest Developments

Table 183. Shiraleah Basic Information, Welcome Mat Manufacturing Base, Sales Area and Its Competitors

Table 184. Shiraleah Welcome Mat Product Portfolios and Specifications

Table 185. Shiraleah Welcome Mat Sales (K Sqm), Revenue (\$ Million), Price

(US\$/Sqm) and Gross Margin (2019-2024)

Table 186. Shiraleah Main Business

Table 187. Shiraleah Latest Developments

Table 188. Society6 Basic Information, Welcome Mat Manufacturing Base, Sales Area and Its Competitors

Table 189. Society6 Welcome Mat Product Portfolios and Specifications

Table 190. Society6 Welcome Mat Sales (K Sqm), Revenue (\$ Million), Price

(US\$/Sqm) and Gross Margin (2019-2024)

Table 191. Society6 Main Business

Table 192. Society6 Latest Developments

Table 193. Sunnydaze Basic Information, Welcome Mat Manufacturing Base, Sales Area and Its Competitors

Table 194. Sunnydaze Welcome Mat Product Portfolios and Specifications

Table 195. Sunnydaze Welcome Mat Sales (K Sqm), Revenue (\$ Million), Price

(US\$/Sqm) and Gross Margin (2019-2024)

Table 196. Sunnydaze Main Business

Table 197. Sunnydaze Latest Developments

Table 198. The Lakeside Collection Basic Information, Welcome Mat Manufacturing

Base, Sales Area and Its Competitors

Table 199. The Lakeside Collection Welcome Mat Product Portfolios and Specifications

Table 200. The Lakeside Collection Welcome Mat Sales (K Sqm), Revenue (\$ Million),

Price (US\$/Sqm) and Gross Margin (2019-2024)

Table 201. The Lakeside Collection Main Business

Table 202. The Lakeside Collection Latest Developments



List Of Figures

LIST OF FIGURES

- Figure 1. Picture of Welcome Mat
- Figure 2. Welcome Mat Report Years Considered
- Figure 3. Research Objectives
- Figure 4. Research Methodology
- Figure 5. Research Process and Data Source
- Figure 6. Global Welcome Mat Sales Growth Rate 2019-2030 (K Sqm)
- Figure 7. Global Welcome Mat Revenue Growth Rate 2019-2030 (\$ Millions)
- Figure 8. Welcome Mat Sales by Region (2019, 2023 & 2030) & (\$ Millions)
- Figure 9. Product Picture of Indoor Mats
- Figure 10. Product Picture of Outdoor Mats
- Figure 11. Global Welcome Mat Sales Market Share by Type in 2023
- Figure 12. Global Welcome Mat Revenue Market Share by Type (2019-2024)
- Figure 13. Welcome Mat Consumed in Supermarkets/Hypermarkets
- Figure 14. Global Welcome Mat Market: Supermarkets/Hypermarkets (2019-2024) & (K Sqm)
- Figure 15. Welcome Mat Consumed in Convenience Stores
- Figure 16. Global Welcome Mat Market: Convenience Stores (2019-2024) & (K Sqm)
- Figure 17. Welcome Mat Consumed in Independent Retailers
- Figure 18. Global Welcome Mat Market: Independent Retailers (2019-2024) & (K Sqm)
- Figure 19. Welcome Mat Consumed in Online Sales
- Figure 20. Global Welcome Mat Market: Online Sales (2019-2024) & (K Sqm)
- Figure 21. Welcome Mat Consumed in Others
- Figure 22. Global Welcome Mat Market: Others (2019-2024) & (K Sqm)
- Figure 23. Global Welcome Mat Sales Market Share by Application (2023)
- Figure 24. Global Welcome Mat Revenue Market Share by Application in 2023
- Figure 25. Welcome Mat Sales Market by Company in 2023 (K Sgm)
- Figure 26. Global Welcome Mat Sales Market Share by Company in 2023
- Figure 27. Welcome Mat Revenue Market by Company in 2023 (\$ Million)
- Figure 28. Global Welcome Mat Revenue Market Share by Company in 2023
- Figure 29. Global Welcome Mat Sales Market Share by Geographic Region (2019-2024)
- Figure 30. Global Welcome Mat Revenue Market Share by Geographic Region in 2023
- Figure 31. Americas Welcome Mat Sales 2019-2024 (K Sqm)
- Figure 32. Americas Welcome Mat Revenue 2019-2024 (\$ Millions)
- Figure 33. APAC Welcome Mat Sales 2019-2024 (K Sqm)



- Figure 34. APAC Welcome Mat Revenue 2019-2024 (\$ Millions)
- Figure 35. Europe Welcome Mat Sales 2019-2024 (K Sqm)
- Figure 36. Europe Welcome Mat Revenue 2019-2024 (\$ Millions)
- Figure 37. Middle East & Africa Welcome Mat Sales 2019-2024 (K Sqm)
- Figure 38. Middle East & Africa Welcome Mat Revenue 2019-2024 (\$ Millions)
- Figure 39. Americas Welcome Mat Sales Market Share by Country in 2023
- Figure 40. Americas Welcome Mat Revenue Market Share by Country in 2023
- Figure 41. Americas Welcome Mat Sales Market Share by Type (2019-2024)
- Figure 42. Americas Welcome Mat Sales Market Share by Application (2019-2024)
- Figure 43. United States Welcome Mat Revenue Growth 2019-2024 (\$ Millions)
- Figure 44. Canada Welcome Mat Revenue Growth 2019-2024 (\$ Millions)
- Figure 45. Mexico Welcome Mat Revenue Growth 2019-2024 (\$ Millions)
- Figure 46. Brazil Welcome Mat Revenue Growth 2019-2024 (\$ Millions)
- Figure 47. APAC Welcome Mat Sales Market Share by Region in 2023
- Figure 48. APAC Welcome Mat Revenue Market Share by Regions in 2023
- Figure 49. APAC Welcome Mat Sales Market Share by Type (2019-2024)
- Figure 50. APAC Welcome Mat Sales Market Share by Application (2019-2024)
- Figure 51. China Welcome Mat Revenue Growth 2019-2024 (\$ Millions)
- Figure 52. Japan Welcome Mat Revenue Growth 2019-2024 (\$ Millions)
- Figure 53. South Korea Welcome Mat Revenue Growth 2019-2024 (\$ Millions)
- Figure 54. Southeast Asia Welcome Mat Revenue Growth 2019-2024 (\$ Millions)
- Figure 55. India Welcome Mat Revenue Growth 2019-2024 (\$ Millions)
- Figure 56. Australia Welcome Mat Revenue Growth 2019-2024 (\$ Millions)
- Figure 57. China Taiwan Welcome Mat Revenue Growth 2019-2024 (\$ Millions)
- Figure 58. Europe Welcome Mat Sales Market Share by Country in 2023
- Figure 59. Europe Welcome Mat Revenue Market Share by Country in 2023
- Figure 60. Europe Welcome Mat Sales Market Share by Type (2019-2024)
- Figure 61. Europe Welcome Mat Sales Market Share by Application (2019-2024)
- Figure 62. Germany Welcome Mat Revenue Growth 2019-2024 (\$ Millions)
- Figure 63. France Welcome Mat Revenue Growth 2019-2024 (\$ Millions)
- Figure 64. UK Welcome Mat Revenue Growth 2019-2024 (\$ Millions)
- Figure 65. Italy Welcome Mat Revenue Growth 2019-2024 (\$ Millions)
- Figure 66. Russia Welcome Mat Revenue Growth 2019-2024 (\$ Millions)
- Figure 67. Middle East & Africa Welcome Mat Sales Market Share by Country in 2023
- Figure 68. Middle East & Africa Welcome Mat Revenue Market Share by Country in 2023
- Figure 69. Middle East & Africa Welcome Mat Sales Market Share by Type (2019-2024)
- Figure 70. Middle East & Africa Welcome Mat Sales Market Share by Application (2019-2024)



- Figure 71. Egypt Welcome Mat Revenue Growth 2019-2024 (\$ Millions)
- Figure 72. South Africa Welcome Mat Revenue Growth 2019-2024 (\$ Millions)
- Figure 73. Israel Welcome Mat Revenue Growth 2019-2024 (\$ Millions)
- Figure 74. Turkey Welcome Mat Revenue Growth 2019-2024 (\$ Millions)
- Figure 75. GCC Country Welcome Mat Revenue Growth 2019-2024 (\$ Millions)
- Figure 76. Manufacturing Cost Structure Analysis of Welcome Mat in 2023
- Figure 77. Manufacturing Process Analysis of Welcome Mat
- Figure 78. Industry Chain Structure of Welcome Mat
- Figure 79. Channels of Distribution
- Figure 80. Global Welcome Mat Sales Market Forecast by Region (2025-2030)
- Figure 81. Global Welcome Mat Revenue Market Share Forecast by Region (2025-2030)
- Figure 82. Global Welcome Mat Sales Market Share Forecast by Type (2025-2030)
- Figure 83. Global Welcome Mat Revenue Market Share Forecast by Type (2025-2030)
- Figure 84. Global Welcome Mat Sales Market Share Forecast by Application (2025-2030)
- Figure 85. Global Welcome Mat Revenue Market Share Forecast by Application (2025-2030)



I would like to order

Product name: Global Welcome Mat Market Growth 2024-2030

Product link: https://marketpublishers.com/r/G46653A72EF2EN.html

Price: US\$ 3,660.00 (Single User License / Electronic Delivery)

If you want to order Corporate License or Hard Copy, please, contact our Customer

Service:

info@marketpublishers.com

Payment

To pay by Credit Card (Visa, MasterCard, American Express, PayPal), please, click button on product page https://marketpublishers.com/r/G46653A72EF2EN.html

To pay by Wire Transfer, please, fill in your contact details in the form below:

First name:	
Last name:	
Email:	
Company:	
Address:	
City:	
Zip code:	
Country:	
Tel:	
Fax:	
Your message:	
	**All fields are required
	Custumer signature

Please, note that by ordering from marketpublishers.com you are agreeing to our Terms & Conditions at https://marketpublishers.com/docs/terms.html

To place an order via fax simply print this form, fill in the information below and fax the completed form to +44 20 7900 3970