

## **Global Watersports Helmets Market Growth 2024-2030**

https://marketpublishers.com/r/G03CC3AAE016EN.html

Date: June 2024

Pages: 138

Price: US\$ 3,660.00 (Single User License)

ID: G03CC3AAE016EN

## **Abstracts**

The report requires updating with new data and is sent in 48 hours after order is placed.

According to our LPI (LP Information) latest study, the global Watersports Helmets market size was valued at US\$ million in 2023. With growing demand in downstream market, the Watersports Helmets is forecast to a readjusted size of US\$ million by 2030 with a CAGR of % during review period.

The research report highlights the growth potential of the global Watersports Helmets market. Watersports Helmets are expected to show stable growth in the future market. However, product differentiation, reducing costs, and supply chain optimization remain crucial for the widespread adoption of Watersports Helmets. Market players need to invest in research and development, forge strategic partnerships, and align their offerings with evolving consumer preferences to capitalize on the immense opportunities presented by the Watersports Helmets market.

A watersports helmet is a form of protective gear worn to protect the head while players are doing watersports.

#### Key Features:

The report on Watersports Helmets market reflects various aspects and provide valuable insights into the industry.

Market Size and Growth: The research report provide an overview of the current size and growth of the Watersports Helmets market. It may include historical data, market segmentation by Type (e.g., Watersports Helmets With Ear Protection, Watersports Helmets Without Ear Protection), and regional breakdowns.



Market Drivers and Challenges: The report can identify and analyse the factors driving the growth of the Watersports Helmets market, such as government regulations, environmental concerns, technological advancements, and changing consumer preferences. It can also highlight the challenges faced by the industry, including infrastructure limitations, range anxiety, and high upfront costs.

Competitive Landscape: The research report provides analysis of the competitive landscape within the Watersports Helmets market. It includes profiles of key players, their market share, strategies, and product offerings. The report can also highlight emerging players and their potential impact on the market.

Technological Developments: The research report can delve into the latest technological developments in the Watersports Helmets industry. This include advancements in Watersports Helmets technology, Watersports Helmets new entrants, Watersports Helmets new investment, and other innovations that are shaping the future of Watersports Helmets.

Downstream Procumbent Preference: The report can shed light on customer procumbent behaviour and adoption trends in the Watersports Helmets market. It includes factors influencing customer 'purchasing decisions, preferences for Watersports Helmets product.

Government Policies and Incentives: The research report analyse the impact of government policies and incentives on the Watersports Helmets market. This may include an assessment of regulatory frameworks, subsidies, tax incentives, and other measures aimed at promoting Watersports Helmets market. The report also evaluates the effectiveness of these policies in driving market growth.

Environmental Impact and Sustainability: The research report assess the environmental impact and sustainability aspects of the Watersports Helmets market.

Market Forecasts and Future Outlook: Based on the analysis conducted, the research report provide market forecasts and outlook for the Watersports Helmets industry. This includes projections of market size, growth rates, regional trends, and predictions on technological advancements and policy developments.

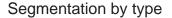
Recommendations and Opportunities: The report conclude with recommendations for industry stakeholders, policymakers, and investors. It highlights potential opportunities for market players to capitalize on emerging trends, overcome challenges, and



contribute to the growth and development of the Watersports Helmets market.

Market Segmentation:

Watersports Helmets market is split by Type and by Application. For the period 2019-2030, the growth among segments provides accurate calculations and forecasts for consumption value by Type, and by Application in terms of volume and value.



Watersports Helmets With Ear Protection

Watersports Helmets Without Ear Protection

## Segmentation by application

Sports Race

Entertainment

This report also splits the market by region:

#### Americas

**United States** 

Canada

Mexico

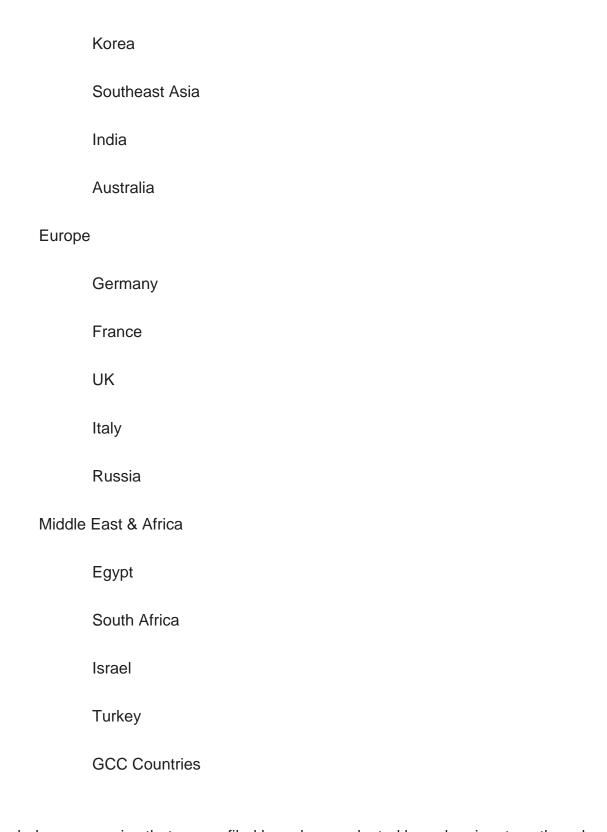
Brazil

**APAC** 

China

Japan

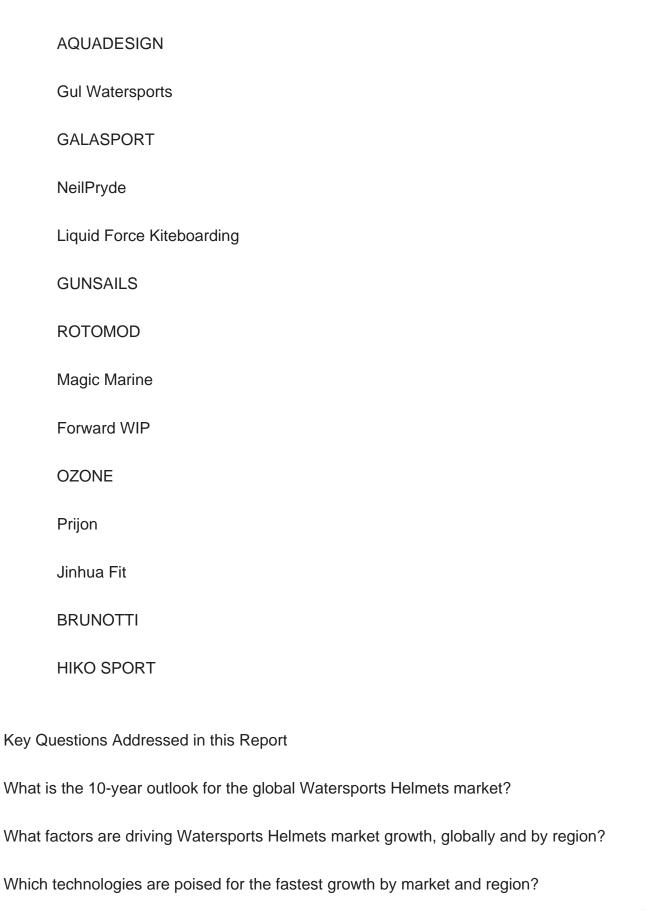




The below companies that are profiled have been selected based on inputs gathered from primary experts and analyzing the company's coverage, product portfolio, its market penetration.

Jobe





How do Watersports Helmets market opportunities vary by end market size?



How does Watersports Helmets break out type, application?



## **Contents**

#### 1 SCOPE OF THE REPORT

- 1.1 Market Introduction
- 1.2 Years Considered
- 1.3 Research Objectives
- 1.4 Market Research Methodology
- 1.5 Research Process and Data Source
- 1.6 Economic Indicators
- 1.7 Currency Considered
- 1.8 Market Estimation Caveats

#### 2 EXECUTIVE SUMMARY

- 2.1 World Market Overview
- 2.1.1 Global Watersports Helmets Annual Sales 2019-2030
- 2.1.2 World Current & Future Analysis for Watersports Helmets by Geographic Region, 2019, 2023 & 2030
- 2.1.3 World Current & Future Analysis for Watersports Helmets by Country/Region, 2019, 2023 & 2030
- 2.2 Watersports Helmets Segment by Type
  - 2.2.1 Watersports Helmets With Ear Protection
  - 2.2.2 Watersports Helmets Without Ear Protection
- 2.3 Watersports Helmets Sales by Type
  - 2.3.1 Global Watersports Helmets Sales Market Share by Type (2019-2024)
  - 2.3.2 Global Watersports Helmets Revenue and Market Share by Type (2019-2024)
  - 2.3.3 Global Watersports Helmets Sale Price by Type (2019-2024)
- 2.4 Watersports Helmets Segment by Application
  - 2.4.1 Sports Race
  - 2.4.2 Entertainment
- 2.5 Watersports Helmets Sales by Application
  - 2.5.1 Global Watersports Helmets Sale Market Share by Application (2019-2024)
- 2.5.2 Global Watersports Helmets Revenue and Market Share by Application (2019-2024)
  - 2.5.3 Global Watersports Helmets Sale Price by Application (2019-2024)

#### 3 GLOBAL WATERSPORTS HELMETS BY COMPANY



- 3.1 Global Watersports Helmets Breakdown Data by Company
  - 3.1.1 Global Watersports Helmets Annual Sales by Company (2019-2024)
  - 3.1.2 Global Watersports Helmets Sales Market Share by Company (2019-2024)
- 3.2 Global Watersports Helmets Annual Revenue by Company (2019-2024)
- 3.2.1 Global Watersports Helmets Revenue by Company (2019-2024)
- 3.2.2 Global Watersports Helmets Revenue Market Share by Company (2019-2024)
- 3.3 Global Watersports Helmets Sale Price by Company
- 3.4 Key Manufacturers Watersports Helmets Producing Area Distribution, Sales Area, Product Type
  - 3.4.1 Key Manufacturers Watersports Helmets Product Location Distribution
  - 3.4.2 Players Watersports Helmets Products Offered
- 3.5 Market Concentration Rate Analysis
  - 3.5.1 Competition Landscape Analysis
  - 3.5.2 Concentration Ratio (CR3, CR5 and CR10) & (2019-2024)
- 3.6 New Products and Potential Entrants
- 3.7 Mergers & Acquisitions, Expansion

# 4 WORLD HISTORIC REVIEW FOR WATERSPORTS HELMETS BY GEOGRAPHIC REGION

- 4.1 World Historic Watersports Helmets Market Size by Geographic Region (2019-2024)
  - 4.1.1 Global Watersports Helmets Annual Sales by Geographic Region (2019-2024)
- 4.1.2 Global Watersports Helmets Annual Revenue by Geographic Region (2019-2024)
- 4.2 World Historic Watersports Helmets Market Size by Country/Region (2019-2024)
  - 4.2.1 Global Watersports Helmets Annual Sales by Country/Region (2019-2024)
- 4.2.2 Global Watersports Helmets Annual Revenue by Country/Region (2019-2024)
- 4.3 Americas Watersports Helmets Sales Growth
- 4.4 APAC Watersports Helmets Sales Growth
- 4.5 Europe Watersports Helmets Sales Growth
- 4.6 Middle East & Africa Watersports Helmets Sales Growth

#### **5 AMERICAS**

- 5.1 Americas Watersports Helmets Sales by Country
  - 5.1.1 Americas Watersports Helmets Sales by Country (2019-2024)
- 5.1.2 Americas Watersports Helmets Revenue by Country (2019-2024)
- 5.2 Americas Watersports Helmets Sales by Type



- 5.3 Americas Watersports Helmets Sales by Application
- 5.4 United States
- 5.5 Canada
- 5.6 Mexico
- 5.7 Brazil

#### 6 APAC

- 6.1 APAC Watersports Helmets Sales by Region
  - 6.1.1 APAC Watersports Helmets Sales by Region (2019-2024)
  - 6.1.2 APAC Watersports Helmets Revenue by Region (2019-2024)
- 6.2 APAC Watersports Helmets Sales by Type
- 6.3 APAC Watersports Helmets Sales by Application
- 6.4 China
- 6.5 Japan
- 6.6 South Korea
- 6.7 Southeast Asia
- 6.8 India
- 6.9 Australia
- 6.10 China Taiwan

## **7 EUROPE**

- 7.1 Europe Watersports Helmets by Country
  - 7.1.1 Europe Watersports Helmets Sales by Country (2019-2024)
  - 7.1.2 Europe Watersports Helmets Revenue by Country (2019-2024)
- 7.2 Europe Watersports Helmets Sales by Type
- 7.3 Europe Watersports Helmets Sales by Application
- 7.4 Germany
- 7.5 France
- 7.6 UK
- 7.7 Italy
- 7.8 Russia

## **8 MIDDLE EAST & AFRICA**

- 8.1 Middle East & Africa Watersports Helmets by Country
- 8.1.1 Middle East & Africa Watersports Helmets Sales by Country (2019-2024)
- 8.1.2 Middle East & Africa Watersports Helmets Revenue by Country (2019-2024)



- 8.2 Middle East & Africa Watersports Helmets Sales by Type
- 8.3 Middle East & Africa Watersports Helmets Sales by Application
- 8.4 Egypt
- 8.5 South Africa
- 8.6 Israel
- 8.7 Turkey
- 8.8 GCC Countries

## 9 MARKET DRIVERS, CHALLENGES AND TRENDS

- 9.1 Market Drivers & Growth Opportunities
- 9.2 Market Challenges & Risks
- 9.3 Industry Trends

## 10 MANUFACTURING COST STRUCTURE ANALYSIS

- 10.1 Raw Material and Suppliers
- 10.2 Manufacturing Cost Structure Analysis of Watersports Helmets
- 10.3 Manufacturing Process Analysis of Watersports Helmets
- 10.4 Industry Chain Structure of Watersports Helmets

## 11 MARKETING, DISTRIBUTORS AND CUSTOMER

- 11.1 Sales Channel
  - 11.1.1 Direct Channels
  - 11.1.2 Indirect Channels
- 11.2 Watersports Helmets Distributors
- 11.3 Watersports Helmets Customer

# 12 WORLD FORECAST REVIEW FOR WATERSPORTS HELMETS BY GEOGRAPHIC REGION

- 12.1 Global Watersports Helmets Market Size Forecast by Region
- 12.1.1 Global Watersports Helmets Forecast by Region (2025-2030)
- 12.1.2 Global Watersports Helmets Annual Revenue Forecast by Region (2025-2030)
- 12.2 Americas Forecast by Country
- 12.3 APAC Forecast by Region
- 12.4 Europe Forecast by Country
- 12.5 Middle East & Africa Forecast by Country



- 12.6 Global Watersports Helmets Forecast by Type
- 12.7 Global Watersports Helmets Forecast by Application

## 13 KEY PLAYERS ANALYSIS

- 13.1 Jobe
  - 13.1.1 Jobe Company Information
  - 13.1.2 Jobe Watersports Helmets Product Portfolios and Specifications
- 13.1.3 Jobe Watersports Helmets Sales, Revenue, Price and Gross Margin (2019-2024)
  - 13.1.4 Jobe Main Business Overview
  - 13.1.5 Jobe Latest Developments
- 13.2 AQUADESIGN
  - 13.2.1 AQUADESIGN Company Information
  - 13.2.2 AQUADESIGN Watersports Helmets Product Portfolios and Specifications
- 13.2.3 AQUADESIGN Watersports Helmets Sales, Revenue, Price and Gross Margin (2019-2024)
  - 13.2.4 AQUADESIGN Main Business Overview
  - 13.2.5 AQUADESIGN Latest Developments
- 13.3 Gul Watersports
  - 13.3.1 Gul Watersports Company Information
  - 13.3.2 Gul Watersports Watersports Helmets Product Portfolios and Specifications
- 13.3.3 Gul Watersports Watersports Helmets Sales, Revenue, Price and Gross Margin (2019-2024)
  - 13.3.4 Gul Watersports Main Business Overview
  - 13.3.5 Gul Watersports Latest Developments
- 13.4 GALASPORT
  - 13.4.1 GALASPORT Company Information
  - 13.4.2 GALASPORT Watersports Helmets Product Portfolios and Specifications
- 13.4.3 GALASPORT Watersports Helmets Sales, Revenue, Price and Gross Margin (2019-2024)
  - 13.4.4 GALASPORT Main Business Overview
  - 13.4.5 GALASPORT Latest Developments
- 13.5 NeilPryde
  - 13.5.1 NeilPryde Company Information
  - 13.5.2 NeilPryde Watersports Helmets Product Portfolios and Specifications
- 13.5.3 NeilPryde Watersports Helmets Sales, Revenue, Price and Gross Margin (2019-2024)
- 13.5.4 NeilPryde Main Business Overview



- 13.5.5 NeilPryde Latest Developments
- 13.6 Liquid Force Kiteboarding
- 13.6.1 Liquid Force Kiteboarding Company Information
- 13.6.2 Liquid Force Kiteboarding Watersports Helmets Product Portfolios and Specifications
- 13.6.3 Liquid Force Kiteboarding Watersports Helmets Sales, Revenue, Price and Gross Margin (2019-2024)
  - 13.6.4 Liquid Force Kiteboarding Main Business Overview
  - 13.6.5 Liquid Force Kiteboarding Latest Developments
- 13.7 GUNSAILS
  - 13.7.1 GUNSAILS Company Information
  - 13.7.2 GUNSAILS Watersports Helmets Product Portfolios and Specifications
- 13.7.3 GUNSAILS Watersports Helmets Sales, Revenue, Price and Gross Margin (2019-2024)
  - 13.7.4 GUNSAILS Main Business Overview
  - 13.7.5 GUNSAILS Latest Developments
- **13.8 ROTOMOD** 
  - 13.8.1 ROTOMOD Company Information
  - 13.8.2 ROTOMOD Watersports Helmets Product Portfolios and Specifications
- 13.8.3 ROTOMOD Watersports Helmets Sales, Revenue, Price and Gross Margin (2019-2024)
  - 13.8.4 ROTOMOD Main Business Overview
  - 13.8.5 ROTOMOD Latest Developments
- 13.9 Magic Marine
  - 13.9.1 Magic Marine Company Information
  - 13.9.2 Magic Marine Watersports Helmets Product Portfolios and Specifications
- 13.9.3 Magic Marine Watersports Helmets Sales, Revenue, Price and Gross Margin (2019-2024)
  - 13.9.4 Magic Marine Main Business Overview
  - 13.9.5 Magic Marine Latest Developments
- 13.10 Forward WIP
  - 13.10.1 Forward WIP Company Information
  - 13.10.2 Forward WIP Watersports Helmets Product Portfolios and Specifications
- 13.10.3 Forward WIP Watersports Helmets Sales, Revenue, Price and Gross Margin (2019-2024)
  - 13.10.4 Forward WIP Main Business Overview
  - 13.10.5 Forward WIP Latest Developments
- 13.11 OZONE
- 13.11.1 OZONE Company Information



- 13.11.2 OZONE Watersports Helmets Product Portfolios and Specifications
- 13.11.3 OZONE Watersports Helmets Sales, Revenue, Price and Gross Margin (2019-2024)
  - 13.11.4 OZONE Main Business Overview
  - 13.11.5 OZONE Latest Developments
- 13.12 Prijon
  - 13.12.1 Prijon Company Information
  - 13.12.2 Prijon Watersports Helmets Product Portfolios and Specifications
- 13.12.3 Prijon Watersports Helmets Sales, Revenue, Price and Gross Margin (2019-2024)
  - 13.12.4 Prijon Main Business Overview
  - 13.12.5 Prijon Latest Developments
- 13.13 Jinhua Fit
  - 13.13.1 Jinhua Fit Company Information
  - 13.13.2 Jinhua Fit Watersports Helmets Product Portfolios and Specifications
- 13.13.3 Jinhua Fit Watersports Helmets Sales, Revenue, Price and Gross Margin (2019-2024)
  - 13.13.4 Jinhua Fit Main Business Overview
  - 13.13.5 Jinhua Fit Latest Developments
- 13.14 BRUNOTTI
  - 13.14.1 BRUNOTTI Company Information
  - 13.14.2 BRUNOTTI Watersports Helmets Product Portfolios and Specifications
- 13.14.3 BRUNOTTI Watersports Helmets Sales, Revenue, Price and Gross Margin (2019-2024)
  - 13.14.4 BRUNOTTI Main Business Overview
  - 13.14.5 BRUNOTTI Latest Developments
- 13.15 HIKO SPORT
- 13.15.1 HIKO SPORT Company Information
- 13.15.2 HIKO SPORT Watersports Helmets Product Portfolios and Specifications
- 13.15.3 HIKO SPORT Watersports Helmets Sales, Revenue, Price and Gross Margin (2019-2024)
  - 13.15.4 HIKO SPORT Main Business Overview
  - 13.15.5 HIKO SPORT Latest Developments

## 14 RESEARCH FINDINGS AND CONCLUSION



## **List Of Tables**

#### LIST OF TABLES

- Table 1. Watersports Helmets Annual Sales CAGR by Geographic Region (2019, 2023 & 2030) & (\$ millions)
- Table 2. Watersports Helmets Annual Sales CAGR by Country/Region (2019, 2023 & 2030) & (\$ millions)
- Table 3. Major Players of Watersports Helmets With Ear Protection
- Table 4. Major Players of Watersports Helmets Without Ear Protection
- Table 5. Global Watersports Helmets Sales by Type (2019-2024) & (K Units)
- Table 6. Global Watersports Helmets Sales Market Share by Type (2019-2024)
- Table 7. Global Watersports Helmets Revenue by Type (2019-2024) & (\$ million)
- Table 8. Global Watersports Helmets Revenue Market Share by Type (2019-2024)
- Table 9. Global Watersports Helmets Sale Price by Type (2019-2024) & (US\$/Unit)
- Table 10. Global Watersports Helmets Sales by Application (2019-2024) & (K Units)
- Table 11. Global Watersports Helmets Sales Market Share by Application (2019-2024)
- Table 12. Global Watersports Helmets Revenue by Application (2019-2024)
- Table 13. Global Watersports Helmets Revenue Market Share by Application (2019-2024)
- Table 14. Global Watersports Helmets Sale Price by Application (2019-2024) & (US\$/Unit)
- Table 15. Global Watersports Helmets Sales by Company (2019-2024) & (K Units)
- Table 16. Global Watersports Helmets Sales Market Share by Company (2019-2024)
- Table 17. Global Watersports Helmets Revenue by Company (2019-2024) (\$ Millions)
- Table 18. Global Watersports Helmets Revenue Market Share by Company (2019-2024)
- Table 19. Global Watersports Helmets Sale Price by Company (2019-2024) & (US\$/Unit)
- Table 20. Key Manufacturers Watersports Helmets Producing Area Distribution and Sales Area
- Table 21. Players Watersports Helmets Products Offered
- Table 22. Watersports Helmets Concentration Ratio (CR3, CR5 and CR10) & (2019-2024)
- Table 23. New Products and Potential Entrants
- Table 24. Mergers & Acquisitions, Expansion
- Table 25. Global Watersports Helmets Sales by Geographic Region (2019-2024) & (K Units)
- Table 26. Global Watersports Helmets Sales Market Share Geographic Region



(2019-2024)

- Table 27. Global Watersports Helmets Revenue by Geographic Region (2019-2024) & (\$ millions)
- Table 28. Global Watersports Helmets Revenue Market Share by Geographic Region (2019-2024)
- Table 29. Global Watersports Helmets Sales by Country/Region (2019-2024) & (K Units)
- Table 30. Global Watersports Helmets Sales Market Share by Country/Region (2019-2024)
- Table 31. Global Watersports Helmets Revenue by Country/Region (2019-2024) & (\$ millions)
- Table 32. Global Watersports Helmets Revenue Market Share by Country/Region (2019-2024)
- Table 33. Americas Watersports Helmets Sales by Country (2019-2024) & (K Units)
- Table 34. Americas Watersports Helmets Sales Market Share by Country (2019-2024)
- Table 35. Americas Watersports Helmets Revenue by Country (2019-2024) & (\$ Millions)
- Table 36. Americas Watersports Helmets Revenue Market Share by Country (2019-2024)
- Table 37. Americas Watersports Helmets Sales by Type (2019-2024) & (K Units)
- Table 38. Americas Watersports Helmets Sales by Application (2019-2024) & (K Units)
- Table 39. APAC Watersports Helmets Sales by Region (2019-2024) & (K Units)
- Table 40. APAC Watersports Helmets Sales Market Share by Region (2019-2024)
- Table 41. APAC Watersports Helmets Revenue by Region (2019-2024) & (\$ Millions)
- Table 42. APAC Watersports Helmets Revenue Market Share by Region (2019-2024)
- Table 43. APAC Watersports Helmets Sales by Type (2019-2024) & (K Units)
- Table 44. APAC Watersports Helmets Sales by Application (2019-2024) & (K Units)
- Table 45. Europe Watersports Helmets Sales by Country (2019-2024) & (K Units)
- Table 46. Europe Watersports Helmets Sales Market Share by Country (2019-2024)
- Table 47. Europe Watersports Helmets Revenue by Country (2019-2024) & (\$ Millions)
- Table 48. Europe Watersports Helmets Revenue Market Share by Country (2019-2024)
- Table 49. Europe Watersports Helmets Sales by Type (2019-2024) & (K Units)
- Table 50. Europe Watersports Helmets Sales by Application (2019-2024) & (K Units)
- Table 51. Middle East & Africa Watersports Helmets Sales by Country (2019-2024) & (K Units)
- Table 52. Middle East & Africa Watersports Helmets Sales Market Share by Country (2019-2024)
- Table 53. Middle East & Africa Watersports Helmets Revenue by Country (2019-2024) & (\$ Millions)



- Table 54. Middle East & Africa Watersports Helmets Revenue Market Share by Country (2019-2024)
- Table 55. Middle East & Africa Watersports Helmets Sales by Type (2019-2024) & (K Units)
- Table 56. Middle East & Africa Watersports Helmets Sales by Application (2019-2024) & (K Units)
- Table 57. Key Market Drivers & Growth Opportunities of Watersports Helmets
- Table 58. Key Market Challenges & Risks of Watersports Helmets
- Table 59. Key Industry Trends of Watersports Helmets
- Table 60. Watersports Helmets Raw Material
- Table 61. Key Suppliers of Raw Materials
- Table 62. Watersports Helmets Distributors List
- Table 63. Watersports Helmets Customer List
- Table 64. Global Watersports Helmets Sales Forecast by Region (2025-2030) & (K Units)
- Table 65. Global Watersports Helmets Revenue Forecast by Region (2025-2030) & (\$ millions)
- Table 66. Americas Watersports Helmets Sales Forecast by Country (2025-2030) & (K Units)
- Table 67. Americas Watersports Helmets Revenue Forecast by Country (2025-2030) & (\$ millions)
- Table 68. APAC Watersports Helmets Sales Forecast by Region (2025-2030) & (K Units)
- Table 69. APAC Watersports Helmets Revenue Forecast by Region (2025-2030) & (\$ millions)
- Table 70. Europe Watersports Helmets Sales Forecast by Country (2025-2030) & (K Units)
- Table 71. Europe Watersports Helmets Revenue Forecast by Country (2025-2030) & (\$ millions)
- Table 72. Middle East & Africa Watersports Helmets Sales Forecast by Country (2025-2030) & (K Units)
- Table 73. Middle East & Africa Watersports Helmets Revenue Forecast by Country (2025-2030) & (\$ millions)
- Table 74. Global Watersports Helmets Sales Forecast by Type (2025-2030) & (K Units)
- Table 75. Global Watersports Helmets Revenue Forecast by Type (2025-2030) & (\$ Millions)
- Table 76. Global Watersports Helmets Sales Forecast by Application (2025-2030) & (K Units)
- Table 77. Global Watersports Helmets Revenue Forecast by Application (2025-2030) &



(\$ Millions)

Table 78. Jobe Basic Information, Watersports Helmets Manufacturing Base, Sales Area and Its Competitors

Table 79. Jobe Watersports Helmets Product Portfolios and Specifications

Table 80. Jobe Watersports Helmets Sales (K Units), Revenue (\$ Million), Price (US\$/Unit) and Gross Margin (2019-2024)

Table 81. Jobe Main Business

Table 82. Jobe Latest Developments

Table 83. AQUADESIGN Basic Information, Watersports Helmets Manufacturing Base,

Sales Area and Its Competitors

Table 84. AQUADESIGN Watersports Helmets Product Portfolios and Specifications

Table 85. AQUADESIGN Watersports Helmets Sales (K Units), Revenue (\$ Million),

Price (US\$/Unit) and Gross Margin (2019-2024)

Table 86. AQUADESIGN Main Business

Table 87. AQUADESIGN Latest Developments

Table 88. Gul Watersports Basic Information, Watersports Helmets Manufacturing

Base, Sales Area and Its Competitors

Table 89. Gul Watersports Watersports Helmets Product Portfolios and Specifications

Table 90. Gul Watersports Watersports Helmets Sales (K Units), Revenue (\$ Million),

Price (US\$/Unit) and Gross Margin (2019-2024)

Table 91. Gul Watersports Main Business

Table 92. Gul Watersports Latest Developments

Table 93. GALASPORT Basic Information, Watersports Helmets Manufacturing Base,

Sales Area and Its Competitors

Table 94. GALASPORT Watersports Helmets Product Portfolios and Specifications

Table 95. GALASPORT Watersports Helmets Sales (K Units), Revenue (\$ Million),

Price (US\$/Unit) and Gross Margin (2019-2024)

Table 96. GALASPORT Main Business

Table 97. GALASPORT Latest Developments

Table 98. NeilPryde Basic Information, Watersports Helmets Manufacturing Base, Sales

Area and Its Competitors

Table 99. NeilPryde Watersports Helmets Product Portfolios and Specifications

Table 100. NeilPryde Watersports Helmets Sales (K Units), Revenue (\$ Million), Price

(US\$/Unit) and Gross Margin (2019-2024)

Table 101. NeilPryde Main Business

Table 102. NeilPryde Latest Developments

Table 103. Liquid Force Kiteboarding Basic Information, Watersports Helmets

Manufacturing Base, Sales Area and Its Competitors

Table 104. Liquid Force Kiteboarding Watersports Helmets Product Portfolios and



## **Specifications**

Table 105. Liquid Force Kiteboarding Watersports Helmets Sales (K Units), Revenue (\$ Million), Price (US\$/Unit) and Gross Margin (2019-2024)

Table 106. Liquid Force Kiteboarding Main Business

Table 107. Liquid Force Kiteboarding Latest Developments

Table 108. GUNSAILS Basic Information, Watersports Helmets Manufacturing Base,

Sales Area and Its Competitors

Table 109. GUNSAILS Watersports Helmets Product Portfolios and Specifications

Table 110. GUNSAILS Watersports Helmets Sales (K Units), Revenue (\$ Million), Price

(US\$/Unit) and Gross Margin (2019-2024)

Table 111. GUNSAILS Main Business

Table 112. GUNSAILS Latest Developments

Table 113. ROTOMOD Basic Information, Watersports Helmets Manufacturing Base,

Sales Area and Its Competitors

Table 114. ROTOMOD Watersports Helmets Product Portfolios and Specifications

Table 115. ROTOMOD Watersports Helmets Sales (K Units), Revenue (\$ Million), Price

(US\$/Unit) and Gross Margin (2019-2024)

Table 116. ROTOMOD Main Business

Table 117. ROTOMOD Latest Developments

Table 118. Magic Marine Basic Information, Watersports Helmets Manufacturing Base,

Sales Area and Its Competitors

Table 119. Magic Marine Watersports Helmets Product Portfolios and Specifications

Table 120. Magic Marine Watersports Helmets Sales (K Units), Revenue (\$ Million),

Price (US\$/Unit) and Gross Margin (2019-2024)

Table 121. Magic Marine Main Business

Table 122. Magic Marine Latest Developments

Table 123. Forward WIP Basic Information, Watersports Helmets Manufacturing Base,

Sales Area and Its Competitors

Table 124. Forward WIP Watersports Helmets Product Portfolios and Specifications

Table 125. Forward WIP Watersports Helmets Sales (K Units), Revenue (\$ Million),

Price (US\$/Unit) and Gross Margin (2019-2024)

Table 126. Forward WIP Main Business

Table 127. Forward WIP Latest Developments

Table 128. OZONE Basic Information, Watersports Helmets Manufacturing Base, Sales

Area and Its Competitors

Table 129. OZONE Watersports Helmets Product Portfolios and Specifications

Table 130. OZONE Watersports Helmets Sales (K Units), Revenue (\$ Million), Price

(US\$/Unit) and Gross Margin (2019-2024)

Table 131. OZONE Main Business



Table 132. OZONE Latest Developments

Table 133. Prijon Basic Information, Watersports Helmets Manufacturing Base, Sales Area and Its Competitors

Table 134. Prijon Watersports Helmets Product Portfolios and Specifications

Table 135. Prijon Watersports Helmets Sales (K Units), Revenue (\$ Million), Price

(US\$/Unit) and Gross Margin (2019-2024)

Table 136. Prijon Main Business

Table 137. Prijon Latest Developments

Table 138. Jinhua Fit Basic Information, Watersports Helmets Manufacturing Base,

Sales Area and Its Competitors

Table 139. Jinhua Fit Watersports Helmets Product Portfolios and Specifications

Table 140. Jinhua Fit Watersports Helmets Sales (K Units), Revenue (\$ Million), Price

(US\$/Unit) and Gross Margin (2019-2024)

Table 141. Jinhua Fit Main Business

Table 142. Jinhua Fit Latest Developments

Table 143. BRUNOTTI Basic Information, Watersports Helmets Manufacturing Base,

Sales Area and Its Competitors

Table 144. BRUNOTTI Watersports Helmets Product Portfolios and Specifications

Table 145. BRUNOTTI Watersports Helmets Sales (K Units), Revenue (\$ Million), Price

(US\$/Unit) and Gross Margin (2019-2024)

Table 146. BRUNOTTI Main Business

Table 147. BRUNOTTI Latest Developments

Table 148. HIKO SPORT Basic Information, Watersports Helmets Manufacturing Base,

Sales Area and Its Competitors

Table 149. HIKO SPORT Watersports Helmets Product Portfolios and Specifications

Table 150. HIKO SPORT Watersports Helmets Sales (K Units), Revenue (\$ Million),

Price (US\$/Unit) and Gross Margin (2019-2024)

Table 151. HIKO SPORT Main Business

Table 152. HIKO SPORT Latest Developments



## **List Of Figures**

### **LIST OF FIGURES**

- Figure 1. Picture of Watersports Helmets
- Figure 2. Watersports Helmets Report Years Considered
- Figure 3. Research Objectives
- Figure 4. Research Methodology
- Figure 5. Research Process and Data Source
- Figure 6. Global Watersports Helmets Sales Growth Rate 2019-2030 (K Units)
- Figure 7. Global Watersports Helmets Revenue Growth Rate 2019-2030 (\$ Millions)
- Figure 8. Watersports Helmets Sales by Region (2019, 2023 & 2030) & (\$ Millions)
- Figure 9. Product Picture of Watersports Helmets With Ear Protection
- Figure 10. Product Picture of Watersports Helmets Without Ear Protection
- Figure 11. Global Watersports Helmets Sales Market Share by Type in 2023
- Figure 12. Global Watersports Helmets Revenue Market Share by Type (2019-2024)
- Figure 13. Watersports Helmets Consumed in Sports Race
- Figure 14. Global Watersports Helmets Market: Sports Race (2019-2024) & (K Units)
- Figure 15. Watersports Helmets Consumed in Entertainment
- Figure 16. Global Watersports Helmets Market: Entertainment (2019-2024) & (K Units)
- Figure 17. Global Watersports Helmets Sales Market Share by Application (2023)
- Figure 18. Global Watersports Helmets Revenue Market Share by Application in 2023
- Figure 19. Watersports Helmets Sales Market by Company in 2023 (K Units)
- Figure 20. Global Watersports Helmets Sales Market Share by Company in 2023
- Figure 21. Watersports Helmets Revenue Market by Company in 2023 (\$ Million)
- Figure 22. Global Watersports Helmets Revenue Market Share by Company in 2023
- Figure 23. Global Watersports Helmets Sales Market Share by Geographic Region (2019-2024)
- Figure 24. Global Watersports Helmets Revenue Market Share by Geographic Region in 2023
- Figure 25. Americas Watersports Helmets Sales 2019-2024 (K Units)
- Figure 26. Americas Watersports Helmets Revenue 2019-2024 (\$ Millions)
- Figure 27. APAC Watersports Helmets Sales 2019-2024 (K Units)
- Figure 28. APAC Watersports Helmets Revenue 2019-2024 (\$ Millions)
- Figure 29. Europe Watersports Helmets Sales 2019-2024 (K Units)
- Figure 30. Europe Watersports Helmets Revenue 2019-2024 (\$ Millions)
- Figure 31. Middle East & Africa Watersports Helmets Sales 2019-2024 (K Units)
- Figure 32. Middle East & Africa Watersports Helmets Revenue 2019-2024 (\$ Millions)
- Figure 33. Americas Watersports Helmets Sales Market Share by Country in 2023



- Figure 34. Americas Watersports Helmets Revenue Market Share by Country in 2023
- Figure 35. Americas Watersports Helmets Sales Market Share by Type (2019-2024)
- Figure 36. Americas Watersports Helmets Sales Market Share by Application (2019-2024)
- Figure 37. United States Watersports Helmets Revenue Growth 2019-2024 (\$ Millions)
- Figure 38. Canada Watersports Helmets Revenue Growth 2019-2024 (\$ Millions)
- Figure 39. Mexico Watersports Helmets Revenue Growth 2019-2024 (\$ Millions)
- Figure 40. Brazil Watersports Helmets Revenue Growth 2019-2024 (\$ Millions)
- Figure 41. APAC Watersports Helmets Sales Market Share by Region in 2023
- Figure 42. APAC Watersports Helmets Revenue Market Share by Regions in 2023
- Figure 43. APAC Watersports Helmets Sales Market Share by Type (2019-2024)
- Figure 44. APAC Watersports Helmets Sales Market Share by Application (2019-2024)
- Figure 45. China Watersports Helmets Revenue Growth 2019-2024 (\$ Millions)
- Figure 46. Japan Watersports Helmets Revenue Growth 2019-2024 (\$ Millions)
- Figure 47. South Korea Watersports Helmets Revenue Growth 2019-2024 (\$ Millions)
- Figure 48. Southeast Asia Watersports Helmets Revenue Growth 2019-2024 (\$ Millions)
- Figure 49. India Watersports Helmets Revenue Growth 2019-2024 (\$ Millions)
- Figure 50. Australia Watersports Helmets Revenue Growth 2019-2024 (\$ Millions)
- Figure 51. China Taiwan Watersports Helmets Revenue Growth 2019-2024 (\$ Millions)
- Figure 52. Europe Watersports Helmets Sales Market Share by Country in 2023
- Figure 53. Europe Watersports Helmets Revenue Market Share by Country in 2023
- Figure 54. Europe Watersports Helmets Sales Market Share by Type (2019-2024)
- Figure 55. Europe Watersports Helmets Sales Market Share by Application (2019-2024)
- Figure 56. Germany Watersports Helmets Revenue Growth 2019-2024 (\$ Millions)
- Figure 57. France Watersports Helmets Revenue Growth 2019-2024 (\$ Millions)
- Figure 58. UK Watersports Helmets Revenue Growth 2019-2024 (\$ Millions)
- Figure 59. Italy Watersports Helmets Revenue Growth 2019-2024 (\$ Millions)
- Figure 60. Russia Watersports Helmets Revenue Growth 2019-2024 (\$ Millions)
- Figure 61. Middle East & Africa Watersports Helmets Sales Market Share by Country in 2023
- Figure 62. Middle East & Africa Watersports Helmets Revenue Market Share by Country in 2023
- Figure 63. Middle East & Africa Watersports Helmets Sales Market Share by Type (2019-2024)
- Figure 64. Middle East & Africa Watersports Helmets Sales Market Share by Application (2019-2024)
- Figure 65. Egypt Watersports Helmets Revenue Growth 2019-2024 (\$ Millions)
- Figure 66. South Africa Watersports Helmets Revenue Growth 2019-2024 (\$ Millions)



- Figure 67. Israel Watersports Helmets Revenue Growth 2019-2024 (\$ Millions)
- Figure 68. Turkey Watersports Helmets Revenue Growth 2019-2024 (\$ Millions)
- Figure 69. GCC Country Watersports Helmets Revenue Growth 2019-2024 (\$ Millions)
- Figure 70. Manufacturing Cost Structure Analysis of Watersports Helmets in 2023
- Figure 71. Manufacturing Process Analysis of Watersports Helmets
- Figure 72. Industry Chain Structure of Watersports Helmets
- Figure 73. Channels of Distribution
- Figure 74. Global Watersports Helmets Sales Market Forecast by Region (2025-2030)
- Figure 75. Global Watersports Helmets Revenue Market Share Forecast by Region (2025-2030)
- Figure 76. Global Watersports Helmets Sales Market Share Forecast by Type (2025-2030)
- Figure 77. Global Watersports Helmets Revenue Market Share Forecast by Type (2025-2030)
- Figure 78. Global Watersports Helmets Sales Market Share Forecast by Application (2025-2030)
- Figure 79. Global Watersports Helmets Revenue Market Share Forecast by Application (2025-2030)



## I would like to order

Product name: Global Watersports Helmets Market Growth 2024-2030 Product link: <a href="https://marketpublishers.com/r/G03CC3AAE016EN.html">https://marketpublishers.com/r/G03CC3AAE016EN.html</a>

Price: US\$ 3,660.00 (Single User License / Electronic Delivery)

If you want to order Corporate License or Hard Copy, please, contact our Customer

Service:

info@marketpublishers.com

## **Payment**

To pay by Credit Card (Visa, MasterCard, American Express, PayPal), please, click button on product page <a href="https://marketpublishers.com/r/G03CC3AAE016EN.html">https://marketpublishers.com/r/G03CC3AAE016EN.html</a>

To pay by Wire Transfer, please, fill in your contact details in the form below:

First name:		
Last name:		
Email:		
Company:		
Address:		
City:		
Zip code:		
Country:		
Tel:		
Fax:		
Your message:		
	**All fields are required	
	Custumer signature	

Please, note that by ordering from marketpublishers.com you are agreeing to our Terms & Conditions at <a href="https://marketpublishers.com/docs/terms.html">https://marketpublishers.com/docs/terms.html</a>

To place an order via fax simply print this form, fill in the information below and fax the completed form to +44 20 7900 3970