

Global Waterproof Hearing Aids Market Growth 2024-2030

https://marketpublishers.com/r/GA3F9A6995AEN.html

Date: March 2024

Pages: 116

Price: US\$ 3,660.00 (Single User License)

ID: GA3F9A6995AEN

Abstracts

The report requires updating with new data and is sent in 48 hours after order is placed.

According to our LPI (LP Information) latest study, the global Waterproof Hearing Aids market size was valued at US\$ million in 2023. With growing demand in downstream market, the Waterproof Hearing Aids is forecast to a readjusted size of US\$ million by 2030 with a CAGR of % during review period.

The research report highlights the growth potential of the global Waterproof Hearing Aids market. Waterproof Hearing Aids are expected to show stable growth in the future market. However, product differentiation, reducing costs, and supply chain optimization remain crucial for the widespread adoption of Waterproof Hearing Aids. Market players need to invest in research and development, forge strategic partnerships, and align their offerings with evolving consumer preferences to capitalize on the immense opportunities presented by the Waterproof Hearing Aids market.

Key Features:

The report on Waterproof Hearing Aids market reflects various aspects and provide valuable insights into the industry.

Market Size and Growth: The research report provide an overview of the current size and growth of the Waterproof Hearing Aids market. It may include historical data, market segmentation by Type (e.g., Behind-the-ear Hearing Aids, In-the-ear Hearing Aids), and regional breakdowns.

Market Drivers and Challenges: The report can identify and analyse the factors driving



the growth of the Waterproof Hearing Aids market, such as government regulations, environmental concerns, technological advancements, and changing consumer preferences. It can also highlight the challenges faced by the industry, including infrastructure limitations, range anxiety, and high upfront costs.

Competitive Landscape: The research report provides analysis of the competitive landscape within the Waterproof Hearing Aids market. It includes profiles of key players, their market share, strategies, and product offerings. The report can also highlight emerging players and their potential impact on the market.

Technological Developments: The research report can delve into the latest technological developments in the Waterproof Hearing Aids industry. This include advancements in Waterproof Hearing Aids technology, Waterproof Hearing Aids new entrants, Waterproof Hearing Aids new investment, and other innovations that are shaping the future of Waterproof Hearing Aids.

Downstream Procumbent Preference: The report can shed light on customer procumbent behaviour and adoption trends in the Waterproof Hearing Aids market. It includes factors influencing customer 'purchasing decisions, preferences for Waterproof Hearing Aids product.

Government Policies and Incentives: The research report analyse the impact of government policies and incentives on the Waterproof Hearing Aids market. This may include an assessment of regulatory frameworks, subsidies, tax incentives, and other measures aimed at promoting Waterproof Hearing Aids market. The report also evaluates the effectiveness of these policies in driving market growth.

Environmental Impact and Sustainability: The research report assess the environmental impact and sustainability aspects of the Waterproof Hearing Aids market.

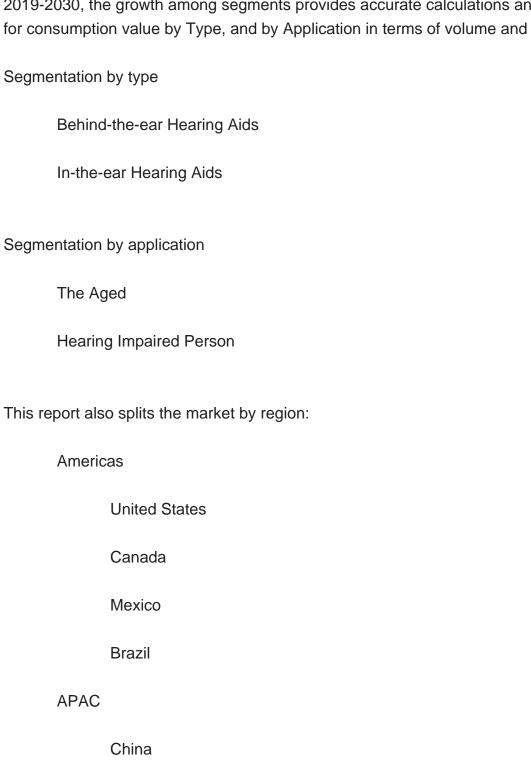
Market Forecasts and Future Outlook: Based on the analysis conducted, the research report provide market forecasts and outlook for the Waterproof Hearing Aids industry. This includes projections of market size, growth rates, regional trends, and predictions on technological advancements and policy developments.

Recommendations and Opportunities: The report conclude with recommendations for industry stakeholders, policymakers, and investors. It highlights potential opportunities for market players to capitalize on emerging trends, overcome challenges, and contribute to the growth and development of the Waterproof Hearing Aids market.



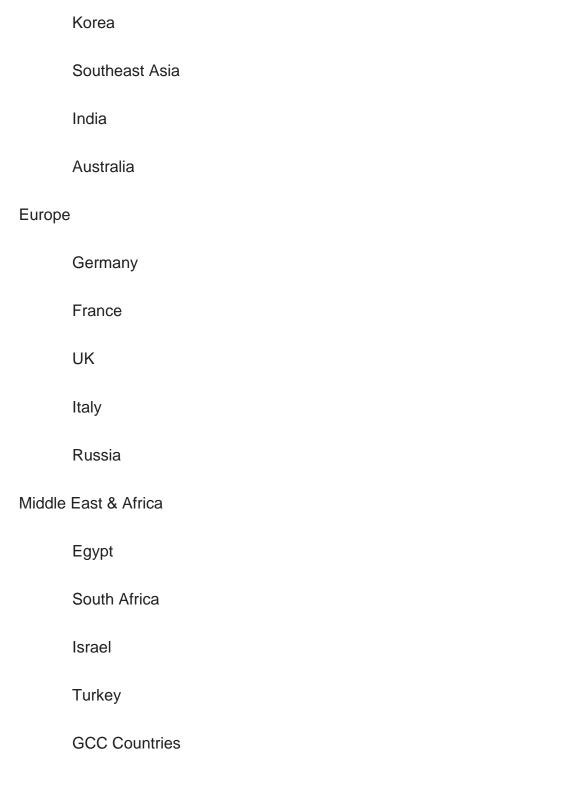
Market Segmentation:

Waterproof Hearing Aids market is split by Type and by Application. For the period 2019-2030, the growth among segments provides accurate calculations and forecasts for consumption value by Type, and by Application in terms of volume and value.



Japan

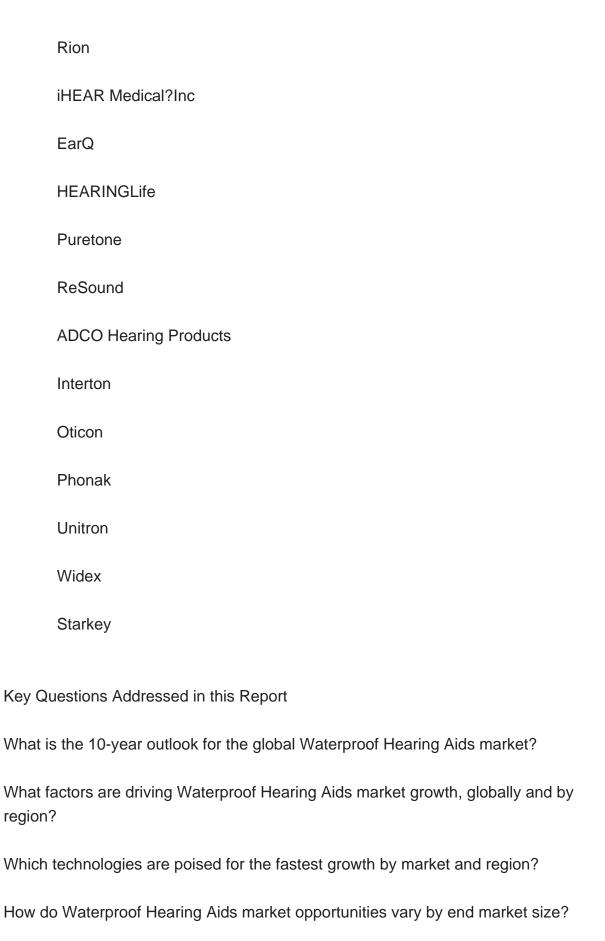




The below companies that are profiled have been selected based on inputs gathered from primary experts and analyzing the company's coverage, product portfolio, its market penetration.

Audicus





Global Waterproof Hearing Aids Market Growth 2024-2030

How does Waterproof Hearing Aids break out type, application?



Contents

1 SCOPE OF THE REPORT

- 1.1 Market Introduction
- 1.2 Years Considered
- 1.3 Research Objectives
- 1.4 Market Research Methodology
- 1.5 Research Process and Data Source
- 1.6 Economic Indicators
- 1.7 Currency Considered
- 1.8 Market Estimation Caveats

2 EXECUTIVE SUMMARY

- 2.1 World Market Overview
 - 2.1.1 Global Waterproof Hearing Aids Annual Sales 2019-2030
- 2.1.2 World Current & Future Analysis for Waterproof Hearing Aids by Geographic Region, 2019, 2023 & 2030
- 2.1.3 World Current & Future Analysis for Waterproof Hearing Aids by Country/Region, 2019, 2023 & 2030
- 2.2 Waterproof Hearing Aids Segment by Type
 - 2.2.1 Behind-the-ear Hearing Aids
 - 2.2.2 In-the-ear Hearing Aids
- 2.3 Waterproof Hearing Aids Sales by Type
 - 2.3.1 Global Waterproof Hearing Aids Sales Market Share by Type (2019-2024)
- 2.3.2 Global Waterproof Hearing Aids Revenue and Market Share by Type (2019-2024)
- 2.3.3 Global Waterproof Hearing Aids Sale Price by Type (2019-2024)
- 2.4 Waterproof Hearing Aids Segment by Application
 - 2.4.1 The Aged
 - 2.4.2 Hearing Impaired Person
- 2.5 Waterproof Hearing Aids Sales by Application
 - 2.5.1 Global Waterproof Hearing Aids Sale Market Share by Application (2019-2024)
- 2.5.2 Global Waterproof Hearing Aids Revenue and Market Share by Application (2019-2024)
- 2.5.3 Global Waterproof Hearing Aids Sale Price by Application (2019-2024)

3 GLOBAL WATERPROOF HEARING AIDS BY COMPANY



- 3.1 Global Waterproof Hearing Aids Breakdown Data by Company
 - 3.1.1 Global Waterproof Hearing Aids Annual Sales by Company (2019-2024)
- 3.1.2 Global Waterproof Hearing Aids Sales Market Share by Company (2019-2024)
- 3.2 Global Waterproof Hearing Aids Annual Revenue by Company (2019-2024)
 - 3.2.1 Global Waterproof Hearing Aids Revenue by Company (2019-2024)
- 3.2.2 Global Waterproof Hearing Aids Revenue Market Share by Company (2019-2024)
- 3.3 Global Waterproof Hearing Aids Sale Price by Company
- 3.4 Key Manufacturers Waterproof Hearing Aids Producing Area Distribution, Sales Area, Product Type
 - 3.4.1 Key Manufacturers Waterproof Hearing Aids Product Location Distribution
 - 3.4.2 Players Waterproof Hearing Aids Products Offered
- 3.5 Market Concentration Rate Analysis
 - 3.5.1 Competition Landscape Analysis
 - 3.5.2 Concentration Ratio (CR3, CR5 and CR10) & (2019-2024)
- 3.6 New Products and Potential Entrants
- 3.7 Mergers & Acquisitions, Expansion

4 WORLD HISTORIC REVIEW FOR WATERPROOF HEARING AIDS BY GEOGRAPHIC REGION

- 4.1 World Historic Waterproof Hearing Aids Market Size by Geographic Region (2019-2024)
- 4.1.1 Global Waterproof Hearing Aids Annual Sales by Geographic Region (2019-2024)
- 4.1.2 Global Waterproof Hearing Aids Annual Revenue by Geographic Region (2019-2024)
- 4.2 World Historic Waterproof Hearing Aids Market Size by Country/Region (2019-2024)
- 4.2.1 Global Waterproof Hearing Aids Annual Sales by Country/Region (2019-2024)
- 4.2.2 Global Waterproof Hearing Aids Annual Revenue by Country/Region (2019-2024)
- 4.3 Americas Waterproof Hearing Aids Sales Growth
- 4.4 APAC Waterproof Hearing Aids Sales Growth
- 4.5 Europe Waterproof Hearing Aids Sales Growth
- 4.6 Middle East & Africa Waterproof Hearing Aids Sales Growth

5 AMERICAS



- 5.1 Americas Waterproof Hearing Aids Sales by Country
 - 5.1.1 Americas Waterproof Hearing Aids Sales by Country (2019-2024)
 - 5.1.2 Americas Waterproof Hearing Aids Revenue by Country (2019-2024)
- 5.2 Americas Waterproof Hearing Aids Sales by Type
- 5.3 Americas Waterproof Hearing Aids Sales by Application
- 5.4 United States
- 5.5 Canada
- 5.6 Mexico
- 5.7 Brazil

6 APAC

- 6.1 APAC Waterproof Hearing Aids Sales by Region
 - 6.1.1 APAC Waterproof Hearing Aids Sales by Region (2019-2024)
- 6.1.2 APAC Waterproof Hearing Aids Revenue by Region (2019-2024)
- 6.2 APAC Waterproof Hearing Aids Sales by Type
- 6.3 APAC Waterproof Hearing Aids Sales by Application
- 6.4 China
- 6.5 Japan
- 6.6 South Korea
- 6.7 Southeast Asia
- 6.8 India
- 6.9 Australia
- 6.10 China Taiwan

7 EUROPE

- 7.1 Europe Waterproof Hearing Aids by Country
 - 7.1.1 Europe Waterproof Hearing Aids Sales by Country (2019-2024)
 - 7.1.2 Europe Waterproof Hearing Aids Revenue by Country (2019-2024)
- 7.2 Europe Waterproof Hearing Aids Sales by Type
- 7.3 Europe Waterproof Hearing Aids Sales by Application
- 7.4 Germany
- 7.5 France
- 7.6 UK
- 7.7 Italy
- 7.8 Russia

8 MIDDLE EAST & AFRICA



- 8.1 Middle East & Africa Waterproof Hearing Aids by Country
 - 8.1.1 Middle East & Africa Waterproof Hearing Aids Sales by Country (2019-2024)
 - 8.1.2 Middle East & Africa Waterproof Hearing Aids Revenue by Country (2019-2024)
- 8.2 Middle East & Africa Waterproof Hearing Aids Sales by Type
- 8.3 Middle East & Africa Waterproof Hearing Aids Sales by Application
- 8.4 Egypt
- 8.5 South Africa
- 8.6 Israel
- 8.7 Turkey
- 8.8 GCC Countries

9 MARKET DRIVERS, CHALLENGES AND TRENDS

- 9.1 Market Drivers & Growth Opportunities
- 9.2 Market Challenges & Risks
- 9.3 Industry Trends

10 MANUFACTURING COST STRUCTURE ANALYSIS

- 10.1 Raw Material and Suppliers
- 10.2 Manufacturing Cost Structure Analysis of Waterproof Hearing Aids
- 10.3 Manufacturing Process Analysis of Waterproof Hearing Aids
- 10.4 Industry Chain Structure of Waterproof Hearing Aids

11 MARKETING, DISTRIBUTORS AND CUSTOMER

- 11.1 Sales Channel
 - 11.1.1 Direct Channels
 - 11.1.2 Indirect Channels
- 11.2 Waterproof Hearing Aids Distributors
- 11.3 Waterproof Hearing Aids Customer

12 WORLD FORECAST REVIEW FOR WATERPROOF HEARING AIDS BY GEOGRAPHIC REGION

- 12.1 Global Waterproof Hearing Aids Market Size Forecast by Region
- 12.1.1 Global Waterproof Hearing Aids Forecast by Region (2025-2030)
- 12.1.2 Global Waterproof Hearing Aids Annual Revenue Forecast by Region



(2025-2030)

- 12.2 Americas Forecast by Country
- 12.3 APAC Forecast by Region
- 12.4 Europe Forecast by Country
- 12.5 Middle East & Africa Forecast by Country
- 12.6 Global Waterproof Hearing Aids Forecast by Type
- 12.7 Global Waterproof Hearing Aids Forecast by Application

13 KEY PLAYERS ANALYSIS

13.1 Audicus

- 13.1.1 Audicus Company Information
- 13.1.2 Audicus Waterproof Hearing Aids Product Portfolios and Specifications
- 13.1.3 Audicus Waterproof Hearing Aids Sales, Revenue, Price and Gross Margin (2019-2024)
 - 13.1.4 Audicus Main Business Overview
 - 13.1.5 Audicus Latest Developments
- 13.2 Rion
 - 13.2.1 Rion Company Information
 - 13.2.2 Rion Waterproof Hearing Aids Product Portfolios and Specifications
- 13.2.3 Rion Waterproof Hearing Aids Sales, Revenue, Price and Gross Margin (2019-2024)
 - 13.2.4 Rion Main Business Overview
 - 13.2.5 Rion Latest Developments
- 13.3 iHEAR Medical?Inc
 - 13.3.1 iHEAR Medical?Inc Company Information
- 13.3.2 iHEAR Medical?Inc Waterproof Hearing Aids Product Portfolios and

Specifications

- 13.3.3 iHEAR Medical?Inc Waterproof Hearing Aids Sales, Revenue, Price and Gross Margin (2019-2024)
 - 13.3.4 iHEAR Medical?Inc Main Business Overview
 - 13.3.5 iHEAR Medical?Inc Latest Developments
- 13.4 EarQ
 - 13.4.1 EarQ Company Information
 - 13.4.2 EarQ Waterproof Hearing Aids Product Portfolios and Specifications
- 13.4.3 EarQ Waterproof Hearing Aids Sales, Revenue, Price and Gross Margin (2019-2024)
 - 13.4.4 EarQ Main Business Overview
 - 13.4.5 EarQ Latest Developments



- 13.5 HEARINGLife
- 13.5.1 HEARINGLife Company Information
- 13.5.2 HEARINGLife Waterproof Hearing Aids Product Portfolios and Specifications
- 13.5.3 HEARINGLife Waterproof Hearing Aids Sales, Revenue, Price and Gross Margin (2019-2024)
 - 13.5.4 HEARINGLife Main Business Overview
 - 13.5.5 HEARINGLife Latest Developments
- 13.6 Puretone
 - 13.6.1 Puretone Company Information
 - 13.6.2 Puretone Waterproof Hearing Aids Product Portfolios and Specifications
- 13.6.3 Puretone Waterproof Hearing Aids Sales, Revenue, Price and Gross Margin (2019-2024)
 - 13.6.4 Puretone Main Business Overview
- 13.6.5 Puretone Latest Developments
- 13.7 ReSound
 - 13.7.1 ReSound Company Information
 - 13.7.2 ReSound Waterproof Hearing Aids Product Portfolios and Specifications
- 13.7.3 ReSound Waterproof Hearing Aids Sales, Revenue, Price and Gross Margin (2019-2024)
 - 13.7.4 ReSound Main Business Overview
 - 13.7.5 ReSound Latest Developments
- 13.8 ADCO Hearing Products
 - 13.8.1 ADCO Hearing Products Company Information
- 13.8.2 ADCO Hearing Products Waterproof Hearing Aids Product Portfolios and Specifications
- 13.8.3 ADCO Hearing Products Waterproof Hearing Aids Sales, Revenue, Price and Gross Margin (2019-2024)
 - 13.8.4 ADCO Hearing Products Main Business Overview
 - 13.8.5 ADCO Hearing Products Latest Developments
- 13.9 Interton
 - 13.9.1 Interton Company Information
 - 13.9.2 Interton Waterproof Hearing Aids Product Portfolios and Specifications
- 13.9.3 Interton Waterproof Hearing Aids Sales, Revenue, Price and Gross Margin (2019-2024)
 - 13.9.4 Interton Main Business Overview
 - 13.9.5 Interton Latest Developments
- 13.10 Oticon
 - 13.10.1 Oticon Company Information
 - 13.10.2 Oticon Waterproof Hearing Aids Product Portfolios and Specifications



- 13.10.3 Oticon Waterproof Hearing Aids Sales, Revenue, Price and Gross Margin (2019-2024)
 - 13.10.4 Oticon Main Business Overview
 - 13.10.5 Oticon Latest Developments
- 13.11 Phonak
 - 13.11.1 Phonak Company Information
 - 13.11.2 Phonak Waterproof Hearing Aids Product Portfolios and Specifications
- 13.11.3 Phonak Waterproof Hearing Aids Sales, Revenue, Price and Gross Margin (2019-2024)
 - 13.11.4 Phonak Main Business Overview
 - 13.11.5 Phonak Latest Developments
- 13.12 Unitron
- 13.12.1 Unitron Company Information
- 13.12.2 Unitron Waterproof Hearing Aids Product Portfolios and Specifications
- 13.12.3 Unitron Waterproof Hearing Aids Sales, Revenue, Price and Gross Margin (2019-2024)
 - 13.12.4 Unitron Main Business Overview
 - 13.12.5 Unitron Latest Developments
- 13.13 Widex
- 13.13.1 Widex Company Information
- 13.13.2 Widex Waterproof Hearing Aids Product Portfolios and Specifications
- 13.13.3 Widex Waterproof Hearing Aids Sales, Revenue, Price and Gross Margin (2019-2024)
 - 13.13.4 Widex Main Business Overview
 - 13.13.5 Widex Latest Developments
- 13.14 Starkey
 - 13.14.1 Starkey Company Information
 - 13.14.2 Starkey Waterproof Hearing Aids Product Portfolios and Specifications
- 13.14.3 Starkey Waterproof Hearing Aids Sales, Revenue, Price and Gross Margin (2019-2024)
 - 13.14.4 Starkey Main Business Overview
 - 13.14.5 Starkey Latest Developments

14 RESEARCH FINDINGS AND CONCLUSION



List Of Tables

LIST OF TABLES

- Table 1. Waterproof Hearing Aids Annual Sales CAGR by Geographic Region (2019, 2023 & 2030) & (\$ millions)
- Table 2. Waterproof Hearing Aids Annual Sales CAGR by Country/Region (2019, 2023 & 2030) & (\$ millions)
- Table 3. Major Players of Behind-the-ear Hearing Aids
- Table 4. Major Players of In-the-ear Hearing Aids
- Table 5. Global Waterproof Hearing Aids Sales by Type (2019-2024) & (K Units)
- Table 6. Global Waterproof Hearing Aids Sales Market Share by Type (2019-2024)
- Table 7. Global Waterproof Hearing Aids Revenue by Type (2019-2024) & (\$ million)
- Table 8. Global Waterproof Hearing Aids Revenue Market Share by Type (2019-2024)
- Table 9. Global Waterproof Hearing Aids Sale Price by Type (2019-2024) & (USD/Unit)
- Table 10. Global Waterproof Hearing Aids Sales by Application (2019-2024) & (K Units)
- Table 11. Global Waterproof Hearing Aids Sales Market Share by Application (2019-2024)
- Table 12. Global Waterproof Hearing Aids Revenue by Application (2019-2024)
- Table 13. Global Waterproof Hearing Aids Revenue Market Share by Application (2019-2024)
- Table 14. Global Waterproof Hearing Aids Sale Price by Application (2019-2024) & (USD/Unit)
- Table 15. Global Waterproof Hearing Aids Sales by Company (2019-2024) & (K Units)
- Table 16. Global Waterproof Hearing Aids Sales Market Share by Company (2019-2024)
- Table 17. Global Waterproof Hearing Aids Revenue by Company (2019-2024) (\$ Millions)
- Table 18. Global Waterproof Hearing Aids Revenue Market Share by Company (2019-2024)
- Table 19. Global Waterproof Hearing Aids Sale Price by Company (2019-2024) & (USD/Unit)
- Table 20. Key Manufacturers Waterproof Hearing Aids Producing Area Distribution and Sales Area
- Table 21. Players Waterproof Hearing Aids Products Offered
- Table 22. Waterproof Hearing Aids Concentration Ratio (CR3, CR5 and CR10) & (2019-2024)
- Table 23. New Products and Potential Entrants
- Table 24. Mergers & Acquisitions, Expansion



- Table 25. Global Waterproof Hearing Aids Sales by Geographic Region (2019-2024) & (K Units)
- Table 26. Global Waterproof Hearing Aids Sales Market Share Geographic Region (2019-2024)
- Table 27. Global Waterproof Hearing Aids Revenue by Geographic Region (2019-2024) & (\$ millions)
- Table 28. Global Waterproof Hearing Aids Revenue Market Share by Geographic Region (2019-2024)
- Table 29. Global Waterproof Hearing Aids Sales by Country/Region (2019-2024) & (K Units)
- Table 30. Global Waterproof Hearing Aids Sales Market Share by Country/Region (2019-2024)
- Table 31. Global Waterproof Hearing Aids Revenue by Country/Region (2019-2024) & (\$ millions)
- Table 32. Global Waterproof Hearing Aids Revenue Market Share by Country/Region (2019-2024)
- Table 33. Americas Waterproof Hearing Aids Sales by Country (2019-2024) & (K Units)
- Table 34. Americas Waterproof Hearing Aids Sales Market Share by Country (2019-2024)
- Table 35. Americas Waterproof Hearing Aids Revenue by Country (2019-2024) & (\$ Millions)
- Table 36. Americas Waterproof Hearing Aids Revenue Market Share by Country (2019-2024)
- Table 37. Americas Waterproof Hearing Aids Sales by Type (2019-2024) & (K Units)
- Table 38. Americas Waterproof Hearing Aids Sales by Application (2019-2024) & (K Units)
- Table 39. APAC Waterproof Hearing Aids Sales by Region (2019-2024) & (K Units)
- Table 40. APAC Waterproof Hearing Aids Sales Market Share by Region (2019-2024)
- Table 41. APAC Waterproof Hearing Aids Revenue by Region (2019-2024) & (\$ Millions)
- Table 42. APAC Waterproof Hearing Aids Revenue Market Share by Region (2019-2024)
- Table 43. APAC Waterproof Hearing Aids Sales by Type (2019-2024) & (K Units)
- Table 44. APAC Waterproof Hearing Aids Sales by Application (2019-2024) & (K Units)
- Table 45. Europe Waterproof Hearing Aids Sales by Country (2019-2024) & (K Units)
- Table 46. Europe Waterproof Hearing Aids Sales Market Share by Country (2019-2024)
- Table 47. Europe Waterproof Hearing Aids Revenue by Country (2019-2024) & (\$ Millions)
- Table 48. Europe Waterproof Hearing Aids Revenue Market Share by Country



(2019-2024)

Table 49. Europe Waterproof Hearing Aids Sales by Type (2019-2024) & (K Units)

Table 50. Europe Waterproof Hearing Aids Sales by Application (2019-2024) & (K Units)

Table 51. Middle East & Africa Waterproof Hearing Aids Sales by Country (2019-2024) & (K Units)

Table 52. Middle East & Africa Waterproof Hearing Aids Sales Market Share by Country (2019-2024)

Table 53. Middle East & Africa Waterproof Hearing Aids Revenue by Country (2019-2024) & (\$ Millions)

Table 54. Middle East & Africa Waterproof Hearing Aids Revenue Market Share by Country (2019-2024)

Table 55. Middle East & Africa Waterproof Hearing Aids Sales by Type (2019-2024) & (K Units)

Table 56. Middle East & Africa Waterproof Hearing Aids Sales by Application (2019-2024) & (K Units)

Table 57. Key Market Drivers & Growth Opportunities of Waterproof Hearing Aids

Table 58. Key Market Challenges & Risks of Waterproof Hearing Aids

Table 59. Key Industry Trends of Waterproof Hearing Aids

Table 60. Waterproof Hearing Aids Raw Material

Table 61. Key Suppliers of Raw Materials

Table 62. Waterproof Hearing Aids Distributors List

Table 63. Waterproof Hearing Aids Customer List

Table 64. Global Waterproof Hearing Aids Sales Forecast by Region (2025-2030) & (K Units)

Table 65. Global Waterproof Hearing Aids Revenue Forecast by Region (2025-2030) & (\$ millions)

Table 66. Americas Waterproof Hearing Aids Sales Forecast by Country (2025-2030) & (K Units)

Table 67. Americas Waterproof Hearing Aids Revenue Forecast by Country (2025-2030) & (\$ millions)

Table 68. APAC Waterproof Hearing Aids Sales Forecast by Region (2025-2030) & (K Units)

Table 69. APAC Waterproof Hearing Aids Revenue Forecast by Region (2025-2030) & (\$ millions)

Table 70. Europe Waterproof Hearing Aids Sales Forecast by Country (2025-2030) & (K Units)

Table 71. Europe Waterproof Hearing Aids Revenue Forecast by Country (2025-2030) & (\$ millions)



Table 72. Middle East & Africa Waterproof Hearing Aids Sales Forecast by Country (2025-2030) & (K Units)

Table 73. Middle East & Africa Waterproof Hearing Aids Revenue Forecast by Country (2025-2030) & (\$ millions)

Table 74. Global Waterproof Hearing Aids Sales Forecast by Type (2025-2030) & (K Units)

Table 75. Global Waterproof Hearing Aids Revenue Forecast by Type (2025-2030) & (\$ Millions)

Table 76. Global Waterproof Hearing Aids Sales Forecast by Application (2025-2030) & (K Units)

Table 77. Global Waterproof Hearing Aids Revenue Forecast by Application (2025-2030) & (\$ Millions)

Table 78. Audicus Basic Information, Waterproof Hearing Aids Manufacturing Base, Sales Area and Its Competitors

Table 79. Audicus Waterproof Hearing Aids Product Portfolios and Specifications

Table 80. Audicus Waterproof Hearing Aids Sales (K Units), Revenue (\$ Million), Price (USD/Unit) and Gross Margin (2019-2024)

Table 81. Audicus Main Business

Table 82. Audicus Latest Developments

Table 83. Rion Basic Information, Waterproof Hearing Aids Manufacturing Base, Sales Area and Its Competitors

Table 84. Rion Waterproof Hearing Aids Product Portfolios and Specifications

Table 85. Rion Waterproof Hearing Aids Sales (K Units), Revenue (\$ Million), Price (USD/Unit) and Gross Margin (2019-2024)

Table 86. Rion Main Business

Table 87. Rion Latest Developments

Table 88. iHEAR Medical?Inc Basic Information, Waterproof Hearing Aids

Manufacturing Base, Sales Area and Its Competitors

Table 89. iHEAR Medical?Inc Waterproof Hearing Aids Product Portfolios and Specifications

Table 90. iHEAR Medical?Inc Waterproof Hearing Aids Sales (K Units), Revenue (\$ Million), Price (USD/Unit) and Gross Margin (2019-2024)

Table 91. iHEAR Medical?Inc Main Business

Table 92. iHEAR Medical?Inc Latest Developments

Table 93. EarQ Basic Information, Waterproof Hearing Aids Manufacturing Base, Sales Area and Its Competitors

Table 94. EarQ Waterproof Hearing Aids Product Portfolios and Specifications

Table 95. EarQ Waterproof Hearing Aids Sales (K Units), Revenue (\$ Million), Price (USD/Unit) and Gross Margin (2019-2024)



Table 96. EarQ Main Business

Table 97. EarQ Latest Developments

Table 98. HEARINGLife Basic Information, Waterproof Hearing Aids Manufacturing

Base, Sales Area and Its Competitors

Table 99. HEARINGLife Waterproof Hearing Aids Product Portfolios and Specifications

Table 100. HEARINGLife Waterproof Hearing Aids Sales (K Units), Revenue (\$ Million),

Price (USD/Unit) and Gross Margin (2019-2024)

Table 101. HEARINGLife Main Business

Table 102. HEARINGLife Latest Developments

Table 103. Puretone Basic Information, Waterproof Hearing Aids Manufacturing Base,

Sales Area and Its Competitors

Table 104. Puretone Waterproof Hearing Aids Product Portfolios and Specifications

Table 105. Puretone Waterproof Hearing Aids Sales (K Units), Revenue (\$ Million),

Price (USD/Unit) and Gross Margin (2019-2024)

Table 106. Puretone Main Business

Table 107. Puretone Latest Developments

Table 108. ReSound Basic Information, Waterproof Hearing Aids Manufacturing Base,

Sales Area and Its Competitors

Table 109. ReSound Waterproof Hearing Aids Product Portfolios and Specifications

Table 110. ReSound Waterproof Hearing Aids Sales (K Units), Revenue (\$ Million),

Price (USD/Unit) and Gross Margin (2019-2024)

Table 111. ReSound Main Business

Table 112. ReSound Latest Developments

Table 113. ADCO Hearing Products Basic Information, Waterproof Hearing Aids

Manufacturing Base, Sales Area and Its Competitors

Table 114. ADCO Hearing Products Waterproof Hearing Aids Product Portfolios and Specifications

Table 115. ADCO Hearing Products Waterproof Hearing Aids Sales (K Units), Revenue

(\$ Million), Price (USD/Unit) and Gross Margin (2019-2024)

Table 116. ADCO Hearing Products Main Business

Table 117. ADCO Hearing Products Latest Developments

Table 118. Interton Basic Information, Waterproof Hearing Aids Manufacturing Base,

Sales Area and Its Competitors

Table 119. Interton Waterproof Hearing Aids Product Portfolios and Specifications

Table 120. Interton Waterproof Hearing Aids Sales (K Units), Revenue (\$ Million), Price

(USD/Unit) and Gross Margin (2019-2024)

Table 121. Interton Main Business

Table 122. Interton Latest Developments

Table 123. Oticon Basic Information, Waterproof Hearing Aids Manufacturing Base,



Sales Area and Its Competitors

Table 124. Oticon Waterproof Hearing Aids Product Portfolios and Specifications

Table 125. Oticon Waterproof Hearing Aids Sales (K Units), Revenue (\$ Million), Price

(USD/Unit) and Gross Margin (2019-2024)

Table 126. Oticon Main Business

Table 127. Oticon Latest Developments

Table 128. Phonak Basic Information, Waterproof Hearing Aids Manufacturing Base,

Sales Area and Its Competitors

Table 129. Phonak Waterproof Hearing Aids Product Portfolios and Specifications

Table 130. Phonak Waterproof Hearing Aids Sales (K Units), Revenue (\$ Million), Price

(USD/Unit) and Gross Margin (2019-2024)

Table 131. Phonak Main Business

Table 132. Phonak Latest Developments

Table 133. Unitron Basic Information, Waterproof Hearing Aids Manufacturing Base,

Sales Area and Its Competitors

Table 134. Unitron Waterproof Hearing Aids Product Portfolios and Specifications

Table 135. Unitron Waterproof Hearing Aids Sales (K Units), Revenue (\$ Million), Price

(USD/Unit) and Gross Margin (2019-2024)

Table 136. Unitron Main Business

Table 137. Unitron Latest Developments

Table 138. Widex Basic Information, Waterproof Hearing Aids Manufacturing Base,

Sales Area and Its Competitors

Table 139. Widex Waterproof Hearing Aids Product Portfolios and Specifications

Table 140. Widex Waterproof Hearing Aids Sales (K Units), Revenue (\$ Million), Price

(USD/Unit) and Gross Margin (2019-2024)

Table 141. Widex Main Business

Table 142. Widex Latest Developments

Table 143. Starkey Basic Information, Waterproof Hearing Aids Manufacturing Base,

Sales Area and Its Competitors

Table 144. Starkey Waterproof Hearing Aids Product Portfolios and Specifications

Table 145. Starkey Waterproof Hearing Aids Sales (K Units), Revenue (\$ Million), Price

(USD/Unit) and Gross Margin (2019-2024)

Table 146. Starkey Main Business

Table 147. Starkey Latest Developments



List Of Figures

LIST OF FIGURES

- Figure 1. Picture of Waterproof Hearing Aids
- Figure 2. Waterproof Hearing Aids Report Years Considered
- Figure 3. Research Objectives
- Figure 4. Research Methodology
- Figure 5. Research Process and Data Source
- Figure 6. Global Waterproof Hearing Aids Sales Growth Rate 2019-2030 (K Units)
- Figure 7. Global Waterproof Hearing Aids Revenue Growth Rate 2019-2030 (\$ Millions)
- Figure 8. Waterproof Hearing Aids Sales by Region (2019, 2023 & 2030) & (\$ Millions)
- Figure 9. Product Picture of Behind-the-ear Hearing Aids
- Figure 10. Product Picture of In-the-ear Hearing Aids
- Figure 11. Global Waterproof Hearing Aids Sales Market Share by Type in 2023
- Figure 12. Global Waterproof Hearing Aids Revenue Market Share by Type (2019-2024)
- Figure 13. Waterproof Hearing Aids Consumed in The Aged
- Figure 14. Global Waterproof Hearing Aids Market: The Aged (2019-2024) & (K Units)
- Figure 15. Waterproof Hearing Aids Consumed in Hearing Impaired Person
- Figure 16. Global Waterproof Hearing Aids Market: Hearing Impaired Person (2019-2024) & (K Units)
- Figure 17. Global Waterproof Hearing Aids Sales Market Share by Application (2023)
- Figure 18. Global Waterproof Hearing Aids Revenue Market Share by Application in 2023
- Figure 19. Waterproof Hearing Aids Sales Market by Company in 2023 (K Units)
- Figure 20. Global Waterproof Hearing Aids Sales Market Share by Company in 2023
- Figure 21. Waterproof Hearing Aids Revenue Market by Company in 2023 (\$ Million)
- Figure 22. Global Waterproof Hearing Aids Revenue Market Share by Company in 2023
- Figure 23. Global Waterproof Hearing Aids Sales Market Share by Geographic Region (2019-2024)
- Figure 24. Global Waterproof Hearing Aids Revenue Market Share by Geographic Region in 2023
- Figure 25. Americas Waterproof Hearing Aids Sales 2019-2024 (K Units)
- Figure 26. Americas Waterproof Hearing Aids Revenue 2019-2024 (\$ Millions)
- Figure 27. APAC Waterproof Hearing Aids Sales 2019-2024 (K Units)
- Figure 28. APAC Waterproof Hearing Aids Revenue 2019-2024 (\$ Millions)
- Figure 29. Europe Waterproof Hearing Aids Sales 2019-2024 (K Units)
- Figure 30. Europe Waterproof Hearing Aids Revenue 2019-2024 (\$ Millions)



- Figure 31. Middle East & Africa Waterproof Hearing Aids Sales 2019-2024 (K Units)
- Figure 32. Middle East & Africa Waterproof Hearing Aids Revenue 2019-2024 (\$ Millions)
- Figure 33. Americas Waterproof Hearing Aids Sales Market Share by Country in 2023
- Figure 34. Americas Waterproof Hearing Aids Revenue Market Share by Country in 2023
- Figure 35. Americas Waterproof Hearing Aids Sales Market Share by Type (2019-2024)
- Figure 36. Americas Waterproof Hearing Aids Sales Market Share by Application (2019-2024)
- Figure 37. United States Waterproof Hearing Aids Revenue Growth 2019-2024 (\$ Millions)
- Figure 38. Canada Waterproof Hearing Aids Revenue Growth 2019-2024 (\$ Millions)
- Figure 39. Mexico Waterproof Hearing Aids Revenue Growth 2019-2024 (\$ Millions)
- Figure 40. Brazil Waterproof Hearing Aids Revenue Growth 2019-2024 (\$ Millions)
- Figure 41. APAC Waterproof Hearing Aids Sales Market Share by Region in 2023
- Figure 42. APAC Waterproof Hearing Aids Revenue Market Share by Regions in 2023
- Figure 43. APAC Waterproof Hearing Aids Sales Market Share by Type (2019-2024)
- Figure 44. APAC Waterproof Hearing Aids Sales Market Share by Application (2019-2024)
- Figure 45. China Waterproof Hearing Aids Revenue Growth 2019-2024 (\$ Millions)
- Figure 46. Japan Waterproof Hearing Aids Revenue Growth 2019-2024 (\$ Millions)
- Figure 47. South Korea Waterproof Hearing Aids Revenue Growth 2019-2024 (\$ Millions)
- Figure 48. Southeast Asia Waterproof Hearing Aids Revenue Growth 2019-2024 (\$ Millions)
- Figure 49. India Waterproof Hearing Aids Revenue Growth 2019-2024 (\$ Millions)
- Figure 50. Australia Waterproof Hearing Aids Revenue Growth 2019-2024 (\$ Millions)
- Figure 51. China Taiwan Waterproof Hearing Aids Revenue Growth 2019-2024 (\$ Millions)
- Figure 52. Europe Waterproof Hearing Aids Sales Market Share by Country in 2023
- Figure 53. Europe Waterproof Hearing Aids Revenue Market Share by Country in 2023
- Figure 54. Europe Waterproof Hearing Aids Sales Market Share by Type (2019-2024)
- Figure 55. Europe Waterproof Hearing Aids Sales Market Share by Application (2019-2024)
- Figure 56. Germany Waterproof Hearing Aids Revenue Growth 2019-2024 (\$ Millions)
- Figure 57. France Waterproof Hearing Aids Revenue Growth 2019-2024 (\$ Millions)
- Figure 58. UK Waterproof Hearing Aids Revenue Growth 2019-2024 (\$ Millions)
- Figure 59. Italy Waterproof Hearing Aids Revenue Growth 2019-2024 (\$ Millions)
- Figure 60. Russia Waterproof Hearing Aids Revenue Growth 2019-2024 (\$ Millions)



Figure 61. Middle East & Africa Waterproof Hearing Aids Sales Market Share by Country in 2023

Figure 62. Middle East & Africa Waterproof Hearing Aids Revenue Market Share by Country in 2023

Figure 63. Middle East & Africa Waterproof Hearing Aids Sales Market Share by Type (2019-2024)

Figure 64. Middle East & Africa Waterproof Hearing Aids Sales Market Share by Application (2019-2024)

Figure 65. Egypt Waterproof Hearing Aids Revenue Growth 2019-2024 (\$ Millions)

Figure 66. South Africa Waterproof Hearing Aids Revenue Growth 2019-2024 (\$ Millions)

Figure 67. Israel Waterproof Hearing Aids Revenue Growth 2019-2024 (\$ Millions)

Figure 68. Turkey Waterproof Hearing Aids Revenue Growth 2019-2024 (\$ Millions)

Figure 69. GCC Country Waterproof Hearing Aids Revenue Growth 2019-2024 (\$ Millions)

Figure 70. Manufacturing Cost Structure Analysis of Waterproof Hearing Aids in 2023

Figure 71. Manufacturing Process Analysis of Waterproof Hearing Aids

Figure 72. Industry Chain Structure of Waterproof Hearing Aids

Figure 73. Channels of Distribution

Figure 74. Global Waterproof Hearing Aids Sales Market Forecast by Region (2025-2030)

Figure 75. Global Waterproof Hearing Aids Revenue Market Share Forecast by Region (2025-2030)

Figure 76. Global Waterproof Hearing Aids Sales Market Share Forecast by Type (2025-2030)

Figure 77. Global Waterproof Hearing Aids Revenue Market Share Forecast by Type (2025-2030)

Figure 78. Global Waterproof Hearing Aids Sales Market Share Forecast by Application (2025-2030)

Figure 79. Global Waterproof Hearing Aids Revenue Market Share Forecast by Application (2025-2030)



I would like to order

Product name: Global Waterproof Hearing Aids Market Growth 2024-2030

Product link: https://marketpublishers.com/r/GA3F9A6995AEN.html

Price: US\$ 3,660.00 (Single User License / Electronic Delivery)

If you want to order Corporate License or Hard Copy, please, contact our Customer

Service:

info@marketpublishers.com

Payment

To pay by Credit Card (Visa, MasterCard, American Express, PayPal), please, click button on product page https://marketpublishers.com/r/GA3F9A6995AEN.html

To pay by Wire Transfer, please, fill in your contact details in the form below:

First name:	
Last name:	
Email:	
Company:	
Address:	
City:	
Zip code:	
Country:	
Tel:	
Fax:	
Your message:	
	**All fields are required
	Custumer signature

Please, note that by ordering from marketpublishers.com you are agreeing to our Terms & Conditions at https://marketpublishers.com/docs/terms.html

To place an order via fax simply print this form, fill in the information below and fax the completed form to +44 20 7900 3970