

# Global Waterless Pure Essential Oil Diffuser Market Growth 2023-2029

https://marketpublishers.com/r/G1A2C6E17853EN.html

Date: June 2023

Pages: 101

Price: US\$ 3,660.00 (Single User License)

ID: G1A2C6E17853EN

# **Abstracts**

The report requires updating with new data and is sent in 48 hours after order is placed.

The global Waterless Pure Essential Oil Diffuser market size is projected to grow from US\$ million in 2022 to US\$ million in 2029; it is expected to grow at a CAGR of % from 2023 to 2029.

United States market for Waterless Pure Essential Oil Diffuser is estimated to increase from US\$ million in 2022 to US\$ million by 2029, at a CAGR of % from 2023 through 2029.

China market for Waterless Pure Essential Oil Diffuser is estimated to increase from US\$ million in 2022 to US\$ million by 2029, at a CAGR of % from 2023 through 2029.

Europe market for Waterless Pure Essential Oil Diffuser is estimated to increase from US\$ million in 2022 to US\$ million by 2029, at a CAGR of % from 2023 through 2029.

Global key Waterless Pure Essential Oil Diffuser players cover Aennon, Organic Aromas, Pilgrim Collection, ECO-Glam, Stadler Form USA, Muji, Vitruvi, Airom? and Quooz, etc. In terms of revenue, the global two largest companies occupied for a share nearly % in 2022.

A waterless pure essential oil diffuser is a type of diffuser that does not require water to operate. Instead, it uses a nebulizer technology, which uses pressurized air to break essential oils into tiny particles and disperse them into the air. Waterless pure essential oil diffusers are highly efficient in dispersing essential oils in their purest form, without relying on water or heat to dilute the fragrance. The oils are distributed in a fine mist,



allowing them to spread and deeply penetrate the air, conducive to curating an excellent aromatherapy experience. Additionally, these diffusers are highly flexible and can be used in different settings, including homes, offices, spas, and hotels.

LPI (LP Information)' newest research report, the "Waterless Pure Essential Oil Diffuser Industry Forecast" looks at past sales and reviews total world Waterless Pure Essential Oil Diffuser sales in 2022, providing a comprehensive analysis by region and market sector of projected Waterless Pure Essential Oil Diffuser sales for 2023 through 2029. With Waterless Pure Essential Oil Diffuser sales broken down by region, market sector and sub-sector, this report provides a detailed analysis in US\$ millions of the world Waterless Pure Essential Oil Diffuser industry.

This Insight Report provides a comprehensive analysis of the global Waterless Pure Essential Oil Diffuser landscape and highlights key trends related to product segmentation, company formation, revenue, and market share, latest development, and M&A activity. This report also analyzes the strategies of leading global companies with a focus on Waterless Pure Essential Oil Diffuser portfolios and capabilities, market entry strategies, market positions, and geographic footprints, to better understand these firms' unique position in an accelerating global Waterless Pure Essential Oil Diffuser market.

This Insight Report evaluates the key market trends, drivers, and affecting factors shaping the global outlook for Waterless Pure Essential Oil Diffuser and breaks down the forecast by type, by application, geography, and market size to highlight emerging pockets of opportunity. With a transparent methodology based on hundreds of bottom-up qualitative and quantitative market inputs, this study forecast offers a highly nuanced view of the current state and future trajectory in the global Waterless Pure Essential Oil Diffuser.

This report presents a comprehensive overview, market shares, and growth opportunities of Waterless Pure Essential Oil Diffuser market by product type, application, key manufacturers and key regions and countries.

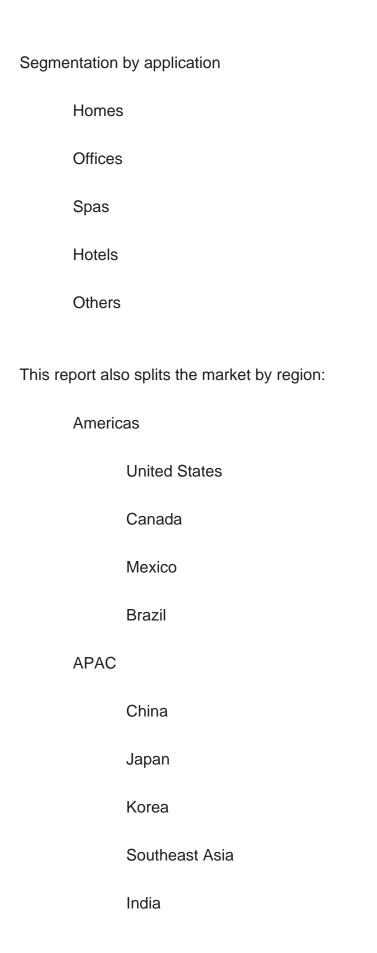
Market Segmentation:

Segmentation by type

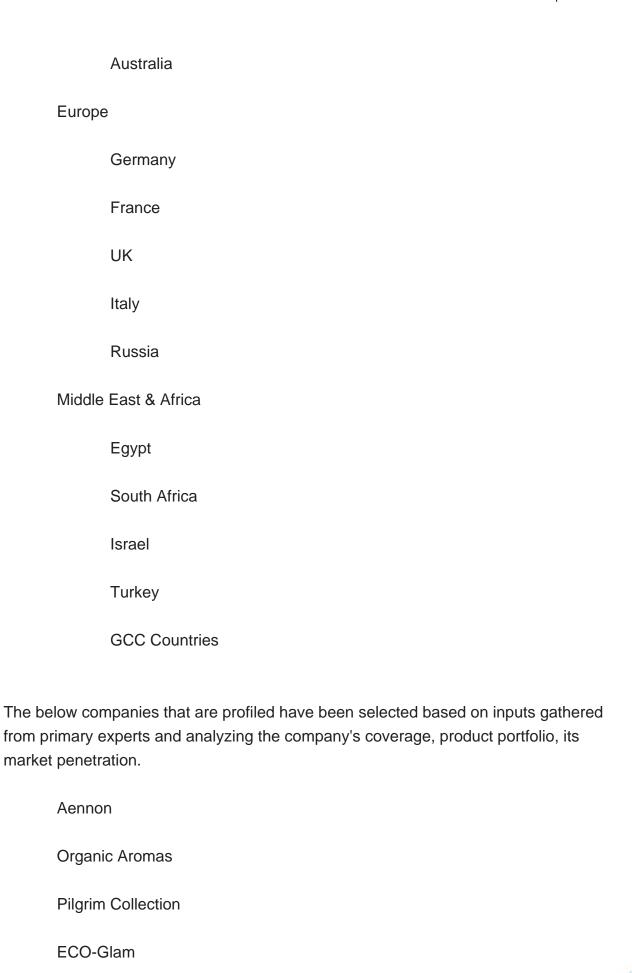
Wired

Wireless

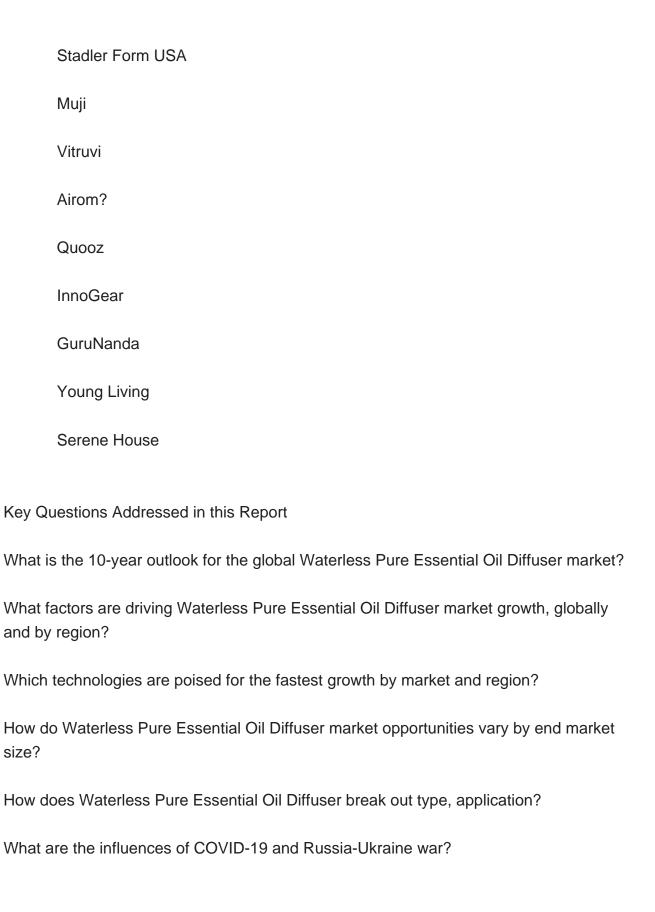














### **Contents**

#### 1 SCOPE OF THE REPORT

- 1.1 Market Introduction
- 1.2 Years Considered
- 1.3 Research Objectives
- 1.4 Market Research Methodology
- 1.5 Research Process and Data Source
- 1.6 Economic Indicators
- 1.7 Currency Considered
- 1.8 Market Estimation Caveats

#### **2 EXECUTIVE SUMMARY**

- 2.1 World Market Overview
  - 2.1.1 Global Waterless Pure Essential Oil Diffuser Annual Sales 2018-2029
- 2.1.2 World Current & Future Analysis for Waterless Pure Essential Oil Diffuser by Geographic Region, 2018, 2022 & 2029
- 2.1.3 World Current & Future Analysis for Waterless Pure Essential Oil Diffuser by Country/Region, 2018, 2022 & 2029
- 2.2 Waterless Pure Essential Oil Diffuser Segment by Type
  - 2.2.1 Wired
  - 2.2.2 Wireless
- 2.3 Waterless Pure Essential Oil Diffuser Sales by Type
- 2.3.1 Global Waterless Pure Essential Oil Diffuser Sales Market Share by Type (2018-2023)
- 2.3.2 Global Waterless Pure Essential Oil Diffuser Revenue and Market Share by Type (2018-2023)
- 2.3.3 Global Waterless Pure Essential Oil Diffuser Sale Price by Type (2018-2023)
- 2.4 Waterless Pure Essential Oil Diffuser Segment by Application
  - 2.4.1 Homes
  - 2.4.2 Offices
  - 2.4.3 Spas
  - 2.4.4 Hotels
  - 2.4.5 Others
- 2.5 Waterless Pure Essential Oil Diffuser Sales by Application
- 2.5.1 Global Waterless Pure Essential Oil Diffuser Sale Market Share by Application (2018-2023)



- 2.5.2 Global Waterless Pure Essential Oil Diffuser Revenue and Market Share by Application (2018-2023)
- 2.5.3 Global Waterless Pure Essential Oil Diffuser Sale Price by Application (2018-2023)

# 3 GLOBAL WATERLESS PURE ESSENTIAL OIL DIFFUSER BY COMPANY

- 3.1 Global Waterless Pure Essential Oil Diffuser Breakdown Data by Company
- 3.1.1 Global Waterless Pure Essential Oil Diffuser Annual Sales by Company (2018-2023)
- 3.1.2 Global Waterless Pure Essential Oil Diffuser Sales Market Share by Company (2018-2023)
- 3.2 Global Waterless Pure Essential Oil Diffuser Annual Revenue by Company (2018-2023)
  - 3.2.1 Global Waterless Pure Essential Oil Diffuser Revenue by Company (2018-2023)
- 3.2.2 Global Waterless Pure Essential Oil Diffuser Revenue Market Share by Company (2018-2023)
- 3.3 Global Waterless Pure Essential Oil Diffuser Sale Price by Company
- 3.4 Key Manufacturers Waterless Pure Essential Oil Diffuser Producing Area Distribution, Sales Area, Product Type
- 3.4.1 Key Manufacturers Waterless Pure Essential Oil Diffuser Product Location Distribution
- 3.4.2 Players Waterless Pure Essential Oil Diffuser Products Offered
- 3.5 Market Concentration Rate Analysis
  - 3.5.1 Competition Landscape Analysis
  - 3.5.2 Concentration Ratio (CR3, CR5 and CR10) & (2018-2023)
- 3.6 New Products and Potential Entrants
- 3.7 Mergers & Acquisitions, Expansion

# 4 WORLD HISTORIC REVIEW FOR WATERLESS PURE ESSENTIAL OIL DIFFUSER BY GEOGRAPHIC REGION

- 4.1 World Historic Waterless Pure Essential Oil Diffuser Market Size by Geographic Region (2018-2023)
- 4.1.1 Global Waterless Pure Essential Oil Diffuser Annual Sales by Geographic Region (2018-2023)
- 4.1.2 Global Waterless Pure Essential Oil Diffuser Annual Revenue by Geographic Region (2018-2023)
- 4.2 World Historic Waterless Pure Essential Oil Diffuser Market Size by Country/Region



#### (2018-2023)

- 4.2.1 Global Waterless Pure Essential Oil Diffuser Annual Sales by Country/Region (2018-2023)
- 4.2.2 Global Waterless Pure Essential Oil Diffuser Annual Revenue by Country/Region (2018-2023)
- 4.3 Americas Waterless Pure Essential Oil Diffuser Sales Growth
- 4.4 APAC Waterless Pure Essential Oil Diffuser Sales Growth
- 4.5 Europe Waterless Pure Essential Oil Diffuser Sales Growth
- 4.6 Middle East & Africa Waterless Pure Essential Oil Diffuser Sales Growth

#### **5 AMERICAS**

- 5.1 Americas Waterless Pure Essential Oil Diffuser Sales by Country
- 5.1.1 Americas Waterless Pure Essential Oil Diffuser Sales by Country (2018-2023)
- 5.1.2 Americas Waterless Pure Essential Oil Diffuser Revenue by Country (2018-2023)
- 5.2 Americas Waterless Pure Essential Oil Diffuser Sales by Type
- 5.3 Americas Waterless Pure Essential Oil Diffuser Sales by Application
- 5.4 United States
- 5.5 Canada
- 5.6 Mexico
- 5.7 Brazil

#### 6 APAC

- 6.1 APAC Waterless Pure Essential Oil Diffuser Sales by Region
  - 6.1.1 APAC Waterless Pure Essential Oil Diffuser Sales by Region (2018-2023)
  - 6.1.2 APAC Waterless Pure Essential Oil Diffuser Revenue by Region (2018-2023)
- 6.2 APAC Waterless Pure Essential Oil Diffuser Sales by Type
- 6.3 APAC Waterless Pure Essential Oil Diffuser Sales by Application
- 6.4 China
- 6.5 Japan
- 6.6 South Korea
- 6.7 Southeast Asia
- 6.8 India
- 6.9 Australia
- 6.10 China Taiwan

#### **7 EUROPE**



- 7.1 Europe Waterless Pure Essential Oil Diffuser by Country
  - 7.1.1 Europe Waterless Pure Essential Oil Diffuser Sales by Country (2018-2023)
- 7.1.2 Europe Waterless Pure Essential Oil Diffuser Revenue by Country (2018-2023)
- 7.2 Europe Waterless Pure Essential Oil Diffuser Sales by Type
- 7.3 Europe Waterless Pure Essential Oil Diffuser Sales by Application
- 7.4 Germany
- 7.5 France
- 7.6 UK
- 7.7 Italy
- 7.8 Russia

#### **8 MIDDLE EAST & AFRICA**

- 8.1 Middle East & Africa Waterless Pure Essential Oil Diffuser by Country
- 8.1.1 Middle East & Africa Waterless Pure Essential Oil Diffuser Sales by Country (2018-2023)
- 8.1.2 Middle East & Africa Waterless Pure Essential Oil Diffuser Revenue by Country (2018-2023)
- 8.2 Middle East & Africa Waterless Pure Essential Oil Diffuser Sales by Type
- 8.3 Middle East & Africa Waterless Pure Essential Oil Diffuser Sales by Application
- 8.4 Egypt
- 8.5 South Africa
- 8.6 Israel
- 8.7 Turkey
- 8.8 GCC Countries

#### 9 MARKET DRIVERS, CHALLENGES AND TRENDS

- 9.1 Market Drivers & Growth Opportunities
- 9.2 Market Challenges & Risks
- 9.3 Industry Trends

#### 10 MANUFACTURING COST STRUCTURE ANALYSIS

- 10.1 Raw Material and Suppliers
- 10.2 Manufacturing Cost Structure Analysis of Waterless Pure Essential Oil Diffuser
- 10.3 Manufacturing Process Analysis of Waterless Pure Essential Oil Diffuser
- 10.4 Industry Chain Structure of Waterless Pure Essential Oil Diffuser



#### 11 MARKETING, DISTRIBUTORS AND CUSTOMER

- 11.1 Sales Channel
  - 11.1.1 Direct Channels
  - 11.1.2 Indirect Channels
- 11.2 Waterless Pure Essential Oil Diffuser Distributors
- 11.3 Waterless Pure Essential Oil Diffuser Customer

# 12 WORLD FORECAST REVIEW FOR WATERLESS PURE ESSENTIAL OIL DIFFUSER BY GEOGRAPHIC REGION

- 12.1 Global Waterless Pure Essential Oil Diffuser Market Size Forecast by Region
- 12.1.1 Global Waterless Pure Essential Oil Diffuser Forecast by Region (2024-2029)
- 12.1.2 Global Waterless Pure Essential Oil Diffuser Annual Revenue Forecast by Region (2024-2029)
- 12.2 Americas Forecast by Country
- 12.3 APAC Forecast by Region
- 12.4 Europe Forecast by Country
- 12.5 Middle East & Africa Forecast by Country
- 12.6 Global Waterless Pure Essential Oil Diffuser Forecast by Type
- 12.7 Global Waterless Pure Essential Oil Diffuser Forecast by Application

#### 13 KEY PLAYERS ANALYSIS

- 13.1 Aennon
  - 13.1.1 Aennon Company Information
- 13.1.2 Aennon Waterless Pure Essential Oil Diffuser Product Portfolios and Specifications
- 13.1.3 Aennon Waterless Pure Essential Oil Diffuser Sales, Revenue, Price and Gross Margin (2018-2023)
  - 13.1.4 Aennon Main Business Overview
  - 13.1.5 Aennon Latest Developments
- 13.2 Organic Aromas
  - 13.2.1 Organic Aromas Company Information
- 13.2.2 Organic Aromas Waterless Pure Essential Oil Diffuser Product Portfolios and Specifications
- 13.2.3 Organic Aromas Waterless Pure Essential Oil Diffuser Sales, Revenue, Price and Gross Margin (2018-2023)



- 13.2.4 Organic Aromas Main Business Overview
- 13.2.5 Organic Aromas Latest Developments
- 13.3 Pilgrim Collection
  - 13.3.1 Pilgrim Collection Company Information
- 13.3.2 Pilgrim Collection Waterless Pure Essential Oil Diffuser Product Portfolios and Specifications
- 13.3.3 Pilgrim Collection Waterless Pure Essential Oil Diffuser Sales, Revenue, Price and Gross Margin (2018-2023)
  - 13.3.4 Pilgrim Collection Main Business Overview
  - 13.3.5 Pilgrim Collection Latest Developments
- 13.4 ECO-Glam
  - 13.4.1 ECO-Glam Company Information
- 13.4.2 ECO-Glam Waterless Pure Essential Oil Diffuser Product Portfolios and Specifications
- 13.4.3 ECO-Glam Waterless Pure Essential Oil Diffuser Sales, Revenue, Price and Gross Margin (2018-2023)
  - 13.4.4 ECO-Glam Main Business Overview
  - 13.4.5 ECO-Glam Latest Developments
- 13.5 Stadler Form USA
  - 13.5.1 Stadler Form USA Company Information
- 13.5.2 Stadler Form USA Waterless Pure Essential Oil Diffuser Product Portfolios and Specifications
- 13.5.3 Stadler Form USA Waterless Pure Essential Oil Diffuser Sales, Revenue, Price and Gross Margin (2018-2023)
  - 13.5.4 Stadler Form USA Main Business Overview
  - 13.5.5 Stadler Form USA Latest Developments
- 13.6 Muji
  - 13.6.1 Muji Company Information
  - 13.6.2 Muji Waterless Pure Essential Oil Diffuser Product Portfolios and Specifications
- 13.6.3 Muji Waterless Pure Essential Oil Diffuser Sales, Revenue, Price and Gross Margin (2018-2023)
  - 13.6.4 Muji Main Business Overview
  - 13.6.5 Muji Latest Developments
- 13.7 Vitruvi
  - 13.7.1 Vitruvi Company Information
  - 13.7.2 Vitruvi Waterless Pure Essential Oil Diffuser Product Portfolios and
- Specifications
- 13.7.3 Vitruvi Waterless Pure Essential Oil Diffuser Sales, Revenue, Price and Gross Margin (2018-2023)



- 13.7.4 Vitruvi Main Business Overview
- 13.7.5 Vitruvi Latest Developments
- 13.8 Airom?
  - 13.8.1 Airom? Company Information
- 13.8.2 Airom? Waterless Pure Essential Oil Diffuser Product Portfolios and Specifications
- 13.8.3 Airom? Waterless Pure Essential Oil Diffuser Sales, Revenue, Price and Gross Margin (2018-2023)
  - 13.8.4 Airom? Main Business Overview
  - 13.8.5 Airom? Latest Developments
- 13.9 Quooz
  - 13.9.1 Quooz Company Information
- 13.9.2 Quooz Waterless Pure Essential Oil Diffuser Product Portfolios and Specifications
- 13.9.3 Quooz Waterless Pure Essential Oil Diffuser Sales, Revenue, Price and Gross Margin (2018-2023)
  - 13.9.4 Quooz Main Business Overview
  - 13.9.5 Quooz Latest Developments
- 13.10 InnoGear
  - 13.10.1 InnoGear Company Information
- 13.10.2 InnoGear Waterless Pure Essential Oil Diffuser Product Portfolios and Specifications
- 13.10.3 InnoGear Waterless Pure Essential Oil Diffuser Sales, Revenue, Price and Gross Margin (2018-2023)
  - 13.10.4 InnoGear Main Business Overview
  - 13.10.5 InnoGear Latest Developments
- 13.11 GuruNanda
  - 13.11.1 GuruNanda Company Information
- 13.11.2 GuruNanda Waterless Pure Essential Oil Diffuser Product Portfolios and Specifications
- 13.11.3 GuruNanda Waterless Pure Essential Oil Diffuser Sales, Revenue, Price and Gross Margin (2018-2023)
  - 13.11.4 GuruNanda Main Business Overview
  - 13.11.5 GuruNanda Latest Developments
- 13.12 Young Living
  - 13.12.1 Young Living Company Information
- 13.12.2 Young Living Waterless Pure Essential Oil Diffuser Product Portfolios and Specifications
- 13.12.3 Young Living Waterless Pure Essential Oil Diffuser Sales, Revenue, Price and



# Gross Margin (2018-2023)

- 13.12.4 Young Living Main Business Overview
- 13.12.5 Young Living Latest Developments
- 13.13 Serene House
  - 13.13.1 Serene House Company Information
- 13.13.2 Serene House Waterless Pure Essential Oil Diffuser Product Portfolios and Specifications
- 13.13.3 Serene House Waterless Pure Essential Oil Diffuser Sales, Revenue, Price and Gross Margin (2018-2023)
  - 13.13.4 Serene House Main Business Overview
  - 13.13.5 Serene House Latest Developments

#### 14 RESEARCH FINDINGS AND CONCLUSION



# **List Of Tables**

#### LIST OF TABLES

Table 1. Waterless Pure Essential Oil Diffuser Annual Sales CAGR by Geographic Region (2018, 2022 & 2029) & (\$ millions)

Table 2. Waterless Pure Essential Oil Diffuser Annual Sales CAGR by Country/Region (2018, 2022 & 2029) & (\$ millions)

Table 3. Major Players of Wired

Table 4. Major Players of Wireless

Table 5. Global Waterless Pure Essential Oil Diffuser Sales by Type (2018-2023) & (K Units)

Table 6. Global Waterless Pure Essential Oil Diffuser Sales Market Share by Type (2018-2023)

Table 7. Global Waterless Pure Essential Oil Diffuser Revenue by Type (2018-2023) & (\$ million)

Table 8. Global Waterless Pure Essential Oil Diffuser Revenue Market Share by Type (2018-2023)

Table 9. Global Waterless Pure Essential Oil Diffuser Sale Price by Type (2018-2023) & (US\$/Unit)

Table 10. Global Waterless Pure Essential Oil Diffuser Sales by Application (2018-2023) & (K Units)

Table 11. Global Waterless Pure Essential Oil Diffuser Sales Market Share by Application (2018-2023)

Table 12. Global Waterless Pure Essential Oil Diffuser Revenue by Application (2018-2023)

Table 13. Global Waterless Pure Essential Oil Diffuser Revenue Market Share by Application (2018-2023)

Table 14. Global Waterless Pure Essential Oil Diffuser Sale Price by Application (2018-2023) & (US\$/Unit)

Table 15. Global Waterless Pure Essential Oil Diffuser Sales by Company (2018-2023) & (K Units)

Table 16. Global Waterless Pure Essential Oil Diffuser Sales Market Share by Company (2018-2023)

Table 17. Global Waterless Pure Essential Oil Diffuser Revenue by Company (2018-2023) (\$ Millions)

Table 18. Global Waterless Pure Essential Oil Diffuser Revenue Market Share by Company (2018-2023)

Table 19. Global Waterless Pure Essential Oil Diffuser Sale Price by Company



(2018-2023) & (US\$/Unit)

Table 20. Key Manufacturers Waterless Pure Essential Oil Diffuser Producing Area Distribution and Sales Area

Table 21. Players Waterless Pure Essential Oil Diffuser Products Offered

Table 22. Waterless Pure Essential Oil Diffuser Concentration Ratio (CR3, CR5 and CR10) & (2018-2023)

Table 23. New Products and Potential Entrants

Table 24. Mergers & Acquisitions, Expansion

Table 25. Global Waterless Pure Essential Oil Diffuser Sales by Geographic Region (2018-2023) & (K Units)

Table 26. Global Waterless Pure Essential Oil Diffuser Sales Market Share Geographic Region (2018-2023)

Table 27. Global Waterless Pure Essential Oil Diffuser Revenue by Geographic Region (2018-2023) & (\$ millions)

Table 28. Global Waterless Pure Essential Oil Diffuser Revenue Market Share by Geographic Region (2018-2023)

Table 29. Global Waterless Pure Essential Oil Diffuser Sales by Country/Region (2018-2023) & (K Units)

Table 30. Global Waterless Pure Essential Oil Diffuser Sales Market Share by Country/Region (2018-2023)

Table 31. Global Waterless Pure Essential Oil Diffuser Revenue by Country/Region (2018-2023) & (\$ millions)

Table 32. Global Waterless Pure Essential Oil Diffuser Revenue Market Share by Country/Region (2018-2023)

Table 33. Americas Waterless Pure Essential Oil Diffuser Sales by Country (2018-2023) & (K Units)

Table 34. Americas Waterless Pure Essential Oil Diffuser Sales Market Share by Country (2018-2023)

Table 35. Americas Waterless Pure Essential Oil Diffuser Revenue by Country (2018-2023) & (\$ Millions)

Table 36. Americas Waterless Pure Essential Oil Diffuser Revenue Market Share by Country (2018-2023)

Table 37. Americas Waterless Pure Essential Oil Diffuser Sales by Type (2018-2023) & (K Units)

Table 38. Americas Waterless Pure Essential Oil Diffuser Sales by Application (2018-2023) & (K Units)

Table 39. APAC Waterless Pure Essential Oil Diffuser Sales by Region (2018-2023) & (K Units)

Table 40. APAC Waterless Pure Essential Oil Diffuser Sales Market Share by Region



(2018-2023)

Table 41. APAC Waterless Pure Essential Oil Diffuser Revenue by Region (2018-2023) & (\$ Millions)

Table 42. APAC Waterless Pure Essential Oil Diffuser Revenue Market Share by Region (2018-2023)

Table 43. APAC Waterless Pure Essential Oil Diffuser Sales by Type (2018-2023) & (K Units)

Table 44. APAC Waterless Pure Essential Oil Diffuser Sales by Application (2018-2023) & (K Units)

Table 45. Europe Waterless Pure Essential Oil Diffuser Sales by Country (2018-2023) & (K Units)

Table 46. Europe Waterless Pure Essential Oil Diffuser Sales Market Share by Country (2018-2023)

Table 47. Europe Waterless Pure Essential Oil Diffuser Revenue by Country (2018-2023) & (\$ Millions)

Table 48. Europe Waterless Pure Essential Oil Diffuser Revenue Market Share by Country (2018-2023)

Table 49. Europe Waterless Pure Essential Oil Diffuser Sales by Type (2018-2023) & (K Units)

Table 50. Europe Waterless Pure Essential Oil Diffuser Sales by Application (2018-2023) & (K Units)

Table 51. Middle East & Africa Waterless Pure Essential Oil Diffuser Sales by Country (2018-2023) & (K Units)

Table 52. Middle East & Africa Waterless Pure Essential Oil Diffuser Sales Market Share by Country (2018-2023)

Table 53. Middle East & Africa Waterless Pure Essential Oil Diffuser Revenue by Country (2018-2023) & (\$ Millions)

Table 54. Middle East & Africa Waterless Pure Essential Oil Diffuser Revenue Market Share by Country (2018-2023)

Table 55. Middle East & Africa Waterless Pure Essential Oil Diffuser Sales by Type (2018-2023) & (K Units)

Table 56. Middle East & Africa Waterless Pure Essential Oil Diffuser Sales by Application (2018-2023) & (K Units)

Table 57. Key Market Drivers & Growth Opportunities of Waterless Pure Essential Oil Diffuser

Table 58. Key Market Challenges & Risks of Waterless Pure Essential Oil Diffuser

Table 59. Key Industry Trends of Waterless Pure Essential Oil Diffuser

Table 60. Waterless Pure Essential Oil Diffuser Raw Material

Table 61. Key Suppliers of Raw Materials



- Table 62. Waterless Pure Essential Oil Diffuser Distributors List
- Table 63. Waterless Pure Essential Oil Diffuser Customer List
- Table 64. Global Waterless Pure Essential Oil Diffuser Sales Forecast by Region (2024-2029) & (K Units)
- Table 65. Global Waterless Pure Essential Oil Diffuser Revenue Forecast by Region (2024-2029) & (\$ millions)
- Table 66. Americas Waterless Pure Essential Oil Diffuser Sales Forecast by Country (2024-2029) & (K Units)
- Table 67. Americas Waterless Pure Essential Oil Diffuser Revenue Forecast by Country (2024-2029) & (\$ millions)
- Table 68. APAC Waterless Pure Essential Oil Diffuser Sales Forecast by Region (2024-2029) & (K Units)
- Table 69. APAC Waterless Pure Essential Oil Diffuser Revenue Forecast by Region (2024-2029) & (\$ millions)
- Table 70. Europe Waterless Pure Essential Oil Diffuser Sales Forecast by Country (2024-2029) & (K Units)
- Table 71. Europe Waterless Pure Essential Oil Diffuser Revenue Forecast by Country (2024-2029) & (\$ millions)
- Table 72. Middle East & Africa Waterless Pure Essential Oil Diffuser Sales Forecast by Country (2024-2029) & (K Units)
- Table 73. Middle East & Africa Waterless Pure Essential Oil Diffuser Revenue Forecast by Country (2024-2029) & (\$ millions)
- Table 74. Global Waterless Pure Essential Oil Diffuser Sales Forecast by Type (2024-2029) & (K Units)
- Table 75. Global Waterless Pure Essential Oil Diffuser Revenue Forecast by Type (2024-2029) & (\$ Millions)
- Table 76. Global Waterless Pure Essential Oil Diffuser Sales Forecast by Application (2024-2029) & (K Units)
- Table 77. Global Waterless Pure Essential Oil Diffuser Revenue Forecast by Application (2024-2029) & (\$ Millions)
- Table 78. Aennon Basic Information, Waterless Pure Essential Oil Diffuser Manufacturing Base, Sales Area and Its Competitors
- Table 79. Aennon Waterless Pure Essential Oil Diffuser Product Portfolios and Specifications
- Table 80. Aennon Waterless Pure Essential Oil Diffuser Sales (K Units), Revenue (\$ Million), Price (US\$/Unit) and Gross Margin (2018-2023)
- Table 81. Aennon Main Business
- Table 82. Aennon Latest Developments
- Table 83. Organic Aromas Basic Information, Waterless Pure Essential Oil Diffuser



Manufacturing Base, Sales Area and Its Competitors

Table 84. Organic Aromas Waterless Pure Essential Oil Diffuser Product Portfolios and Specifications

Table 85. Organic Aromas Waterless Pure Essential Oil Diffuser Sales (K Units),

Revenue (\$ Million), Price (US\$/Unit) and Gross Margin (2018-2023)

Table 86. Organic Aromas Main Business

Table 87. Organic Aromas Latest Developments

Table 88. Pilgrim Collection Basic Information, Waterless Pure Essential Oil Diffuser Manufacturing Base, Sales Area and Its Competitors

Table 89. Pilgrim Collection Waterless Pure Essential Oil Diffuser Product Portfolios and Specifications

Table 90. Pilgrim Collection Waterless Pure Essential Oil Diffuser Sales (K Units),

Revenue (\$ Million), Price (US\$/Unit) and Gross Margin (2018-2023)

Table 91. Pilgrim Collection Main Business

Table 92. Pilgrim Collection Latest Developments

Table 93. ECO-Glam Basic Information, Waterless Pure Essential Oil Diffuser

Manufacturing Base, Sales Area and Its Competitors

Table 94. ECO-Glam Waterless Pure Essential Oil Diffuser Product Portfolios and Specifications

Table 95. ECO-Glam Waterless Pure Essential Oil Diffuser Sales (K Units), Revenue (\$ Million), Price (US\$/Unit) and Gross Margin (2018-2023)

Table 96. ECO-Glam Main Business

Table 97. ECO-Glam Latest Developments

Table 98. Stadler Form USA Basic Information, Waterless Pure Essential Oil Diffuser Manufacturing Base, Sales Area and Its Competitors

Table 99. Stadler Form USA Waterless Pure Essential Oil Diffuser Product Portfolios and Specifications

Table 100. Stadler Form USA Waterless Pure Essential Oil Diffuser Sales (K Units),

Revenue (\$ Million), Price (US\$/Unit) and Gross Margin (2018-2023)

Table 101. Stadler Form USA Main Business

Table 102. Stadler Form USA Latest Developments

Table 103. Muji Basic Information, Waterless Pure Essential Oil Diffuser Manufacturing Base, Sales Area and Its Competitors

Table 104. Muji Waterless Pure Essential Oil Diffuser Product Portfolios and Specifications

Table 105. Muji Waterless Pure Essential Oil Diffuser Sales (K Units), Revenue (\$ Million), Price (US\$/Unit) and Gross Margin (2018-2023)

Table 106. Muji Main Business

Table 107. Muji Latest Developments



Table 108. Vitruvi Basic Information, Waterless Pure Essential Oil Diffuser Manufacturing Base, Sales Area and Its Competitors

Table 109. Vitruvi Waterless Pure Essential Oil Diffuser Product Portfolios and Specifications

Table 110. Vitruvi Waterless Pure Essential Oil Diffuser Sales (K Units), Revenue (\$ Million), Price (US\$/Unit) and Gross Margin (2018-2023)

Table 111. Vitruvi Main Business

Table 112. Vitruvi Latest Developments

Table 113. Airom? Basic Information, Waterless Pure Essential Oil Diffuser

Manufacturing Base, Sales Area and Its Competitors

Table 114. Airom? Waterless Pure Essential Oil Diffuser Product Portfolios and Specifications

Table 115. Airom? Waterless Pure Essential Oil Diffuser Sales (K Units), Revenue (\$ Million), Price (US\$/Unit) and Gross Margin (2018-2023)

Table 116. Airom? Main Business

Table 117. Airom? Latest Developments

Table 118. Quooz Basic Information, Waterless Pure Essential Oil Diffuser

Manufacturing Base, Sales Area and Its Competitors

Table 119. Quooz Waterless Pure Essential Oil Diffuser Product Portfolios and Specifications

Table 120. Quooz Waterless Pure Essential Oil Diffuser Sales (K Units), Revenue (\$ Million), Price (US\$/Unit) and Gross Margin (2018-2023)

Table 121. Quooz Main Business

Table 122. Quooz Latest Developments

Table 123. InnoGear Basic Information, Waterless Pure Essential Oil Diffuser Manufacturing Base, Sales Area and Its Competitors

Table 124. InnoGear Waterless Pure Essential Oil Diffuser Product Portfolios and Specifications

Table 125. InnoGear Waterless Pure Essential Oil Diffuser Sales (K Units), Revenue (\$ Million), Price (US\$/Unit) and Gross Margin (2018-2023)

Table 126. InnoGear Main Business

Table 127. InnoGear Latest Developments

Table 128. GuruNanda Basic Information, Waterless Pure Essential Oil Diffuser Manufacturing Base, Sales Area and Its Competitors

Table 129. GuruNanda Waterless Pure Essential Oil Diffuser Product Portfolios and Specifications

Table 130. GuruNanda Waterless Pure Essential Oil Diffuser Sales (K Units), Revenue (\$ Million), Price (US\$/Unit) and Gross Margin (2018-2023)

Table 131. GuruNanda Main Business



Table 132. GuruNanda Latest Developments

Table 133. Young Living Basic Information, Waterless Pure Essential Oil Diffuser Manufacturing Base, Sales Area and Its Competitors

Table 134. Young Living Waterless Pure Essential Oil Diffuser Product Portfolios and Specifications

Table 135. Young Living Waterless Pure Essential Oil Diffuser Sales (K Units), Revenue (\$ Million), Price (US\$/Unit) and Gross Margin (2018-2023)

Table 136. Young Living Main Business

Table 137. Young Living Latest Developments

Table 138. Serene House Basic Information, Waterless Pure Essential Oil Diffuser Manufacturing Base, Sales Area and Its Competitors

Table 139. Serene House Waterless Pure Essential Oil Diffuser Product Portfolios and Specifications

Table 140. Serene House Waterless Pure Essential Oil Diffuser Sales (K Units),

Revenue (\$ Million), Price (US\$/Unit) and Gross Margin (2018-2023)

Table 141. Serene House Main Business

Table 142. Serene House Latest Developments



# **List Of Figures**

#### LIST OF FIGURES

- Figure 1. Picture of Waterless Pure Essential Oil Diffuser
- Figure 2. Waterless Pure Essential Oil Diffuser Report Years Considered
- Figure 3. Research Objectives
- Figure 4. Research Methodology
- Figure 5. Research Process and Data Source
- Figure 6. Global Waterless Pure Essential Oil Diffuser Sales Growth Rate 2018-2029 (K Units)
- Figure 7. Global Waterless Pure Essential Oil Diffuser Revenue Growth Rate 2018-2029 (\$ Millions)
- Figure 8. Waterless Pure Essential Oil Diffuser Sales by Region (2018, 2022 & 2029) & (\$ Millions)
- Figure 9. Product Picture of Wired
- Figure 10. Product Picture of Wireless
- Figure 11. Global Waterless Pure Essential Oil Diffuser Sales Market Share by Type in 2022
- Figure 12. Global Waterless Pure Essential Oil Diffuser Revenue Market Share by Type (2018-2023)
- Figure 13. Waterless Pure Essential Oil Diffuser Consumed in Homes
- Figure 14. Global Waterless Pure Essential Oil Diffuser Market: Homes (2018-2023) & (K Units)
- Figure 15. Waterless Pure Essential Oil Diffuser Consumed in Offices
- Figure 16. Global Waterless Pure Essential Oil Diffuser Market: Offices (2018-2023) & (K Units)
- Figure 17. Waterless Pure Essential Oil Diffuser Consumed in Spas
- Figure 18. Global Waterless Pure Essential Oil Diffuser Market: Spas (2018-2023) & (K Units)
- Figure 19. Waterless Pure Essential Oil Diffuser Consumed in Hotels
- Figure 20. Global Waterless Pure Essential Oil Diffuser Market: Hotels (2018-2023) & (K Units)
- Figure 21. Waterless Pure Essential Oil Diffuser Consumed in Others
- Figure 22. Global Waterless Pure Essential Oil Diffuser Market: Others (2018-2023) & (K Units)
- Figure 23. Global Waterless Pure Essential Oil Diffuser Sales Market Share by Application (2022)
- Figure 24. Global Waterless Pure Essential Oil Diffuser Revenue Market Share by



Application in 2022

Figure 25. Waterless Pure Essential Oil Diffuser Sales Market by Company in 2022 (K Units)

Figure 26. Global Waterless Pure Essential Oil Diffuser Sales Market Share by Company in 2022

Figure 27. Waterless Pure Essential Oil Diffuser Revenue Market by Company in 2022 (\$ Million)

Figure 28. Global Waterless Pure Essential Oil Diffuser Revenue Market Share by Company in 2022

Figure 29. Global Waterless Pure Essential Oil Diffuser Sales Market Share by Geographic Region (2018-2023)

Figure 30. Global Waterless Pure Essential Oil Diffuser Revenue Market Share by Geographic Region in 2022

Figure 31. Americas Waterless Pure Essential Oil Diffuser Sales 2018-2023 (K Units)

Figure 32. Americas Waterless Pure Essential Oil Diffuser Revenue 2018-2023 (\$ Millions)

Figure 33. APAC Waterless Pure Essential Oil Diffuser Sales 2018-2023 (K Units)

Figure 34. APAC Waterless Pure Essential Oil Diffuser Revenue 2018-2023 (\$ Millions)

Figure 35. Europe Waterless Pure Essential Oil Diffuser Sales 2018-2023 (K Units)

Figure 36. Europe Waterless Pure Essential Oil Diffuser Revenue 2018-2023 (\$ Millions)

Figure 37. Middle East & Africa Waterless Pure Essential Oil Diffuser Sales 2018-2023 (K Units)

Figure 38. Middle East & Africa Waterless Pure Essential Oil Diffuser Revenue 2018-2023 (\$ Millions)

Figure 39. Americas Waterless Pure Essential Oil Diffuser Sales Market Share by Country in 2022

Figure 40. Americas Waterless Pure Essential Oil Diffuser Revenue Market Share by Country in 2022

Figure 41. Americas Waterless Pure Essential Oil Diffuser Sales Market Share by Type (2018-2023)

Figure 42. Americas Waterless Pure Essential Oil Diffuser Sales Market Share by Application (2018-2023)

Figure 43. United States Waterless Pure Essential Oil Diffuser Revenue Growth 2018-2023 (\$ Millions)

Figure 44. Canada Waterless Pure Essential Oil Diffuser Revenue Growth 2018-2023 (\$ Millions)

Figure 45. Mexico Waterless Pure Essential Oil Diffuser Revenue Growth 2018-2023 (\$ Millions)



- Figure 46. Brazil Waterless Pure Essential Oil Diffuser Revenue Growth 2018-2023 (\$ Millions)
- Figure 47. APAC Waterless Pure Essential Oil Diffuser Sales Market Share by Region in 2022
- Figure 48. APAC Waterless Pure Essential Oil Diffuser Revenue Market Share by Regions in 2022
- Figure 49. APAC Waterless Pure Essential Oil Diffuser Sales Market Share by Type (2018-2023)
- Figure 50. APAC Waterless Pure Essential Oil Diffuser Sales Market Share by Application (2018-2023)
- Figure 51. China Waterless Pure Essential Oil Diffuser Revenue Growth 2018-2023 (\$ Millions)
- Figure 52. Japan Waterless Pure Essential Oil Diffuser Revenue Growth 2018-2023 (\$ Millions)
- Figure 53. South Korea Waterless Pure Essential Oil Diffuser Revenue Growth 2018-2023 (\$ Millions)
- Figure 54. Southeast Asia Waterless Pure Essential Oil Diffuser Revenue Growth 2018-2023 (\$ Millions)
- Figure 55. India Waterless Pure Essential Oil Diffuser Revenue Growth 2018-2023 (\$ Millions)
- Figure 56. Australia Waterless Pure Essential Oil Diffuser Revenue Growth 2018-2023 (\$ Millions)
- Figure 57. China Taiwan Waterless Pure Essential Oil Diffuser Revenue Growth 2018-2023 (\$ Millions)
- Figure 58. Europe Waterless Pure Essential Oil Diffuser Sales Market Share by Country in 2022
- Figure 59. Europe Waterless Pure Essential Oil Diffuser Revenue Market Share by Country in 2022
- Figure 60. Europe Waterless Pure Essential Oil Diffuser Sales Market Share by Type (2018-2023)
- Figure 61. Europe Waterless Pure Essential Oil Diffuser Sales Market Share by Application (2018-2023)
- Figure 62. Germany Waterless Pure Essential Oil Diffuser Revenue Growth 2018-2023 (\$ Millions)
- Figure 63. France Waterless Pure Essential Oil Diffuser Revenue Growth 2018-2023 (\$ Millions)
- Figure 64. UK Waterless Pure Essential Oil Diffuser Revenue Growth 2018-2023 (\$ Millions)
- Figure 65. Italy Waterless Pure Essential Oil Diffuser Revenue Growth 2018-2023 (\$



Millions)

Figure 66. Russia Waterless Pure Essential Oil Diffuser Revenue Growth 2018-2023 (\$ Millions)

Figure 67. Middle East & Africa Waterless Pure Essential Oil Diffuser Sales Market Share by Country in 2022

Figure 68. Middle East & Africa Waterless Pure Essential Oil Diffuser Revenue Market Share by Country in 2022

Figure 69. Middle East & Africa Waterless Pure Essential Oil Diffuser Sales Market Share by Type (2018-2023)

Figure 70. Middle East & Africa Waterless Pure Essential Oil Diffuser Sales Market Share by Application (2018-2023)

Figure 71. Egypt Waterless Pure Essential Oil Diffuser Revenue Growth 2018-2023 (\$ Millions)

Figure 72. South Africa Waterless Pure Essential Oil Diffuser Revenue Growth 2018-2023 (\$ Millions)

Figure 73. Israel Waterless Pure Essential Oil Diffuser Revenue Growth 2018-2023 (\$ Millions)

Figure 74. Turkey Waterless Pure Essential Oil Diffuser Revenue Growth 2018-2023 (\$ Millions)

Figure 75. GCC Country Waterless Pure Essential Oil Diffuser Revenue Growth 2018-2023 (\$ Millions)

Figure 76. Manufacturing Cost Structure Analysis of Waterless Pure Essential Oil Diffuser in 2022

Figure 77. Manufacturing Process Analysis of Waterless Pure Essential Oil Diffuser

Figure 78. Industry Chain Structure of Waterless Pure Essential Oil Diffuser

Figure 79. Channels of Distribution

Figure 80. Global Waterless Pure Essential Oil Diffuser Sales Market Forecast by Region (2024-2029)

Figure 81. Global Waterless Pure Essential Oil Diffuser Revenue Market Share Forecast by Region (2024-2029)

Figure 82. Global Waterless Pure Essential Oil Diffuser Sales Market Share Forecast by Type (2024-2029)

Figure 83. Global Waterless Pure Essential Oil Diffuser Revenue Market Share Forecast by Type (2024-2029)

Figure 84. Global Waterless Pure Essential Oil Diffuser Sales Market Share Forecast by Application (2024-2029)

Figure 85. Global Waterless Pure Essential Oil Diffuser Revenue Market Share Forecast by Application (2024-2029)



#### I would like to order

Product name: Global Waterless Pure Essential Oil Diffuser Market Growth 2023-2029

Product link: https://marketpublishers.com/r/G1A2C6E17853EN.html

Price: US\$ 3,660.00 (Single User License / Electronic Delivery)

If you want to order Corporate License or Hard Copy, please, contact our Customer

Service:

info@marketpublishers.com

# **Payment**

First name: Last name:

To pay by Credit Card (Visa, MasterCard, American Express, PayPal), please, click button on product page <a href="https://marketpublishers.com/r/G1A2C6E17853EN.html">https://marketpublishers.com/r/G1A2C6E17853EN.html</a>

To pay by Wire Transfer, please, fill in your contact details in the form below:

Email:	
Company:	
Address:	
City:	
Zip code:	
Country:	
Tel:	
Fax:	
Your message:	
	**All fields are required
	Custumer signature

To place an order via fax simply print this form, fill in the information below and fax the completed form to +44 20 7900 3970

& Conditions at https://marketpublishers.com/docs/terms.html

Please, note that by ordering from marketpublishers.com you are agreeing to our Terms