

# Global Water Detection Sensor Market Growth 2024-2030

https://marketpublishers.com/r/GC3E6CE578DEEN.html

Date: June 2024

Pages: 109

Price: US\$ 3,660.00 (Single User License)

ID: GC3E6CE578DEEN

# **Abstracts**

The report requires updating with new data and is sent in 48 hours after order is placed.

According to our LPI (LP Information) latest study, the global Water Detection Sensor market size was valued at US\$ million in 2023. With growing demand in downstream market, the Water Detection Sensor is forecast to a readjusted size of US\$ million by 2030 with a CAGR of % during review period.

The research report highlights the growth potential of the global Water Detection Sensor market. Water Detection Sensor are expected to show stable growth in the future market. However, product differentiation, reducing costs, and supply chain optimization remain crucial for the widespread adoption of Water Detection Sensor. Market players need to invest in research and development, forge strategic partnerships, and align their offerings with evolving consumer preferences to capitalize on the immense opportunities presented by the Water Detection Sensor market.

# Key Features:

The report on Water Detection Sensor market reflects various aspects and provide valuable insights into the industry.

Market Size and Growth: The research report provide an overview of the current size and growth of the Water Detection Sensor market. It may include historical data, market segmentation by Type (e.g., Contact Water Sensors, Non-contacting Water Sensors), and regional breakdowns.

Market Drivers and Challenges: The report can identify and analyse the factors driving



the growth of the Water Detection Sensor market, such as government regulations, environmental concerns, technological advancements, and changing consumer preferences. It can also highlight the challenges faced by the industry, including infrastructure limitations, range anxiety, and high upfront costs.

Competitive Landscape: The research report provides analysis of the competitive landscape within the Water Detection Sensor market. It includes profiles of key players, their market share, strategies, and product offerings. The report can also highlight emerging players and their potential impact on the market.

Technological Developments: The research report can delve into the latest technological developments in the Water Detection Sensor industry. This include advancements in Water Detection Sensor technology, Water Detection Sensor new entrants, Water Detection Sensor new investment, and other innovations that are shaping the future of Water Detection Sensor.

Downstream Procumbent Preference: The report can shed light on customer procumbent behaviour and adoption trends in the Water Detection Sensor market. It includes factors influencing customer 'purchasing decisions, preferences for Water Detection Sensor product.

Government Policies and Incentives: The research report analyse the impact of government policies and incentives on the Water Detection Sensor market. This may include an assessment of regulatory frameworks, subsidies, tax incentives, and other measures aimed at promoting Water Detection Sensor market. The report also evaluates the effectiveness of these policies in driving market growth.

Environmental Impact and Sustainability: The research report assess the environmental impact and sustainability aspects of the Water Detection Sensor market.

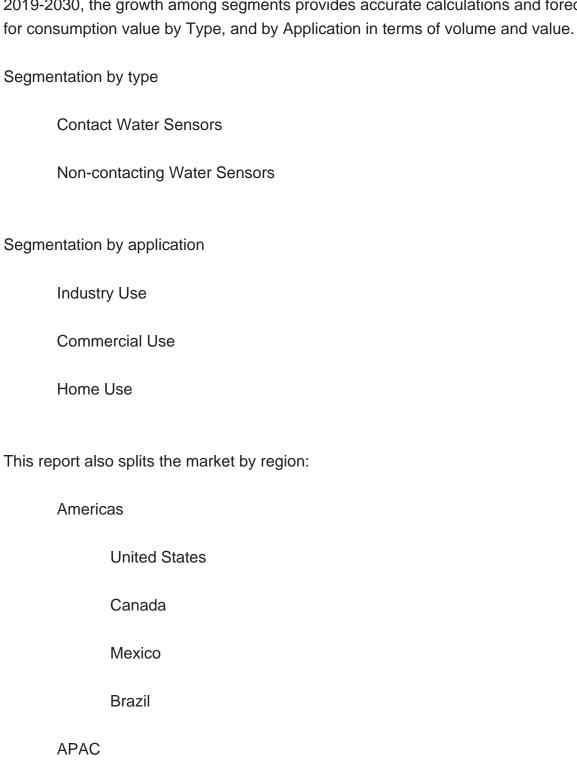
Market Forecasts and Future Outlook: Based on the analysis conducted, the research report provide market forecasts and outlook for the Water Detection Sensor industry. This includes projections of market size, growth rates, regional trends, and predictions on technological advancements and policy developments.

Recommendations and Opportunities: The report conclude with recommendations for industry stakeholders, policymakers, and investors. It highlights potential opportunities for market players to capitalize on emerging trends, overcome challenges, and contribute to the growth and development of the Water Detection Sensor market.



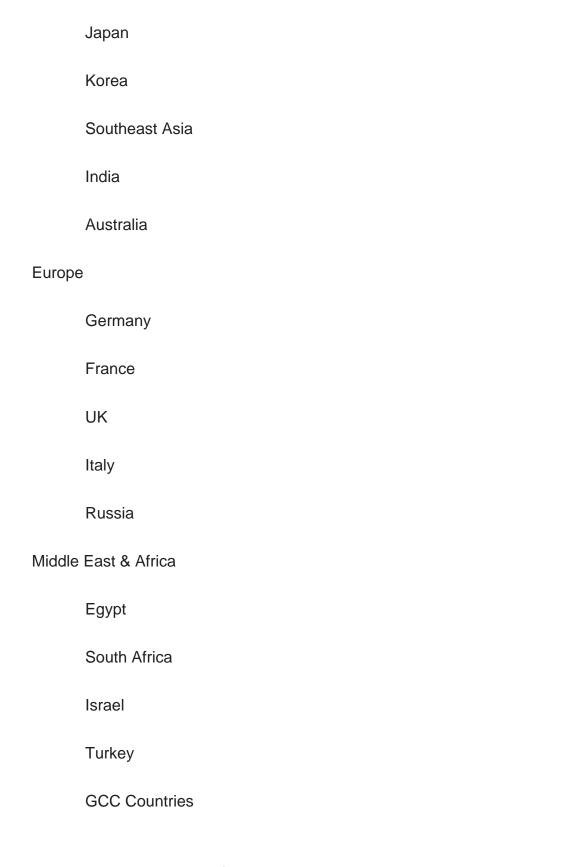
# Market Segmentation:

Water Detection Sensor market is split by Type and by Application. For the period 2019-2030, the growth among segments provides accurate calculations and forecasts



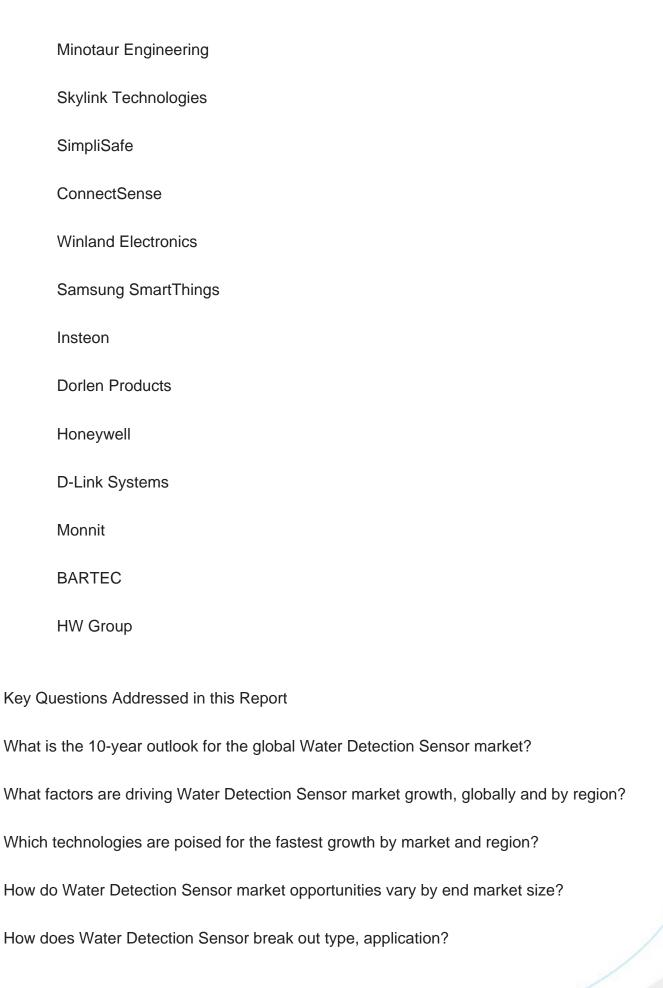
China





The below companies that are profiled have been selected based on inputs gathered from primary experts and analyzing the company's coverage, product portfolio, its market penetration.







# **Contents**

#### 1 SCOPE OF THE REPORT

- 1.1 Market Introduction
- 1.2 Years Considered
- 1.3 Research Objectives
- 1.4 Market Research Methodology
- 1.5 Research Process and Data Source
- 1.6 Economic Indicators
- 1.7 Currency Considered
- 1.8 Market Estimation Caveats

### **2 EXECUTIVE SUMMARY**

- 2.1 World Market Overview
  - 2.1.1 Global Water Detection Sensor Annual Sales 2019-2030
- 2.1.2 World Current & Future Analysis for Water Detection Sensor by Geographic Region, 2019, 2023 & 2030
- 2.1.3 World Current & Future Analysis for Water Detection Sensor by Country/Region, 2019, 2023 & 2030
- 2.2 Water Detection Sensor Segment by Type
  - 2.2.1 Contact Water Sensors
  - 2.2.2 Non-contacting Water Sensors
- 2.3 Water Detection Sensor Sales by Type
  - 2.3.1 Global Water Detection Sensor Sales Market Share by Type (2019-2024)
  - 2.3.2 Global Water Detection Sensor Revenue and Market Share by Type (2019-2024)
  - 2.3.3 Global Water Detection Sensor Sale Price by Type (2019-2024)
- 2.4 Water Detection Sensor Segment by Application
  - 2.4.1 Industry Use
  - 2.4.2 Commercial Use
  - 2.4.3 Home Use
- 2.5 Water Detection Sensor Sales by Application
  - 2.5.1 Global Water Detection Sensor Sale Market Share by Application (2019-2024)
- 2.5.2 Global Water Detection Sensor Revenue and Market Share by Application (2019-2024)
  - 2.5.3 Global Water Detection Sensor Sale Price by Application (2019-2024)

# **3 GLOBAL WATER DETECTION SENSOR BY COMPANY**



- 3.1 Global Water Detection Sensor Breakdown Data by Company
  - 3.1.1 Global Water Detection Sensor Annual Sales by Company (2019-2024)
- 3.1.2 Global Water Detection Sensor Sales Market Share by Company (2019-2024)
- 3.2 Global Water Detection Sensor Annual Revenue by Company (2019-2024)
  - 3.2.1 Global Water Detection Sensor Revenue by Company (2019-2024)
- 3.2.2 Global Water Detection Sensor Revenue Market Share by Company (2019-2024)
- 3.3 Global Water Detection Sensor Sale Price by Company
- 3.4 Key Manufacturers Water Detection Sensor Producing Area Distribution, Sales Area, Product Type
  - 3.4.1 Key Manufacturers Water Detection Sensor Product Location Distribution
  - 3.4.2 Players Water Detection Sensor Products Offered
- 3.5 Market Concentration Rate Analysis
  - 3.5.1 Competition Landscape Analysis
  - 3.5.2 Concentration Ratio (CR3, CR5 and CR10) & (2019-2024)
- 3.6 New Products and Potential Entrants
- 3.7 Mergers & Acquisitions, Expansion

# 4 WORLD HISTORIC REVIEW FOR WATER DETECTION SENSOR BY GEOGRAPHIC REGION

- 4.1 World Historic Water Detection Sensor Market Size by Geographic Region (2019-2024)
  - 4.1.1 Global Water Detection Sensor Annual Sales by Geographic Region (2019-2024)
- 4.1.2 Global Water Detection Sensor Annual Revenue by Geographic Region (2019-2024)
- 4.2 World Historic Water Detection Sensor Market Size by Country/Region (2019-2024)
  - 4.2.1 Global Water Detection Sensor Annual Sales by Country/Region (2019-2024)
- 4.2.2 Global Water Detection Sensor Annual Revenue by Country/Region (2019-2024)
- 4.3 Americas Water Detection Sensor Sales Growth
- 4.4 APAC Water Detection Sensor Sales Growth
- 4.5 Europe Water Detection Sensor Sales Growth
- 4.6 Middle East & Africa Water Detection Sensor Sales Growth

#### **5 AMERICAS**

- 5.1 Americas Water Detection Sensor Sales by Country
  - 5.1.1 Americas Water Detection Sensor Sales by Country (2019-2024)



- 5.1.2 Americas Water Detection Sensor Revenue by Country (2019-2024)
- 5.2 Americas Water Detection Sensor Sales by Type
- 5.3 Americas Water Detection Sensor Sales by Application
- 5.4 United States
- 5.5 Canada
- 5.6 Mexico
- 5.7 Brazil

#### 6 APAC

- 6.1 APAC Water Detection Sensor Sales by Region
- 6.1.1 APAC Water Detection Sensor Sales by Region (2019-2024)
- 6.1.2 APAC Water Detection Sensor Revenue by Region (2019-2024)
- 6.2 APAC Water Detection Sensor Sales by Type
- 6.3 APAC Water Detection Sensor Sales by Application
- 6.4 China
- 6.5 Japan
- 6.6 South Korea
- 6.7 Southeast Asia
- 6.8 India
- 6.9 Australia
- 6.10 China Taiwan

#### **7 EUROPE**

- 7.1 Europe Water Detection Sensor by Country
  - 7.1.1 Europe Water Detection Sensor Sales by Country (2019-2024)
  - 7.1.2 Europe Water Detection Sensor Revenue by Country (2019-2024)
- 7.2 Europe Water Detection Sensor Sales by Type
- 7.3 Europe Water Detection Sensor Sales by Application
- 7.4 Germany
- 7.5 France
- 7.6 UK
- 7.7 Italy
- 7.8 Russia

# **8 MIDDLE EAST & AFRICA**

8.1 Middle East & Africa Water Detection Sensor by Country



- 8.1.1 Middle East & Africa Water Detection Sensor Sales by Country (2019-2024)
- 8.1.2 Middle East & Africa Water Detection Sensor Revenue by Country (2019-2024)
- 8.2 Middle East & Africa Water Detection Sensor Sales by Type
- 8.3 Middle East & Africa Water Detection Sensor Sales by Application
- 8.4 Egypt
- 8.5 South Africa
- 8.6 Israel
- 8.7 Turkey
- 8.8 GCC Countries

# 9 MARKET DRIVERS, CHALLENGES AND TRENDS

- 9.1 Market Drivers & Growth Opportunities
- 9.2 Market Challenges & Risks
- 9.3 Industry Trends

#### 10 MANUFACTURING COST STRUCTURE ANALYSIS

- 10.1 Raw Material and Suppliers
- 10.2 Manufacturing Cost Structure Analysis of Water Detection Sensor
- 10.3 Manufacturing Process Analysis of Water Detection Sensor
- 10.4 Industry Chain Structure of Water Detection Sensor

# 11 MARKETING, DISTRIBUTORS AND CUSTOMER

- 11.1 Sales Channel
  - 11.1.1 Direct Channels
  - 11.1.2 Indirect Channels
- 11.2 Water Detection Sensor Distributors
- 11.3 Water Detection Sensor Customer

# 12 WORLD FORECAST REVIEW FOR WATER DETECTION SENSOR BY GEOGRAPHIC REGION

- 12.1 Global Water Detection Sensor Market Size Forecast by Region
  - 12.1.1 Global Water Detection Sensor Forecast by Region (2025-2030)
- 12.1.2 Global Water Detection Sensor Annual Revenue Forecast by Region (2025-2030)
- 12.2 Americas Forecast by Country



- 12.3 APAC Forecast by Region
- 12.4 Europe Forecast by Country
- 12.5 Middle East & Africa Forecast by Country
- 12.6 Global Water Detection Sensor Forecast by Type
- 12.7 Global Water Detection Sensor Forecast by Application

### 13 KEY PLAYERS ANALYSIS

- 13.1 Minotaur Engineering
  - 13.1.1 Minotaur Engineering Company Information
- 13.1.2 Minotaur Engineering Water Detection Sensor Product Portfolios and Specifications
- 13.1.3 Minotaur Engineering Water Detection Sensor Sales, Revenue, Price and Gross Margin (2019-2024)
  - 13.1.4 Minotaur Engineering Main Business Overview
  - 13.1.5 Minotaur Engineering Latest Developments
- 13.2 Skylink Technologies
  - 13.2.1 Skylink Technologies Company Information
- 13.2.2 Skylink Technologies Water Detection Sensor Product Portfolios and Specifications
- 13.2.3 Skylink Technologies Water Detection Sensor Sales, Revenue, Price and Gross Margin (2019-2024)
  - 13.2.4 Skylink Technologies Main Business Overview
  - 13.2.5 Skylink Technologies Latest Developments
- 13.3 SimpliSafe
  - 13.3.1 SimpliSafe Company Information
  - 13.3.2 SimpliSafe Water Detection Sensor Product Portfolios and Specifications
- 13.3.3 SimpliSafe Water Detection Sensor Sales, Revenue, Price and Gross Margin (2019-2024)
  - 13.3.4 SimpliSafe Main Business Overview
  - 13.3.5 SimpliSafe Latest Developments
- 13.4 ConnectSense
  - 13.4.1 ConnectSense Company Information
  - 13.4.2 ConnectSense Water Detection Sensor Product Portfolios and Specifications
- 13.4.3 ConnectSense Water Detection Sensor Sales, Revenue, Price and Gross
- Margin (2019-2024)
  - 13.4.4 ConnectSense Main Business Overview
  - 13.4.5 ConnectSense Latest Developments
- 13.5 Winland Electronics



- 13.5.1 Winland Electronics Company Information
- 13.5.2 Winland Electronics Water Detection Sensor Product Portfolios and Specifications
- 13.5.3 Winland Electronics Water Detection Sensor Sales, Revenue, Price and Gross Margin (2019-2024)
  - 13.5.4 Winland Electronics Main Business Overview
  - 13.5.5 Winland Electronics Latest Developments
- 13.6 Samsung SmartThings
  - 13.6.1 Samsung SmartThings Company Information
- 13.6.2 Samsung SmartThings Water Detection Sensor Product Portfolios and Specifications
- 13.6.3 Samsung SmartThings Water Detection Sensor Sales, Revenue, Price and Gross Margin (2019-2024)
  - 13.6.4 Samsung SmartThings Main Business Overview
  - 13.6.5 Samsung SmartThings Latest Developments
- 13.7 Insteon
  - 13.7.1 Insteon Company Information
  - 13.7.2 Insteon Water Detection Sensor Product Portfolios and Specifications
- 13.7.3 Insteon Water Detection Sensor Sales, Revenue, Price and Gross Margin (2019-2024)
  - 13.7.4 Insteon Main Business Overview
  - 13.7.5 Insteon Latest Developments
- 13.8 Dorlen Products
  - 13.8.1 Dorlen Products Company Information
  - 13.8.2 Dorlen Products Water Detection Sensor Product Portfolios and Specifications
- 13.8.3 Dorlen Products Water Detection Sensor Sales, Revenue, Price and Gross Margin (2019-2024)
  - 13.8.4 Dorlen Products Main Business Overview
  - 13.8.5 Dorlen Products Latest Developments
- 13.9 Honeywell
  - 13.9.1 Honeywell Company Information
  - 13.9.2 Honeywell Water Detection Sensor Product Portfolios and Specifications
- 13.9.3 Honeywell Water Detection Sensor Sales, Revenue, Price and Gross Margin (2019-2024)
  - 13.9.4 Honeywell Main Business Overview
  - 13.9.5 Honeywell Latest Developments
- 13.10 D-Link Systems
  - 13.10.1 D-Link Systems Company Information
- 13.10.2 D-Link Systems Water Detection Sensor Product Portfolios and Specifications



- 13.10.3 D-Link Systems Water Detection Sensor Sales, Revenue, Price and Gross Margin (2019-2024)
  - 13.10.4 D-Link Systems Main Business Overview
  - 13.10.5 D-Link Systems Latest Developments
- 13.11 Monnit
  - 13.11.1 Monnit Company Information
  - 13.11.2 Monnit Water Detection Sensor Product Portfolios and Specifications
- 13.11.3 Monnit Water Detection Sensor Sales, Revenue, Price and Gross Margin (2019-2024)
  - 13.11.4 Monnit Main Business Overview
  - 13.11.5 Monnit Latest Developments
- **13.12 BARTEC** 
  - 13.12.1 BARTEC Company Information
- 13.12.2 BARTEC Water Detection Sensor Product Portfolios and Specifications
- 13.12.3 BARTEC Water Detection Sensor Sales, Revenue, Price and Gross Margin (2019-2024)
  - 13.12.4 BARTEC Main Business Overview
  - 13.12.5 BARTEC Latest Developments
- 13.13 HW Group
  - 13.13.1 HW Group Company Information
  - 13.13.2 HW Group Water Detection Sensor Product Portfolios and Specifications
- 13.13.3 HW Group Water Detection Sensor Sales, Revenue, Price and Gross Margin (2019-2024)
  - 13.13.4 HW Group Main Business Overview
  - 13.13.5 HW Group Latest Developments

## 14 RESEARCH FINDINGS AND CONCLUSION



# **List Of Tables**

### LIST OF TABLES

- Table 1. Water Detection Sensor Annual Sales CAGR by Geographic Region (2019, 2023 & 2030) & (\$ millions)
- Table 2. Water Detection Sensor Annual Sales CAGR by Country/Region (2019, 2023 & 2030) & (\$ millions)
- Table 3. Major Players of Contact Water Sensors
- Table 4. Major Players of Non-contacting Water Sensors
- Table 5. Global Water Detection Sensor Sales by Type (2019-2024) & (K Units)
- Table 6. Global Water Detection Sensor Sales Market Share by Type (2019-2024)
- Table 7. Global Water Detection Sensor Revenue by Type (2019-2024) & (\$ million)
- Table 8. Global Water Detection Sensor Revenue Market Share by Type (2019-2024)
- Table 9. Global Water Detection Sensor Sale Price by Type (2019-2024) & (US\$/Unit)
- Table 10. Global Water Detection Sensor Sales by Application (2019-2024) & (K Units)
- Table 11. Global Water Detection Sensor Sales Market Share by Application (2019-2024)
- Table 12. Global Water Detection Sensor Revenue by Application (2019-2024)
- Table 13. Global Water Detection Sensor Revenue Market Share by Application (2019-2024)
- Table 14. Global Water Detection Sensor Sale Price by Application (2019-2024) & (US\$/Unit)
- Table 15. Global Water Detection Sensor Sales by Company (2019-2024) & (K Units)
- Table 16. Global Water Detection Sensor Sales Market Share by Company (2019-2024)
- Table 17. Global Water Detection Sensor Revenue by Company (2019-2024) (\$ Millions)
- Table 18. Global Water Detection Sensor Revenue Market Share by Company (2019-2024)
- Table 19. Global Water Detection Sensor Sale Price by Company (2019-2024) & (US\$/Unit)
- Table 20. Key Manufacturers Water Detection Sensor Producing Area Distribution and Sales Area
- Table 21. Players Water Detection Sensor Products Offered
- Table 22. Water Detection Sensor Concentration Ratio (CR3, CR5 and CR10) & (2019-2024)
- Table 23. New Products and Potential Entrants
- Table 24. Mergers & Acquisitions, Expansion
- Table 25. Global Water Detection Sensor Sales by Geographic Region (2019-2024) &



(K Units)

- Table 26. Global Water Detection Sensor Sales Market Share Geographic Region (2019-2024)
- Table 27. Global Water Detection Sensor Revenue by Geographic Region (2019-2024) & (\$ millions)
- Table 28. Global Water Detection Sensor Revenue Market Share by Geographic Region (2019-2024)
- Table 29. Global Water Detection Sensor Sales by Country/Region (2019-2024) & (K Units)
- Table 30. Global Water Detection Sensor Sales Market Share by Country/Region (2019-2024)
- Table 31. Global Water Detection Sensor Revenue by Country/Region (2019-2024) & (\$ millions)
- Table 32. Global Water Detection Sensor Revenue Market Share by Country/Region (2019-2024)
- Table 33. Americas Water Detection Sensor Sales by Country (2019-2024) & (K Units)
- Table 34. Americas Water Detection Sensor Sales Market Share by Country (2019-2024)
- Table 35. Americas Water Detection Sensor Revenue by Country (2019-2024) & (\$ Millions)
- Table 36. Americas Water Detection Sensor Revenue Market Share by Country (2019-2024)
- Table 37. Americas Water Detection Sensor Sales by Type (2019-2024) & (K Units)
- Table 38. Americas Water Detection Sensor Sales by Application (2019-2024) & (K Units)
- Table 39. APAC Water Detection Sensor Sales by Region (2019-2024) & (K Units)
- Table 40. APAC Water Detection Sensor Sales Market Share by Region (2019-2024)
- Table 41. APAC Water Detection Sensor Revenue by Region (2019-2024) & (\$ Millions)
- Table 42. APAC Water Detection Sensor Revenue Market Share by Region (2019-2024)
- Table 43. APAC Water Detection Sensor Sales by Type (2019-2024) & (K Units)
- Table 44. APAC Water Detection Sensor Sales by Application (2019-2024) & (K Units)
- Table 45. Europe Water Detection Sensor Sales by Country (2019-2024) & (K Units)
- Table 46. Europe Water Detection Sensor Sales Market Share by Country (2019-2024)
- Table 47. Europe Water Detection Sensor Revenue by Country (2019-2024) & (\$ Millions)
- Table 48. Europe Water Detection Sensor Revenue Market Share by Country (2019-2024)
- Table 49. Europe Water Detection Sensor Sales by Type (2019-2024) & (K Units)



- Table 50. Europe Water Detection Sensor Sales by Application (2019-2024) & (K Units)
- Table 51. Middle East & Africa Water Detection Sensor Sales by Country (2019-2024) & (K Units)
- Table 52. Middle East & Africa Water Detection Sensor Sales Market Share by Country (2019-2024)
- Table 53. Middle East & Africa Water Detection Sensor Revenue by Country (2019-2024) & (\$ Millions)
- Table 54. Middle East & Africa Water Detection Sensor Revenue Market Share by Country (2019-2024)
- Table 55. Middle East & Africa Water Detection Sensor Sales by Type (2019-2024) & (K Units)
- Table 56. Middle East & Africa Water Detection Sensor Sales by Application (2019-2024) & (K Units)
- Table 57. Key Market Drivers & Growth Opportunities of Water Detection Sensor
- Table 58. Key Market Challenges & Risks of Water Detection Sensor
- Table 59. Key Industry Trends of Water Detection Sensor
- Table 60. Water Detection Sensor Raw Material
- Table 61. Key Suppliers of Raw Materials
- Table 62. Water Detection Sensor Distributors List
- Table 63. Water Detection Sensor Customer List
- Table 64. Global Water Detection Sensor Sales Forecast by Region (2025-2030) & (K Units)
- Table 65. Global Water Detection Sensor Revenue Forecast by Region (2025-2030) & (\$ millions)
- Table 66. Americas Water Detection Sensor Sales Forecast by Country (2025-2030) & (K Units)
- Table 67. Americas Water Detection Sensor Revenue Forecast by Country (2025-2030) & (\$ millions)
- Table 68. APAC Water Detection Sensor Sales Forecast by Region (2025-2030) & (K Units)
- Table 69. APAC Water Detection Sensor Revenue Forecast by Region (2025-2030) & (\$ millions)
- Table 70. Europe Water Detection Sensor Sales Forecast by Country (2025-2030) & (K Units)
- Table 71. Europe Water Detection Sensor Revenue Forecast by Country (2025-2030) & (\$ millions)
- Table 72. Middle East & Africa Water Detection Sensor Sales Forecast by Country (2025-2030) & (K Units)
- Table 73. Middle East & Africa Water Detection Sensor Revenue Forecast by Country



(2025-2030) & (\$ millions)

Table 74. Global Water Detection Sensor Sales Forecast by Type (2025-2030) & (K Units)

Table 75. Global Water Detection Sensor Revenue Forecast by Type (2025-2030) & (\$ Millions)

Table 76. Global Water Detection Sensor Sales Forecast by Application (2025-2030) & (K Units)

Table 77. Global Water Detection Sensor Revenue Forecast by Application (2025-2030) & (\$ Millions)

Table 78. Minotaur Engineering Basic Information, Water Detection Sensor Manufacturing Base, Sales Area and Its Competitors

Table 79. Minotaur Engineering Water Detection Sensor Product Portfolios and Specifications

Table 80. Minotaur Engineering Water Detection Sensor Sales (K Units), Revenue (\$ Million), Price (US\$/Unit) and Gross Margin (2019-2024)

Table 81. Minotaur Engineering Main Business

Table 82. Minotaur Engineering Latest Developments

Table 83. Skylink Technologies Basic Information, Water Detection Sensor

Manufacturing Base, Sales Area and Its Competitors

Table 84. Skylink Technologies Water Detection Sensor Product Portfolios and Specifications

Table 85. Skylink Technologies Water Detection Sensor Sales (K Units), Revenue (\$ Million), Price (US\$/Unit) and Gross Margin (2019-2024)

Table 86. Skylink Technologies Main Business

Table 87. Skylink Technologies Latest Developments

Table 88. SimpliSafe Basic Information, Water Detection Sensor Manufacturing Base, Sales Area and Its Competitors

Table 89. SimpliSafe Water Detection Sensor Product Portfolios and Specifications

Table 90. SimpliSafe Water Detection Sensor Sales (K Units), Revenue (\$ Million),

Price (US\$/Unit) and Gross Margin (2019-2024)

Table 91. SimpliSafe Main Business

Table 92. SimpliSafe Latest Developments

Table 93. ConnectSense Basic Information, Water Detection Sensor Manufacturing

Base, Sales Area and Its Competitors

Table 94. ConnectSense Water Detection Sensor Product Portfolios and Specifications

Table 95. ConnectSense Water Detection Sensor Sales (K Units), Revenue (\$ Million),

Price (US\$/Unit) and Gross Margin (2019-2024)

Table 96. ConnectSense Main Business

Table 97. ConnectSense Latest Developments



Table 98. Winland Electronics Basic Information, Water Detection Sensor

Manufacturing Base, Sales Area and Its Competitors

Table 99. Winland Electronics Water Detection Sensor Product Portfolios and Specifications

Table 100. Winland Electronics Water Detection Sensor Sales (K Units), Revenue (\$

Million), Price (US\$/Unit) and Gross Margin (2019-2024)

Table 101. Winland Electronics Main Business

Table 102. Winland Electronics Latest Developments

Table 103. Samsung SmartThings Basic Information, Water Detection Sensor

Manufacturing Base, Sales Area and Its Competitors

Table 104. Samsung SmartThings Water Detection Sensor Product Portfolios and Specifications

Table 105. Samsung SmartThings Water Detection Sensor Sales (K Units), Revenue (\$

Million), Price (US\$/Unit) and Gross Margin (2019-2024)

Table 106. Samsung SmartThings Main Business

Table 107. Samsung SmartThings Latest Developments

Table 108. Insteon Basic Information, Water Detection Sensor Manufacturing Base,

Sales Area and Its Competitors

Table 109. Insteon Water Detection Sensor Product Portfolios and Specifications

Table 110. Insteon Water Detection Sensor Sales (K Units), Revenue (\$ Million), Price

(US\$/Unit) and Gross Margin (2019-2024)

Table 111. Insteon Main Business

Table 112. Insteon Latest Developments

Table 113. Dorlen Products Basic Information, Water Detection Sensor Manufacturing

Base, Sales Area and Its Competitors

Table 114. Dorlen Products Water Detection Sensor Product Portfolios and

**Specifications** 

Table 115. Dorlen Products Water Detection Sensor Sales (K Units), Revenue (\$

Million), Price (US\$/Unit) and Gross Margin (2019-2024)

Table 116. Dorlen Products Main Business

Table 117. Dorlen Products Latest Developments

Table 118. Honeywell Basic Information, Water Detection Sensor Manufacturing Base,

Sales Area and Its Competitors

Table 119. Honeywell Water Detection Sensor Product Portfolios and Specifications

Table 120. Honeywell Water Detection Sensor Sales (K Units), Revenue (\$ Million),

Price (US\$/Unit) and Gross Margin (2019-2024)

Table 121. Honeywell Main Business

Table 122. Honeywell Latest Developments

Table 123. D-Link Systems Basic Information, Water Detection Sensor Manufacturing



Base, Sales Area and Its Competitors

Table 124. D-Link Systems Water Detection Sensor Product Portfolios and Specifications

Table 125. D-Link Systems Water Detection Sensor Sales (K Units), Revenue (\$ Million), Price (US\$/Unit) and Gross Margin (2019-2024)

Table 126. D-Link Systems Main Business

Table 127. D-Link Systems Latest Developments

Table 128. Monnit Basic Information, Water Detection Sensor Manufacturing Base,

Sales Area and Its Competitors

Table 129. Monnit Water Detection Sensor Product Portfolios and Specifications

Table 130. Monnit Water Detection Sensor Sales (K Units), Revenue (\$ Million), Price (US\$/Unit) and Gross Margin (2019-2024)

Table 131. Monnit Main Business

Table 132. Monnit Latest Developments

Table 133. BARTEC Basic Information, Water Detection Sensor Manufacturing Base,

Sales Area and Its Competitors

Table 134. BARTEC Water Detection Sensor Product Portfolios and Specifications

Table 135. BARTEC Water Detection Sensor Sales (K Units), Revenue (\$ Million), Price

(US\$/Unit) and Gross Margin (2019-2024)

Table 136. BARTEC Main Business

Table 137. BARTEC Latest Developments

Table 138. HW Group Basic Information, Water Detection Sensor Manufacturing Base,

Sales Area and Its Competitors

Table 139. HW Group Water Detection Sensor Product Portfolios and Specifications

Table 140. HW Group Water Detection Sensor Sales (K Units), Revenue (\$ Million),

Price (US\$/Unit) and Gross Margin (2019-2024)

Table 141. HW Group Main Business

Table 142. HW Group Latest Developments



# **List Of Figures**

## LIST OF FIGURES

- Figure 1. Picture of Water Detection Sensor
- Figure 2. Water Detection Sensor Report Years Considered
- Figure 3. Research Objectives
- Figure 4. Research Methodology
- Figure 5. Research Process and Data Source
- Figure 6. Global Water Detection Sensor Sales Growth Rate 2019-2030 (K Units)
- Figure 7. Global Water Detection Sensor Revenue Growth Rate 2019-2030 (\$ Millions)
- Figure 8. Water Detection Sensor Sales by Region (2019, 2023 & 2030) & (\$ Millions)
- Figure 9. Product Picture of Contact Water Sensors
- Figure 10. Product Picture of Non-contacting Water Sensors
- Figure 11. Global Water Detection Sensor Sales Market Share by Type in 2023
- Figure 12. Global Water Detection Sensor Revenue Market Share by Type (2019-2024)
- Figure 13. Water Detection Sensor Consumed in Industry Use
- Figure 14. Global Water Detection Sensor Market: Industry Use (2019-2024) & (K Units)
- Figure 15. Water Detection Sensor Consumed in Commercial Use
- Figure 16. Global Water Detection Sensor Market: Commercial Use (2019-2024) & (K Units)
- Figure 17. Water Detection Sensor Consumed in Home Use
- Figure 18. Global Water Detection Sensor Market: Home Use (2019-2024) & (K Units)
- Figure 19. Global Water Detection Sensor Sales Market Share by Application (2023)
- Figure 20. Global Water Detection Sensor Revenue Market Share by Application in 2023
- Figure 21. Water Detection Sensor Sales Market by Company in 2023 (K Units)
- Figure 22. Global Water Detection Sensor Sales Market Share by Company in 2023
- Figure 23. Water Detection Sensor Revenue Market by Company in 2023 (\$ Million)
- Figure 24. Global Water Detection Sensor Revenue Market Share by Company in 2023
- Figure 25. Global Water Detection Sensor Sales Market Share by Geographic Region (2019-2024)
- Figure 26. Global Water Detection Sensor Revenue Market Share by Geographic Region in 2023
- Figure 27. Americas Water Detection Sensor Sales 2019-2024 (K Units)
- Figure 28. Americas Water Detection Sensor Revenue 2019-2024 (\$ Millions)
- Figure 29. APAC Water Detection Sensor Sales 2019-2024 (K Units)
- Figure 30. APAC Water Detection Sensor Revenue 2019-2024 (\$ Millions)
- Figure 31. Europe Water Detection Sensor Sales 2019-2024 (K Units)



- Figure 32. Europe Water Detection Sensor Revenue 2019-2024 (\$ Millions)
- Figure 33. Middle East & Africa Water Detection Sensor Sales 2019-2024 (K Units)
- Figure 34. Middle East & Africa Water Detection Sensor Revenue 2019-2024 (\$ Millions)
- Figure 35. Americas Water Detection Sensor Sales Market Share by Country in 2023
- Figure 36. Americas Water Detection Sensor Revenue Market Share by Country in 2023
- Figure 37. Americas Water Detection Sensor Sales Market Share by Type (2019-2024)
- Figure 38. Americas Water Detection Sensor Sales Market Share by Application (2019-2024)
- Figure 39. United States Water Detection Sensor Revenue Growth 2019-2024 (\$ Millions)
- Figure 40. Canada Water Detection Sensor Revenue Growth 2019-2024 (\$ Millions)
- Figure 41. Mexico Water Detection Sensor Revenue Growth 2019-2024 (\$ Millions)
- Figure 42. Brazil Water Detection Sensor Revenue Growth 2019-2024 (\$ Millions)
- Figure 43. APAC Water Detection Sensor Sales Market Share by Region in 2023
- Figure 44. APAC Water Detection Sensor Revenue Market Share by Regions in 2023
- Figure 45. APAC Water Detection Sensor Sales Market Share by Type (2019-2024)
- Figure 46. APAC Water Detection Sensor Sales Market Share by Application (2019-2024)
- Figure 47. China Water Detection Sensor Revenue Growth 2019-2024 (\$ Millions)
- Figure 48. Japan Water Detection Sensor Revenue Growth 2019-2024 (\$ Millions)
- Figure 49. South Korea Water Detection Sensor Revenue Growth 2019-2024 (\$ Millions)
- Figure 50. Southeast Asia Water Detection Sensor Revenue Growth 2019-2024 (\$ Millions)
- Figure 51. India Water Detection Sensor Revenue Growth 2019-2024 (\$ Millions)
- Figure 52. Australia Water Detection Sensor Revenue Growth 2019-2024 (\$ Millions)
- Figure 53. China Taiwan Water Detection Sensor Revenue Growth 2019-2024 (\$ Millions)
- Figure 54. Europe Water Detection Sensor Sales Market Share by Country in 2023
- Figure 55. Europe Water Detection Sensor Revenue Market Share by Country in 2023
- Figure 56. Europe Water Detection Sensor Sales Market Share by Type (2019-2024)
- Figure 57. Europe Water Detection Sensor Sales Market Share by Application (2019-2024)
- Figure 58. Germany Water Detection Sensor Revenue Growth 2019-2024 (\$ Millions)
- Figure 59. France Water Detection Sensor Revenue Growth 2019-2024 (\$ Millions)
- Figure 60. UK Water Detection Sensor Revenue Growth 2019-2024 (\$ Millions)
- Figure 61. Italy Water Detection Sensor Revenue Growth 2019-2024 (\$ Millions)



- Figure 62. Russia Water Detection Sensor Revenue Growth 2019-2024 (\$ Millions)
- Figure 63. Middle East & Africa Water Detection Sensor Sales Market Share by Country in 2023
- Figure 64. Middle East & Africa Water Detection Sensor Revenue Market Share by Country in 2023
- Figure 65. Middle East & Africa Water Detection Sensor Sales Market Share by Type (2019-2024)
- Figure 66. Middle East & Africa Water Detection Sensor Sales Market Share by Application (2019-2024)
- Figure 67. Egypt Water Detection Sensor Revenue Growth 2019-2024 (\$ Millions)
- Figure 68. South Africa Water Detection Sensor Revenue Growth 2019-2024 (\$ Millions)
- Figure 69. Israel Water Detection Sensor Revenue Growth 2019-2024 (\$ Millions)
- Figure 70. Turkey Water Detection Sensor Revenue Growth 2019-2024 (\$ Millions)
- Figure 71. GCC Country Water Detection Sensor Revenue Growth 2019-2024 (\$ Millions)
- Figure 72. Manufacturing Cost Structure Analysis of Water Detection Sensor in 2023
- Figure 73. Manufacturing Process Analysis of Water Detection Sensor
- Figure 74. Industry Chain Structure of Water Detection Sensor
- Figure 75. Channels of Distribution
- Figure 76. Global Water Detection Sensor Sales Market Forecast by Region (2025-2030)
- Figure 77. Global Water Detection Sensor Revenue Market Share Forecast by Region (2025-2030)
- Figure 78. Global Water Detection Sensor Sales Market Share Forecast by Type (2025-2030)
- Figure 79. Global Water Detection Sensor Revenue Market Share Forecast by Type (2025-2030)
- Figure 80. Global Water Detection Sensor Sales Market Share Forecast by Application (2025-2030)
- Figure 81. Global Water Detection Sensor Revenue Market Share Forecast by Application (2025-2030)



# I would like to order

Product name: Global Water Detection Sensor Market Growth 2024-2030 Product link: <a href="https://marketpublishers.com/r/GC3E6CE578DEEN.html">https://marketpublishers.com/r/GC3E6CE578DEEN.html</a>

Price: US\$ 3,660.00 (Single User License / Electronic Delivery)

If you want to order Corporate License or Hard Copy, please, contact our Customer

Service:

info@marketpublishers.com

# **Payment**

To pay by Credit Card (Visa, MasterCard, American Express, PayPal), please, click button on product page <a href="https://marketpublishers.com/r/GC3E6CE578DEEN.html">https://marketpublishers.com/r/GC3E6CE578DEEN.html</a>

To pay by Wire Transfer, please, fill in your contact details in the form below:

riist name.	
Last name:	
Email:	
Company:	
Address:	
City:	
Zip code:	
Country:	
Tel:	
Fax:	
Your message:	
	**All fields are required
	Custumer signature

Please, note that by ordering from marketpublishers.com you are agreeing to our Terms & Conditions at <a href="https://marketpublishers.com/docs/terms.html">https://marketpublishers.com/docs/terms.html</a>

To place an order via fax simply print this form, fill in the information below and fax the completed form to +44 20 7900 3970