

Global Wall Switch Socket Market Growth 2024-2030

https://marketpublishers.com/r/GD111E38D20CEN.html

Date: June 2024

Pages: 119

Price: US\$ 3,660.00 (Single User License)

ID: GD111E38D20CEN

Abstracts

The report requires updating with new data and is sent in 48 hours after order is placed.

According to our LPI (LP Information) latest study, the global Wall Switch Socket market size was valued at US\$ 3833.1 million in 2023. With growing demand in downstream market, the Wall Switch Socket is forecast to a readjusted size of US\$ 5423.5 million by 2030 with a CAGR of 5.1% during review period.

The research report highlights the growth potential of the global Wall Switch Socket market. Wall Switch Socket are expected to show stable growth in the future market. However, product differentiation, reducing costs, and supply chain optimization remain crucial for the widespread adoption of Wall Switch Socket. Market players need to invest in research and development, forge strategic partnerships, and align their offerings with evolving consumer preferences to capitalize on the immense opportunities presented by the Wall Switch Socket market.

Wall switch socket refers to the electrical switch installed on the wall, used to connect and disconnect the circuit, and control the switch of the lighting lamp.

Key Features:

The report on Wall Switch Socket market reflects various aspects and provide valuable insights into the industry.

Market Size and Growth: The research report provide an overview of the current size and growth of the Wall Switch Socket market. It may include historical data, market segmentation by Type (e.g., Mechanical Socket, Smart Socket), and regional breakdowns.



Market Drivers and Challenges: The report can identify and analyse the factors driving the growth of the Wall Switch Socket market, such as government regulations, environmental concerns, technological advancements, and changing consumer preferences. It can also highlight the challenges faced by the industry, including infrastructure limitations, range anxiety, and high upfront costs.

Competitive Landscape: The research report provides analysis of the competitive landscape within the Wall Switch Socket market. It includes profiles of key players, their market share, strategies, and product offerings. The report can also highlight emerging players and their potential impact on the market.

Technological Developments: The research report can delve into the latest technological developments in the Wall Switch Socket industry. This include advancements in Wall Switch Socket technology, Wall Switch Socket new entrants, Wall Switch Socket new investment, and other innovations that are shaping the future of Wall Switch Socket.

Downstream Procumbent Preference: The report can shed light on customer procumbent behaviour and adoption trends in the Wall Switch Socket market. It includes factors influencing customer ' purchasing decisions, preferences for Wall Switch Socket product.

Government Policies and Incentives: The research report analyse the impact of government policies and incentives on the Wall Switch Socket market. This may include an assessment of regulatory frameworks, subsidies, tax incentives, and other measures aimed at promoting Wall Switch Socket market. The report also evaluates the effectiveness of these policies in driving market growth.

Environmental Impact and Sustainability: The research report assess the environmental impact and sustainability aspects of the Wall Switch Socket market.

Market Forecasts and Future Outlook: Based on the analysis conducted, the research report provide market forecasts and outlook for the Wall Switch Socket industry. This includes projections of market size, growth rates, regional trends, and predictions on technological advancements and policy developments.

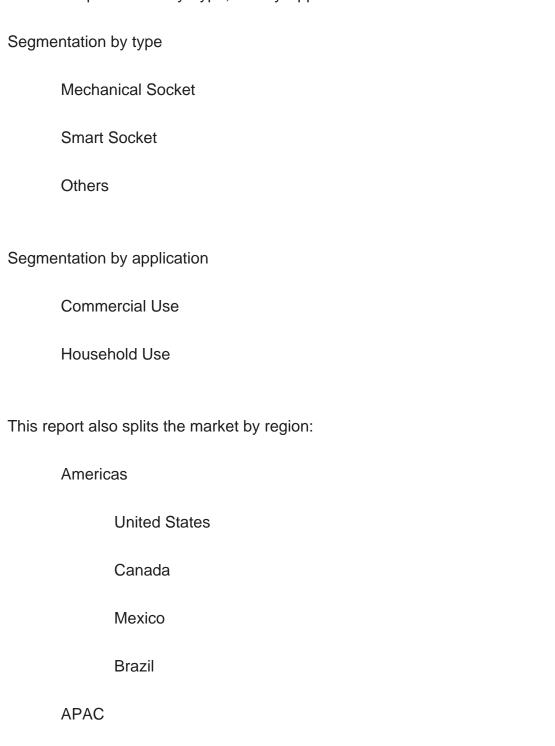
Recommendations and Opportunities: The report conclude with recommendations for industry stakeholders, policymakers, and investors. It highlights potential opportunities for market players to capitalize on emerging trends, overcome challenges, and



contribute to the growth and development of the Wall Switch Socket market.

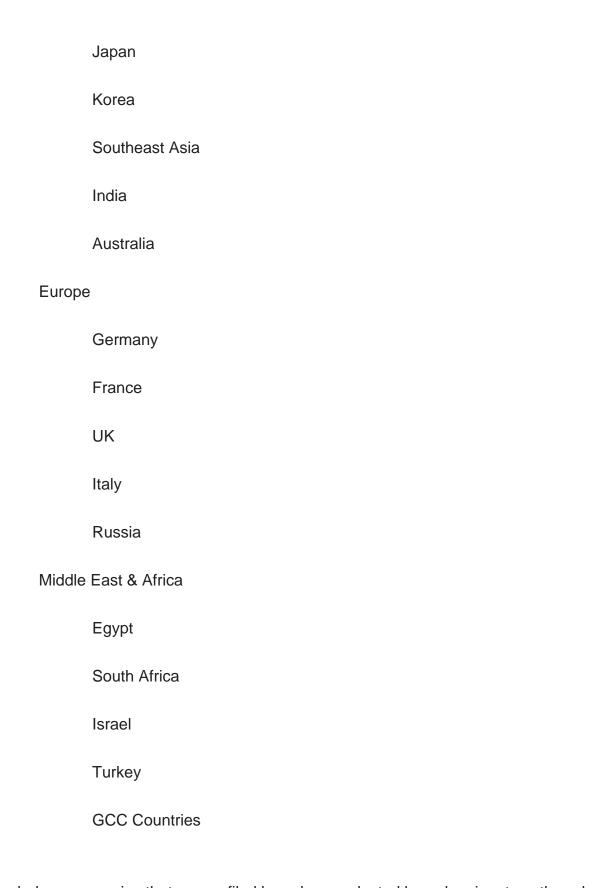
Market Segmentation:

Wall Switch Socket market is split by Type and by Application. For the period 2019-2030, the growth among segments provides accurate calculations and forecasts for consumption value by Type, and by Application in terms of volume and value.



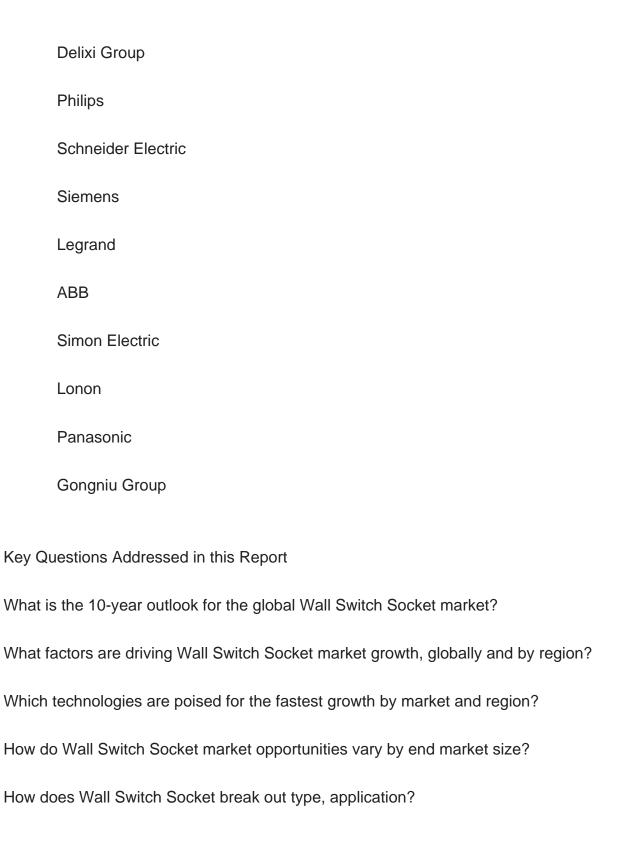
China





The below companies that are profiled have been selected based on inputs gathered from primary experts and analyzing the company's coverage, product portfolio, its market penetration.







Contents

1 SCOPE OF THE REPORT

- 1.1 Market Introduction
- 1.2 Years Considered
- 1.3 Research Objectives
- 1.4 Market Research Methodology
- 1.5 Research Process and Data Source
- 1.6 Economic Indicators
- 1.7 Currency Considered
- 1.8 Market Estimation Caveats

2 EXECUTIVE SUMMARY

- 2.1 World Market Overview
 - 2.1.1 Global Wall Switch Socket Annual Sales 2019-2030
- 2.1.2 World Current & Future Analysis for Wall Switch Socket by Geographic Region, 2019, 2023 & 2030
- 2.1.3 World Current & Future Analysis for Wall Switch Socket by Country/Region, 2019, 2023 & 2030
- 2.2 Wall Switch Socket Segment by Type
 - 2.2.1 Mechanical Socket
 - 2.2.2 Smart Socket
 - 2.2.3 Others
- 2.3 Wall Switch Socket Sales by Type
 - 2.3.1 Global Wall Switch Socket Sales Market Share by Type (2019-2024)
 - 2.3.2 Global Wall Switch Socket Revenue and Market Share by Type (2019-2024)
 - 2.3.3 Global Wall Switch Socket Sale Price by Type (2019-2024)
- 2.4 Wall Switch Socket Segment by Application
 - 2.4.1 Commercial Use
 - 2.4.2 Household Use
- 2.5 Wall Switch Socket Sales by Application
 - 2.5.1 Global Wall Switch Socket Sale Market Share by Application (2019-2024)
- 2.5.2 Global Wall Switch Socket Revenue and Market Share by Application (2019-2024)
 - 2.5.3 Global Wall Switch Socket Sale Price by Application (2019-2024)

3 GLOBAL WALL SWITCH SOCKET BY COMPANY



- 3.1 Global Wall Switch Socket Breakdown Data by Company
 - 3.1.1 Global Wall Switch Socket Annual Sales by Company (2019-2024)
- 3.1.2 Global Wall Switch Socket Sales Market Share by Company (2019-2024)
- 3.2 Global Wall Switch Socket Annual Revenue by Company (2019-2024)
 - 3.2.1 Global Wall Switch Socket Revenue by Company (2019-2024)
- 3.2.2 Global Wall Switch Socket Revenue Market Share by Company (2019-2024)
- 3.3 Global Wall Switch Socket Sale Price by Company
- 3.4 Key Manufacturers Wall Switch Socket Producing Area Distribution, Sales Area, Product Type
 - 3.4.1 Key Manufacturers Wall Switch Socket Product Location Distribution
 - 3.4.2 Players Wall Switch Socket Products Offered
- 3.5 Market Concentration Rate Analysis
 - 3.5.1 Competition Landscape Analysis
 - 3.5.2 Concentration Ratio (CR3, CR5 and CR10) & (2019-2024)
- 3.6 New Products and Potential Entrants
- 3.7 Mergers & Acquisitions, Expansion

4 WORLD HISTORIC REVIEW FOR WALL SWITCH SOCKET BY GEOGRAPHIC REGION

- 4.1 World Historic Wall Switch Socket Market Size by Geographic Region (2019-2024)
- 4.1.1 Global Wall Switch Socket Annual Sales by Geographic Region (2019-2024)
- 4.1.2 Global Wall Switch Socket Annual Revenue by Geographic Region (2019-2024)
- 4.2 World Historic Wall Switch Socket Market Size by Country/Region (2019-2024)
 - 4.2.1 Global Wall Switch Socket Annual Sales by Country/Region (2019-2024)
 - 4.2.2 Global Wall Switch Socket Annual Revenue by Country/Region (2019-2024)
- 4.3 Americas Wall Switch Socket Sales Growth
- 4.4 APAC Wall Switch Socket Sales Growth
- 4.5 Europe Wall Switch Socket Sales Growth
- 4.6 Middle East & Africa Wall Switch Socket Sales Growth

5 AMERICAS

- 5.1 Americas Wall Switch Socket Sales by Country
 - 5.1.1 Americas Wall Switch Socket Sales by Country (2019-2024)
 - 5.1.2 Americas Wall Switch Socket Revenue by Country (2019-2024)
- 5.2 Americas Wall Switch Socket Sales by Type
- 5.3 Americas Wall Switch Socket Sales by Application



- 5.4 United States
- 5.5 Canada
- 5.6 Mexico
- 5.7 Brazil

6 APAC

- 6.1 APAC Wall Switch Socket Sales by Region
 - 6.1.1 APAC Wall Switch Socket Sales by Region (2019-2024)
 - 6.1.2 APAC Wall Switch Socket Revenue by Region (2019-2024)
- 6.2 APAC Wall Switch Socket Sales by Type
- 6.3 APAC Wall Switch Socket Sales by Application
- 6.4 China
- 6.5 Japan
- 6.6 South Korea
- 6.7 Southeast Asia
- 6.8 India
- 6.9 Australia
- 6.10 China Taiwan

7 EUROPE

- 7.1 Europe Wall Switch Socket by Country
- 7.1.1 Europe Wall Switch Socket Sales by Country (2019-2024)
- 7.1.2 Europe Wall Switch Socket Revenue by Country (2019-2024)
- 7.2 Europe Wall Switch Socket Sales by Type
- 7.3 Europe Wall Switch Socket Sales by Application
- 7.4 Germany
- 7.5 France
- 7.6 UK
- 7.7 Italy
- 7.8 Russia

8 MIDDLE EAST & AFRICA

- 8.1 Middle East & Africa Wall Switch Socket by Country
 - 8.1.1 Middle East & Africa Wall Switch Socket Sales by Country (2019-2024)
- 8.1.2 Middle East & Africa Wall Switch Socket Revenue by Country (2019-2024)
- 8.2 Middle East & Africa Wall Switch Socket Sales by Type



- 8.3 Middle East & Africa Wall Switch Socket Sales by Application
- 8.4 Egypt
- 8.5 South Africa
- 8.6 Israel
- 8.7 Turkey
- 8.8 GCC Countries

9 MARKET DRIVERS, CHALLENGES AND TRENDS

- 9.1 Market Drivers & Growth Opportunities
- 9.2 Market Challenges & Risks
- 9.3 Industry Trends

10 MANUFACTURING COST STRUCTURE ANALYSIS

- 10.1 Raw Material and Suppliers
- 10.2 Manufacturing Cost Structure Analysis of Wall Switch Socket
- 10.3 Manufacturing Process Analysis of Wall Switch Socket
- 10.4 Industry Chain Structure of Wall Switch Socket

11 MARKETING, DISTRIBUTORS AND CUSTOMER

- 11.1 Sales Channel
 - 11.1.1 Direct Channels
 - 11.1.2 Indirect Channels
- 11.2 Wall Switch Socket Distributors
- 11.3 Wall Switch Socket Customer

12 WORLD FORECAST REVIEW FOR WALL SWITCH SOCKET BY GEOGRAPHIC REGION

- 12.1 Global Wall Switch Socket Market Size Forecast by Region
 - 12.1.1 Global Wall Switch Socket Forecast by Region (2025-2030)
 - 12.1.2 Global Wall Switch Socket Annual Revenue Forecast by Region (2025-2030)
- 12.2 Americas Forecast by Country
- 12.3 APAC Forecast by Region
- 12.4 Europe Forecast by Country
- 12.5 Middle East & Africa Forecast by Country
- 12.6 Global Wall Switch Socket Forecast by Type



12.7 Global Wall Switch Socket Forecast by Application

13 KEY PLAYERS ANALYSIS

13.	1 D	elix	(i G	ro	ur
		, O 117	· ·		M.

- 13.1.1 Delixi Group Company Information
- 13.1.2 Delixi Group Wall Switch Socket Product Portfolios and Specifications
- 13.1.3 Delixi Group Wall Switch Socket Sales, Revenue, Price and Gross Margin (2019-2024)
 - 13.1.4 Delixi Group Main Business Overview
 - 13.1.5 Delixi Group Latest Developments
- 13.2 Philips
- 13.2.1 Philips Company Information
- 13.2.2 Philips Wall Switch Socket Product Portfolios and Specifications
- 13.2.3 Philips Wall Switch Socket Sales, Revenue, Price and Gross Margin (2019-2024)
 - 13.2.4 Philips Main Business Overview
 - 13.2.5 Philips Latest Developments
- 13.3 Schneider Electric
 - 13.3.1 Schneider Electric Company Information
 - 13.3.2 Schneider Electric Wall Switch Socket Product Portfolios and Specifications
- 13.3.3 Schneider Electric Wall Switch Socket Sales, Revenue, Price and Gross Margin (2019-2024)
 - 13.3.4 Schneider Electric Main Business Overview
 - 13.3.5 Schneider Electric Latest Developments
- 13.4 Siemens
 - 13.4.1 Siemens Company Information
 - 13.4.2 Siemens Wall Switch Socket Product Portfolios and Specifications
- 13.4.3 Siemens Wall Switch Socket Sales, Revenue, Price and Gross Margin (2019-2024)
 - 13.4.4 Siemens Main Business Overview
 - 13.4.5 Siemens Latest Developments
- 13.5 Legrand
 - 13.5.1 Legrand Company Information
 - 13.5.2 Legrand Wall Switch Socket Product Portfolios and Specifications
- 13.5.3 Legrand Wall Switch Socket Sales, Revenue, Price and Gross Margin (2019-2024)
 - 13.5.4 Legrand Main Business Overview
 - 13.5.5 Legrand Latest Developments



13.6 ABB

- 13.6.1 ABB Company Information
- 13.6.2 ABB Wall Switch Socket Product Portfolios and Specifications
- 13.6.3 ABB Wall Switch Socket Sales, Revenue, Price and Gross Margin (2019-2024)
- 13.6.4 ABB Main Business Overview
- 13.6.5 ABB Latest Developments
- 13.7 Simon Electric
 - 13.7.1 Simon Electric Company Information
 - 13.7.2 Simon Electric Wall Switch Socket Product Portfolios and Specifications
- 13.7.3 Simon Electric Wall Switch Socket Sales, Revenue, Price and Gross Margin (2019-2024)
 - 13.7.4 Simon Electric Main Business Overview
 - 13.7.5 Simon Electric Latest Developments
- 13.8 Lonon
 - 13.8.1 Lonon Company Information
 - 13.8.2 Lonon Wall Switch Socket Product Portfolios and Specifications
- 13.8.3 Lonon Wall Switch Socket Sales, Revenue, Price and Gross Margin (2019-2024)
 - 13.8.4 Lonon Main Business Overview
 - 13.8.5 Lonon Latest Developments
- 13.9 Panasonic
 - 13.9.1 Panasonic Company Information
 - 13.9.2 Panasonic Wall Switch Socket Product Portfolios and Specifications
- 13.9.3 Panasonic Wall Switch Socket Sales, Revenue, Price and Gross Margin (2019-2024)
 - 13.9.4 Panasonic Main Business Overview
 - 13.9.5 Panasonic Latest Developments
- 13.10 Gongniu Group
- 13.10.1 Gongniu Group Company Information
- 13.10.2 Gongniu Group Wall Switch Socket Product Portfolios and Specifications
- 13.10.3 Gongniu Group Wall Switch Socket Sales, Revenue, Price and Gross Margin (2019-2024)
 - 13.10.4 Gongniu Group Main Business Overview
 - 13.10.5 Gongniu Group Latest Developments

14 RESEARCH FINDINGS AND CONCLUSION



List Of Tables

LIST OF TABLES

- Table 1. Wall Switch Socket Annual Sales CAGR by Geographic Region (2019, 2023 &
- 2030) & (\$ millions)
- Table 2. Wall Switch Socket Annual Sales CAGR by Country/Region (2019, 2023 &
- 2030) & (\$ millions)
- Table 3. Major Players of Mechanical Socket
- Table 4. Major Players of Smart Socket
- Table 5. Major Players of Others
- Table 6. Global Wall Switch Socket Sales by Type (2019-2024) & (K Units)
- Table 7. Global Wall Switch Socket Sales Market Share by Type (2019-2024)
- Table 8. Global Wall Switch Socket Revenue by Type (2019-2024) & (\$ million)
- Table 9. Global Wall Switch Socket Revenue Market Share by Type (2019-2024)
- Table 10. Global Wall Switch Socket Sale Price by Type (2019-2024) & (US\$/Unit)
- Table 11. Global Wall Switch Socket Sales by Application (2019-2024) & (K Units)
- Table 12. Global Wall Switch Socket Sales Market Share by Application (2019-2024)
- Table 13. Global Wall Switch Socket Revenue by Application (2019-2024)
- Table 14. Global Wall Switch Socket Revenue Market Share by Application (2019-2024)
- Table 15. Global Wall Switch Socket Sale Price by Application (2019-2024) & (US\$/Unit)
- Table 16. Global Wall Switch Socket Sales by Company (2019-2024) & (K Units)
- Table 17. Global Wall Switch Socket Sales Market Share by Company (2019-2024)
- Table 18. Global Wall Switch Socket Revenue by Company (2019-2024) (\$ Millions)
- Table 19. Global Wall Switch Socket Revenue Market Share by Company (2019-2024)
- Table 20. Global Wall Switch Socket Sale Price by Company (2019-2024) & (US\$/Unit)
- Table 21. Key Manufacturers Wall Switch Socket Producing Area Distribution and Sales Area
- Table 22. Players Wall Switch Socket Products Offered
- Table 23. Wall Switch Socket Concentration Ratio (CR3, CR5 and CR10) & (2019-2024)
- Table 24. New Products and Potential Entrants
- Table 25. Mergers & Acquisitions, Expansion
- Table 26. Global Wall Switch Socket Sales by Geographic Region (2019-2024) & (K Units)
- Table 27. Global Wall Switch Socket Sales Market Share Geographic Region (2019-2024)
- Table 28. Global Wall Switch Socket Revenue by Geographic Region (2019-2024) & (\$



millions)

- Table 29. Global Wall Switch Socket Revenue Market Share by Geographic Region (2019-2024)
- Table 30. Global Wall Switch Socket Sales by Country/Region (2019-2024) & (K Units)
- Table 31. Global Wall Switch Socket Sales Market Share by Country/Region (2019-2024)
- Table 32. Global Wall Switch Socket Revenue by Country/Region (2019-2024) & (\$ millions)
- Table 33. Global Wall Switch Socket Revenue Market Share by Country/Region (2019-2024)
- Table 34. Americas Wall Switch Socket Sales by Country (2019-2024) & (K Units)
- Table 35. Americas Wall Switch Socket Sales Market Share by Country (2019-2024)
- Table 36. Americas Wall Switch Socket Revenue by Country (2019-2024) & (\$ Millions)
- Table 37. Americas Wall Switch Socket Revenue Market Share by Country (2019-2024)
- Table 38. Americas Wall Switch Socket Sales by Type (2019-2024) & (K Units)
- Table 39. Americas Wall Switch Socket Sales by Application (2019-2024) & (K Units)
- Table 40. APAC Wall Switch Socket Sales by Region (2019-2024) & (K Units)
- Table 41. APAC Wall Switch Socket Sales Market Share by Region (2019-2024)
- Table 42. APAC Wall Switch Socket Revenue by Region (2019-2024) & (\$ Millions)
- Table 43. APAC Wall Switch Socket Revenue Market Share by Region (2019-2024)
- Table 44. APAC Wall Switch Socket Sales by Type (2019-2024) & (K Units)
- Table 45. APAC Wall Switch Socket Sales by Application (2019-2024) & (K Units)
- Table 46. Europe Wall Switch Socket Sales by Country (2019-2024) & (K Units)
- Table 47. Europe Wall Switch Socket Sales Market Share by Country (2019-2024)
- Table 48. Europe Wall Switch Socket Revenue by Country (2019-2024) & (\$ Millions)
- Table 49. Europe Wall Switch Socket Revenue Market Share by Country (2019-2024)
- Table 50. Europe Wall Switch Socket Sales by Type (2019-2024) & (K Units)
- Table 51. Europe Wall Switch Socket Sales by Application (2019-2024) & (K Units)
- Table 52. Middle East & Africa Wall Switch Socket Sales by Country (2019-2024) & (K Units)
- Table 53. Middle East & Africa Wall Switch Socket Sales Market Share by Country (2019-2024)
- Table 54. Middle East & Africa Wall Switch Socket Revenue by Country (2019-2024) & (\$ Millions)
- Table 55. Middle East & Africa Wall Switch Socket Revenue Market Share by Country (2019-2024)
- Table 56. Middle East & Africa Wall Switch Socket Sales by Type (2019-2024) & (K Units)
- Table 57. Middle East & Africa Wall Switch Socket Sales by Application (2019-2024) &



(K Units)

- Table 58. Key Market Drivers & Growth Opportunities of Wall Switch Socket
- Table 59. Key Market Challenges & Risks of Wall Switch Socket
- Table 60. Key Industry Trends of Wall Switch Socket
- Table 61. Wall Switch Socket Raw Material
- Table 62. Key Suppliers of Raw Materials
- Table 63. Wall Switch Socket Distributors List
- Table 64. Wall Switch Socket Customer List
- Table 65. Global Wall Switch Socket Sales Forecast by Region (2025-2030) & (K Units)
- Table 66. Global Wall Switch Socket Revenue Forecast by Region (2025-2030) & (\$ millions)
- Table 67. Americas Wall Switch Socket Sales Forecast by Country (2025-2030) & (K Units)
- Table 68. Americas Wall Switch Socket Revenue Forecast by Country (2025-2030) & (\$ millions)
- Table 69. APAC Wall Switch Socket Sales Forecast by Region (2025-2030) & (K Units)
- Table 70. APAC Wall Switch Socket Revenue Forecast by Region (2025-2030) & (\$ millions)
- Table 71. Europe Wall Switch Socket Sales Forecast by Country (2025-2030) & (K Units)
- Table 72. Europe Wall Switch Socket Revenue Forecast by Country (2025-2030) & (\$ millions)
- Table 73. Middle East & Africa Wall Switch Socket Sales Forecast by Country (2025-2030) & (K Units)
- Table 74. Middle East & Africa Wall Switch Socket Revenue Forecast by Country (2025-2030) & (\$ millions)
- Table 75. Global Wall Switch Socket Sales Forecast by Type (2025-2030) & (K Units)
- Table 76. Global Wall Switch Socket Revenue Forecast by Type (2025-2030) & (\$ Millions)
- Table 77. Global Wall Switch Socket Sales Forecast by Application (2025-2030) & (K Units)
- Table 78. Global Wall Switch Socket Revenue Forecast by Application (2025-2030) & (\$ Millions)
- Table 79. Delixi Group Basic Information, Wall Switch Socket Manufacturing Base, Sales Area and Its Competitors
- Table 80. Delixi Group Wall Switch Socket Product Portfolios and Specifications
- Table 81. Delixi Group Wall Switch Socket Sales (K Units), Revenue (\$ Million), Price (US\$/Unit) and Gross Margin (2019-2024)
- Table 82. Delixi Group Main Business



Table 83. Delixi Group Latest Developments

Table 84. Philips Basic Information, Wall Switch Socket Manufacturing Base, Sales

Area and Its Competitors

Table 85. Philips Wall Switch Socket Product Portfolios and Specifications

Table 86. Philips Wall Switch Socket Sales (K Units), Revenue (\$ Million), Price

(US\$/Unit) and Gross Margin (2019-2024)

Table 87. Philips Main Business

Table 88. Philips Latest Developments

Table 89. Schneider Electric Basic Information, Wall Switch Socket Manufacturing

Base, Sales Area and Its Competitors

Table 90. Schneider Electric Wall Switch Socket Product Portfolios and Specifications

Table 91. Schneider Electric Wall Switch Socket Sales (K Units), Revenue (\$ Million),

Price (US\$/Unit) and Gross Margin (2019-2024)

Table 92. Schneider Electric Main Business

Table 93. Schneider Electric Latest Developments

Table 94. Siemens Basic Information, Wall Switch Socket Manufacturing Base, Sales

Area and Its Competitors

Table 95. Siemens Wall Switch Socket Product Portfolios and Specifications

Table 96. Siemens Wall Switch Socket Sales (K Units), Revenue (\$ Million), Price

(US\$/Unit) and Gross Margin (2019-2024)

Table 97. Siemens Main Business

Table 98. Siemens Latest Developments

Table 99. Legrand Basic Information, Wall Switch Socket Manufacturing Base, Sales

Area and Its Competitors

Table 100. Legrand Wall Switch Socket Product Portfolios and Specifications

Table 101. Legrand Wall Switch Socket Sales (K Units), Revenue (\$ Million), Price

(US\$/Unit) and Gross Margin (2019-2024)

Table 102. Legrand Main Business

Table 103. Legrand Latest Developments

Table 104. ABB Basic Information, Wall Switch Socket Manufacturing Base, Sales Area

and Its Competitors

Table 105. ABB Wall Switch Socket Product Portfolios and Specifications

Table 106. ABB Wall Switch Socket Sales (K Units), Revenue (\$ Million), Price

(US\$/Unit) and Gross Margin (2019-2024)

Table 107. ABB Main Business

Table 108. ABB Latest Developments

Table 109. Simon Electric Basic Information, Wall Switch Socket Manufacturing Base,

Sales Area and Its Competitors

Table 110. Simon Electric Wall Switch Socket Product Portfolios and Specifications



Table 111. Simon Electric Wall Switch Socket Sales (K Units), Revenue (\$ Million),

Price (US\$/Unit) and Gross Margin (2019-2024)

Table 112. Simon Electric Main Business

Table 113. Simon Electric Latest Developments

Table 114. Lonon Basic Information, Wall Switch Socket Manufacturing Base, Sales Area and Its Competitors

Table 115. Lonon Wall Switch Socket Product Portfolios and Specifications

Table 116. Lonon Wall Switch Socket Sales (K Units), Revenue (\$ Million), Price

(US\$/Unit) and Gross Margin (2019-2024)

Table 117. Lonon Main Business

Table 118. Lonon Latest Developments

Table 119. Panasonic Basic Information, Wall Switch Socket Manufacturing Base, Sales Area and Its Competitors

Table 120. Panasonic Wall Switch Socket Product Portfolios and Specifications

Table 121. Panasonic Wall Switch Socket Sales (K Units), Revenue (\$ Million), Price

(US\$/Unit) and Gross Margin (2019-2024)

Table 122. Panasonic Main Business

Table 123. Panasonic Latest Developments

Table 124. Gongniu Group Basic Information, Wall Switch Socket Manufacturing Base,

Sales Area and Its Competitors

Table 125. Gongniu Group Wall Switch Socket Product Portfolios and Specifications

Table 126. Gongniu Group Wall Switch Socket Sales (K Units), Revenue (\$ Million),

Price (US\$/Unit) and Gross Margin (2019-2024)

Table 127. Gongniu Group Main Business

Table 128. Gongniu Group Latest Developments



List Of Figures

LIST OF FIGURES

- Figure 1. Picture of Wall Switch Socket
- Figure 2. Wall Switch Socket Report Years Considered
- Figure 3. Research Objectives
- Figure 4. Research Methodology
- Figure 5. Research Process and Data Source
- Figure 6. Global Wall Switch Socket Sales Growth Rate 2019-2030 (K Units)
- Figure 7. Global Wall Switch Socket Revenue Growth Rate 2019-2030 (\$ Millions)
- Figure 8. Wall Switch Socket Sales by Region (2019, 2023 & 2030) & (\$ Millions)
- Figure 9. Product Picture of Mechanical Socket
- Figure 10. Product Picture of Smart Socket
- Figure 11. Product Picture of Others
- Figure 12. Global Wall Switch Socket Sales Market Share by Type in 2023
- Figure 13. Global Wall Switch Socket Revenue Market Share by Type (2019-2024)
- Figure 14. Wall Switch Socket Consumed in Commercial Use
- Figure 15. Global Wall Switch Socket Market: Commercial Use (2019-2024) & (K Units)
- Figure 16. Wall Switch Socket Consumed in Household Use
- Figure 17. Global Wall Switch Socket Market: Household Use (2019-2024) & (K Units)
- Figure 18. Global Wall Switch Socket Sales Market Share by Application (2023)
- Figure 19. Global Wall Switch Socket Revenue Market Share by Application in 2023
- Figure 20. Wall Switch Socket Sales Market by Company in 2023 (K Units)
- Figure 21. Global Wall Switch Socket Sales Market Share by Company in 2023
- Figure 22. Wall Switch Socket Revenue Market by Company in 2023 (\$ Million)
- Figure 23. Global Wall Switch Socket Revenue Market Share by Company in 2023
- Figure 24. Global Wall Switch Socket Sales Market Share by Geographic Region (2019-2024)
- Figure 25. Global Wall Switch Socket Revenue Market Share by Geographic Region in 2023
- Figure 26. Americas Wall Switch Socket Sales 2019-2024 (K Units)
- Figure 27. Americas Wall Switch Socket Revenue 2019-2024 (\$ Millions)
- Figure 28. APAC Wall Switch Socket Sales 2019-2024 (K Units)
- Figure 29. APAC Wall Switch Socket Revenue 2019-2024 (\$ Millions)
- Figure 30. Europe Wall Switch Socket Sales 2019-2024 (K Units)
- Figure 31. Europe Wall Switch Socket Revenue 2019-2024 (\$ Millions)
- Figure 32. Middle East & Africa Wall Switch Socket Sales 2019-2024 (K Units)
- Figure 33. Middle East & Africa Wall Switch Socket Revenue 2019-2024 (\$ Millions)



- Figure 34. Americas Wall Switch Socket Sales Market Share by Country in 2023
- Figure 35. Americas Wall Switch Socket Revenue Market Share by Country in 2023
- Figure 36. Americas Wall Switch Socket Sales Market Share by Type (2019-2024)
- Figure 37. Americas Wall Switch Socket Sales Market Share by Application (2019-2024)
- Figure 38. United States Wall Switch Socket Revenue Growth 2019-2024 (\$ Millions)
- Figure 39. Canada Wall Switch Socket Revenue Growth 2019-2024 (\$ Millions)
- Figure 40. Mexico Wall Switch Socket Revenue Growth 2019-2024 (\$ Millions)
- Figure 41. Brazil Wall Switch Socket Revenue Growth 2019-2024 (\$ Millions)
- Figure 42. APAC Wall Switch Socket Sales Market Share by Region in 2023
- Figure 43. APAC Wall Switch Socket Revenue Market Share by Regions in 2023
- Figure 44. APAC Wall Switch Socket Sales Market Share by Type (2019-2024)
- Figure 45. APAC Wall Switch Socket Sales Market Share by Application (2019-2024)
- Figure 46. China Wall Switch Socket Revenue Growth 2019-2024 (\$ Millions)
- Figure 47. Japan Wall Switch Socket Revenue Growth 2019-2024 (\$ Millions)
- Figure 48. South Korea Wall Switch Socket Revenue Growth 2019-2024 (\$ Millions)
- Figure 49. Southeast Asia Wall Switch Socket Revenue Growth 2019-2024 (\$ Millions)
- Figure 50. India Wall Switch Socket Revenue Growth 2019-2024 (\$ Millions)
- Figure 51. Australia Wall Switch Socket Revenue Growth 2019-2024 (\$ Millions)
- Figure 52. China Taiwan Wall Switch Socket Revenue Growth 2019-2024 (\$ Millions)
- Figure 53. Europe Wall Switch Socket Sales Market Share by Country in 2023
- Figure 54. Europe Wall Switch Socket Revenue Market Share by Country in 2023
- Figure 55. Europe Wall Switch Socket Sales Market Share by Type (2019-2024)
- Figure 56. Europe Wall Switch Socket Sales Market Share by Application (2019-2024)
- Figure 57. Germany Wall Switch Socket Revenue Growth 2019-2024 (\$ Millions)
- Figure 58. France Wall Switch Socket Revenue Growth 2019-2024 (\$ Millions)
- Figure 59. UK Wall Switch Socket Revenue Growth 2019-2024 (\$ Millions)
- Figure 60. Italy Wall Switch Socket Revenue Growth 2019-2024 (\$ Millions)
- Figure 61. Russia Wall Switch Socket Revenue Growth 2019-2024 (\$ Millions)
- Figure 62. Middle East & Africa Wall Switch Socket Sales Market Share by Country in 2023
- Figure 63. Middle East & Africa Wall Switch Socket Revenue Market Share by Country in 2023
- Figure 64. Middle East & Africa Wall Switch Socket Sales Market Share by Type (2019-2024)
- Figure 65. Middle East & Africa Wall Switch Socket Sales Market Share by Application (2019-2024)
- Figure 66. Egypt Wall Switch Socket Revenue Growth 2019-2024 (\$ Millions)
- Figure 67. South Africa Wall Switch Socket Revenue Growth 2019-2024 (\$ Millions)



- Figure 68. Israel Wall Switch Socket Revenue Growth 2019-2024 (\$ Millions)
- Figure 69. Turkey Wall Switch Socket Revenue Growth 2019-2024 (\$ Millions)
- Figure 70. GCC Country Wall Switch Socket Revenue Growth 2019-2024 (\$ Millions)
- Figure 71. Manufacturing Cost Structure Analysis of Wall Switch Socket in 2023
- Figure 72. Manufacturing Process Analysis of Wall Switch Socket
- Figure 73. Industry Chain Structure of Wall Switch Socket
- Figure 74. Channels of Distribution
- Figure 75. Global Wall Switch Socket Sales Market Forecast by Region (2025-2030)
- Figure 76. Global Wall Switch Socket Revenue Market Share Forecast by Region (2025-2030)
- Figure 77. Global Wall Switch Socket Sales Market Share Forecast by Type (2025-2030)
- Figure 78. Global Wall Switch Socket Revenue Market Share Forecast by Type (2025-2030)
- Figure 79. Global Wall Switch Socket Sales Market Share Forecast by Application (2025-2030)
- Figure 80. Global Wall Switch Socket Revenue Market Share Forecast by Application (2025-2030)



I would like to order

Product name: Global Wall Switch Socket Market Growth 2024-2030

Product link: https://marketpublishers.com/r/GD111E38D20CEN.html

Price: US\$ 3,660.00 (Single User License / Electronic Delivery)

If you want to order Corporate License or Hard Copy, please, contact our Customer

Service:

info@marketpublishers.com

Payment

To pay by Credit Card (Visa, MasterCard, American Express, PayPal), please, click button on product page https://marketpublishers.com/r/GD111E38D20CEN.html

To pay by Wire Transfer, please, fill in your contact details in the form below:

First name:	
Last name:	
Email:	
Company:	
Address:	
City:	
Zip code:	
Country:	
Tel:	
Fax:	
Your message:	
	**All fields are required
	Custumer signature

Please, note that by ordering from marketpublishers.com you are agreeing to our Terms & Conditions at https://marketpublishers.com/docs/terms.html

To place an order via fax simply print this form, fill in the information below and fax the completed form to +44 20 7900 3970