

Global Wall Mount Range Hoods Market Growth 2024-2030

https://marketpublishers.com/r/G0C0B00D9097EN.html

Date: December 2024

Pages: 120

Price: US\$ 3,660.00 (Single User License)

ID: G0C0B00D9097EN

Abstracts

The report requires updating with new data and is sent in 48 hours after order is placed.

According to our LPI (LP Information) latest study, the global Wall Mount Range Hoods market size was valued at US\$ 4302.5 million in 2023. With growing demand in downstream market, the Wall Mount Range Hoods is forecast to a readjusted size of US\$ 5679.2 million by 2030 with a CAGR of 4.0% during review period.

The research report highlights the growth potential of the global Wall Mount Range Hoods market. Wall Mount Range Hoods are expected to show stable growth in the future market. However, product differentiation, reducing costs, and supply chain optimization remain crucial for the widespread adoption of Wall Mount Range Hoods. Market players need to invest in research and development, forge strategic partnerships, and align their offerings with evolving consumer preferences to capitalize on the immense opportunities presented by the Wall Mount Range Hoods market.

Key Features:

The report on Wall Mount Range Hoods market reflects various aspects and provide valuable insights into the industry.

Market Size and Growth: The research report provide an overview of the current size and growth of the Wall Mount Range Hoods market. It may include historical data, market segmentation by Type (e.g., Mechanical Switch Control Type, Electronic Switch Control), and regional breakdowns.

Market Drivers and Challenges: The report can identify and analyse the factors driving



the growth of the Wall Mount Range Hoods market, such as government regulations, environmental concerns, technological advancements, and changing consumer preferences. It can also highlight the challenges faced by the industry, including infrastructure limitations, range anxiety, and high upfront costs.

Competitive Landscape: The research report provides analysis of the competitive landscape within the Wall Mount Range Hoods market. It includes profiles of key players, their market share, strategies, and product offerings. The report can also highlight emerging players and their potential impact on the market.

Technological Developments: The research report can delve into the latest technological developments in the Wall Mount Range Hoods industry. This include advancements in Wall Mount Range Hoods technology, Wall Mount Range Hoods new entrants, Wall Mount Range Hoods new investment, and other innovations that are shaping the future of Wall Mount Range Hoods.

Downstream Procumbent Preference: The report can shed light on customer procumbent behaviour and adoption trends in the Wall Mount Range Hoods market. It includes factors influencing customer 'purchasing decisions, preferences for Wall Mount Range Hoods product.

Government Policies and Incentives: The research report analyse the impact of government policies and incentives on the Wall Mount Range Hoods market. This may include an assessment of regulatory frameworks, subsidies, tax incentives, and other measures aimed at promoting Wall Mount Range Hoods market. The report also evaluates the effectiveness of these policies in driving market growth.

Environmental Impact and Sustainability: The research report assess the environmental impact and sustainability aspects of the Wall Mount Range Hoods market.

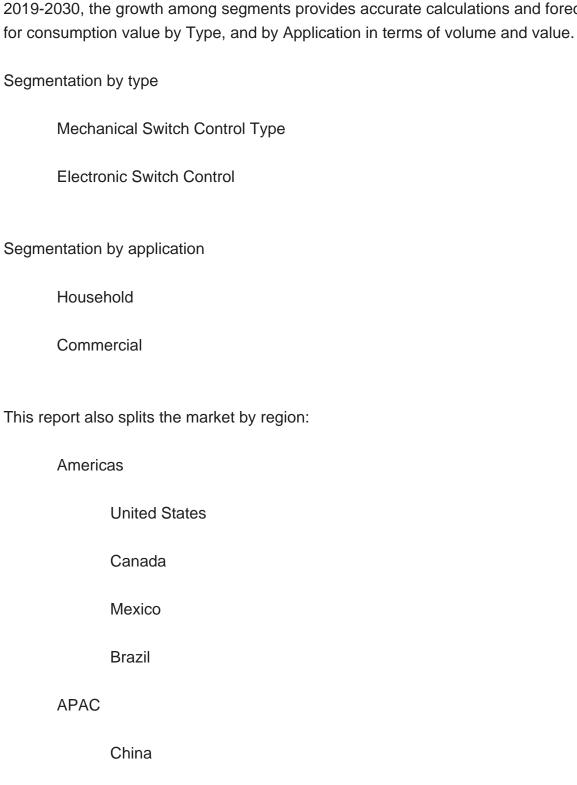
Market Forecasts and Future Outlook: Based on the analysis conducted, the research report provide market forecasts and outlook for the Wall Mount Range Hoods industry. This includes projections of market size, growth rates, regional trends, and predictions on technological advancements and policy developments.

Recommendations and Opportunities: The report conclude with recommendations for industry stakeholders, policymakers, and investors. It highlights potential opportunities for market players to capitalize on emerging trends, overcome challenges, and contribute to the growth and development of the Wall Mount Range Hoods market.



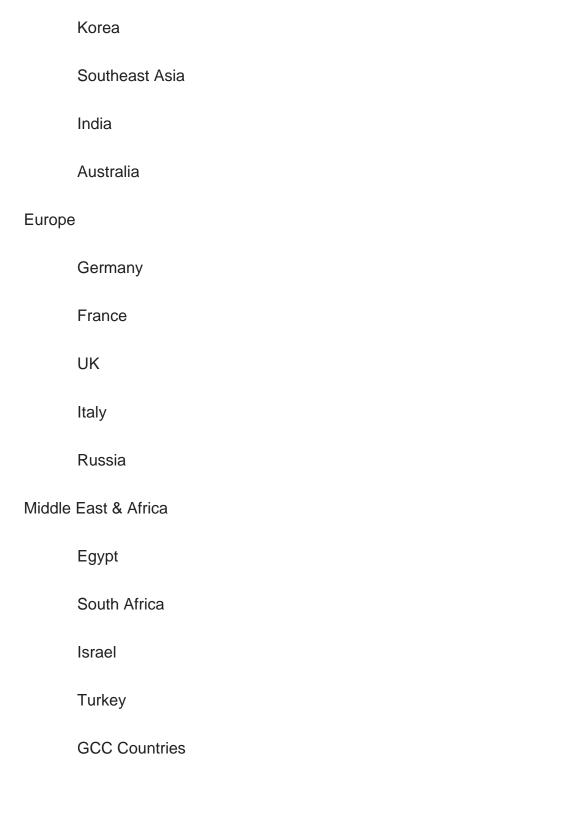
Market Segmentation:

Wall Mount Range Hoods market is split by Type and by Application. For the period 2019-2030, the growth among segments provides accurate calculations and forecasts



Japan

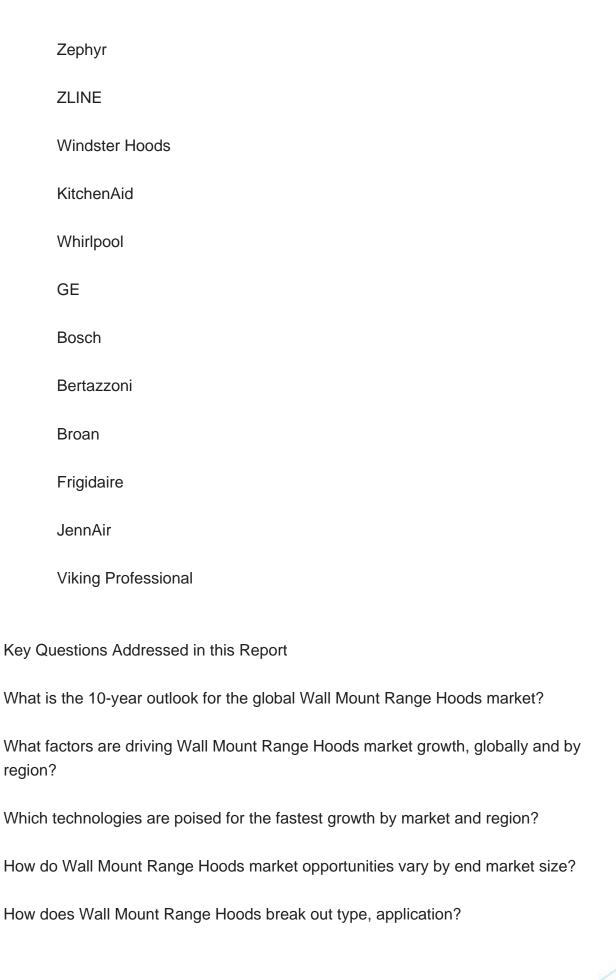




The below companies that are profiled have been selected based on inputs gathered from primary experts and analyzing the company's coverage, product portfolio, its market penetration.

Samsung







Contents

1 SCOPE OF THE REPORT

- 1.1 Market Introduction
- 1.2 Years Considered
- 1.3 Research Objectives
- 1.4 Market Research Methodology
- 1.5 Research Process and Data Source
- 1.6 Economic Indicators
- 1.7 Currency Considered
- 1.8 Market Estimation Caveats

2 EXECUTIVE SUMMARY

- 2.1 World Market Overview
 - 2.1.1 Global Wall Mount Range Hoods Annual Sales 2019-2030
- 2.1.2 World Current & Future Analysis for Wall Mount Range Hoods by Geographic Region, 2019, 2023 & 2030
- 2.1.3 World Current & Future Analysis for Wall Mount Range Hoods by Country/Region, 2019, 2023 & 2030
- 2.2 Wall Mount Range Hoods Segment by Type
 - 2.2.1 Mechanical Switch Control Type
 - 2.2.2 Electronic Switch Control
- 2.3 Wall Mount Range Hoods Sales by Type
 - 2.3.1 Global Wall Mount Range Hoods Sales Market Share by Type (2019-2024)
- 2.3.2 Global Wall Mount Range Hoods Revenue and Market Share by Type (2019-2024)
- 2.3.3 Global Wall Mount Range Hoods Sale Price by Type (2019-2024)
- 2.4 Wall Mount Range Hoods Segment by Application
 - 2.4.1 Household
 - 2.4.2 Commercial
- 2.5 Wall Mount Range Hoods Sales by Application
 - 2.5.1 Global Wall Mount Range Hoods Sale Market Share by Application (2019-2024)
- 2.5.2 Global Wall Mount Range Hoods Revenue and Market Share by Application (2019-2024)
 - 2.5.3 Global Wall Mount Range Hoods Sale Price by Application (2019-2024)

3 GLOBAL WALL MOUNT RANGE HOODS BY COMPANY



- 3.1 Global Wall Mount Range Hoods Breakdown Data by Company
 - 3.1.1 Global Wall Mount Range Hoods Annual Sales by Company (2019-2024)
- 3.1.2 Global Wall Mount Range Hoods Sales Market Share by Company (2019-2024)
- 3.2 Global Wall Mount Range Hoods Annual Revenue by Company (2019-2024)
 - 3.2.1 Global Wall Mount Range Hoods Revenue by Company (2019-2024)
- 3.2.2 Global Wall Mount Range Hoods Revenue Market Share by Company (2019-2024)
- 3.3 Global Wall Mount Range Hoods Sale Price by Company
- 3.4 Key Manufacturers Wall Mount Range Hoods Producing Area Distribution, Sales Area, Product Type
 - 3.4.1 Key Manufacturers Wall Mount Range Hoods Product Location Distribution
 - 3.4.2 Players Wall Mount Range Hoods Products Offered
- 3.5 Market Concentration Rate Analysis
 - 3.5.1 Competition Landscape Analysis
 - 3.5.2 Concentration Ratio (CR3, CR5 and CR10) & (2019-2024)
- 3.6 New Products and Potential Entrants
- 3.7 Mergers & Acquisitions, Expansion

4 WORLD HISTORIC REVIEW FOR WALL MOUNT RANGE HOODS BY GEOGRAPHIC REGION

- 4.1 World Historic Wall Mount Range Hoods Market Size by Geographic Region (2019-2024)
- 4.1.1 Global Wall Mount Range Hoods Annual Sales by Geographic Region (2019-2024)
- 4.1.2 Global Wall Mount Range Hoods Annual Revenue by Geographic Region (2019-2024)
- 4.2 World Historic Wall Mount Range Hoods Market Size by Country/Region (2019-2024)
- 4.2.1 Global Wall Mount Range Hoods Annual Sales by Country/Region (2019-2024)
- 4.2.2 Global Wall Mount Range Hoods Annual Revenue by Country/Region (2019-2024)
- 4.3 Americas Wall Mount Range Hoods Sales Growth
- 4.4 APAC Wall Mount Range Hoods Sales Growth
- 4.5 Europe Wall Mount Range Hoods Sales Growth
- 4.6 Middle East & Africa Wall Mount Range Hoods Sales Growth

5 AMERICAS



- 5.1 Americas Wall Mount Range Hoods Sales by Country
 - 5.1.1 Americas Wall Mount Range Hoods Sales by Country (2019-2024)
 - 5.1.2 Americas Wall Mount Range Hoods Revenue by Country (2019-2024)
- 5.2 Americas Wall Mount Range Hoods Sales by Type
- 5.3 Americas Wall Mount Range Hoods Sales by Application
- 5.4 United States
- 5.5 Canada
- 5.6 Mexico
- 5.7 Brazil

6 APAC

- 6.1 APAC Wall Mount Range Hoods Sales by Region
 - 6.1.1 APAC Wall Mount Range Hoods Sales by Region (2019-2024)
- 6.1.2 APAC Wall Mount Range Hoods Revenue by Region (2019-2024)
- 6.2 APAC Wall Mount Range Hoods Sales by Type
- 6.3 APAC Wall Mount Range Hoods Sales by Application
- 6.4 China
- 6.5 Japan
- 6.6 South Korea
- 6.7 Southeast Asia
- 6.8 India
- 6.9 Australia
- 6.10 China Taiwan

7 EUROPE

- 7.1 Europe Wall Mount Range Hoods by Country
- 7.1.1 Europe Wall Mount Range Hoods Sales by Country (2019-2024)
- 7.1.2 Europe Wall Mount Range Hoods Revenue by Country (2019-2024)
- 7.2 Europe Wall Mount Range Hoods Sales by Type
- 7.3 Europe Wall Mount Range Hoods Sales by Application
- 7.4 Germany
- 7.5 France
- 7.6 UK
- 7.7 Italy
- 7.8 Russia



8 MIDDLE EAST & AFRICA

- 8.1 Middle East & Africa Wall Mount Range Hoods by Country
 - 8.1.1 Middle East & Africa Wall Mount Range Hoods Sales by Country (2019-2024)
 - 8.1.2 Middle East & Africa Wall Mount Range Hoods Revenue by Country (2019-2024)
- 8.2 Middle East & Africa Wall Mount Range Hoods Sales by Type
- 8.3 Middle East & Africa Wall Mount Range Hoods Sales by Application
- 8.4 Egypt
- 8.5 South Africa
- 8.6 Israel
- 8.7 Turkey
- 8.8 GCC Countries

9 MARKET DRIVERS, CHALLENGES AND TRENDS

- 9.1 Market Drivers & Growth Opportunities
- 9.2 Market Challenges & Risks
- 9.3 Industry Trends

10 MANUFACTURING COST STRUCTURE ANALYSIS

- 10.1 Raw Material and Suppliers
- 10.2 Manufacturing Cost Structure Analysis of Wall Mount Range Hoods
- 10.3 Manufacturing Process Analysis of Wall Mount Range Hoods
- 10.4 Industry Chain Structure of Wall Mount Range Hoods

11 MARKETING, DISTRIBUTORS AND CUSTOMER

- 11.1 Sales Channel
 - 11.1.1 Direct Channels
 - 11.1.2 Indirect Channels
- 11.2 Wall Mount Range Hoods Distributors
- 11.3 Wall Mount Range Hoods Customer

12 WORLD FORECAST REVIEW FOR WALL MOUNT RANGE HOODS BY GEOGRAPHIC REGION

12.1 Global Wall Mount Range Hoods Market Size Forecast by Region 12.1.1 Global Wall Mount Range Hoods Forecast by Region (2025-2030)



- 12.1.2 Global Wall Mount Range Hoods Annual Revenue Forecast by Region (2025-2030)
- 12.2 Americas Forecast by Country
- 12.3 APAC Forecast by Region
- 12.4 Europe Forecast by Country
- 12.5 Middle East & Africa Forecast by Country
- 12.6 Global Wall Mount Range Hoods Forecast by Type
- 12.7 Global Wall Mount Range Hoods Forecast by Application

13 KEY PLAYERS ANALYSIS

- 13.1 Samsung
 - 13.1.1 Samsung Company Information
 - 13.1.2 Samsung Wall Mount Range Hoods Product Portfolios and Specifications
- 13.1.3 Samsung Wall Mount Range Hoods Sales, Revenue, Price and Gross Margin (2019-2024)
 - 13.1.4 Samsung Main Business Overview
 - 13.1.5 Samsung Latest Developments
- 13.2 Zephyr
- 13.2.1 Zephyr Company Information
- 13.2.2 Zephyr Wall Mount Range Hoods Product Portfolios and Specifications
- 13.2.3 Zephyr Wall Mount Range Hoods Sales, Revenue, Price and Gross Margin (2019-2024)
 - 13.2.4 Zephyr Main Business Overview
 - 13.2.5 Zephyr Latest Developments
- **13.3 ZLINE**
 - 13.3.1 ZLINE Company Information
 - 13.3.2 ZLINE Wall Mount Range Hoods Product Portfolios and Specifications
- 13.3.3 ZLINE Wall Mount Range Hoods Sales, Revenue, Price and Gross Margin (2019-2024)
 - 13.3.4 ZLINE Main Business Overview
 - 13.3.5 ZLINE Latest Developments
- 13.4 Windster Hoods
 - 13.4.1 Windster Hoods Company Information
 - 13.4.2 Windster Hoods Wall Mount Range Hoods Product Portfolios and Specifications
- 13.4.3 Windster Hoods Wall Mount Range Hoods Sales, Revenue, Price and Gross Margin (2019-2024)
 - 13.4.4 Windster Hoods Main Business Overview
 - 13.4.5 Windster Hoods Latest Developments



- 13.5 KitchenAid
 - 13.5.1 KitchenAid Company Information
 - 13.5.2 KitchenAid Wall Mount Range Hoods Product Portfolios and Specifications
- 13.5.3 KitchenAid Wall Mount Range Hoods Sales, Revenue, Price and Gross Margin (2019-2024)
 - 13.5.4 KitchenAid Main Business Overview
 - 13.5.5 KitchenAid Latest Developments
- 13.6 Whirlpool
 - 13.6.1 Whirlpool Company Information
 - 13.6.2 Whirlpool Wall Mount Range Hoods Product Portfolios and Specifications
- 13.6.3 Whirlpool Wall Mount Range Hoods Sales, Revenue, Price and Gross Margin (2019-2024)
 - 13.6.4 Whirlpool Main Business Overview
 - 13.6.5 Whirlpool Latest Developments
- 13.7 GE
 - 13.7.1 GE Company Information
 - 13.7.2 GE Wall Mount Range Hoods Product Portfolios and Specifications
- 13.7.3 GE Wall Mount Range Hoods Sales, Revenue, Price and Gross Margin (2019-2024)
 - 13.7.4 GE Main Business Overview
 - 13.7.5 GE Latest Developments
- 13.8 Bosch
 - 13.8.1 Bosch Company Information
 - 13.8.2 Bosch Wall Mount Range Hoods Product Portfolios and Specifications
- 13.8.3 Bosch Wall Mount Range Hoods Sales, Revenue, Price and Gross Margin (2019-2024)
 - 13.8.4 Bosch Main Business Overview
 - 13.8.5 Bosch Latest Developments
- 13.9 Bertazzoni
 - 13.9.1 Bertazzoni Company Information
 - 13.9.2 Bertazzoni Wall Mount Range Hoods Product Portfolios and Specifications
- 13.9.3 Bertazzoni Wall Mount Range Hoods Sales, Revenue, Price and Gross Margin (2019-2024)
 - 13.9.4 Bertazzoni Main Business Overview
 - 13.9.5 Bertazzoni Latest Developments
- 13.10 Broan
- 13.10.1 Broan Company Information
- 13.10.2 Broan Wall Mount Range Hoods Product Portfolios and Specifications
- 13.10.3 Broan Wall Mount Range Hoods Sales, Revenue, Price and Gross Margin



(2019-2024)

- 13.10.4 Broan Main Business Overview
- 13.10.5 Broan Latest Developments
- 13.11 Frigidaire
- 13.11.1 Frigidaire Company Information
- 13.11.2 Frigidaire Wall Mount Range Hoods Product Portfolios and Specifications
- 13.11.3 Frigidaire Wall Mount Range Hoods Sales, Revenue, Price and Gross Margin (2019-2024)
 - 13.11.4 Frigidaire Main Business Overview
 - 13.11.5 Frigidaire Latest Developments
- 13.12 JennAir
 - 13.12.1 JennAir Company Information
 - 13.12.2 JennAir Wall Mount Range Hoods Product Portfolios and Specifications
- 13.12.3 JennAir Wall Mount Range Hoods Sales, Revenue, Price and Gross Margin (2019-2024)
 - 13.12.4 JennAir Main Business Overview
 - 13.12.5 JennAir Latest Developments
- 13.13 Viking Professional
 - 13.13.1 Viking Professional Company Information
- 13.13.2 Viking Professional Wall Mount Range Hoods Product Portfolios and Specifications
- 13.13.3 Viking Professional Wall Mount Range Hoods Sales, Revenue, Price and Gross Margin (2019-2024)
 - 13.13.4 Viking Professional Main Business Overview
 - 13.13.5 Viking Professional Latest Developments

14 RESEARCH FINDINGS AND CONCLUSION



List Of Tables

LIST OF TABLES

- Table 1. Wall Mount Range Hoods Annual Sales CAGR by Geographic Region (2019, 2023 & 2030) & (\$ millions)
- Table 2. Wall Mount Range Hoods Annual Sales CAGR by Country/Region (2019, 2023 & 2030) & (\$ millions)
- Table 3. Major Players of Mechanical Switch Control Type
- Table 4. Major Players of Electronic Switch Control
- Table 5. Global Wall Mount Range Hoods Sales by Type (2019-2024) & (K Units)
- Table 6. Global Wall Mount Range Hoods Sales Market Share by Type (2019-2024)
- Table 7. Global Wall Mount Range Hoods Revenue by Type (2019-2024) & (\$ million)
- Table 8. Global Wall Mount Range Hoods Revenue Market Share by Type (2019-2024)
- Table 9. Global Wall Mount Range Hoods Sale Price by Type (2019-2024) & (USD/Unit)
- Table 10. Global Wall Mount Range Hoods Sales by Application (2019-2024) & (K Units)
- Table 11. Global Wall Mount Range Hoods Sales Market Share by Application (2019-2024)
- Table 12. Global Wall Mount Range Hoods Revenue by Application (2019-2024)
- Table 13. Global Wall Mount Range Hoods Revenue Market Share by Application (2019-2024)
- Table 14. Global Wall Mount Range Hoods Sale Price by Application (2019-2024) & (USD/Unit)
- Table 15. Global Wall Mount Range Hoods Sales by Company (2019-2024) & (K Units)
- Table 16. Global Wall Mount Range Hoods Sales Market Share by Company (2019-2024)
- Table 17. Global Wall Mount Range Hoods Revenue by Company (2019-2024) (\$ Millions)
- Table 18. Global Wall Mount Range Hoods Revenue Market Share by Company (2019-2024)
- Table 19. Global Wall Mount Range Hoods Sale Price by Company (2019-2024) & (USD/Unit)
- Table 20. Key Manufacturers Wall Mount Range Hoods Producing Area Distribution and Sales Area
- Table 21. Players Wall Mount Range Hoods Products Offered
- Table 22. Wall Mount Range Hoods Concentration Ratio (CR3, CR5 and CR10) & (2019-2024)
- Table 23. New Products and Potential Entrants



- Table 24. Mergers & Acquisitions, Expansion
- Table 25. Global Wall Mount Range Hoods Sales by Geographic Region (2019-2024) & (K Units)
- Table 26. Global Wall Mount Range Hoods Sales Market Share Geographic Region (2019-2024)
- Table 27. Global Wall Mount Range Hoods Revenue by Geographic Region (2019-2024) & (\$ millions)
- Table 28. Global Wall Mount Range Hoods Revenue Market Share by Geographic Region (2019-2024)
- Table 29. Global Wall Mount Range Hoods Sales by Country/Region (2019-2024) & (K Units)
- Table 30. Global Wall Mount Range Hoods Sales Market Share by Country/Region (2019-2024)
- Table 31. Global Wall Mount Range Hoods Revenue by Country/Region (2019-2024) & (\$ millions)
- Table 32. Global Wall Mount Range Hoods Revenue Market Share by Country/Region (2019-2024)
- Table 33. Americas Wall Mount Range Hoods Sales by Country (2019-2024) & (K Units)
- Table 34. Americas Wall Mount Range Hoods Sales Market Share by Country (2019-2024)
- Table 35. Americas Wall Mount Range Hoods Revenue by Country (2019-2024) & (\$ Millions)
- Table 36. Americas Wall Mount Range Hoods Revenue Market Share by Country (2019-2024)
- Table 37. Americas Wall Mount Range Hoods Sales by Type (2019-2024) & (K Units)
- Table 38. Americas Wall Mount Range Hoods Sales by Application (2019-2024) & (K Units)
- Table 39. APAC Wall Mount Range Hoods Sales by Region (2019-2024) & (K Units)
- Table 40. APAC Wall Mount Range Hoods Sales Market Share by Region (2019-2024)
- Table 41. APAC Wall Mount Range Hoods Revenue by Region (2019-2024) & (\$ Millions)
- Table 42. APAC Wall Mount Range Hoods Revenue Market Share by Region (2019-2024)
- Table 43. APAC Wall Mount Range Hoods Sales by Type (2019-2024) & (K Units)
- Table 44. APAC Wall Mount Range Hoods Sales by Application (2019-2024) & (K Units)
- Table 45. Europe Wall Mount Range Hoods Sales by Country (2019-2024) & (K Units)
- Table 46. Europe Wall Mount Range Hoods Sales Market Share by Country (2019-2024)



Table 47. Europe Wall Mount Range Hoods Revenue by Country (2019-2024) & (\$ Millions)

Table 48. Europe Wall Mount Range Hoods Revenue Market Share by Country (2019-2024)

Table 49. Europe Wall Mount Range Hoods Sales by Type (2019-2024) & (K Units)

Table 50. Europe Wall Mount Range Hoods Sales by Application (2019-2024) & (K Units)

Table 51. Middle East & Africa Wall Mount Range Hoods Sales by Country (2019-2024) & (K Units)

Table 52. Middle East & Africa Wall Mount Range Hoods Sales Market Share by Country (2019-2024)

Table 53. Middle East & Africa Wall Mount Range Hoods Revenue by Country (2019-2024) & (\$ Millions)

Table 54. Middle East & Africa Wall Mount Range Hoods Revenue Market Share by Country (2019-2024)

Table 55. Middle East & Africa Wall Mount Range Hoods Sales by Type (2019-2024) & (K Units)

Table 56. Middle East & Africa Wall Mount Range Hoods Sales by Application (2019-2024) & (K Units)

Table 57. Key Market Drivers & Growth Opportunities of Wall Mount Range Hoods

Table 58. Key Market Challenges & Risks of Wall Mount Range Hoods

Table 59. Key Industry Trends of Wall Mount Range Hoods

Table 60. Wall Mount Range Hoods Raw Material

Table 61. Key Suppliers of Raw Materials

Table 62. Wall Mount Range Hoods Distributors List

Table 63. Wall Mount Range Hoods Customer List

Table 64. Global Wall Mount Range Hoods Sales Forecast by Region (2025-2030) & (K Units)

Table 65. Global Wall Mount Range Hoods Revenue Forecast by Region (2025-2030) & (\$ millions)

Table 66. Americas Wall Mount Range Hoods Sales Forecast by Country (2025-2030) & (K Units)

Table 67. Americas Wall Mount Range Hoods Revenue Forecast by Country (2025-2030) & (\$ millions)

Table 68. APAC Wall Mount Range Hoods Sales Forecast by Region (2025-2030) & (K Units)

Table 69. APAC Wall Mount Range Hoods Revenue Forecast by Region (2025-2030) & (\$ millions)

Table 70. Europe Wall Mount Range Hoods Sales Forecast by Country (2025-2030) &



(K Units)

Table 71. Europe Wall Mount Range Hoods Revenue Forecast by Country (2025-2030) & (\$ millions)

Table 72. Middle East & Africa Wall Mount Range Hoods Sales Forecast by Country (2025-2030) & (K Units)

Table 73. Middle East & Africa Wall Mount Range Hoods Revenue Forecast by Country (2025-2030) & (\$ millions)

Table 74. Global Wall Mount Range Hoods Sales Forecast by Type (2025-2030) & (K Units)

Table 75. Global Wall Mount Range Hoods Revenue Forecast by Type (2025-2030) & (\$ Millions)

Table 76. Global Wall Mount Range Hoods Sales Forecast by Application (2025-2030) & (K Units)

Table 77. Global Wall Mount Range Hoods Revenue Forecast by Application (2025-2030) & (\$ Millions)

Table 78. Samsung Basic Information, Wall Mount Range Hoods Manufacturing Base, Sales Area and Its Competitors

Table 79. Samsung Wall Mount Range Hoods Product Portfolios and Specifications

Table 80. Samsung Wall Mount Range Hoods Sales (K Units), Revenue (\$ Million),

Price (USD/Unit) and Gross Margin (2019-2024)

Table 81. Samsung Main Business

Table 82. Samsung Latest Developments

Table 83. Zephyr Basic Information, Wall Mount Range Hoods Manufacturing Base,

Sales Area and Its Competitors

Table 84. Zephyr Wall Mount Range Hoods Product Portfolios and Specifications

Table 85. Zephyr Wall Mount Range Hoods Sales (K Units), Revenue (\$ Million), Price (USD/Unit) and Gross Margin (2019-2024)

Table 86. Zephyr Main Business

Table 87. Zephyr Latest Developments

Table 88. ZLINE Basic Information, Wall Mount Range Hoods Manufacturing Base,

Sales Area and Its Competitors

Table 89. ZLINE Wall Mount Range Hoods Product Portfolios and Specifications

Table 90. ZLINE Wall Mount Range Hoods Sales (K Units), Revenue (\$ Million), Price (USD/Unit) and Gross Margin (2019-2024)

Table 91. ZLINE Main Business

Table 92. ZLINE Latest Developments

Table 93. Windster Hoods Basic Information, Wall Mount Range Hoods Manufacturing

Base, Sales Area and Its Competitors

Table 94. Windster Hoods Wall Mount Range Hoods Product Portfolios and



Specifications

Table 95. Windster Hoods Wall Mount Range Hoods Sales (K Units), Revenue (\$

Million), Price (USD/Unit) and Gross Margin (2019-2024)

Table 96. Windster Hoods Main Business

Table 97. Windster Hoods Latest Developments

Table 98. KitchenAid Basic Information, Wall Mount Range Hoods Manufacturing Base,

Sales Area and Its Competitors

Table 99. KitchenAid Wall Mount Range Hoods Product Portfolios and Specifications

Table 100. KitchenAid Wall Mount Range Hoods Sales (K Units), Revenue (\$ Million),

Price (USD/Unit) and Gross Margin (2019-2024)

Table 101. KitchenAid Main Business

Table 102. KitchenAid Latest Developments

Table 103. Whirlpool Basic Information, Wall Mount Range Hoods Manufacturing Base,

Sales Area and Its Competitors

Table 104. Whirlpool Wall Mount Range Hoods Product Portfolios and Specifications

Table 105. Whirlpool Wall Mount Range Hoods Sales (K Units), Revenue (\$ Million),

Price (USD/Unit) and Gross Margin (2019-2024)

Table 106. Whirlpool Main Business

Table 107. Whirlpool Latest Developments

Table 108. GE Basic Information, Wall Mount Range Hoods Manufacturing Base, Sales

Area and Its Competitors

Table 109. GE Wall Mount Range Hoods Product Portfolios and Specifications

Table 110. GE Wall Mount Range Hoods Sales (K Units), Revenue (\$ Million), Price

(USD/Unit) and Gross Margin (2019-2024)

Table 111. GE Main Business

Table 112. GE Latest Developments

Table 113. Bosch Basic Information, Wall Mount Range Hoods Manufacturing Base,

Sales Area and Its Competitors

Table 114. Bosch Wall Mount Range Hoods Product Portfolios and Specifications

Table 115. Bosch Wall Mount Range Hoods Sales (K Units), Revenue (\$ Million), Price

(USD/Unit) and Gross Margin (2019-2024)

Table 116. Bosch Main Business

Table 117. Bosch Latest Developments

Table 118. Bertazzoni Basic Information, Wall Mount Range Hoods Manufacturing

Base, Sales Area and Its Competitors

Table 119. Bertazzoni Wall Mount Range Hoods Product Portfolios and Specifications

Table 120. Bertazzoni Wall Mount Range Hoods Sales (K Units), Revenue (\$ Million),

Price (USD/Unit) and Gross Margin (2019-2024)

Table 121. Bertazzoni Main Business



Table 122. Bertazzoni Latest Developments

Table 123. Broan Basic Information, Wall Mount Range Hoods Manufacturing Base,

Sales Area and Its Competitors

Table 124. Broan Wall Mount Range Hoods Product Portfolios and Specifications

Table 125. Broan Wall Mount Range Hoods Sales (K Units), Revenue (\$ Million), Price

(USD/Unit) and Gross Margin (2019-2024)

Table 126. Broan Main Business

Table 127. Broan Latest Developments

Table 128. Frigidaire Basic Information, Wall Mount Range Hoods Manufacturing Base,

Sales Area and Its Competitors

Table 129. Frigidaire Wall Mount Range Hoods Product Portfolios and Specifications

Table 130. Frigidaire Wall Mount Range Hoods Sales (K Units), Revenue (\$ Million),

Price (USD/Unit) and Gross Margin (2019-2024)

Table 131. Frigidaire Main Business

Table 132. Frigidaire Latest Developments

Table 133. JennAir Basic Information, Wall Mount Range Hoods Manufacturing Base,

Sales Area and Its Competitors

Table 134. JennAir Wall Mount Range Hoods Product Portfolios and Specifications

Table 135. JennAir Wall Mount Range Hoods Sales (K Units), Revenue (\$ Million),

Price (USD/Unit) and Gross Margin (2019-2024)

Table 136. JennAir Main Business

Table 137. JennAir Latest Developments

Table 138. Viking Professional Basic Information, Wall Mount Range Hoods

Manufacturing Base, Sales Area and Its Competitors

Table 139. Viking Professional Wall Mount Range Hoods Product Portfolios and

Specifications

Table 140. Viking Professional Wall Mount Range Hoods Sales (K Units), Revenue (\$

Million), Price (USD/Unit) and Gross Margin (2019-2024)

Table 141. Viking Professional Main Business

Table 142. Viking Professional Latest Developments



List Of Figures

LIST OF FIGURES

- Figure 1. Picture of Wall Mount Range Hoods
- Figure 2. Wall Mount Range Hoods Report Years Considered
- Figure 3. Research Objectives
- Figure 4. Research Methodology
- Figure 5. Research Process and Data Source
- Figure 6. Global Wall Mount Range Hoods Sales Growth Rate 2019-2030 (K Units)
- Figure 7. Global Wall Mount Range Hoods Revenue Growth Rate 2019-2030 (\$ Millions)
- Figure 8. Wall Mount Range Hoods Sales by Region (2019, 2023 & 2030) & (\$ Millions)
- Figure 9. Product Picture of Mechanical Switch Control Type
- Figure 10. Product Picture of Electronic Switch Control
- Figure 11. Global Wall Mount Range Hoods Sales Market Share by Type in 2023
- Figure 12. Global Wall Mount Range Hoods Revenue Market Share by Type (2019-2024)
- Figure 13. Wall Mount Range Hoods Consumed in Household
- Figure 14. Global Wall Mount Range Hoods Market: Household (2019-2024) & (K Units)
- Figure 15. Wall Mount Range Hoods Consumed in Commercial
- Figure 16. Global Wall Mount Range Hoods Market: Commercial (2019-2024) & (K Units)
- Figure 17. Global Wall Mount Range Hoods Sales Market Share by Application (2023)
- Figure 18. Global Wall Mount Range Hoods Revenue Market Share by Application in 2023
- Figure 19. Wall Mount Range Hoods Sales Market by Company in 2023 (K Units)
- Figure 20. Global Wall Mount Range Hoods Sales Market Share by Company in 2023
- Figure 21. Wall Mount Range Hoods Revenue Market by Company in 2023 (\$ Million)
- Figure 22. Global Wall Mount Range Hoods Revenue Market Share by Company in 2023
- Figure 23. Global Wall Mount Range Hoods Sales Market Share by Geographic Region (2019-2024)
- Figure 24. Global Wall Mount Range Hoods Revenue Market Share by Geographic Region in 2023
- Figure 25. Americas Wall Mount Range Hoods Sales 2019-2024 (K Units)
- Figure 26. Americas Wall Mount Range Hoods Revenue 2019-2024 (\$ Millions)
- Figure 27. APAC Wall Mount Range Hoods Sales 2019-2024 (K Units)
- Figure 28. APAC Wall Mount Range Hoods Revenue 2019-2024 (\$ Millions)



- Figure 29. Europe Wall Mount Range Hoods Sales 2019-2024 (K Units)
- Figure 30. Europe Wall Mount Range Hoods Revenue 2019-2024 (\$ Millions)
- Figure 31. Middle East & Africa Wall Mount Range Hoods Sales 2019-2024 (K Units)
- Figure 32. Middle East & Africa Wall Mount Range Hoods Revenue 2019-2024 (\$ Millions)
- Figure 33. Americas Wall Mount Range Hoods Sales Market Share by Country in 2023
- Figure 34. Americas Wall Mount Range Hoods Revenue Market Share by Country in 2023
- Figure 35. Americas Wall Mount Range Hoods Sales Market Share by Type (2019-2024)
- Figure 36. Americas Wall Mount Range Hoods Sales Market Share by Application (2019-2024)
- Figure 37. United States Wall Mount Range Hoods Revenue Growth 2019-2024 (\$ Millions)
- Figure 38. Canada Wall Mount Range Hoods Revenue Growth 2019-2024 (\$ Millions)
- Figure 39. Mexico Wall Mount Range Hoods Revenue Growth 2019-2024 (\$ Millions)
- Figure 40. Brazil Wall Mount Range Hoods Revenue Growth 2019-2024 (\$ Millions)
- Figure 41. APAC Wall Mount Range Hoods Sales Market Share by Region in 2023
- Figure 42. APAC Wall Mount Range Hoods Revenue Market Share by Regions in 2023
- Figure 43. APAC Wall Mount Range Hoods Sales Market Share by Type (2019-2024)
- Figure 44. APAC Wall Mount Range Hoods Sales Market Share by Application (2019-2024)
- Figure 45. China Wall Mount Range Hoods Revenue Growth 2019-2024 (\$ Millions)
- Figure 46. Japan Wall Mount Range Hoods Revenue Growth 2019-2024 (\$ Millions)
- Figure 47. South Korea Wall Mount Range Hoods Revenue Growth 2019-2024 (\$ Millions)
- Figure 48. Southeast Asia Wall Mount Range Hoods Revenue Growth 2019-2024 (\$ Millions)
- Figure 49. India Wall Mount Range Hoods Revenue Growth 2019-2024 (\$ Millions)
- Figure 50. Australia Wall Mount Range Hoods Revenue Growth 2019-2024 (\$ Millions)
- Figure 51. China Taiwan Wall Mount Range Hoods Revenue Growth 2019-2024 (\$ Millions)
- Figure 52. Europe Wall Mount Range Hoods Sales Market Share by Country in 2023
- Figure 53. Europe Wall Mount Range Hoods Revenue Market Share by Country in 2023
- Figure 54. Europe Wall Mount Range Hoods Sales Market Share by Type (2019-2024)
- Figure 55. Europe Wall Mount Range Hoods Sales Market Share by Application (2019-2024)
- Figure 56. Germany Wall Mount Range Hoods Revenue Growth 2019-2024 (\$ Millions)
- Figure 57. France Wall Mount Range Hoods Revenue Growth 2019-2024 (\$ Millions)



- Figure 58. UK Wall Mount Range Hoods Revenue Growth 2019-2024 (\$ Millions)
- Figure 59. Italy Wall Mount Range Hoods Revenue Growth 2019-2024 (\$ Millions)
- Figure 60. Russia Wall Mount Range Hoods Revenue Growth 2019-2024 (\$ Millions)
- Figure 61. Middle East & Africa Wall Mount Range Hoods Sales Market Share by Country in 2023
- Figure 62. Middle East & Africa Wall Mount Range Hoods Revenue Market Share by Country in 2023
- Figure 63. Middle East & Africa Wall Mount Range Hoods Sales Market Share by Type (2019-2024)
- Figure 64. Middle East & Africa Wall Mount Range Hoods Sales Market Share by Application (2019-2024)
- Figure 65. Egypt Wall Mount Range Hoods Revenue Growth 2019-2024 (\$ Millions)
- Figure 66. South Africa Wall Mount Range Hoods Revenue Growth 2019-2024 (\$ Millions)
- Figure 67. Israel Wall Mount Range Hoods Revenue Growth 2019-2024 (\$ Millions)
- Figure 68. Turkey Wall Mount Range Hoods Revenue Growth 2019-2024 (\$ Millions)
- Figure 69. GCC Country Wall Mount Range Hoods Revenue Growth 2019-2024 (\$ Millions)
- Figure 70. Manufacturing Cost Structure Analysis of Wall Mount Range Hoods in 2023
- Figure 71. Manufacturing Process Analysis of Wall Mount Range Hoods
- Figure 72. Industry Chain Structure of Wall Mount Range Hoods
- Figure 73. Channels of Distribution
- Figure 74. Global Wall Mount Range Hoods Sales Market Forecast by Region (2025-2030)
- Figure 75. Global Wall Mount Range Hoods Revenue Market Share Forecast by Region (2025-2030)
- Figure 76. Global Wall Mount Range Hoods Sales Market Share Forecast by Type (2025-2030)
- Figure 77. Global Wall Mount Range Hoods Revenue Market Share Forecast by Type (2025-2030)
- Figure 78. Global Wall Mount Range Hoods Sales Market Share Forecast by Application (2025-2030)
- Figure 79. Global Wall Mount Range Hoods Revenue Market Share Forecast by Application (2025-2030)



I would like to order

Product name: Global Wall Mount Range Hoods Market Growth 2024-2030

Product link: https://marketpublishers.com/r/G0C0B00D9097EN.html

Price: US\$ 3,660.00 (Single User License / Electronic Delivery)

If you want to order Corporate License or Hard Copy, please, contact our Customer

Service:

info@marketpublishers.com

Payment

To pay by Credit Card (Visa, MasterCard, American Express, PayPal), please, click button on product page https://marketpublishers.com/r/G0C0B00D9097EN.html