

# Global Wall Hung Rimless Toilets Market Growth 2024-2030

https://marketpublishers.com/r/G2992F644A76EN.html

Date: March 2024

Pages: 111

Price: US\$ 3,660.00 (Single User License)

ID: G2992F644A76EN

#### **Abstracts**

The report requires updating with new data and is sent in 48 hours after order is placed.

According to our LPI (LP Information) latest study, the global Wall Hung Rimless Toilets market size was valued at US\$ million in 2023. With growing demand in downstream market, the Wall Hung Rimless Toilets is forecast to a readjusted size of US\$ million by 2030 with a CAGR of % during review period.

The research report highlights the growth potential of the global Wall Hung Rimless Toilets market. Wall Hung Rimless Toilets are expected to show stable growth in the future market. However, product differentiation, reducing costs, and supply chain optimization remain crucial for the widespread adoption of Wall Hung Rimless Toilets. Market players need to invest in research and development, forge strategic partnerships, and align their offerings with evolving consumer preferences to capitalize on the immense opportunities presented by the Wall Hung Rimless Toilets market.

#### Key Features:

The report on Wall Hung Rimless Toilets market reflects various aspects and provide valuable insights into the industry.

Market Size and Growth: The research report provide an overview of the current size and growth of the Wall Hung Rimless Toilets market. It may include historical data, market segmentation by Type (e.g., Monolithic, Separate), and regional breakdowns.

Market Drivers and Challenges: The report can identify and analyse the factors driving the growth of the Wall Hung Rimless Toilets market, such as government regulations,



environmental concerns, technological advancements, and changing consumer preferences. It can also highlight the challenges faced by the industry, including infrastructure limitations, range anxiety, and high upfront costs.

Competitive Landscape: The research report provides analysis of the competitive landscape within the Wall Hung Rimless Toilets market. It includes profiles of key players, their market share, strategies, and product offerings. The report can also highlight emerging players and their potential impact on the market.

Technological Developments: The research report can delve into the latest technological developments in the Wall Hung Rimless Toilets industry. This include advancements in Wall Hung Rimless Toilets technology, Wall Hung Rimless Toilets new entrants, Wall Hung Rimless Toilets new investment, and other innovations that are shaping the future of Wall Hung Rimless Toilets.

Downstream Procumbent Preference: The report can shed light on customer procumbent behaviour and adoption trends in the Wall Hung Rimless Toilets market. It includes factors influencing customer 'purchasing decisions, preferences for Wall Hung Rimless Toilets product.

Government Policies and Incentives: The research report analyse the impact of government policies and incentives on the Wall Hung Rimless Toilets market. This may include an assessment of regulatory frameworks, subsidies, tax incentives, and other measures aimed at promoting Wall Hung Rimless Toilets market. The report also evaluates the effectiveness of these policies in driving market growth.

Environmental Impact and Sustainability: The research report assess the environmental impact and sustainability aspects of the Wall Hung Rimless Toilets market.

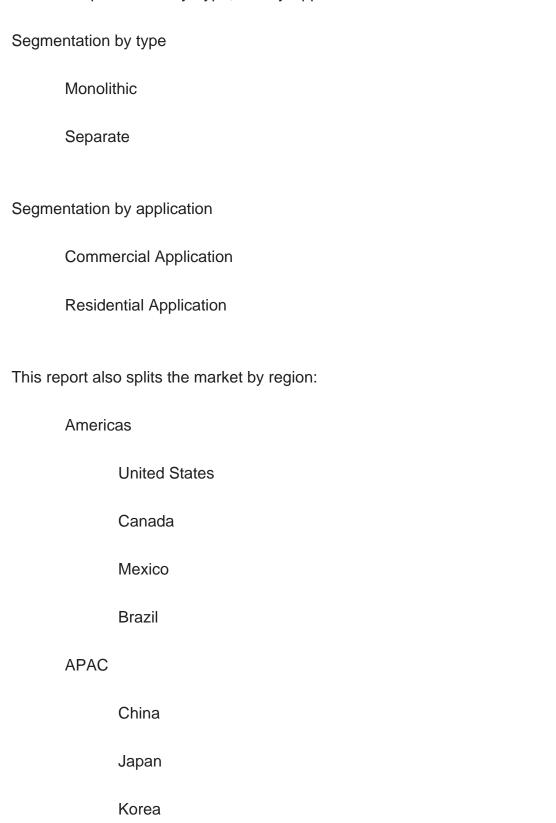
Market Forecasts and Future Outlook: Based on the analysis conducted, the research report provide market forecasts and outlook for the Wall Hung Rimless Toilets industry. This includes projections of market size, growth rates, regional trends, and predictions on technological advancements and policy developments.

Recommendations and Opportunities: The report conclude with recommendations for industry stakeholders, policymakers, and investors. It highlights potential opportunities for market players to capitalize on emerging trends, overcome challenges, and contribute to the growth and development of the Wall Hung Rimless Toilets market.

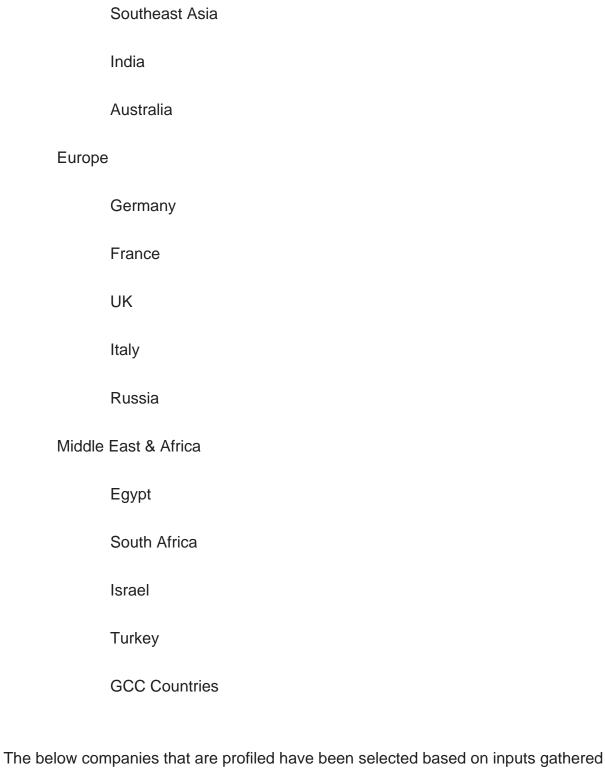


#### Market Segmentation:

Wall Hung Rimless Toilets market is split by Type and by Application. For the period 2019-2030, the growth among segments provides accurate calculations and forecasts for consumption value by Type, and by Application in terms of volume and value.





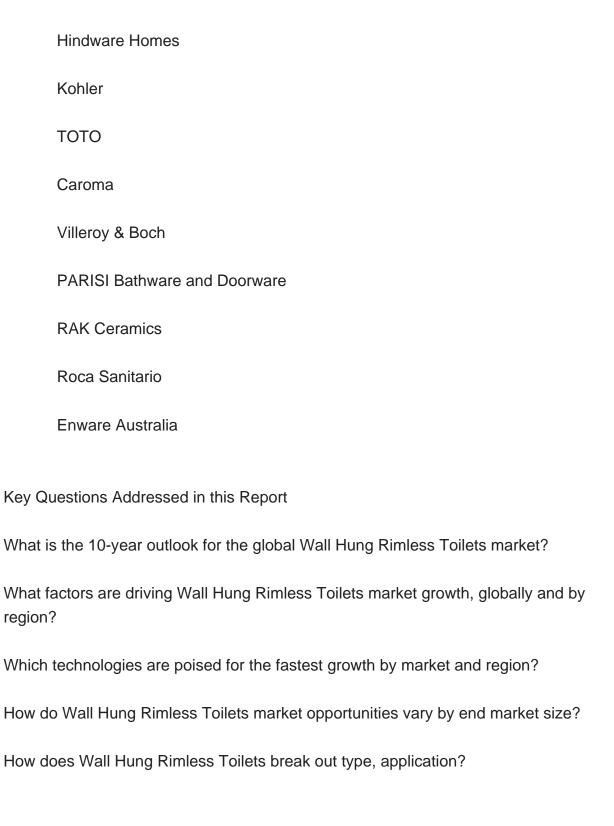


The below companies that are profiled have been selected based on inputs gathered from primary experts and analyzing the company's coverage, product portfolio, its market penetration.

Duravit

Grohe







#### **Contents**

#### 1 SCOPE OF THE REPORT

- 1.1 Market Introduction
- 1.2 Years Considered
- 1.3 Research Objectives
- 1.4 Market Research Methodology
- 1.5 Research Process and Data Source
- 1.6 Economic Indicators
- 1.7 Currency Considered
- 1.8 Market Estimation Caveats

#### **2 EXECUTIVE SUMMARY**

- 2.1 World Market Overview
  - 2.1.1 Global Wall Hung Rimless Toilets Annual Sales 2019-2030
- 2.1.2 World Current & Future Analysis for Wall Hung Rimless Toilets by Geographic Region, 2019, 2023 & 2030
- 2.1.3 World Current & Future Analysis for Wall Hung Rimless Toilets by Country/Region, 2019, 2023 & 2030
- 2.2 Wall Hung Rimless Toilets Segment by Type
  - 2.2.1 Monolithic
  - 2.2.2 Separate
- 2.3 Wall Hung Rimless Toilets Sales by Type
  - 2.3.1 Global Wall Hung Rimless Toilets Sales Market Share by Type (2019-2024)
- 2.3.2 Global Wall Hung Rimless Toilets Revenue and Market Share by Type (2019-2024)
- 2.3.3 Global Wall Hung Rimless Toilets Sale Price by Type (2019-2024)
- 2.4 Wall Hung Rimless Toilets Segment by Application
  - 2.4.1 Commercial Application
  - 2.4.2 Residential Application
- 2.5 Wall Hung Rimless Toilets Sales by Application
  - 2.5.1 Global Wall Hung Rimless Toilets Sale Market Share by Application (2019-2024)
- 2.5.2 Global Wall Hung Rimless Toilets Revenue and Market Share by Application (2019-2024)
  - 2.5.3 Global Wall Hung Rimless Toilets Sale Price by Application (2019-2024)

#### **3 GLOBAL WALL HUNG RIMLESS TOILETS BY COMPANY**



- 3.1 Global Wall Hung Rimless Toilets Breakdown Data by Company
  - 3.1.1 Global Wall Hung Rimless Toilets Annual Sales by Company (2019-2024)
  - 3.1.2 Global Wall Hung Rimless Toilets Sales Market Share by Company (2019-2024)
- 3.2 Global Wall Hung Rimless Toilets Annual Revenue by Company (2019-2024)
  - 3.2.1 Global Wall Hung Rimless Toilets Revenue by Company (2019-2024)
- 3.2.2 Global Wall Hung Rimless Toilets Revenue Market Share by Company (2019-2024)
- 3.3 Global Wall Hung Rimless Toilets Sale Price by Company
- 3.4 Key Manufacturers Wall Hung Rimless Toilets Producing Area Distribution, Sales Area, Product Type
  - 3.4.1 Key Manufacturers Wall Hung Rimless Toilets Product Location Distribution
- 3.4.2 Players Wall Hung Rimless Toilets Products Offered
- 3.5 Market Concentration Rate Analysis
  - 3.5.1 Competition Landscape Analysis
  - 3.5.2 Concentration Ratio (CR3, CR5 and CR10) & (2019-2024)
- 3.6 New Products and Potential Entrants
- 3.7 Mergers & Acquisitions, Expansion

# 4 WORLD HISTORIC REVIEW FOR WALL HUNG RIMLESS TOILETS BY GEOGRAPHIC REGION

- 4.1 World Historic Wall Hung Rimless Toilets Market Size by Geographic Region (2019-2024)
- 4.1.1 Global Wall Hung Rimless Toilets Annual Sales by Geographic Region (2019-2024)
- 4.1.2 Global Wall Hung Rimless Toilets Annual Revenue by Geographic Region (2019-2024)
- 4.2 World Historic Wall Hung Rimless Toilets Market Size by Country/Region (2019-2024)
  - 4.2.1 Global Wall Hung Rimless Toilets Annual Sales by Country/Region (2019-2024)
- 4.2.2 Global Wall Hung Rimless Toilets Annual Revenue by Country/Region (2019-2024)
- 4.3 Americas Wall Hung Rimless Toilets Sales Growth
- 4.4 APAC Wall Hung Rimless Toilets Sales Growth
- 4.5 Europe Wall Hung Rimless Toilets Sales Growth
- 4.6 Middle East & Africa Wall Hung Rimless Toilets Sales Growth

#### **5 AMERICAS**



- 5.1 Americas Wall Hung Rimless Toilets Sales by Country
  - 5.1.1 Americas Wall Hung Rimless Toilets Sales by Country (2019-2024)
  - 5.1.2 Americas Wall Hung Rimless Toilets Revenue by Country (2019-2024)
- 5.2 Americas Wall Hung Rimless Toilets Sales by Type
- 5.3 Americas Wall Hung Rimless Toilets Sales by Application
- 5.4 United States
- 5.5 Canada
- 5.6 Mexico
- 5.7 Brazil

#### 6 APAC

- 6.1 APAC Wall Hung Rimless Toilets Sales by Region
  - 6.1.1 APAC Wall Hung Rimless Toilets Sales by Region (2019-2024)
- 6.1.2 APAC Wall Hung Rimless Toilets Revenue by Region (2019-2024)
- 6.2 APAC Wall Hung Rimless Toilets Sales by Type
- 6.3 APAC Wall Hung Rimless Toilets Sales by Application
- 6.4 China
- 6.5 Japan
- 6.6 South Korea
- 6.7 Southeast Asia
- 6.8 India
- 6.9 Australia
- 6.10 China Taiwan

#### **7 EUROPE**

- 7.1 Europe Wall Hung Rimless Toilets by Country
  - 7.1.1 Europe Wall Hung Rimless Toilets Sales by Country (2019-2024)
  - 7.1.2 Europe Wall Hung Rimless Toilets Revenue by Country (2019-2024)
- 7.2 Europe Wall Hung Rimless Toilets Sales by Type
- 7.3 Europe Wall Hung Rimless Toilets Sales by Application
- 7.4 Germany
- 7.5 France
- 7.6 UK
- 7.7 Italy
- 7.8 Russia



#### **8 MIDDLE EAST & AFRICA**

- 8.1 Middle East & Africa Wall Hung Rimless Toilets by Country
  - 8.1.1 Middle East & Africa Wall Hung Rimless Toilets Sales by Country (2019-2024)
- 8.1.2 Middle East & Africa Wall Hung Rimless Toilets Revenue by Country (2019-2024)
- 8.2 Middle East & Africa Wall Hung Rimless Toilets Sales by Type
- 8.3 Middle East & Africa Wall Hung Rimless Toilets Sales by Application
- 8.4 Egypt
- 8.5 South Africa
- 8.6 Israel
- 8.7 Turkey
- 8.8 GCC Countries

#### 9 MARKET DRIVERS, CHALLENGES AND TRENDS

- 9.1 Market Drivers & Growth Opportunities
- 9.2 Market Challenges & Risks
- 9.3 Industry Trends

#### 10 MANUFACTURING COST STRUCTURE ANALYSIS

- 10.1 Raw Material and Suppliers
- 10.2 Manufacturing Cost Structure Analysis of Wall Hung Rimless Toilets
- 10.3 Manufacturing Process Analysis of Wall Hung Rimless Toilets
- 10.4 Industry Chain Structure of Wall Hung Rimless Toilets

#### 11 MARKETING, DISTRIBUTORS AND CUSTOMER

- 11.1 Sales Channel
  - 11.1.1 Direct Channels
  - 11.1.2 Indirect Channels
- 11.2 Wall Hung Rimless Toilets Distributors
- 11.3 Wall Hung Rimless Toilets Customer

# 12 WORLD FORECAST REVIEW FOR WALL HUNG RIMLESS TOILETS BY GEOGRAPHIC REGION

12.1 Global Wall Hung Rimless Toilets Market Size Forecast by Region



- 12.1.1 Global Wall Hung Rimless Toilets Forecast by Region (2025-2030)
- 12.1.2 Global Wall Hung Rimless Toilets Annual Revenue Forecast by Region (2025-2030)
- 12.2 Americas Forecast by Country
- 12.3 APAC Forecast by Region
- 12.4 Europe Forecast by Country
- 12.5 Middle East & Africa Forecast by Country
- 12.6 Global Wall Hung Rimless Toilets Forecast by Type
- 12.7 Global Wall Hung Rimless Toilets Forecast by Application

#### 13 KEY PLAYERS ANALYSIS

- 13.1 Duravit
  - 13.1.1 Duravit Company Information
  - 13.1.2 Duravit Wall Hung Rimless Toilets Product Portfolios and Specifications
- 13.1.3 Duravit Wall Hung Rimless Toilets Sales, Revenue, Price and Gross Margin (2019-2024)
  - 13.1.4 Duravit Main Business Overview
  - 13.1.5 Duravit Latest Developments
- 13.2 Grohe
  - 13.2.1 Grohe Company Information
  - 13.2.2 Grohe Wall Hung Rimless Toilets Product Portfolios and Specifications
- 13.2.3 Grohe Wall Hung Rimless Toilets Sales, Revenue, Price and Gross Margin (2019-2024)
  - 13.2.4 Grohe Main Business Overview
  - 13.2.5 Grohe Latest Developments
- 13.3 Hindware Homes
  - 13.3.1 Hindware Homes Company Information
- 13.3.2 Hindware Homes Wall Hung Rimless Toilets Product Portfolios and Specifications
- 13.3.3 Hindware Homes Wall Hung Rimless Toilets Sales, Revenue, Price and Gross Margin (2019-2024)
  - 13.3.4 Hindware Homes Main Business Overview
  - 13.3.5 Hindware Homes Latest Developments
- 13.4 Kohler
  - 13.4.1 Kohler Company Information
  - 13.4.2 Kohler Wall Hung Rimless Toilets Product Portfolios and Specifications
- 13.4.3 Kohler Wall Hung Rimless Toilets Sales, Revenue, Price and Gross Margin (2019-2024)



- 13.4.4 Kohler Main Business Overview
- 13.4.5 Kohler Latest Developments
- 13.5 TOTO
  - 13.5.1 TOTO Company Information
- 13.5.2 TOTO Wall Hung Rimless Toilets Product Portfolios and Specifications
- 13.5.3 TOTO Wall Hung Rimless Toilets Sales, Revenue, Price and Gross Margin (2019-2024)
  - 13.5.4 TOTO Main Business Overview
  - 13.5.5 TOTO Latest Developments
- 13.6 Caroma
  - 13.6.1 Caroma Company Information
  - 13.6.2 Caroma Wall Hung Rimless Toilets Product Portfolios and Specifications
- 13.6.3 Caroma Wall Hung Rimless Toilets Sales, Revenue, Price and Gross Margin (2019-2024)
  - 13.6.4 Caroma Main Business Overview
  - 13.6.5 Caroma Latest Developments
- 13.7 Villeroy & Boch
  - 13.7.1 Villeroy & Boch Company Information
  - 13.7.2 Villeroy & Boch Wall Hung Rimless Toilets Product Portfolios and Specifications
- 13.7.3 Villeroy & Boch Wall Hung Rimless Toilets Sales, Revenue, Price and Gross Margin (2019-2024)
  - 13.7.4 Villeroy & Boch Main Business Overview
  - 13.7.5 Villeroy & Boch Latest Developments
- 13.8 PARISI Bathware and Doorware
  - 13.8.1 PARISI Bathware and Doorware Company Information
- 13.8.2 PARISI Bathware and Doorware Wall Hung Rimless Toilets Product Portfolios and Specifications
- 13.8.3 PARISI Bathware and Doorware Wall Hung Rimless Toilets Sales, Revenue, Price and Gross Margin (2019-2024)
  - 13.8.4 PARISI Bathware and Doorware Main Business Overview
- 13.8.5 PARISI Bathware and Doorware Latest Developments
- 13.9 RAK Ceramics
  - 13.9.1 RAK Ceramics Company Information
  - 13.9.2 RAK Ceramics Wall Hung Rimless Toilets Product Portfolios and Specifications
- 13.9.3 RAK Ceramics Wall Hung Rimless Toilets Sales, Revenue, Price and Gross Margin (2019-2024)
  - 13.9.4 RAK Ceramics Main Business Overview
  - 13.9.5 RAK Ceramics Latest Developments
- 13.10 Roca Sanitario



- 13.10.1 Roca Sanitario Company Information
- 13.10.2 Roca Sanitario Wall Hung Rimless Toilets Product Portfolios and Specifications
- 13.10.3 Roca Sanitario Wall Hung Rimless Toilets Sales, Revenue, Price and Gross Margin (2019-2024)
  - 13.10.4 Roca Sanitario Main Business Overview
  - 13.10.5 Roca Sanitario Latest Developments
- 13.11 Enware Australia
  - 13.11.1 Enware Australia Company Information
- 13.11.2 Enware Australia Wall Hung Rimless Toilets Product Portfolios and Specifications
- 13.11.3 Enware Australia Wall Hung Rimless Toilets Sales, Revenue, Price and Gross Margin (2019-2024)
  - 13.11.4 Enware Australia Main Business Overview
  - 13.11.5 Enware Australia Latest Developments

#### 14 RESEARCH FINDINGS AND CONCLUSION



#### **List Of Tables**

#### LIST OF TABLES

- Table 1. Wall Hung Rimless Toilets Annual Sales CAGR by Geographic Region (2019, 2023 & 2030) & (\$ millions)
- Table 2. Wall Hung Rimless Toilets Annual Sales CAGR by Country/Region (2019, 2023 & 2030) & (\$ millions)
- Table 3. Major Players of Monolithic
- Table 4. Major Players of Separate
- Table 5. Global Wall Hung Rimless Toilets Sales by Type (2019-2024) & (K Units)
- Table 6. Global Wall Hung Rimless Toilets Sales Market Share by Type (2019-2024)
- Table 7. Global Wall Hung Rimless Toilets Revenue by Type (2019-2024) & (\$ million)
- Table 8. Global Wall Hung Rimless Toilets Revenue Market Share by Type (2019-2024)
- Table 9. Global Wall Hung Rimless Toilets Sale Price by Type (2019-2024) & (USD/Unit)
- Table 10. Global Wall Hung Rimless Toilets Sales by Application (2019-2024) & (K Units)
- Table 11. Global Wall Hung Rimless Toilets Sales Market Share by Application (2019-2024)
- Table 12. Global Wall Hung Rimless Toilets Revenue by Application (2019-2024)
- Table 13. Global Wall Hung Rimless Toilets Revenue Market Share by Application (2019-2024)
- Table 14. Global Wall Hung Rimless Toilets Sale Price by Application (2019-2024) & (USD/Unit)
- Table 15. Global Wall Hung Rimless Toilets Sales by Company (2019-2024) & (K Units)
- Table 16. Global Wall Hung Rimless Toilets Sales Market Share by Company (2019-2024)
- Table 17. Global Wall Hung Rimless Toilets Revenue by Company (2019-2024) (\$ Millions)
- Table 18. Global Wall Hung Rimless Toilets Revenue Market Share by Company (2019-2024)
- Table 19. Global Wall Hung Rimless Toilets Sale Price by Company (2019-2024) & (USD/Unit)
- Table 20. Key Manufacturers Wall Hung Rimless Toilets Producing Area Distribution and Sales Area
- Table 21. Players Wall Hung Rimless Toilets Products Offered
- Table 22. Wall Hung Rimless Toilets Concentration Ratio (CR3, CR5 and CR10) & (2019-2024)



- Table 23. New Products and Potential Entrants
- Table 24. Mergers & Acquisitions, Expansion
- Table 25. Global Wall Hung Rimless Toilets Sales by Geographic Region (2019-2024) & (K Units)
- Table 26. Global Wall Hung Rimless Toilets Sales Market Share Geographic Region (2019-2024)
- Table 27. Global Wall Hung Rimless Toilets Revenue by Geographic Region (2019-2024) & (\$ millions)
- Table 28. Global Wall Hung Rimless Toilets Revenue Market Share by Geographic Region (2019-2024)
- Table 29. Global Wall Hung Rimless Toilets Sales by Country/Region (2019-2024) & (K Units)
- Table 30. Global Wall Hung Rimless Toilets Sales Market Share by Country/Region (2019-2024)
- Table 31. Global Wall Hung Rimless Toilets Revenue by Country/Region (2019-2024) & (\$ millions)
- Table 32. Global Wall Hung Rimless Toilets Revenue Market Share by Country/Region (2019-2024)
- Table 33. Americas Wall Hung Rimless Toilets Sales by Country (2019-2024) & (K Units)
- Table 34. Americas Wall Hung Rimless Toilets Sales Market Share by Country (2019-2024)
- Table 35. Americas Wall Hung Rimless Toilets Revenue by Country (2019-2024) & (\$ Millions)
- Table 36. Americas Wall Hung Rimless Toilets Revenue Market Share by Country (2019-2024)
- Table 37. Americas Wall Hung Rimless Toilets Sales by Type (2019-2024) & (K Units)
- Table 38. Americas Wall Hung Rimless Toilets Sales by Application (2019-2024) & (K Units)
- Table 39. APAC Wall Hung Rimless Toilets Sales by Region (2019-2024) & (K Units)
- Table 40. APAC Wall Hung Rimless Toilets Sales Market Share by Region (2019-2024)
- Table 41. APAC Wall Hung Rimless Toilets Revenue by Region (2019-2024) & (\$ Millions)
- Table 42. APAC Wall Hung Rimless Toilets Revenue Market Share by Region (2019-2024)
- Table 43. APAC Wall Hung Rimless Toilets Sales by Type (2019-2024) & (K Units)
- Table 44. APAC Wall Hung Rimless Toilets Sales by Application (2019-2024) & (K Units)
- Table 45. Europe Wall Hung Rimless Toilets Sales by Country (2019-2024) & (K Units)



- Table 46. Europe Wall Hung Rimless Toilets Sales Market Share by Country (2019-2024)
- Table 47. Europe Wall Hung Rimless Toilets Revenue by Country (2019-2024) & (\$ Millions)
- Table 48. Europe Wall Hung Rimless Toilets Revenue Market Share by Country (2019-2024)
- Table 49. Europe Wall Hung Rimless Toilets Sales by Type (2019-2024) & (K Units)
- Table 50. Europe Wall Hung Rimless Toilets Sales by Application (2019-2024) & (K Units)
- Table 51. Middle East & Africa Wall Hung Rimless Toilets Sales by Country (2019-2024) & (K Units)
- Table 52. Middle East & Africa Wall Hung Rimless Toilets Sales Market Share by Country (2019-2024)
- Table 53. Middle East & Africa Wall Hung Rimless Toilets Revenue by Country (2019-2024) & (\$ Millions)
- Table 54. Middle East & Africa Wall Hung Rimless Toilets Revenue Market Share by Country (2019-2024)
- Table 55. Middle East & Africa Wall Hung Rimless Toilets Sales by Type (2019-2024) & (K Units)
- Table 56. Middle East & Africa Wall Hung Rimless Toilets Sales by Application (2019-2024) & (K Units)
- Table 57. Key Market Drivers & Growth Opportunities of Wall Hung Rimless Toilets
- Table 58. Key Market Challenges & Risks of Wall Hung Rimless Toilets
- Table 59. Key Industry Trends of Wall Hung Rimless Toilets
- Table 60. Wall Hung Rimless Toilets Raw Material
- Table 61. Key Suppliers of Raw Materials
- Table 62. Wall Hung Rimless Toilets Distributors List
- Table 63. Wall Hung Rimless Toilets Customer List
- Table 64. Global Wall Hung Rimless Toilets Sales Forecast by Region (2025-2030) & (K Units)
- Table 65. Global Wall Hung Rimless Toilets Revenue Forecast by Region (2025-2030) & (\$ millions)
- Table 66. Americas Wall Hung Rimless Toilets Sales Forecast by Country (2025-2030) & (K Units)
- Table 67. Americas Wall Hung Rimless Toilets Revenue Forecast by Country (2025-2030) & (\$ millions)
- Table 68. APAC Wall Hung Rimless Toilets Sales Forecast by Region (2025-2030) & (K Units)
- Table 69. APAC Wall Hung Rimless Toilets Revenue Forecast by Region (2025-2030)



& (\$ millions)

Table 70. Europe Wall Hung Rimless Toilets Sales Forecast by Country (2025-2030) & (K Units)

Table 71. Europe Wall Hung Rimless Toilets Revenue Forecast by Country (2025-2030) & (\$ millions)

Table 72. Middle East & Africa Wall Hung Rimless Toilets Sales Forecast by Country (2025-2030) & (K Units)

Table 73. Middle East & Africa Wall Hung Rimless Toilets Revenue Forecast by Country (2025-2030) & (\$ millions)

Table 74. Global Wall Hung Rimless Toilets Sales Forecast by Type (2025-2030) & (K Units)

Table 75. Global Wall Hung Rimless Toilets Revenue Forecast by Type (2025-2030) & (\$ Millions)

Table 76. Global Wall Hung Rimless Toilets Sales Forecast by Application (2025-2030) & (K Units)

Table 77. Global Wall Hung Rimless Toilets Revenue Forecast by Application (2025-2030) & (\$ Millions)

Table 78. Duravit Basic Information, Wall Hung Rimless Toilets Manufacturing Base, Sales Area and Its Competitors

Table 79. Duravit Wall Hung Rimless Toilets Product Portfolios and Specifications

Table 80. Duravit Wall Hung Rimless Toilets Sales (K Units), Revenue (\$ Million), Price (USD/Unit) and Gross Margin (2019-2024)

Table 81. Duravit Main Business

Table 82. Duravit Latest Developments

Table 83. Grohe Basic Information, Wall Hung Rimless Toilets Manufacturing Base, Sales Area and Its Competitors

Table 84. Grohe Wall Hung Rimless Toilets Product Portfolios and Specifications

Table 85. Grohe Wall Hung Rimless Toilets Sales (K Units), Revenue (\$ Million), Price (USD/Unit) and Gross Margin (2019-2024)

Table 86. Grohe Main Business

Table 87. Grohe Latest Developments

Table 88. Hindware Homes Basic Information, Wall Hung Rimless Toilets Manufacturing Base, Sales Area and Its Competitors

Table 89. Hindware Homes Wall Hung Rimless Toilets Product Portfolios and Specifications

Table 90. Hindware Homes Wall Hung Rimless Toilets Sales (K Units), Revenue (\$ Million), Price (USD/Unit) and Gross Margin (2019-2024)

Table 91. Hindware Homes Main Business

Table 92. Hindware Homes Latest Developments



Table 93. Kohler Basic Information, Wall Hung Rimless Toilets Manufacturing Base, Sales Area and Its Competitors

Table 94. Kohler Wall Hung Rimless Toilets Product Portfolios and Specifications

Table 95. Kohler Wall Hung Rimless Toilets Sales (K Units), Revenue (\$ Million), Price (USD/Unit) and Gross Margin (2019-2024)

Table 96. Kohler Main Business

Table 97. Kohler Latest Developments

Table 98. TOTO Basic Information, Wall Hung Rimless Toilets Manufacturing Base,

Sales Area and Its Competitors

Table 99. TOTO Wall Hung Rimless Toilets Product Portfolios and Specifications

Table 100. TOTO Wall Hung Rimless Toilets Sales (K Units), Revenue (\$ Million), Price (USD/Unit) and Gross Margin (2019-2024)

Table 101. TOTO Main Business

Table 102. TOTO Latest Developments

Table 103. Caroma Basic Information, Wall Hung Rimless Toilets Manufacturing Base,

Sales Area and Its Competitors

Table 104. Caroma Wall Hung Rimless Toilets Product Portfolios and Specifications

Table 105. Caroma Wall Hung Rimless Toilets Sales (K Units), Revenue (\$ Million),

Price (USD/Unit) and Gross Margin (2019-2024)

Table 106. Caroma Main Business

Table 107. Caroma Latest Developments

Table 108. Villeroy & Boch Basic Information, Wall Hung Rimless Toilets Manufacturing

Base, Sales Area and Its Competitors

Table 109. Villeroy & Boch Wall Hung Rimless Toilets Product Portfolios and Specifications

Table 110. Villeroy & Boch Wall Hung Rimless Toilets Sales (K Units), Revenue (\$

Million), Price (USD/Unit) and Gross Margin (2019-2024)

Table 111. Villeroy & Boch Main Business

Table 112. Villeroy & Boch Latest Developments

Table 113. PARISI Bathware and Doorware Basic Information, Wall Hung Rimless

Toilets Manufacturing Base, Sales Area and Its Competitors

Table 114. PARISI Bathware and Doorware Wall Hung Rimless Toilets Product

Portfolios and Specifications

Table 115. PARISI Bathware and Doorware Wall Hung Rimless Toilets Sales (K Units),

Revenue (\$ Million), Price (USD/Unit) and Gross Margin (2019-2024)

Table 116. PARISI Bathware and Doorware Main Business

Table 117. PARISI Bathware and Doorware Latest Developments

Table 118. RAK Ceramics Basic Information, Wall Hung Rimless Toilets Manufacturing

Base, Sales Area and Its Competitors



Table 119. RAK Ceramics Wall Hung Rimless Toilets Product Portfolios and Specifications

Table 120. RAK Ceramics Wall Hung Rimless Toilets Sales (K Units), Revenue (\$ Million), Price (USD/Unit) and Gross Margin (2019-2024)

Table 121. RAK Ceramics Main Business

Table 122. RAK Ceramics Latest Developments

Table 123. Roca Sanitario Basic Information, Wall Hung Rimless Toilets Manufacturing Base, Sales Area and Its Competitors

Table 124. Roca Sanitario Wall Hung Rimless Toilets Product Portfolios and Specifications

Table 125. Roca Sanitario Wall Hung Rimless Toilets Sales (K Units), Revenue (\$ Million), Price (USD/Unit) and Gross Margin (2019-2024)

Table 126. Roca Sanitario Main Business

Table 127. Roca Sanitario Latest Developments

Table 128. Enware Australia Basic Information, Wall Hung Rimless Toilets Manufacturing Base, Sales Area and Its Competitors

Table 129. Enware Australia Wall Hung Rimless Toilets Product Portfolios and Specifications

Table 130. Enware Australia Wall Hung Rimless Toilets Sales (K Units), Revenue (\$ Million), Price (USD/Unit) and Gross Margin (2019-2024)

Table 131. Enware Australia Main Business

Table 132. Enware Australia Latest Developments



### **List Of Figures**

#### **LIST OF FIGURES**

- Figure 1. Picture of Wall Hung Rimless Toilets
- Figure 2. Wall Hung Rimless Toilets Report Years Considered
- Figure 3. Research Objectives
- Figure 4. Research Methodology
- Figure 5. Research Process and Data Source
- Figure 6. Global Wall Hung Rimless Toilets Sales Growth Rate 2019-2030 (K Units)
- Figure 7. Global Wall Hung Rimless Toilets Revenue Growth Rate 2019-2030 (\$ Millions)
- Figure 8. Wall Hung Rimless Toilets Sales by Region (2019, 2023 & 2030) & (\$ Millions)
- Figure 9. Product Picture of Monolithic
- Figure 10. Product Picture of Separate
- Figure 11. Global Wall Hung Rimless Toilets Sales Market Share by Type in 2023
- Figure 12. Global Wall Hung Rimless Toilets Revenue Market Share by Type (2019-2024)
- Figure 13. Wall Hung Rimless Toilets Consumed in Commercial Application
- Figure 14. Global Wall Hung Rimless Toilets Market: Commercial Application (2019-2024) & (K Units)
- Figure 15. Wall Hung Rimless Toilets Consumed in Residential Application
- Figure 16. Global Wall Hung Rimless Toilets Market: Residential Application (2019-2024) & (K Units)
- Figure 17. Global Wall Hung Rimless Toilets Sales Market Share by Application (2023)
- Figure 18. Global Wall Hung Rimless Toilets Revenue Market Share by Application in 2023
- Figure 19. Wall Hung Rimless Toilets Sales Market by Company in 2023 (K Units)
- Figure 20. Global Wall Hung Rimless Toilets Sales Market Share by Company in 2023
- Figure 21. Wall Hung Rimless Toilets Revenue Market by Company in 2023 (\$ Million)
- Figure 22. Global Wall Hung Rimless Toilets Revenue Market Share by Company in 2023
- Figure 23. Global Wall Hung Rimless Toilets Sales Market Share by Geographic Region (2019-2024)
- Figure 24. Global Wall Hung Rimless Toilets Revenue Market Share by Geographic Region in 2023
- Figure 25. Americas Wall Hung Rimless Toilets Sales 2019-2024 (K Units)
- Figure 26. Americas Wall Hung Rimless Toilets Revenue 2019-2024 (\$ Millions)
- Figure 27. APAC Wall Hung Rimless Toilets Sales 2019-2024 (K Units)



- Figure 28. APAC Wall Hung Rimless Toilets Revenue 2019-2024 (\$ Millions)
- Figure 29. Europe Wall Hung Rimless Toilets Sales 2019-2024 (K Units)
- Figure 30. Europe Wall Hung Rimless Toilets Revenue 2019-2024 (\$ Millions)
- Figure 31. Middle East & Africa Wall Hung Rimless Toilets Sales 2019-2024 (K Units)
- Figure 32. Middle East & Africa Wall Hung Rimless Toilets Revenue 2019-2024 (\$ Millions)
- Figure 33. Americas Wall Hung Rimless Toilets Sales Market Share by Country in 2023
- Figure 34. Americas Wall Hung Rimless Toilets Revenue Market Share by Country in 2023
- Figure 35. Americas Wall Hung Rimless Toilets Sales Market Share by Type (2019-2024)
- Figure 36. Americas Wall Hung Rimless Toilets Sales Market Share by Application (2019-2024)
- Figure 37. United States Wall Hung Rimless Toilets Revenue Growth 2019-2024 (\$ Millions)
- Figure 38. Canada Wall Hung Rimless Toilets Revenue Growth 2019-2024 (\$ Millions)
- Figure 39. Mexico Wall Hung Rimless Toilets Revenue Growth 2019-2024 (\$ Millions)
- Figure 40. Brazil Wall Hung Rimless Toilets Revenue Growth 2019-2024 (\$ Millions)
- Figure 41. APAC Wall Hung Rimless Toilets Sales Market Share by Region in 2023
- Figure 42. APAC Wall Hung Rimless Toilets Revenue Market Share by Regions in 2023
- Figure 43. APAC Wall Hung Rimless Toilets Sales Market Share by Type (2019-2024)
- Figure 44. APAC Wall Hung Rimless Toilets Sales Market Share by Application (2019-2024)
- Figure 45. China Wall Hung Rimless Toilets Revenue Growth 2019-2024 (\$ Millions)
- Figure 46. Japan Wall Hung Rimless Toilets Revenue Growth 2019-2024 (\$ Millions)
- Figure 47. South Korea Wall Hung Rimless Toilets Revenue Growth 2019-2024 (\$ Millions)
- Figure 48. Southeast Asia Wall Hung Rimless Toilets Revenue Growth 2019-2024 (\$ Millions)
- Figure 49. India Wall Hung Rimless Toilets Revenue Growth 2019-2024 (\$ Millions)
- Figure 50. Australia Wall Hung Rimless Toilets Revenue Growth 2019-2024 (\$ Millions)
- Figure 51. China Taiwan Wall Hung Rimless Toilets Revenue Growth 2019-2024 (\$ Millions)
- Figure 52. Europe Wall Hung Rimless Toilets Sales Market Share by Country in 2023
- Figure 53. Europe Wall Hung Rimless Toilets Revenue Market Share by Country in 2023
- Figure 54. Europe Wall Hung Rimless Toilets Sales Market Share by Type (2019-2024)
- Figure 55. Europe Wall Hung Rimless Toilets Sales Market Share by Application (2019-2024)



- Figure 56. Germany Wall Hung Rimless Toilets Revenue Growth 2019-2024 (\$ Millions)
- Figure 57. France Wall Hung Rimless Toilets Revenue Growth 2019-2024 (\$ Millions)
- Figure 58. UK Wall Hung Rimless Toilets Revenue Growth 2019-2024 (\$ Millions)
- Figure 59. Italy Wall Hung Rimless Toilets Revenue Growth 2019-2024 (\$ Millions)
- Figure 60. Russia Wall Hung Rimless Toilets Revenue Growth 2019-2024 (\$ Millions)
- Figure 61. Middle East & Africa Wall Hung Rimless Toilets Sales Market Share by Country in 2023
- Figure 62. Middle East & Africa Wall Hung Rimless Toilets Revenue Market Share by Country in 2023
- Figure 63. Middle East & Africa Wall Hung Rimless Toilets Sales Market Share by Type (2019-2024)
- Figure 64. Middle East & Africa Wall Hung Rimless Toilets Sales Market Share by Application (2019-2024)
- Figure 65. Egypt Wall Hung Rimless Toilets Revenue Growth 2019-2024 (\$ Millions)
- Figure 66. South Africa Wall Hung Rimless Toilets Revenue Growth 2019-2024 (\$ Millions)
- Figure 67. Israel Wall Hung Rimless Toilets Revenue Growth 2019-2024 (\$ Millions)
- Figure 68. Turkey Wall Hung Rimless Toilets Revenue Growth 2019-2024 (\$ Millions)
- Figure 69. GCC Country Wall Hung Rimless Toilets Revenue Growth 2019-2024 (\$ Millions)
- Figure 70. Manufacturing Cost Structure Analysis of Wall Hung Rimless Toilets in 2023
- Figure 71. Manufacturing Process Analysis of Wall Hung Rimless Toilets
- Figure 72. Industry Chain Structure of Wall Hung Rimless Toilets
- Figure 73. Channels of Distribution
- Figure 74. Global Wall Hung Rimless Toilets Sales Market Forecast by Region (2025-2030)
- Figure 75. Global Wall Hung Rimless Toilets Revenue Market Share Forecast by Region (2025-2030)
- Figure 76. Global Wall Hung Rimless Toilets Sales Market Share Forecast by Type (2025-2030)
- Figure 77. Global Wall Hung Rimless Toilets Revenue Market Share Forecast by Type (2025-2030)
- Figure 78. Global Wall Hung Rimless Toilets Sales Market Share Forecast by Application (2025-2030)
- Figure 79. Global Wall Hung Rimless Toilets Revenue Market Share Forecast by Application (2025-2030)



#### I would like to order

Product name: Global Wall Hung Rimless Toilets Market Growth 2024-2030

Product link: https://marketpublishers.com/r/G2992F644A76EN.html

Price: US\$ 3,660.00 (Single User License / Electronic Delivery)

If you want to order Corporate License or Hard Copy, please, contact our Customer

Service:

info@marketpublishers.com

### **Payment**

To pay by Credit Card (Visa, MasterCard, American Express, PayPal), please, click button on product page <a href="https://marketpublishers.com/r/G2992F644A76EN.html">https://marketpublishers.com/r/G2992F644A76EN.html</a>

To pay by Wire Transfer, please, fill in your contact details in the form below:

First name:	
Last name:	
Email:	
Company:	
Address:	
City:	
Zip code:	
Country:	
Tel:	
Fax:	
Your message:	
	**All fields are required
	Custumer signature

Please, note that by ordering from marketpublishers.com you are agreeing to our Terms & Conditions at <a href="https://marketpublishers.com/docs/terms.html">https://marketpublishers.com/docs/terms.html</a>

To place an order via fax simply print this form, fill in the information below and fax the completed form to +44 20 7900 3970