

Global Wall Exhaust Fans Market Growth 2023-2029

https://marketpublishers.com/r/G013D9CF5B94EN.html

Date: August 2023

Pages: 113

Price: US\$ 3,660.00 (Single User License)

ID: G013D9CF5B94EN

Abstracts

The report requires updating with new data and is sent in 48 hours after order is placed.

According to our (LP Info Research) latest study, the global Wall Exhaust Fans market size was valued at US\$ 141.8 million in 2022. With growing demand in downstream market and recovery from influence of COVID-19 and the Russia-Ukraine War, the Wall Exhaust Fans is forecast to a readjusted size of US\$ 178.3 million by 2029 with a CAGR of 3.3% during review period.

The research report highlights the growth potential of the global Wall Exhaust Fans market. With recovery from influence of COVID-19 and the Russia-Ukraine War, Wall Exhaust Fans are expected to show stable growth in the future market. However, product differentiation, reducing costs, and supply chain optimization remain crucial for the widespread adoption of Wall Exhaust Fans. Market players need to invest in research and development, forge strategic partnerships, and align their offerings with evolving consumer preferences to capitalize on the immense opportunities presented by the Wall Exhaust Fans market.

Key Features:

The report on Wall Exhaust Fans market reflects various aspects and provide valuable insights into the industry.

Market Size and Growth: The research report provide an overview of the current size and growth of the Wall Exhaust Fans market. It may include historical data, market segmentation by Type (e.g., Axial Exhaust Fans, Centrifugal Exhaust Fans), and regional breakdowns.

Market Drivers and Challenges: The report can identify and analyse the factors driving



the growth of the Wall Exhaust Fans market, such as government regulations, environmental concerns, technological advancements, and changing consumer preferences. It can also highlight the challenges faced by the industry, including infrastructure limitations, range anxiety, and high upfront costs.

Competitive Landscape: The research report provides analysis of the competitive landscape within the Wall Exhaust Fans market. It includes profiles of key players, their market share, strategies, and product offerings. The report can also highlight emerging players and their potential impact on the market.

Technological Developments: The research report can delve into the latest technological developments in the Wall Exhaust Fans industry. This include advancements in Wall Exhaust Fans technology, Wall Exhaust Fans new entrants, Wall Exhaust Fans new investment, and other innovations that are shaping the future of Wall Exhaust Fans.

Downstream Procumbent Preference: The report can shed light on customer procumbent behaviour and adoption trends in the Wall Exhaust Fans market. It includes factors influencing customer 'purchasing decisions, preferences for Wall Exhaust Fans product.

Government Policies and Incentives: The research report analyse the impact of government policies and incentives on the Wall Exhaust Fans market. This may include an assessment of regulatory frameworks, subsidies, tax incentives, and other measures aimed at promoting Wall Exhaust Fans market. The report also evaluates the effectiveness of these policies in driving market growth.

Environmental Impact and Sustainability: The research report assess the environmental impact and sustainability aspects of the Wall Exhaust Fans market.

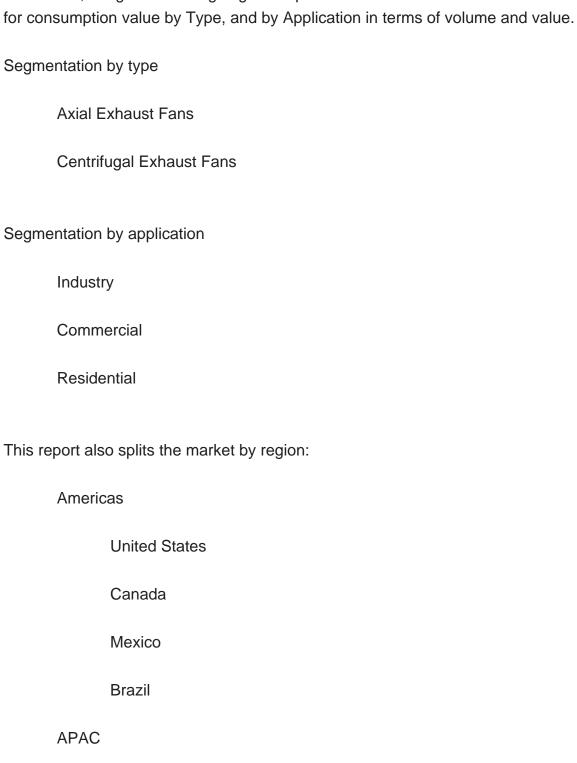
Market Forecasts and Future Outlook: Based on the analysis conducted, the research report provide market forecasts and outlook for the Wall Exhaust Fans industry. This includes projections of market size, growth rates, regional trends, and predictions on technological advancements and policy developments.

Recommendations and Opportunities: The report conclude with recommendations for industry stakeholders, policymakers, and investors. It highlights potential opportunities for market players to capitalize on emerging trends, overcome challenges, and contribute to the growth and development of the Wall Exhaust Fans market.



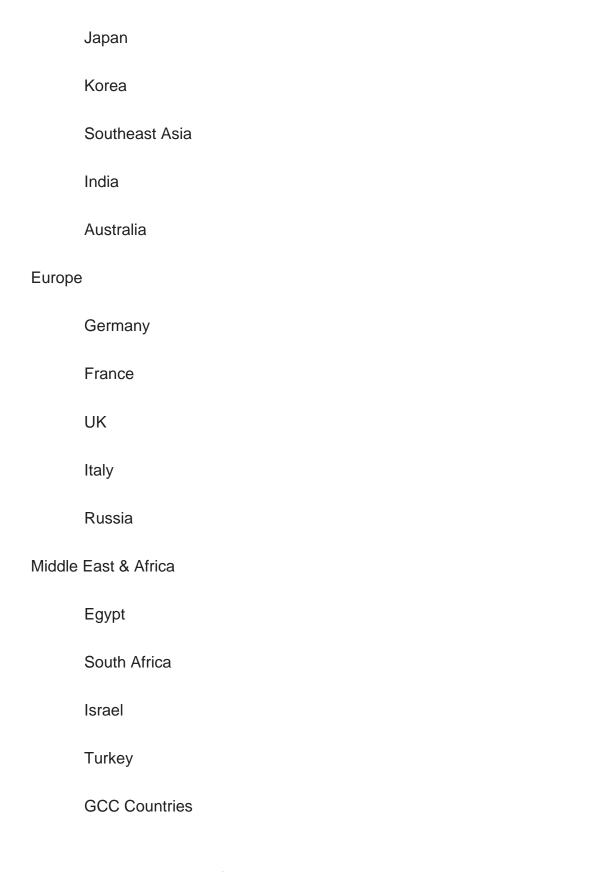
Market Segmentation:

Wall Exhaust Fans market is split by Type and by Application. For the period 2018-2029, the growth among segments provides accurate calculations and forecasts for consumption value by Type, and by Application in terms of volume and value.



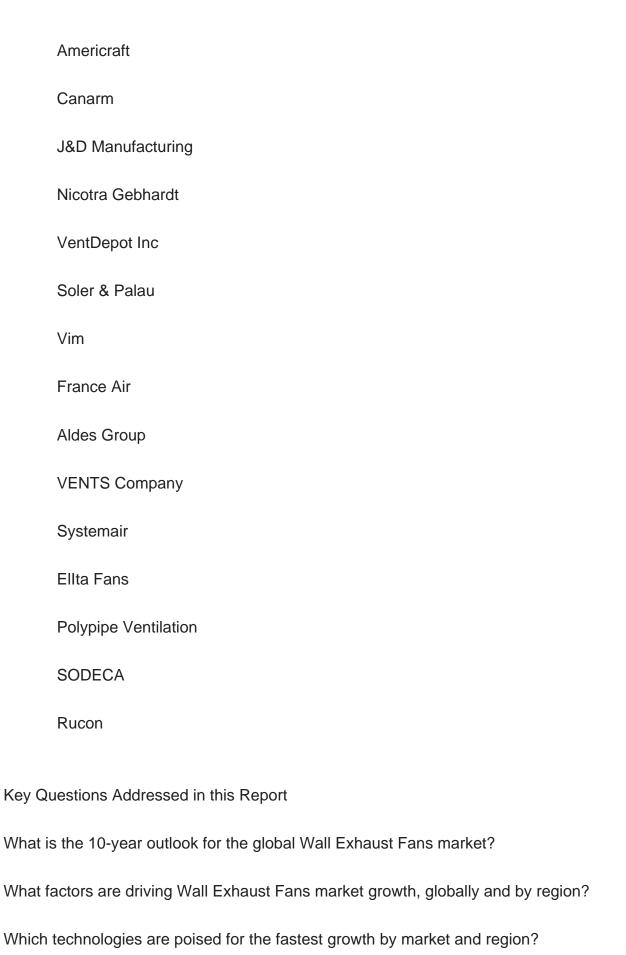
China





The below companies that are profiled have been selected based on inputs gathered from primary experts and analyzing the company's coverage, product portfolio, its market penetration.







How do Wall Exhaust Fans market opportunities vary by end market size?

How does Wall Exhaust Fans break out type, application?

What are the influences of COVID-19 and Russia-Ukraine war?



Contents

1 SCOPE OF THE REPORT

- 1.1 Market Introduction
- 1.2 Years Considered
- 1.3 Research Objectives
- 1.4 Market Research Methodology
- 1.5 Research Process and Data Source
- 1.6 Economic Indicators
- 1.7 Currency Considered
- 1.8 Market Estimation Caveats

2 EXECUTIVE SUMMARY

- 2.1 World Market Overview
 - 2.1.1 Global Wall Exhaust Fans Annual Sales 2018-2029
- 2.1.2 World Current & Future Analysis for Wall Exhaust Fans by Geographic Region, 2018, 2022 & 2029
- 2.1.3 World Current & Future Analysis for Wall Exhaust Fans by Country/Region, 2018, 2022 & 2029
- 2.2 Wall Exhaust Fans Segment by Type
 - 2.2.1 Axial Exhaust Fans
 - 2.2.2 Centrifugal Exhaust Fans
- 2.3 Wall Exhaust Fans Sales by Type
 - 2.3.1 Global Wall Exhaust Fans Sales Market Share by Type (2018-2023)
 - 2.3.2 Global Wall Exhaust Fans Revenue and Market Share by Type (2018-2023)
 - 2.3.3 Global Wall Exhaust Fans Sale Price by Type (2018-2023)
- 2.4 Wall Exhaust Fans Segment by Application
 - 2.4.1 Industry
 - 2.4.2 Commercial
 - 2.4.3 Residential
- 2.5 Wall Exhaust Fans Sales by Application
 - 2.5.1 Global Wall Exhaust Fans Sale Market Share by Application (2018-2023)
- 2.5.2 Global Wall Exhaust Fans Revenue and Market Share by Application (2018-2023)
 - 2.5.3 Global Wall Exhaust Fans Sale Price by Application (2018-2023)

3 GLOBAL WALL EXHAUST FANS BY COMPANY



- 3.1 Global Wall Exhaust Fans Breakdown Data by Company
 - 3.1.1 Global Wall Exhaust Fans Annual Sales by Company (2018-2023)
 - 3.1.2 Global Wall Exhaust Fans Sales Market Share by Company (2018-2023)
- 3.2 Global Wall Exhaust Fans Annual Revenue by Company (2018-2023)
 - 3.2.1 Global Wall Exhaust Fans Revenue by Company (2018-2023)
 - 3.2.2 Global Wall Exhaust Fans Revenue Market Share by Company (2018-2023)
- 3.3 Global Wall Exhaust Fans Sale Price by Company
- 3.4 Key Manufacturers Wall Exhaust Fans Producing Area Distribution, Sales Area, Product Type
- 3.4.1 Key Manufacturers Wall Exhaust Fans Product Location Distribution
- 3.4.2 Players Wall Exhaust Fans Products Offered
- 3.5 Market Concentration Rate Analysis
 - 3.5.1 Competition Landscape Analysis
 - 3.5.2 Concentration Ratio (CR3, CR5 and CR10) & (2018-2023)
- 3.6 New Products and Potential Entrants
- 3.7 Mergers & Acquisitions, Expansion

4 WORLD HISTORIC REVIEW FOR WALL EXHAUST FANS BY GEOGRAPHIC REGION

- 4.1 World Historic Wall Exhaust Fans Market Size by Geographic Region (2018-2023)
- 4.1.1 Global Wall Exhaust Fans Annual Sales by Geographic Region (2018-2023)
- 4.1.2 Global Wall Exhaust Fans Annual Revenue by Geographic Region (2018-2023)
- 4.2 World Historic Wall Exhaust Fans Market Size by Country/Region (2018-2023)
 - 4.2.1 Global Wall Exhaust Fans Annual Sales by Country/Region (2018-2023)
 - 4.2.2 Global Wall Exhaust Fans Annual Revenue by Country/Region (2018-2023)
- 4.3 Americas Wall Exhaust Fans Sales Growth
- 4.4 APAC Wall Exhaust Fans Sales Growth
- 4.5 Europe Wall Exhaust Fans Sales Growth
- 4.6 Middle East & Africa Wall Exhaust Fans Sales Growth

5 AMERICAS

- 5.1 Americas Wall Exhaust Fans Sales by Country
 - 5.1.1 Americas Wall Exhaust Fans Sales by Country (2018-2023)
 - 5.1.2 Americas Wall Exhaust Fans Revenue by Country (2018-2023)
- 5.2 Americas Wall Exhaust Fans Sales by Type
- 5.3 Americas Wall Exhaust Fans Sales by Application



- 5.4 United States
- 5.5 Canada
- 5.6 Mexico
- 5.7 Brazil

6 APAC

- 6.1 APAC Wall Exhaust Fans Sales by Region
 - 6.1.1 APAC Wall Exhaust Fans Sales by Region (2018-2023)
 - 6.1.2 APAC Wall Exhaust Fans Revenue by Region (2018-2023)
- 6.2 APAC Wall Exhaust Fans Sales by Type
- 6.3 APAC Wall Exhaust Fans Sales by Application
- 6.4 China
- 6.5 Japan
- 6.6 South Korea
- 6.7 Southeast Asia
- 6.8 India
- 6.9 Australia
- 6.10 China Taiwan

7 EUROPE

- 7.1 Europe Wall Exhaust Fans by Country
 - 7.1.1 Europe Wall Exhaust Fans Sales by Country (2018-2023)
 - 7.1.2 Europe Wall Exhaust Fans Revenue by Country (2018-2023)
- 7.2 Europe Wall Exhaust Fans Sales by Type
- 7.3 Europe Wall Exhaust Fans Sales by Application
- 7.4 Germany
- 7.5 France
- 7.6 UK
- 7.7 Italy
- 7.8 Russia

8 MIDDLE EAST & AFRICA

- 8.1 Middle East & Africa Wall Exhaust Fans by Country
 - 8.1.1 Middle East & Africa Wall Exhaust Fans Sales by Country (2018-2023)
 - 8.1.2 Middle East & Africa Wall Exhaust Fans Revenue by Country (2018-2023)
- 8.2 Middle East & Africa Wall Exhaust Fans Sales by Type



- 8.3 Middle East & Africa Wall Exhaust Fans Sales by Application
- 8.4 Egypt
- 8.5 South Africa
- 8.6 Israel
- 8.7 Turkey
- 8.8 GCC Countries

9 MARKET DRIVERS, CHALLENGES AND TRENDS

- 9.1 Market Drivers & Growth Opportunities
- 9.2 Market Challenges & Risks
- 9.3 Industry Trends

10 MANUFACTURING COST STRUCTURE ANALYSIS

- 10.1 Raw Material and Suppliers
- 10.2 Manufacturing Cost Structure Analysis of Wall Exhaust Fans
- 10.3 Manufacturing Process Analysis of Wall Exhaust Fans
- 10.4 Industry Chain Structure of Wall Exhaust Fans

11 MARKETING, DISTRIBUTORS AND CUSTOMER

- 11.1 Sales Channel
 - 11.1.1 Direct Channels
 - 11.1.2 Indirect Channels
- 11.2 Wall Exhaust Fans Distributors
- 11.3 Wall Exhaust Fans Customer

12 WORLD FORECAST REVIEW FOR WALL EXHAUST FANS BY GEOGRAPHIC REGION

- 12.1 Global Wall Exhaust Fans Market Size Forecast by Region
 - 12.1.1 Global Wall Exhaust Fans Forecast by Region (2024-2029)
 - 12.1.2 Global Wall Exhaust Fans Annual Revenue Forecast by Region (2024-2029)
- 12.2 Americas Forecast by Country
- 12.3 APAC Forecast by Region
- 12.4 Europe Forecast by Country
- 12.5 Middle East & Africa Forecast by Country
- 12.6 Global Wall Exhaust Fans Forecast by Type



12.7 Global Wall Exhaust Fans Forecast by Application

13 KEY PLAYERS ANALYSIS

- 13.1 Americraft
- 13.1.1 Americaaft Company Information
- 13.1.2 Americraft Wall Exhaust Fans Product Portfolios and Specifications
- 13.1.3 Americraft Wall Exhaust Fans Sales, Revenue, Price and Gross Margin (2018-2023)
 - 13.1.4 Americraft Main Business Overview
 - 13.1.5 Americaaft Latest Developments
- 13.2 Canarm
- 13.2.1 Canarm Company Information
- 13.2.2 Canarm Wall Exhaust Fans Product Portfolios and Specifications
- 13.2.3 Canarm Wall Exhaust Fans Sales, Revenue, Price and Gross Margin (2018-2023)
 - 13.2.4 Canarm Main Business Overview
 - 13.2.5 Canarm Latest Developments
- 13.3 J&D Manufacturing
 - 13.3.1 J&D Manufacturing Company Information
 - 13.3.2 J&D Manufacturing Wall Exhaust Fans Product Portfolios and Specifications
- 13.3.3 J&D Manufacturing Wall Exhaust Fans Sales, Revenue, Price and Gross Margin (2018-2023)
 - 13.3.4 J&D Manufacturing Main Business Overview
 - 13.3.5 J&D Manufacturing Latest Developments
- 13.4 Nicotra Gebhardt
 - 13.4.1 Nicotra Gebhardt Company Information
 - 13.4.2 Nicotra Gebhardt Wall Exhaust Fans Product Portfolios and Specifications
- 13.4.3 Nicotra Gebhardt Wall Exhaust Fans Sales, Revenue, Price and Gross Margin (2018-2023)
 - 13.4.4 Nicotra Gebhardt Main Business Overview
 - 13.4.5 Nicotra Gebhardt Latest Developments
- 13.5 VentDepot Inc
 - 13.5.1 VentDepot Inc Company Information
 - 13.5.2 VentDepot Inc Wall Exhaust Fans Product Portfolios and Specifications
- 13.5.3 VentDepot Inc Wall Exhaust Fans Sales, Revenue, Price and Gross Margin (2018-2023)
 - 13.5.4 VentDepot Inc Main Business Overview
 - 13.5.5 VentDepot Inc Latest Developments



- 13.6 Soler & Palau
 - 13.6.1 Soler & Palau Company Information
 - 13.6.2 Soler & Palau Wall Exhaust Fans Product Portfolios and Specifications
- 13.6.3 Soler & Palau Wall Exhaust Fans Sales, Revenue, Price and Gross Margin (2018-2023)
 - 13.6.4 Soler & Palau Main Business Overview
 - 13.6.5 Soler & Palau Latest Developments
- 13.7 Vim
 - 13.7.1 Vim Company Information
 - 13.7.2 Vim Wall Exhaust Fans Product Portfolios and Specifications
 - 13.7.3 Vim Wall Exhaust Fans Sales, Revenue, Price and Gross Margin (2018-2023)
 - 13.7.4 Vim Main Business Overview
 - 13.7.5 Vim Latest Developments
- 13.8 France Air
 - 13.8.1 France Air Company Information
 - 13.8.2 France Air Wall Exhaust Fans Product Portfolios and Specifications
- 13.8.3 France Air Wall Exhaust Fans Sales, Revenue, Price and Gross Margin (2018-2023)
 - 13.8.4 France Air Main Business Overview
 - 13.8.5 France Air Latest Developments
- 13.9 Aldes Group
 - 13.9.1 Aldes Group Company Information
 - 13.9.2 Aldes Group Wall Exhaust Fans Product Portfolios and Specifications
- 13.9.3 Aldes Group Wall Exhaust Fans Sales, Revenue, Price and Gross Margin (2018-2023)
 - 13.9.4 Aldes Group Main Business Overview
 - 13.9.5 Aldes Group Latest Developments
- 13.10 VENTS Company
 - 13.10.1 VENTS Company Company Information
 - 13.10.2 VENTS Company Wall Exhaust Fans Product Portfolios and Specifications
- 13.10.3 VENTS Company Wall Exhaust Fans Sales, Revenue, Price and Gross Margin (2018-2023)
 - 13.10.4 VENTS Company Main Business Overview
 - 13.10.5 VENTS Company Latest Developments
- 13.11 Systemair
 - 13.11.1 Systemair Company Information
 - 13.11.2 Systemair Wall Exhaust Fans Product Portfolios and Specifications
- 13.11.3 Systemair Wall Exhaust Fans Sales, Revenue, Price and Gross Margin (2018-2023)



- 13.11.4 Systemair Main Business Overview
- 13.11.5 Systemair Latest Developments
- 13.12 Ellta Fans
 - 13.12.1 Ellta Fans Company Information
 - 13.12.2 Ellta Fans Wall Exhaust Fans Product Portfolios and Specifications
- 13.12.3 Ellta Fans Wall Exhaust Fans Sales, Revenue, Price and Gross Margin (2018-2023)
 - 13.12.4 Ellta Fans Main Business Overview
 - 13.12.5 Ellta Fans Latest Developments
- 13.13 Polypipe Ventilation
- 13.13.1 Polypipe Ventilation Company Information
- 13.13.2 Polypipe Ventilation Wall Exhaust Fans Product Portfolios and Specifications
- 13.13.3 Polypipe Ventilation Wall Exhaust Fans Sales, Revenue, Price and Gross Margin (2018-2023)
 - 13.13.4 Polypipe Ventilation Main Business Overview
 - 13.13.5 Polypipe Ventilation Latest Developments
- 13.14 SODECA
 - 13.14.1 SODECA Company Information
 - 13.14.2 SODECA Wall Exhaust Fans Product Portfolios and Specifications
- 13.14.3 SODECA Wall Exhaust Fans Sales, Revenue, Price and Gross Margin (2018-2023)
 - 13.14.4 SODECA Main Business Overview
 - 13.14.5 SODECA Latest Developments
- 13.15 Rucon
 - 13.15.1 Rucon Company Information
 - 13.15.2 Rucon Wall Exhaust Fans Product Portfolios and Specifications
- 13.15.3 Rucon Wall Exhaust Fans Sales, Revenue, Price and Gross Margin (2018-2023)
 - 13.15.4 Rucon Main Business Overview
 - 13.15.5 Rucon Latest Developments

14 RESEARCH FINDINGS AND CONCLUSION



List Of Tables

LIST OF TABLES

- Table 1. Wall Exhaust Fans Annual Sales CAGR by Geographic Region (2018, 2022 &
- 2029) & (\$ millions)
- Table 2. Wall Exhaust Fans Annual Sales CAGR by Country/Region (2018, 2022 &
- 2029) & (\$ millions)
- Table 3. Major Players of Axial Exhaust Fans
- Table 4. Major Players of Centrifugal Exhaust Fans
- Table 5. Global Wall Exhaust Fans Sales by Type (2018-2023) & (K Units)
- Table 6. Global Wall Exhaust Fans Sales Market Share by Type (2018-2023)
- Table 7. Global Wall Exhaust Fans Revenue by Type (2018-2023) & (\$ million)
- Table 8. Global Wall Exhaust Fans Revenue Market Share by Type (2018-2023)
- Table 9. Global Wall Exhaust Fans Sale Price by Type (2018-2023) & (US\$/Unit)
- Table 10. Global Wall Exhaust Fans Sales by Application (2018-2023) & (K Units)
- Table 11. Global Wall Exhaust Fans Sales Market Share by Application (2018-2023)
- Table 12. Global Wall Exhaust Fans Revenue by Application (2018-2023)
- Table 13. Global Wall Exhaust Fans Revenue Market Share by Application (2018-2023)
- Table 14. Global Wall Exhaust Fans Sale Price by Application (2018-2023) & (US\$/Unit)
- Table 15. Global Wall Exhaust Fans Sales by Company (2018-2023) & (K Units)
- Table 16. Global Wall Exhaust Fans Sales Market Share by Company (2018-2023)
- Table 17. Global Wall Exhaust Fans Revenue by Company (2018-2023) (\$ Millions)
- Table 18. Global Wall Exhaust Fans Revenue Market Share by Company (2018-2023)
- Table 19. Global Wall Exhaust Fans Sale Price by Company (2018-2023) & (US\$/Unit)
- Table 20. Key Manufacturers Wall Exhaust Fans Producing Area Distribution and Sales Area
- Table 21. Players Wall Exhaust Fans Products Offered
- Table 22. Wall Exhaust Fans Concentration Ratio (CR3, CR5 and CR10) & (2018-2023)
- Table 23. New Products and Potential Entrants
- Table 24. Mergers & Acquisitions, Expansion
- Table 25. Global Wall Exhaust Fans Sales by Geographic Region (2018-2023) & (K Units)
- Table 26. Global Wall Exhaust Fans Sales Market Share Geographic Region (2018-2023)
- Table 27. Global Wall Exhaust Fans Revenue by Geographic Region (2018-2023) & (\$ millions)
- Table 28. Global Wall Exhaust Fans Revenue Market Share by Geographic Region (2018-2023)



- Table 29. Global Wall Exhaust Fans Sales by Country/Region (2018-2023) & (K Units)
- Table 30. Global Wall Exhaust Fans Sales Market Share by Country/Region (2018-2023)
- Table 31. Global Wall Exhaust Fans Revenue by Country/Region (2018-2023) & (\$ millions)
- Table 32. Global Wall Exhaust Fans Revenue Market Share by Country/Region (2018-2023)
- Table 33. Americas Wall Exhaust Fans Sales by Country (2018-2023) & (K Units)
- Table 34. Americas Wall Exhaust Fans Sales Market Share by Country (2018-2023)
- Table 35. Americas Wall Exhaust Fans Revenue by Country (2018-2023) & (\$ Millions)
- Table 36. Americas Wall Exhaust Fans Revenue Market Share by Country (2018-2023)
- Table 37. Americas Wall Exhaust Fans Sales by Type (2018-2023) & (K Units)
- Table 38. Americas Wall Exhaust Fans Sales by Application (2018-2023) & (K Units)
- Table 39. APAC Wall Exhaust Fans Sales by Region (2018-2023) & (K Units)
- Table 40. APAC Wall Exhaust Fans Sales Market Share by Region (2018-2023)
- Table 41. APAC Wall Exhaust Fans Revenue by Region (2018-2023) & (\$ Millions)
- Table 42. APAC Wall Exhaust Fans Revenue Market Share by Region (2018-2023)
- Table 43. APAC Wall Exhaust Fans Sales by Type (2018-2023) & (K Units)
- Table 44. APAC Wall Exhaust Fans Sales by Application (2018-2023) & (K Units)
- Table 45. Europe Wall Exhaust Fans Sales by Country (2018-2023) & (K Units)
- Table 46. Europe Wall Exhaust Fans Sales Market Share by Country (2018-2023)
- Table 47. Europe Wall Exhaust Fans Revenue by Country (2018-2023) & (\$ Millions)
- Table 48. Europe Wall Exhaust Fans Revenue Market Share by Country (2018-2023)
- Table 49. Europe Wall Exhaust Fans Sales by Type (2018-2023) & (K Units)
- Table 50. Europe Wall Exhaust Fans Sales by Application (2018-2023) & (K Units)
- Table 51. Middle East & Africa Wall Exhaust Fans Sales by Country (2018-2023) & (K Units)
- Table 52. Middle East & Africa Wall Exhaust Fans Sales Market Share by Country (2018-2023)
- Table 53. Middle East & Africa Wall Exhaust Fans Revenue by Country (2018-2023) & (\$ Millions)
- Table 54. Middle East & Africa Wall Exhaust Fans Revenue Market Share by Country (2018-2023)
- Table 55. Middle East & Africa Wall Exhaust Fans Sales by Type (2018-2023) & (K Units)
- Table 56. Middle East & Africa Wall Exhaust Fans Sales by Application (2018-2023) & (K Units)
- Table 57. Key Market Drivers & Growth Opportunities of Wall Exhaust Fans
- Table 58. Key Market Challenges & Risks of Wall Exhaust Fans



- Table 59. Key Industry Trends of Wall Exhaust Fans
- Table 60. Wall Exhaust Fans Raw Material
- Table 61. Key Suppliers of Raw Materials
- Table 62. Wall Exhaust Fans Distributors List
- Table 63. Wall Exhaust Fans Customer List
- Table 64. Global Wall Exhaust Fans Sales Forecast by Region (2024-2029) & (K Units)
- Table 65. Global Wall Exhaust Fans Revenue Forecast by Region (2024-2029) & (\$ millions)
- Table 66. Americas Wall Exhaust Fans Sales Forecast by Country (2024-2029) & (K Units)
- Table 67. Americas Wall Exhaust Fans Revenue Forecast by Country (2024-2029) & (\$ millions)
- Table 68. APAC Wall Exhaust Fans Sales Forecast by Region (2024-2029) & (K Units)
- Table 69. APAC Wall Exhaust Fans Revenue Forecast by Region (2024-2029) & (\$ millions)
- Table 70. Europe Wall Exhaust Fans Sales Forecast by Country (2024-2029) & (K Units)
- Table 71. Europe Wall Exhaust Fans Revenue Forecast by Country (2024-2029) & (\$ millions)
- Table 72. Middle East & Africa Wall Exhaust Fans Sales Forecast by Country (2024-2029) & (K Units)
- Table 73. Middle East & Africa Wall Exhaust Fans Revenue Forecast by Country (2024-2029) & (\$ millions)
- Table 74. Global Wall Exhaust Fans Sales Forecast by Type (2024-2029) & (K Units)
- Table 75. Global Wall Exhaust Fans Revenue Forecast by Type (2024-2029) & (\$ Millions)
- Table 76. Global Wall Exhaust Fans Sales Forecast by Application (2024-2029) & (K Units)
- Table 77. Global Wall Exhaust Fans Revenue Forecast by Application (2024-2029) & (\$ Millions)
- Table 78. Americant Basic Information, Wall Exhaust Fans Manufacturing Base, Sales Area and Its Competitors
- Table 79. Americant Wall Exhaust Fans Product Portfolios and Specifications
- Table 80. Americarft Wall Exhaust Fans Sales (K Units), Revenue (\$ Million), Price (US\$/Unit) and Gross Margin (2018-2023)
- Table 81. Americraft Main Business
- Table 82. Americant Latest Developments
- Table 83. Canarm Basic Information, Wall Exhaust Fans Manufacturing Base, Sales Area and Its Competitors



Table 84. Canarm Wall Exhaust Fans Product Portfolios and Specifications

Table 85. Canarm Wall Exhaust Fans Sales (K Units), Revenue (\$ Million), Price

(US\$/Unit) and Gross Margin (2018-2023)

Table 86. Canarm Main Business

Table 87. Canarm Latest Developments

Table 88. J&D Manufacturing Basic Information, Wall Exhaust Fans Manufacturing

Base, Sales Area and Its Competitors

Table 89. J&D Manufacturing Wall Exhaust Fans Product Portfolios and Specifications

Table 90. J&D Manufacturing Wall Exhaust Fans Sales (K Units), Revenue (\$ Million),

Price (US\$/Unit) and Gross Margin (2018-2023)

Table 91. J&D Manufacturing Main Business

Table 92. J&D Manufacturing Latest Developments

Table 93. Nicotra Gebhardt Basic Information, Wall Exhaust Fans Manufacturing Base,

Sales Area and Its Competitors

Table 94. Nicotra Gebhardt Wall Exhaust Fans Product Portfolios and Specifications

Table 95. Nicotra Gebhardt Wall Exhaust Fans Sales (K Units), Revenue (\$ Million),

Price (US\$/Unit) and Gross Margin (2018-2023)

Table 96. Nicotra Gebhardt Main Business

Table 97. Nicotra Gebhardt Latest Developments

Table 98. VentDepot Inc Basic Information, Wall Exhaust Fans Manufacturing Base,

Sales Area and Its Competitors

Table 99. VentDepot Inc Wall Exhaust Fans Product Portfolios and Specifications

Table 100. VentDepot Inc Wall Exhaust Fans Sales (K Units), Revenue (\$ Million), Price

(US\$/Unit) and Gross Margin (2018-2023)

Table 101. VentDepot Inc Main Business

Table 102. VentDepot Inc Latest Developments

Table 103. Soler & Palau Basic Information, Wall Exhaust Fans Manufacturing Base,

Sales Area and Its Competitors

Table 104. Soler & Palau Wall Exhaust Fans Product Portfolios and Specifications

Table 105. Soler & Palau Wall Exhaust Fans Sales (K Units), Revenue (\$ Million), Price

(US\$/Unit) and Gross Margin (2018-2023)

Table 106. Soler & Palau Main Business

Table 107. Soler & Palau Latest Developments

Table 108. Vim Basic Information, Wall Exhaust Fans Manufacturing Base, Sales Area

and Its Competitors

Table 109. Vim Wall Exhaust Fans Product Portfolios and Specifications

Table 110. Vim Wall Exhaust Fans Sales (K Units), Revenue (\$ Million), Price

(US\$/Unit) and Gross Margin (2018-2023)

Table 111. Vim Main Business



Table 112. Vim Latest Developments

Table 113. France Air Basic Information, Wall Exhaust Fans Manufacturing Base, Sales Area and Its Competitors

Table 114. France Air Wall Exhaust Fans Product Portfolios and Specifications

Table 115. France Air Wall Exhaust Fans Sales (K Units), Revenue (\$ Million), Price (US\$/Unit) and Gross Margin (2018-2023)

Table 116. France Air Main Business

Table 117. France Air Latest Developments

Table 118. Aldes Group Basic Information, Wall Exhaust Fans Manufacturing Base,

Sales Area and Its Competitors

Table 119. Aldes Group Wall Exhaust Fans Product Portfolios and Specifications

Table 120. Aldes Group Wall Exhaust Fans Sales (K Units), Revenue (\$ Million), Price (US\$/Unit) and Gross Margin (2018-2023)

Table 121. Aldes Group Main Business

Table 122. Aldes Group Latest Developments

Table 123. VENTS Company Basic Information, Wall Exhaust Fans Manufacturing

Base, Sales Area and Its Competitors

Table 124. VENTS Company Wall Exhaust Fans Product Portfolios and Specifications

Table 125. VENTS Company Wall Exhaust Fans Sales (K Units), Revenue (\$ Million),

Price (US\$/Unit) and Gross Margin (2018-2023)

Table 126. VENTS Company Main Business

Table 127. VENTS Company Latest Developments

Table 128. Systemair Basic Information, Wall Exhaust Fans Manufacturing Base, Sales Area and Its Competitors

Table 129. Systemair Wall Exhaust Fans Product Portfolios and Specifications

Table 130. Systemair Wall Exhaust Fans Sales (K Units), Revenue (\$ Million), Price

(US\$/Unit) and Gross Margin (2018-2023)

Table 131. Systemair Main Business

Table 132. Systemair Latest Developments

Table 133. Ellta Fans Basic Information, Wall Exhaust Fans Manufacturing Base, Sales Area and Its Competitors

Table 134. Ellta Fans Wall Exhaust Fans Product Portfolios and Specifications

Table 135. Ellta Fans Wall Exhaust Fans Sales (K Units), Revenue (\$ Million), Price (US\$/Unit) and Gross Margin (2018-2023)

Table 136. Ellta Fans Main Business

Table 137. Ellta Fans Latest Developments

Table 138. Polypipe Ventilation Basic Information, Wall Exhaust Fans Manufacturing

Base, Sales Area and Its Competitors

Table 139. Polypipe Ventilation Wall Exhaust Fans Product Portfolios and Specifications



Table 140. Polypipe Ventilation Wall Exhaust Fans Sales (K Units), Revenue (\$ Million),

Price (US\$/Unit) and Gross Margin (2018-2023)

Table 141. Polypipe Ventilation Main Business

Table 142. Polypipe Ventilation Latest Developments

Table 143. SODECA Basic Information, Wall Exhaust Fans Manufacturing Base, Sales Area and Its Competitors

Table 144. SODECA Wall Exhaust Fans Product Portfolios and Specifications

Table 145. SODECA Wall Exhaust Fans Sales (K Units), Revenue (\$ Million), Price

(US\$/Unit) and Gross Margin (2018-2023)

Table 146. SODECA Main Business

Table 147. SODECA Latest Developments

Table 148. Rucon Basic Information, Wall Exhaust Fans Manufacturing Base, Sales Area and Its Competitors

Table 149. Rucon Wall Exhaust Fans Product Portfolios and Specifications

Table 150. Rucon Wall Exhaust Fans Sales (K Units), Revenue (\$ Million), Price (US\$/Unit) and Gross Margin (2018-2023)

Table 151. Rucon Main Business

Table 152. Rucon Latest Developments



List Of Figures

LIST OF FIGURES

- Figure 1. Picture of Wall Exhaust Fans
- Figure 2. Wall Exhaust Fans Report Years Considered
- Figure 3. Research Objectives
- Figure 4. Research Methodology
- Figure 5. Research Process and Data Source
- Figure 6. Global Wall Exhaust Fans Sales Growth Rate 2018-2029 (K Units)
- Figure 7. Global Wall Exhaust Fans Revenue Growth Rate 2018-2029 (\$ Millions)
- Figure 8. Wall Exhaust Fans Sales by Region (2018, 2022 & 2029) & (\$ Millions)
- Figure 9. Product Picture of Axial Exhaust Fans
- Figure 10. Product Picture of Centrifugal Exhaust Fans
- Figure 11. Global Wall Exhaust Fans Sales Market Share by Type in 2022
- Figure 12. Global Wall Exhaust Fans Revenue Market Share by Type (2018-2023)
- Figure 13. Wall Exhaust Fans Consumed in Industry
- Figure 14. Global Wall Exhaust Fans Market: Industry (2018-2023) & (K Units)
- Figure 15. Wall Exhaust Fans Consumed in Commercial
- Figure 16. Global Wall Exhaust Fans Market: Commercial (2018-2023) & (K Units)
- Figure 17. Wall Exhaust Fans Consumed in Residential
- Figure 18. Global Wall Exhaust Fans Market: Residential (2018-2023) & (K Units)
- Figure 19. Global Wall Exhaust Fans Sales Market Share by Application (2022)
- Figure 20. Global Wall Exhaust Fans Revenue Market Share by Application in 2022
- Figure 21. Wall Exhaust Fans Sales Market by Company in 2022 (K Units)
- Figure 22. Global Wall Exhaust Fans Sales Market Share by Company in 2022
- Figure 23. Wall Exhaust Fans Revenue Market by Company in 2022 (\$ Million)
- Figure 24. Global Wall Exhaust Fans Revenue Market Share by Company in 2022
- Figure 25. Global Wall Exhaust Fans Sales Market Share by Geographic Region (2018-2023)
- Figure 26. Global Wall Exhaust Fans Revenue Market Share by Geographic Region in 2022
- Figure 27. Americas Wall Exhaust Fans Sales 2018-2023 (K Units)
- Figure 28. Americas Wall Exhaust Fans Revenue 2018-2023 (\$ Millions)
- Figure 29. APAC Wall Exhaust Fans Sales 2018-2023 (K Units)
- Figure 30. APAC Wall Exhaust Fans Revenue 2018-2023 (\$ Millions)
- Figure 31. Europe Wall Exhaust Fans Sales 2018-2023 (K Units)
- Figure 32. Europe Wall Exhaust Fans Revenue 2018-2023 (\$ Millions)
- Figure 33. Middle East & Africa Wall Exhaust Fans Sales 2018-2023 (K Units)



- Figure 34. Middle East & Africa Wall Exhaust Fans Revenue 2018-2023 (\$ Millions)
- Figure 35. Americas Wall Exhaust Fans Sales Market Share by Country in 2022
- Figure 36. Americas Wall Exhaust Fans Revenue Market Share by Country in 2022
- Figure 37. Americas Wall Exhaust Fans Sales Market Share by Type (2018-2023)
- Figure 38. Americas Wall Exhaust Fans Sales Market Share by Application (2018-2023)
- Figure 39. United States Wall Exhaust Fans Revenue Growth 2018-2023 (\$ Millions)
- Figure 40. Canada Wall Exhaust Fans Revenue Growth 2018-2023 (\$ Millions)
- Figure 41. Mexico Wall Exhaust Fans Revenue Growth 2018-2023 (\$ Millions)
- Figure 42. Brazil Wall Exhaust Fans Revenue Growth 2018-2023 (\$ Millions)
- Figure 43. APAC Wall Exhaust Fans Sales Market Share by Region in 2022
- Figure 44. APAC Wall Exhaust Fans Revenue Market Share by Regions in 2022
- Figure 45. APAC Wall Exhaust Fans Sales Market Share by Type (2018-2023)
- Figure 46. APAC Wall Exhaust Fans Sales Market Share by Application (2018-2023)
- Figure 47. China Wall Exhaust Fans Revenue Growth 2018-2023 (\$ Millions)
- Figure 48. Japan Wall Exhaust Fans Revenue Growth 2018-2023 (\$ Millions)
- Figure 49. South Korea Wall Exhaust Fans Revenue Growth 2018-2023 (\$ Millions)
- Figure 50. Southeast Asia Wall Exhaust Fans Revenue Growth 2018-2023 (\$ Millions)
- Figure 51. India Wall Exhaust Fans Revenue Growth 2018-2023 (\$ Millions)
- Figure 52. Australia Wall Exhaust Fans Revenue Growth 2018-2023 (\$ Millions)
- Figure 53. China Taiwan Wall Exhaust Fans Revenue Growth 2018-2023 (\$ Millions)
- Figure 54. Europe Wall Exhaust Fans Sales Market Share by Country in 2022
- Figure 55. Europe Wall Exhaust Fans Revenue Market Share by Country in 2022
- Figure 56. Europe Wall Exhaust Fans Sales Market Share by Type (2018-2023)
- Figure 57. Europe Wall Exhaust Fans Sales Market Share by Application (2018-2023)
- Figure 58. Germany Wall Exhaust Fans Revenue Growth 2018-2023 (\$ Millions)
- Figure 59. France Wall Exhaust Fans Revenue Growth 2018-2023 (\$ Millions)
- Figure 60. UK Wall Exhaust Fans Revenue Growth 2018-2023 (\$ Millions)
- Figure 61. Italy Wall Exhaust Fans Revenue Growth 2018-2023 (\$ Millions)
- Figure 62. Russia Wall Exhaust Fans Revenue Growth 2018-2023 (\$ Millions)
- Figure 63. Middle East & Africa Wall Exhaust Fans Sales Market Share by Country in 2022
- Figure 64. Middle East & Africa Wall Exhaust Fans Revenue Market Share by Country in 2022
- Figure 65. Middle East & Africa Wall Exhaust Fans Sales Market Share by Type (2018-2023)
- Figure 66. Middle East & Africa Wall Exhaust Fans Sales Market Share by Application (2018-2023)
- Figure 67. Egypt Wall Exhaust Fans Revenue Growth 2018-2023 (\$ Millions)
- Figure 68. South Africa Wall Exhaust Fans Revenue Growth 2018-2023 (\$ Millions)



- Figure 69. Israel Wall Exhaust Fans Revenue Growth 2018-2023 (\$ Millions)
- Figure 70. Turkey Wall Exhaust Fans Revenue Growth 2018-2023 (\$ Millions)
- Figure 71. GCC Country Wall Exhaust Fans Revenue Growth 2018-2023 (\$ Millions)
- Figure 72. Manufacturing Cost Structure Analysis of Wall Exhaust Fans in 2022
- Figure 73. Manufacturing Process Analysis of Wall Exhaust Fans
- Figure 74. Industry Chain Structure of Wall Exhaust Fans
- Figure 75. Channels of Distribution
- Figure 76. Global Wall Exhaust Fans Sales Market Forecast by Region (2024-2029)
- Figure 77. Global Wall Exhaust Fans Revenue Market Share Forecast by Region (2024-2029)
- Figure 78. Global Wall Exhaust Fans Sales Market Share Forecast by Type (2024-2029)
- Figure 79. Global Wall Exhaust Fans Revenue Market Share Forecast by Type (2024-2029)
- Figure 80. Global Wall Exhaust Fans Sales Market Share Forecast by Application (2024-2029)
- Figure 81. Global Wall Exhaust Fans Revenue Market Share Forecast by Application (2024-2029)



I would like to order

Product name: Global Wall Exhaust Fans Market Growth 2023-2029

Product link: https://marketpublishers.com/r/G013D9CF5B94EN.html

Price: US\$ 3,660.00 (Single User License / Electronic Delivery)

If you want to order Corporate License or Hard Copy, please, contact our Customer

Service:

info@marketpublishers.com

Payment

First name:

To pay by Credit Card (Visa, MasterCard, American Express, PayPal), please, click button on product page https://marketpublishers.com/r/G013D9CF5B94EN.html

To pay by Wire Transfer, please, fill in your contact details in the form below:

Last name:	
Email:	
Company:	
Address:	
City:	
Zip code:	
Country:	
Tel:	
Fax:	
Your message:	
	**All fields are required
	Custumer signature

Please, note that by ordering from marketpublishers.com you are agreeing to our Terms & Conditions at https://marketpublishers.com/docs/terms.html

To place an order via fax simply print this form, fill in the information below and fax the completed form to +44 20 7900 3970