

# Global Walking Suspenders Market Growth 2024-2030

https://marketpublishers.com/r/G4E5EEBD3741EN.html

Date: June 2024

Pages: 95

Price: US\$ 3,660.00 (Single User License)

ID: G4E5EBD3741EN

# **Abstracts**

The report requires updating with new data and is sent in 48 hours after order is placed.

According to our LPI (LP Information) latest study, the global Walking Suspenders market size was valued at US\$ million in 2023. With growing demand in downstream market, the Walking Suspenders is forecast to a readjusted size of US\$ million by 2030 with a CAGR of % during review period.

The research report highlights the growth potential of the global Walking Suspenders market. Walking Suspenders are expected to show stable growth in the future market. However, product differentiation, reducing costs, and supply chain optimization remain crucial for the widespread adoption of Walking Suspenders. Market players need to invest in research and development, forge strategic partnerships, and align their offerings with evolving consumer preferences to capitalize on the immense opportunities presented by the Walking Suspenders market.

Walking suspender is the medical device which is used to support foot,leg or ankle allowing the person to walk properly.

#### Key Features:

The report on Walking Suspenders market reflects various aspects and provide valuable insights into the industry.

Market Size and Growth: The research report provide an overview of the current size and growth of the Walking Suspenders market. It may include historical data, market segmentation by Type (e.g., Metal Walking Suspenders, Plastic Walking Suspenders), and regional breakdowns.



Market Drivers and Challenges: The report can identify and analyse the factors driving the growth of the Walking Suspenders market, such as government regulations, environmental concerns, technological advancements, and changing consumer preferences. It can also highlight the challenges faced by the industry, including infrastructure limitations, range anxiety, and high upfront costs.

Competitive Landscape: The research report provides analysis of the competitive landscape within the Walking Suspenders market. It includes profiles of key players, their market share, strategies, and product offerings. The report can also highlight emerging players and their potential impact on the market.

Technological Developments: The research report can delve into the latest technological developments in the Walking Suspenders industry. This include advancements in Walking Suspenders technology, Walking Suspenders new entrants, Walking Suspenders new investment, and other innovations that are shaping the future of Walking Suspenders.

Downstream Procumbent Preference: The report can shed light on customer procumbent behaviour and adoption trends in the Walking Suspenders market. It includes factors influencing customer ' purchasing decisions, preferences for Walking Suspenders product.

Government Policies and Incentives: The research report analyse the impact of government policies and incentives on the Walking Suspenders market. This may include an assessment of regulatory frameworks, subsidies, tax incentives, and other measures aimed at promoting Walking Suspenders market. The report also evaluates the effectiveness of these policies in driving market growth.

Environmental Impact and Sustainability: The research report assess the environmental impact and sustainability aspects of the Walking Suspenders market.

Market Forecasts and Future Outlook: Based on the analysis conducted, the research report provide market forecasts and outlook for the Walking Suspenders industry. This includes projections of market size, growth rates, regional trends, and predictions on technological advancements and policy developments.

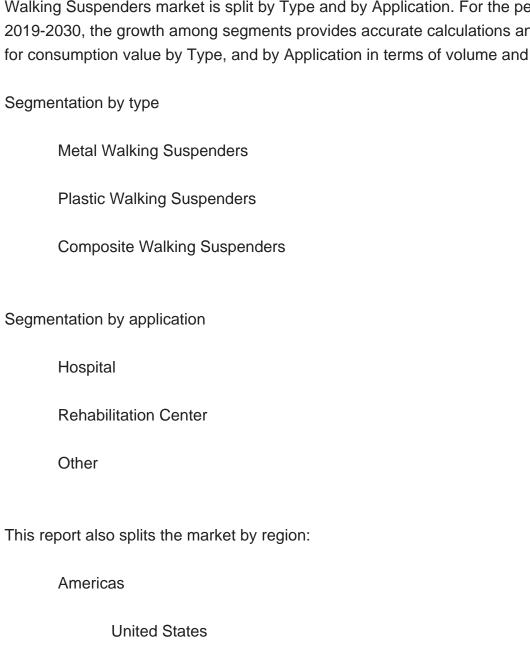
Recommendations and Opportunities: The report conclude with recommendations for industry stakeholders, policymakers, and investors. It highlights potential opportunities for market players to capitalize on emerging trends, overcome challenges, and



contribute to the growth and development of the Walking Suspenders market.

Market Segmentation:

Walking Suspenders market is split by Type and by Application. For the period 2019-2030, the growth among segments provides accurate calculations and forecasts for consumption value by Type, and by Application in terms of volume and value.



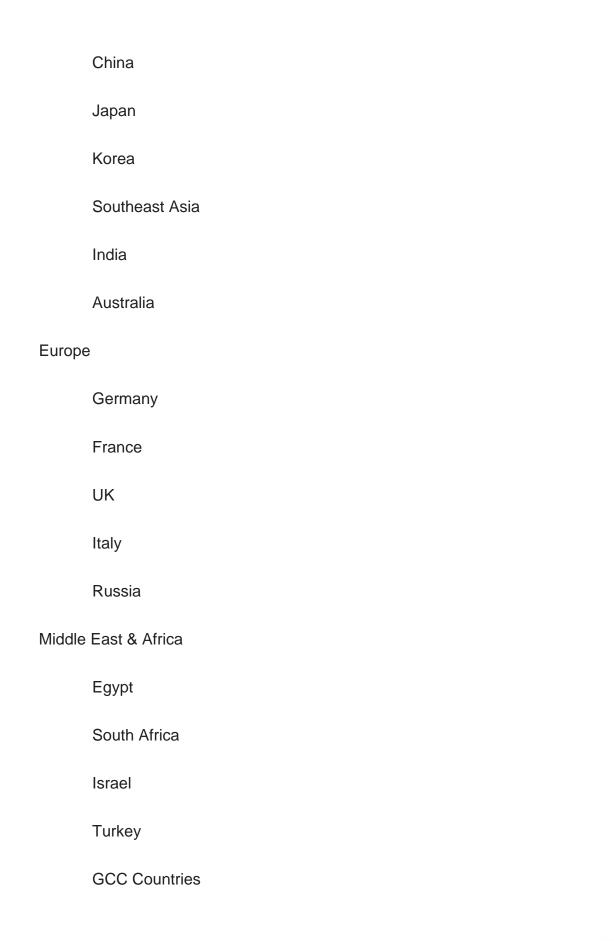
Canada

Mexico

Brazil

**APAC** 

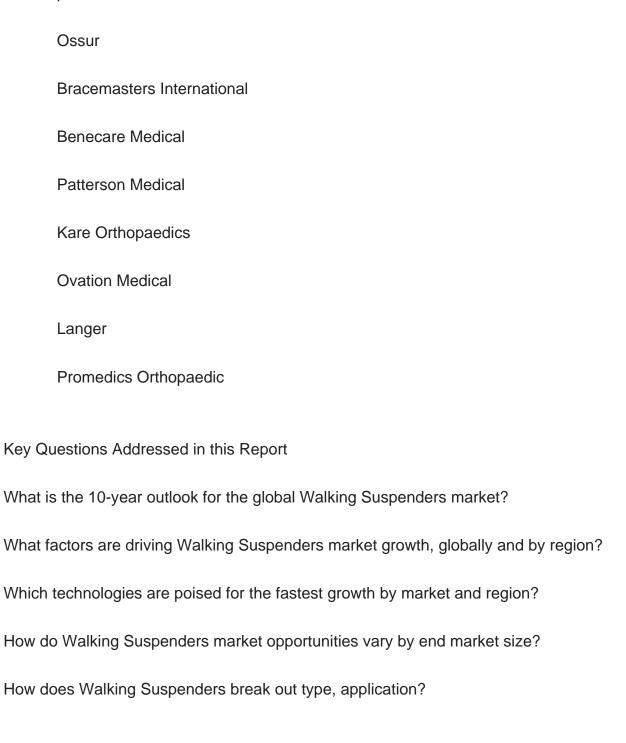




The below companies that are profiled have been selected based on inputs gathered



from primary experts and analyzing the company's coverage, product portfolio, its market penetration.





### **Contents**

#### 1 SCOPE OF THE REPORT

- 1.1 Market Introduction
- 1.2 Years Considered
- 1.3 Research Objectives
- 1.4 Market Research Methodology
- 1.5 Research Process and Data Source
- 1.6 Economic Indicators
- 1.7 Currency Considered
- 1.8 Market Estimation Caveats

#### **2 EXECUTIVE SUMMARY**

- 2.1 World Market Overview
  - 2.1.1 Global Walking Suspenders Annual Sales 2019-2030
- 2.1.2 World Current & Future Analysis for Walking Suspenders by Geographic Region, 2019, 2023 & 2030
- 2.1.3 World Current & Future Analysis for Walking Suspenders by Country/Region, 2019, 2023 & 2030
- 2.2 Walking Suspenders Segment by Type
  - 2.2.1 Metal Walking Suspenders
  - 2.2.2 Plastic Walking Suspenders
  - 2.2.3 Composite Walking Suspenders
- 2.3 Walking Suspenders Sales by Type
  - 2.3.1 Global Walking Suspenders Sales Market Share by Type (2019-2024)
  - 2.3.2 Global Walking Suspenders Revenue and Market Share by Type (2019-2024)
  - 2.3.3 Global Walking Suspenders Sale Price by Type (2019-2024)
- 2.4 Walking Suspenders Segment by Application
  - 2.4.1 Hospital
  - 2.4.2 Rehabilitation Center
  - 2.4.3 Other
- 2.5 Walking Suspenders Sales by Application
  - 2.5.1 Global Walking Suspenders Sale Market Share by Application (2019-2024)
- 2.5.2 Global Walking Suspenders Revenue and Market Share by Application (2019-2024)
  - 2.5.3 Global Walking Suspenders Sale Price by Application (2019-2024)



#### 3 GLOBAL WALKING SUSPENDERS BY COMPANY

- 3.1 Global Walking Suspenders Breakdown Data by Company
  - 3.1.1 Global Walking Suspenders Annual Sales by Company (2019-2024)
  - 3.1.2 Global Walking Suspenders Sales Market Share by Company (2019-2024)
- 3.2 Global Walking Suspenders Annual Revenue by Company (2019-2024)
  - 3.2.1 Global Walking Suspenders Revenue by Company (2019-2024)
- 3.2.2 Global Walking Suspenders Revenue Market Share by Company (2019-2024)
- 3.3 Global Walking Suspenders Sale Price by Company
- 3.4 Key Manufacturers Walking Suspenders Producing Area Distribution, Sales Area, Product Type
  - 3.4.1 Key Manufacturers Walking Suspenders Product Location Distribution
  - 3.4.2 Players Walking Suspenders Products Offered
- 3.5 Market Concentration Rate Analysis
  - 3.5.1 Competition Landscape Analysis
  - 3.5.2 Concentration Ratio (CR3, CR5 and CR10) & (2019-2024)
- 3.6 New Products and Potential Entrants
- 3.7 Mergers & Acquisitions, Expansion

# 4 WORLD HISTORIC REVIEW FOR WALKING SUSPENDERS BY GEOGRAPHIC REGION

- 4.1 World Historic Walking Suspenders Market Size by Geographic Region (2019-2024)
- 4.1.1 Global Walking Suspenders Annual Sales by Geographic Region (2019-2024)
- 4.1.2 Global Walking Suspenders Annual Revenue by Geographic Region (2019-2024)
- 4.2 World Historic Walking Suspenders Market Size by Country/Region (2019-2024)
- 4.2.1 Global Walking Suspenders Annual Sales by Country/Region (2019-2024)
- 4.2.2 Global Walking Suspenders Annual Revenue by Country/Region (2019-2024)
- 4.3 Americas Walking Suspenders Sales Growth
- 4.4 APAC Walking Suspenders Sales Growth
- 4.5 Europe Walking Suspenders Sales Growth
- 4.6 Middle East & Africa Walking Suspenders Sales Growth

#### **5 AMERICAS**

- 5.1 Americas Walking Suspenders Sales by Country
- 5.1.1 Americas Walking Suspenders Sales by Country (2019-2024)
- 5.1.2 Americas Walking Suspenders Revenue by Country (2019-2024)



- 5.2 Americas Walking Suspenders Sales by Type
- 5.3 Americas Walking Suspenders Sales by Application
- 5.4 United States
- 5.5 Canada
- 5.6 Mexico
- 5.7 Brazil

#### 6 APAC

- 6.1 APAC Walking Suspenders Sales by Region
  - 6.1.1 APAC Walking Suspenders Sales by Region (2019-2024)
- 6.1.2 APAC Walking Suspenders Revenue by Region (2019-2024)
- 6.2 APAC Walking Suspenders Sales by Type
- 6.3 APAC Walking Suspenders Sales by Application
- 6.4 China
- 6.5 Japan
- 6.6 South Korea
- 6.7 Southeast Asia
- 6.8 India
- 6.9 Australia
- 6.10 China Taiwan

#### **7 EUROPE**

- 7.1 Europe Walking Suspenders by Country
  - 7.1.1 Europe Walking Suspenders Sales by Country (2019-2024)
  - 7.1.2 Europe Walking Suspenders Revenue by Country (2019-2024)
- 7.2 Europe Walking Suspenders Sales by Type
- 7.3 Europe Walking Suspenders Sales by Application
- 7.4 Germany
- 7.5 France
- 7.6 UK
- 7.7 Italy
- 7.8 Russia

#### **8 MIDDLE EAST & AFRICA**

- 8.1 Middle East & Africa Walking Suspenders by Country
  - 8.1.1 Middle East & Africa Walking Suspenders Sales by Country (2019-2024)



- 8.1.2 Middle East & Africa Walking Suspenders Revenue by Country (2019-2024)
- 8.2 Middle East & Africa Walking Suspenders Sales by Type
- 8.3 Middle East & Africa Walking Suspenders Sales by Application
- 8.4 Egypt
- 8.5 South Africa
- 8.6 Israel
- 8.7 Turkey
- 8.8 GCC Countries

#### 9 MARKET DRIVERS, CHALLENGES AND TRENDS

- 9.1 Market Drivers & Growth Opportunities
- 9.2 Market Challenges & Risks
- 9.3 Industry Trends

#### 10 MANUFACTURING COST STRUCTURE ANALYSIS

- 10.1 Raw Material and Suppliers
- 10.2 Manufacturing Cost Structure Analysis of Walking Suspenders
- 10.3 Manufacturing Process Analysis of Walking Suspenders
- 10.4 Industry Chain Structure of Walking Suspenders

# 11 MARKETING, DISTRIBUTORS AND CUSTOMER

- 11.1 Sales Channel
  - 11.1.1 Direct Channels
  - 11.1.2 Indirect Channels
- 11.2 Walking Suspenders Distributors
- 11.3 Walking Suspenders Customer

# 12 WORLD FORECAST REVIEW FOR WALKING SUSPENDERS BY GEOGRAPHIC REGION

- 12.1 Global Walking Suspenders Market Size Forecast by Region
  - 12.1.1 Global Walking Suspenders Forecast by Region (2025-2030)
  - 12.1.2 Global Walking Suspenders Annual Revenue Forecast by Region (2025-2030)
- 12.2 Americas Forecast by Country
- 12.3 APAC Forecast by Region
- 12.4 Europe Forecast by Country



- 12.5 Middle East & Africa Forecast by Country
- 12.6 Global Walking Suspenders Forecast by Type
- 12.7 Global Walking Suspenders Forecast by Application

#### 13 KEY PLAYERS ANALYSIS

- 13.1 Ossur
  - 13.1.1 Ossur Company Information
  - 13.1.2 Ossur Walking Suspenders Product Portfolios and Specifications
- 13.1.3 Ossur Walking Suspenders Sales, Revenue, Price and Gross Margin (2019-2024)
  - 13.1.4 Ossur Main Business Overview
  - 13.1.5 Ossur Latest Developments
- 13.2 Bracemasters International
  - 13.2.1 Bracemasters International Company Information
- 13.2.2 Bracemasters International Walking Suspenders Product Portfolios and Specifications
- 13.2.3 Bracemasters International Walking Suspenders Sales, Revenue, Price and Gross Margin (2019-2024)
  - 13.2.4 Bracemasters International Main Business Overview
  - 13.2.5 Bracemasters International Latest Developments
- 13.3 Benecare Medical
  - 13.3.1 Benecare Medical Company Information
  - 13.3.2 Benecare Medical Walking Suspenders Product Portfolios and Specifications
- 13.3.3 Benecare Medical Walking Suspenders Sales, Revenue, Price and Gross Margin (2019-2024)
  - 13.3.4 Benecare Medical Main Business Overview
  - 13.3.5 Benecare Medical Latest Developments
- 13.4 Patterson Medical
  - 13.4.1 Patterson Medical Company Information
  - 13.4.2 Patterson Medical Walking Suspenders Product Portfolios and Specifications
- 13.4.3 Patterson Medical Walking Suspenders Sales, Revenue, Price and Gross Margin (2019-2024)
  - 13.4.4 Patterson Medical Main Business Overview
  - 13.4.5 Patterson Medical Latest Developments
- 13.5 Kare Orthopaedics
  - 13.5.1 Kare Orthopaedics Company Information
  - 13.5.2 Kare Orthopaedics Walking Suspenders Product Portfolios and Specifications
- 13.5.3 Kare Orthopaedics Walking Suspenders Sales, Revenue, Price and Gross



## Margin (2019-2024)

- 13.5.4 Kare Orthopaedics Main Business Overview
- 13.5.5 Kare Orthopaedics Latest Developments
- 13.6 Ovation Medical
- 13.6.1 Ovation Medical Company Information
- 13.6.2 Ovation Medical Walking Suspenders Product Portfolios and Specifications
- 13.6.3 Ovation Medical Walking Suspenders Sales, Revenue, Price and Gross Margin (2019-2024)
  - 13.6.4 Ovation Medical Main Business Overview
  - 13.6.5 Ovation Medical Latest Developments
- 13.7 Langer
  - 13.7.1 Langer Company Information
  - 13.7.2 Langer Walking Suspenders Product Portfolios and Specifications
- 13.7.3 Langer Walking Suspenders Sales, Revenue, Price and Gross Margin (2019-2024)
  - 13.7.4 Langer Main Business Overview
  - 13.7.5 Langer Latest Developments
- 13.8 Promedics Orthopaedic
  - 13.8.1 Promedics Orthopaedic Company Information
- 13.8.2 Promedics Orthopaedic Walking Suspenders Product Portfolios and Specifications
- 13.8.3 Promedics Orthopaedic Walking Suspenders Sales, Revenue, Price and Gross Margin (2019-2024)
  - 13.8.4 Promedics Orthopaedic Main Business Overview
  - 13.8.5 Promedics Orthopaedic Latest Developments

#### 14 RESEARCH FINDINGS AND CONCLUSION



## **List Of Tables**

#### LIST OF TABLES

- Table 1. Walking Suspenders Annual Sales CAGR by Geographic Region (2019, 2023 & 2030) & (\$ millions)
- Table 2. Walking Suspenders Annual Sales CAGR by Country/Region (2019, 2023 & 2030) & (\$ millions)
- Table 3. Major Players of Metal Walking Suspenders
- Table 4. Major Players of Plastic Walking Suspenders
- Table 5. Major Players of Composite Walking Suspenders
- Table 6. Global Walking Suspenders Sales by Type (2019-2024) & (K Units)
- Table 7. Global Walking Suspenders Sales Market Share by Type (2019-2024)
- Table 8. Global Walking Suspenders Revenue by Type (2019-2024) & (\$ million)
- Table 9. Global Walking Suspenders Revenue Market Share by Type (2019-2024)
- Table 10. Global Walking Suspenders Sale Price by Type (2019-2024) & (US\$/Unit)
- Table 11. Global Walking Suspenders Sales by Application (2019-2024) & (K Units)
- Table 12. Global Walking Suspenders Sales Market Share by Application (2019-2024)
- Table 13. Global Walking Suspenders Revenue by Application (2019-2024)
- Table 14. Global Walking Suspenders Revenue Market Share by Application (2019-2024)
- Table 15. Global Walking Suspenders Sale Price by Application (2019-2024) & (US\$/Unit)
- Table 16. Global Walking Suspenders Sales by Company (2019-2024) & (K Units)
- Table 17. Global Walking Suspenders Sales Market Share by Company (2019-2024)
- Table 18. Global Walking Suspenders Revenue by Company (2019-2024) (\$ Millions)
- Table 19. Global Walking Suspenders Revenue Market Share by Company (2019-2024)
- Table 20. Global Walking Suspenders Sale Price by Company (2019-2024) & (US\$/Unit)
- Table 21. Key Manufacturers Walking Suspenders Producing Area Distribution and Sales Area
- Table 22. Players Walking Suspenders Products Offered
- Table 23. Walking Suspenders Concentration Ratio (CR3, CR5 and CR10) & (2019-2024)
- Table 24. New Products and Potential Entrants
- Table 25. Mergers & Acquisitions, Expansion
- Table 26. Global Walking Suspenders Sales by Geographic Region (2019-2024) & (K Units)
- Table 27. Global Walking Suspenders Sales Market Share Geographic Region



(2019-2024)

- Table 28. Global Walking Suspenders Revenue by Geographic Region (2019-2024) & (\$ millions)
- Table 29. Global Walking Suspenders Revenue Market Share by Geographic Region (2019-2024)
- Table 30. Global Walking Suspenders Sales by Country/Region (2019-2024) & (K Units)
- Table 31. Global Walking Suspenders Sales Market Share by Country/Region (2019-2024)
- Table 32. Global Walking Suspenders Revenue by Country/Region (2019-2024) & (\$ millions)
- Table 33. Global Walking Suspenders Revenue Market Share by Country/Region (2019-2024)
- Table 34. Americas Walking Suspenders Sales by Country (2019-2024) & (K Units)
- Table 35. Americas Walking Suspenders Sales Market Share by Country (2019-2024)
- Table 36. Americas Walking Suspenders Revenue by Country (2019-2024) & (\$ Millions)
- Table 37. Americas Walking Suspenders Revenue Market Share by Country (2019-2024)
- Table 38. Americas Walking Suspenders Sales by Type (2019-2024) & (K Units)
- Table 39. Americas Walking Suspenders Sales by Application (2019-2024) & (K Units)
- Table 40. APAC Walking Suspenders Sales by Region (2019-2024) & (K Units)
- Table 41. APAC Walking Suspenders Sales Market Share by Region (2019-2024)
- Table 42. APAC Walking Suspenders Revenue by Region (2019-2024) & (\$ Millions)
- Table 43. APAC Walking Suspenders Revenue Market Share by Region (2019-2024)
- Table 44. APAC Walking Suspenders Sales by Type (2019-2024) & (K Units)
- Table 45. APAC Walking Suspenders Sales by Application (2019-2024) & (K Units)
- Table 46. Europe Walking Suspenders Sales by Country (2019-2024) & (K Units)
- Table 47. Europe Walking Suspenders Sales Market Share by Country (2019-2024)
- Table 48. Europe Walking Suspenders Revenue by Country (2019-2024) & (\$ Millions)
- Table 49. Europe Walking Suspenders Revenue Market Share by Country (2019-2024)
- Table 50. Europe Walking Suspenders Sales by Type (2019-2024) & (K Units)
- Table 51. Europe Walking Suspenders Sales by Application (2019-2024) & (K Units)
- Table 52. Middle East & Africa Walking Suspenders Sales by Country (2019-2024) & (K Units)
- Table 53. Middle East & Africa Walking Suspenders Sales Market Share by Country (2019-2024)
- Table 54. Middle East & Africa Walking Suspenders Revenue by Country (2019-2024) & (\$ Millions)
- Table 55. Middle East & Africa Walking Suspenders Revenue Market Share by Country



(2019-2024)

- Table 56. Middle East & Africa Walking Suspenders Sales by Type (2019-2024) & (K Units)
- Table 57. Middle East & Africa Walking Suspenders Sales by Application (2019-2024) & (K Units)
- Table 58. Key Market Drivers & Growth Opportunities of Walking Suspenders
- Table 59. Key Market Challenges & Risks of Walking Suspenders
- Table 60. Key Industry Trends of Walking Suspenders
- Table 61. Walking Suspenders Raw Material
- Table 62. Key Suppliers of Raw Materials
- Table 63. Walking Suspenders Distributors List
- Table 64. Walking Suspenders Customer List
- Table 65. Global Walking Suspenders Sales Forecast by Region (2025-2030) & (K Units)
- Table 66. Global Walking Suspenders Revenue Forecast by Region (2025-2030) & (\$ millions)
- Table 67. Americas Walking Suspenders Sales Forecast by Country (2025-2030) & (K Units)
- Table 68. Americas Walking Suspenders Revenue Forecast by Country (2025-2030) & (\$ millions)
- Table 69. APAC Walking Suspenders Sales Forecast by Region (2025-2030) & (K Units)
- Table 70. APAC Walking Suspenders Revenue Forecast by Region (2025-2030) & (\$ millions)
- Table 71. Europe Walking Suspenders Sales Forecast by Country (2025-2030) & (K Units)
- Table 72. Europe Walking Suspenders Revenue Forecast by Country (2025-2030) & (\$ millions)
- Table 73. Middle East & Africa Walking Suspenders Sales Forecast by Country (2025-2030) & (K Units)
- Table 74. Middle East & Africa Walking Suspenders Revenue Forecast by Country (2025-2030) & (\$ millions)
- Table 75. Global Walking Suspenders Sales Forecast by Type (2025-2030) & (K Units)
- Table 76. Global Walking Suspenders Revenue Forecast by Type (2025-2030) & (\$ Millions)
- Table 77. Global Walking Suspenders Sales Forecast by Application (2025-2030) & (K Units)
- Table 78. Global Walking Suspenders Revenue Forecast by Application (2025-2030) & (\$ Millions)



Table 79. Ossur Basic Information, Walking Suspenders Manufacturing Base, Sales Area and Its Competitors

Table 80. Ossur Walking Suspenders Product Portfolios and Specifications

Table 81. Ossur Walking Suspenders Sales (K Units), Revenue (\$ Million), Price (US\$/Unit) and Gross Margin (2019-2024)

Table 82. Ossur Main Business

Table 83. Ossur Latest Developments

Table 84. Bracemasters International Basic Information, Walking Suspenders

Manufacturing Base, Sales Area and Its Competitors

Table 85. Bracemasters International Walking Suspenders Product Portfolios and Specifications

Table 86. Bracemasters International Walking Suspenders Sales (K Units), Revenue (\$ Million), Price (US\$/Unit) and Gross Margin (2019-2024)

Table 87. Bracemasters International Main Business

Table 88. Bracemasters International Latest Developments

Table 89. Benecare Medical Basic Information, Walking Suspenders Manufacturing

Base, Sales Area and Its Competitors

Table 90. Benecare Medical Walking Suspenders Product Portfolios and Specifications

Table 91. Benecare Medical Walking Suspenders Sales (K Units), Revenue (\$ Million),

Price (US\$/Unit) and Gross Margin (2019-2024)

Table 92. Benecare Medical Main Business

Table 93. Benecare Medical Latest Developments

Table 94. Patterson Medical Basic Information, Walking Suspenders Manufacturing

Base, Sales Area and Its Competitors

Table 95. Patterson Medical Walking Suspenders Product Portfolios and Specifications

Table 96. Patterson Medical Walking Suspenders Sales (K Units), Revenue (\$ Million),

Price (US\$/Unit) and Gross Margin (2019-2024)

Table 97. Patterson Medical Main Business

Table 98. Patterson Medical Latest Developments

Table 99. Kare Orthopaedics Basic Information, Walking Suspenders Manufacturing

Base, Sales Area and Its Competitors

Table 100. Kare Orthopaedics Walking Suspenders Product Portfolios and Specifications

Table 101. Kare Orthopaedics Walking Suspenders Sales (K Units), Revenue (\$

Million), Price (US\$/Unit) and Gross Margin (2019-2024)

Table 102. Kare Orthopaedics Main Business

Table 103. Kare Orthopaedics Latest Developments

Table 104. Ovation Medical Basic Information, Walking Suspenders Manufacturing

Base, Sales Area and Its Competitors



Table 105. Ovation Medical Walking Suspenders Product Portfolios and Specifications

Table 106. Ovation Medical Walking Suspenders Sales (K Units), Revenue (\$ Million),

Price (US\$/Unit) and Gross Margin (2019-2024)

Table 107. Ovation Medical Main Business

Table 108. Ovation Medical Latest Developments

Table 109. Langer Basic Information, Walking Suspenders Manufacturing Base, Sales Area and Its Competitors

Table 110. Langer Walking Suspenders Product Portfolios and Specifications

Table 111. Langer Walking Suspenders Sales (K Units), Revenue (\$ Million), Price

(US\$/Unit) and Gross Margin (2019-2024)

Table 112. Langer Main Business

Table 113. Langer Latest Developments

Table 114. Promedics Orthopaedic Basic Information, Walking Suspenders

Manufacturing Base, Sales Area and Its Competitors

Table 115. Promedics Orthopaedic Walking Suspenders Product Portfolios and Specifications

Table 116. Promedics Orthopaedic Walking Suspenders Sales (K Units), Revenue (\$

Million), Price (US\$/Unit) and Gross Margin (2019-2024)

Table 117. Promedics Orthopaedic Main Business

Table 118. Promedics Orthopaedic Latest Developments



# **List Of Figures**

#### LIST OF FIGURES

- Figure 1. Picture of Walking Suspenders
- Figure 2. Walking Suspenders Report Years Considered
- Figure 3. Research Objectives
- Figure 4. Research Methodology
- Figure 5. Research Process and Data Source
- Figure 6. Global Walking Suspenders Sales Growth Rate 2019-2030 (K Units)
- Figure 7. Global Walking Suspenders Revenue Growth Rate 2019-2030 (\$ Millions)
- Figure 8. Walking Suspenders Sales by Region (2019, 2023 & 2030) & (\$ Millions)
- Figure 9. Product Picture of Metal Walking Suspenders
- Figure 10. Product Picture of Plastic Walking Suspenders
- Figure 11. Product Picture of Composite Walking Suspenders
- Figure 12. Global Walking Suspenders Sales Market Share by Type in 2023
- Figure 13. Global Walking Suspenders Revenue Market Share by Type (2019-2024)
- Figure 14. Walking Suspenders Consumed in Hospital
- Figure 15. Global Walking Suspenders Market: Hospital (2019-2024) & (K Units)
- Figure 16. Walking Suspenders Consumed in Rehabilitation Center
- Figure 17. Global Walking Suspenders Market: Rehabilitation Center (2019-2024) & (K Units)
- Figure 18. Walking Suspenders Consumed in Other
- Figure 19. Global Walking Suspenders Market: Other (2019-2024) & (K Units)
- Figure 20. Global Walking Suspenders Sales Market Share by Application (2023)
- Figure 21. Global Walking Suspenders Revenue Market Share by Application in 2023
- Figure 22. Walking Suspenders Sales Market by Company in 2023 (K Units)
- Figure 23. Global Walking Suspenders Sales Market Share by Company in 2023
- Figure 24. Walking Suspenders Revenue Market by Company in 2023 (\$ Million)
- Figure 25. Global Walking Suspenders Revenue Market Share by Company in 2023
- Figure 26. Global Walking Suspenders Sales Market Share by Geographic Region (2019-2024)
- Figure 27. Global Walking Suspenders Revenue Market Share by Geographic Region in 2023
- Figure 28. Americas Walking Suspenders Sales 2019-2024 (K Units)
- Figure 29. Americas Walking Suspenders Revenue 2019-2024 (\$ Millions)
- Figure 30. APAC Walking Suspenders Sales 2019-2024 (K Units)
- Figure 31. APAC Walking Suspenders Revenue 2019-2024 (\$ Millions)
- Figure 32. Europe Walking Suspenders Sales 2019-2024 (K Units)



- Figure 33. Europe Walking Suspenders Revenue 2019-2024 (\$ Millions)
- Figure 34. Middle East & Africa Walking Suspenders Sales 2019-2024 (K Units)
- Figure 35. Middle East & Africa Walking Suspenders Revenue 2019-2024 (\$ Millions)
- Figure 36. Americas Walking Suspenders Sales Market Share by Country in 2023
- Figure 37. Americas Walking Suspenders Revenue Market Share by Country in 2023
- Figure 38. Americas Walking Suspenders Sales Market Share by Type (2019-2024)
- Figure 39. Americas Walking Suspenders Sales Market Share by Application (2019-2024)
- Figure 40. United States Walking Suspenders Revenue Growth 2019-2024 (\$ Millions)
- Figure 41. Canada Walking Suspenders Revenue Growth 2019-2024 (\$ Millions)
- Figure 42. Mexico Walking Suspenders Revenue Growth 2019-2024 (\$ Millions)
- Figure 43. Brazil Walking Suspenders Revenue Growth 2019-2024 (\$ Millions)
- Figure 44. APAC Walking Suspenders Sales Market Share by Region in 2023
- Figure 45. APAC Walking Suspenders Revenue Market Share by Regions in 2023
- Figure 46. APAC Walking Suspenders Sales Market Share by Type (2019-2024)
- Figure 47. APAC Walking Suspenders Sales Market Share by Application (2019-2024)
- Figure 48. China Walking Suspenders Revenue Growth 2019-2024 (\$ Millions)
- Figure 49. Japan Walking Suspenders Revenue Growth 2019-2024 (\$ Millions)
- Figure 50. South Korea Walking Suspenders Revenue Growth 2019-2024 (\$ Millions)
- Figure 51. Southeast Asia Walking Suspenders Revenue Growth 2019-2024 (\$ Millions)
- Figure 52. India Walking Suspenders Revenue Growth 2019-2024 (\$ Millions)
- Figure 53. Australia Walking Suspenders Revenue Growth 2019-2024 (\$ Millions)
- Figure 54. China Taiwan Walking Suspenders Revenue Growth 2019-2024 (\$ Millions)
- Figure 55. Europe Walking Suspenders Sales Market Share by Country in 2023
- Figure 56. Europe Walking Suspenders Revenue Market Share by Country in 2023
- Figure 57. Europe Walking Suspenders Sales Market Share by Type (2019-2024)
- Figure 58. Europe Walking Suspenders Sales Market Share by Application (2019-2024)
- Figure 59. Germany Walking Suspenders Revenue Growth 2019-2024 (\$ Millions)
- Figure 60. France Walking Suspenders Revenue Growth 2019-2024 (\$ Millions)
- Figure 61. UK Walking Suspenders Revenue Growth 2019-2024 (\$ Millions)
- Figure 62. Italy Walking Suspenders Revenue Growth 2019-2024 (\$ Millions)
- Figure 63. Russia Walking Suspenders Revenue Growth 2019-2024 (\$ Millions)
- Figure 64. Middle East & Africa Walking Suspenders Sales Market Share by Country in 2023
- Figure 65. Middle East & Africa Walking Suspenders Revenue Market Share by Country in 2023
- Figure 66. Middle East & Africa Walking Suspenders Sales Market Share by Type (2019-2024)
- Figure 67. Middle East & Africa Walking Suspenders Sales Market Share by Application



(2019-2024)

Figure 68. Egypt Walking Suspenders Revenue Growth 2019-2024 (\$ Millions)

Figure 69. South Africa Walking Suspenders Revenue Growth 2019-2024 (\$ Millions)

Figure 70. Israel Walking Suspenders Revenue Growth 2019-2024 (\$ Millions)

Figure 71. Turkey Walking Suspenders Revenue Growth 2019-2024 (\$ Millions)

Figure 72. GCC Country Walking Suspenders Revenue Growth 2019-2024 (\$ Millions)

Figure 73. Manufacturing Cost Structure Analysis of Walking Suspenders in 2023

Figure 74. Manufacturing Process Analysis of Walking Suspenders

Figure 75. Industry Chain Structure of Walking Suspenders

Figure 76. Channels of Distribution

Figure 77. Global Walking Suspenders Sales Market Forecast by Region (2025-2030)

Figure 78. Global Walking Suspenders Revenue Market Share Forecast by Region (2025-2030)

Figure 79. Global Walking Suspenders Sales Market Share Forecast by Type (2025-2030)

Figure 80. Global Walking Suspenders Revenue Market Share Forecast by Type (2025-2030)

Figure 81. Global Walking Suspenders Sales Market Share Forecast by Application (2025-2030)

Figure 82. Global Walking Suspenders Revenue Market Share Forecast by Application (2025-2030)



#### I would like to order

Product name: Global Walking Suspenders Market Growth 2024-2030
Product link: <a href="https://marketpublishers.com/r/G4E5EEBD3741EN.html">https://marketpublishers.com/r/G4E5EEBD3741EN.html</a>

Price: US\$ 3,660.00 (Single User License / Electronic Delivery)

If you want to order Corporate License or Hard Copy, please, contact our Customer

Service:

info@marketpublishers.com

# **Payment**

To pay by Credit Card (Visa, MasterCard, American Express, PayPal), please, click button on product page <a href="https://marketpublishers.com/r/G4E5EEBD3741EN.html">https://marketpublishers.com/r/G4E5EEBD3741EN.html</a>

To pay by Wire Transfer, please, fill in your contact details in the form below:

First name:	
Last name:	
Email:	
Company:	
Address:	
City:	
Zip code:	
Country:	
Tel:	
Fax:	
Your message:	
	**All fields are required
	Custumer signature

Please, note that by ordering from marketpublishers.com you are agreeing to our Terms & Conditions at <a href="https://marketpublishers.com/docs/terms.html">https://marketpublishers.com/docs/terms.html</a>

To place an order via fax simply print this form, fill in the information below and fax the completed form to +44 20 7900 3970