

# Global Wakeboard Bindings Market Growth 2024-2030

https://marketpublishers.com/r/G590FF6F5C9BEN.html

Date: June 2024

Pages: 114

Price: US\$ 3,660.00 (Single User License)

ID: G590FF6F5C9BEN

## **Abstracts**

The report requires updating with new data and is sent in 48 hours after order is placed.

According to our LPI (LP Information) latest study, the global Wakeboard Bindings market size was valued at US\$ million in 2023. With growing demand in downstream market, the Wakeboard Bindings is forecast to a readjusted size of US\$ million by 2030 with a CAGR of % during review period.

The research report highlights the growth potential of the global Wakeboard Bindings market. Wakeboard Bindings are expected to show stable growth in the future market. However, product differentiation, reducing costs, and supply chain optimization remain crucial for the widespread adoption of Wakeboard Bindings. Market players need to invest in research and development, forge strategic partnerships, and align their offerings with evolving consumer preferences to capitalize on the immense opportunities presented by the Wakeboard Bindings market.

Wakeboard bindings have a wakeboard boot and a separate binding that screws directly onto the board. They have a highback with a ratchet system to tighten the ankle and toe strap.

#### Key Features:

The report on Wakeboard Bindings market reflects various aspects and provide valuable insights into the industry.

Market Size and Growth: The research report provide an overview of the current size and growth of the Wakeboard Bindings market. It may include historical data, market segmentation by Type (e.g., Lace-Up Wakeboard Bindings, Buckled Wakeboard Bindings), and regional breakdowns.



Market Drivers and Challenges: The report can identify and analyse the factors driving the growth of the Wakeboard Bindings market, such as government regulations, environmental concerns, technological advancements, and changing consumer preferences. It can also highlight the challenges faced by the industry, including infrastructure limitations, range anxiety, and high upfront costs.

Competitive Landscape: The research report provides analysis of the competitive landscape within the Wakeboard Bindings market. It includes profiles of key players, their market share, strategies, and product offerings. The report can also highlight emerging players and their potential impact on the market.

Technological Developments: The research report can delve into the latest technological developments in the Wakeboard Bindings industry. This include advancements in Wakeboard Bindings technology, Wakeboard Bindings new entrants, Wakeboard Bindings new investment, and other innovations that are shaping the future of Wakeboard Bindings.

Downstream Procumbent Preference: The report can shed light on customer procumbent behaviour and adoption trends in the Wakeboard Bindings market. It includes factors influencing customer ' purchasing decisions, preferences for Wakeboard Bindings product.

Government Policies and Incentives: The research report analyse the impact of government policies and incentives on the Wakeboard Bindings market. This may include an assessment of regulatory frameworks, subsidies, tax incentives, and other measures aimed at promoting Wakeboard Bindings market. The report also evaluates the effectiveness of these policies in driving market growth.

Environmental Impact and Sustainability: The research report assess the environmental impact and sustainability aspects of the Wakeboard Bindings market.

Market Forecasts and Future Outlook: Based on the analysis conducted, the research report provide market forecasts and outlook for the Wakeboard Bindings industry. This includes projections of market size, growth rates, regional trends, and predictions on technological advancements and policy developments.

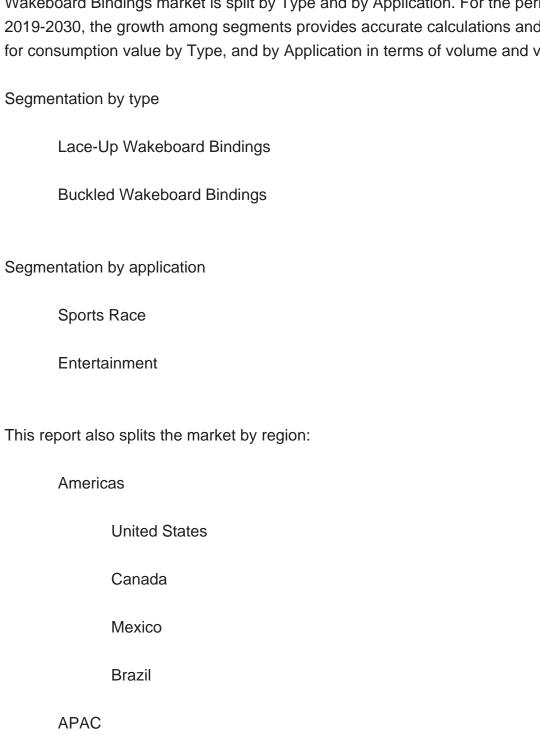
Recommendations and Opportunities: The report conclude with recommendations for industry stakeholders, policymakers, and investors. It highlights potential opportunities



for market players to capitalize on emerging trends, overcome challenges, and contribute to the growth and development of the Wakeboard Bindings market.

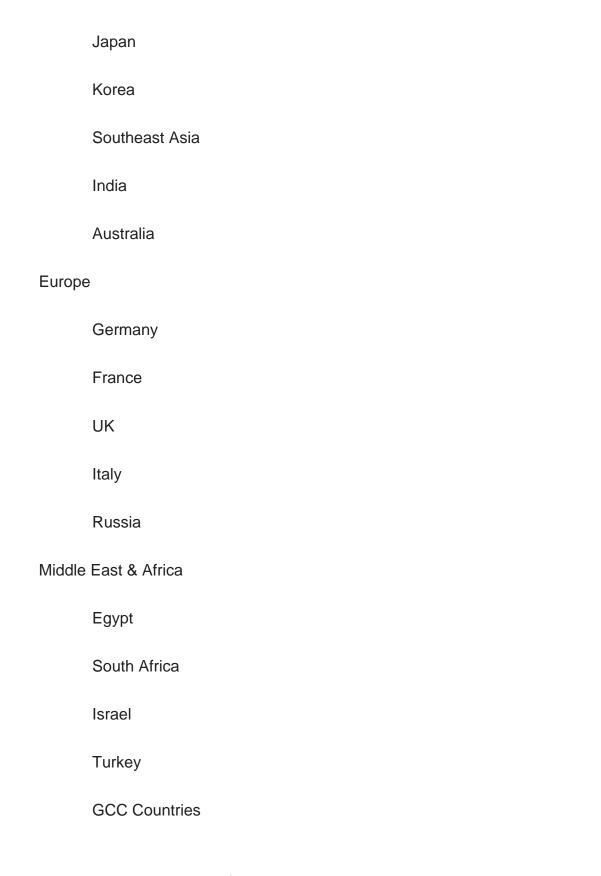
Market Segmentation:

Wakeboard Bindings market is split by Type and by Application. For the period 2019-2030, the growth among segments provides accurate calculations and forecasts for consumption value by Type, and by Application in terms of volume and value.



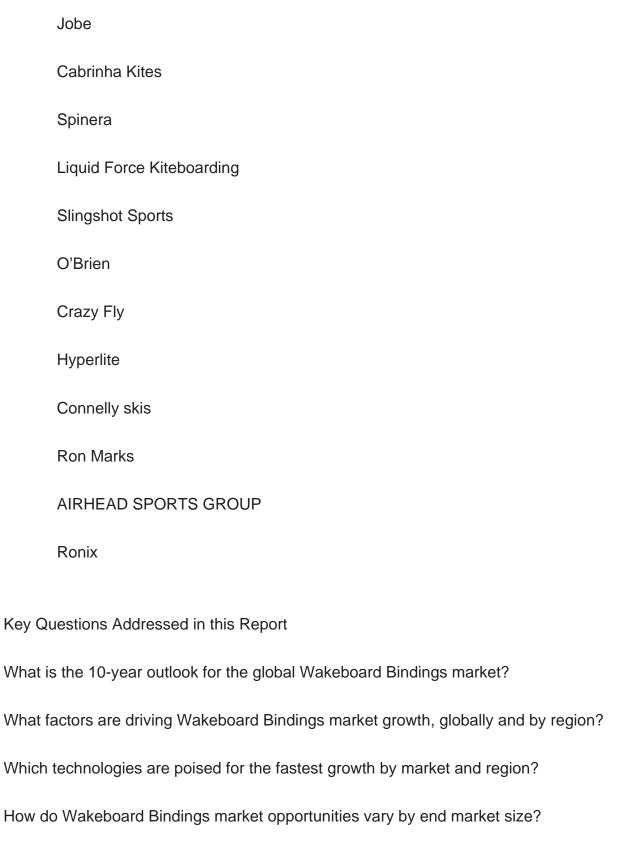
China





The below companies that are profiled have been selected based on inputs gathered from primary experts and analyzing the company's coverage, product portfolio, its market penetration.





How does Wakeboard Bindings break out type, application?



## **Contents**

#### 1 SCOPE OF THE REPORT

- 1.1 Market Introduction
- 1.2 Years Considered
- 1.3 Research Objectives
- 1.4 Market Research Methodology
- 1.5 Research Process and Data Source
- 1.6 Economic Indicators
- 1.7 Currency Considered
- 1.8 Market Estimation Caveats

#### 2 EXECUTIVE SUMMARY

- 2.1 World Market Overview
  - 2.1.1 Global Wakeboard Bindings Annual Sales 2019-2030
- 2.1.2 World Current & Future Analysis for Wakeboard Bindings by Geographic Region, 2019, 2023 & 2030
- 2.1.3 World Current & Future Analysis for Wakeboard Bindings by Country/Region, 2019, 2023 & 2030
- 2.2 Wakeboard Bindings Segment by Type
  - 2.2.1 Lace-Up Wakeboard Bindings
  - 2.2.2 Buckled Wakeboard Bindings
- 2.3 Wakeboard Bindings Sales by Type
  - 2.3.1 Global Wakeboard Bindings Sales Market Share by Type (2019-2024)
  - 2.3.2 Global Wakeboard Bindings Revenue and Market Share by Type (2019-2024)
  - 2.3.3 Global Wakeboard Bindings Sale Price by Type (2019-2024)
- 2.4 Wakeboard Bindings Segment by Application
  - 2.4.1 Sports Race
  - 2.4.2 Entertainment
- 2.5 Wakeboard Bindings Sales by Application
  - 2.5.1 Global Wakeboard Bindings Sale Market Share by Application (2019-2024)
- 2.5.2 Global Wakeboard Bindings Revenue and Market Share by Application (2019-2024)
  - 2.5.3 Global Wakeboard Bindings Sale Price by Application (2019-2024)

#### 3 GLOBAL WAKEBOARD BINDINGS BY COMPANY



- 3.1 Global Wakeboard Bindings Breakdown Data by Company
  - 3.1.1 Global Wakeboard Bindings Annual Sales by Company (2019-2024)
  - 3.1.2 Global Wakeboard Bindings Sales Market Share by Company (2019-2024)
- 3.2 Global Wakeboard Bindings Annual Revenue by Company (2019-2024)
- 3.2.1 Global Wakeboard Bindings Revenue by Company (2019-2024)
- 3.2.2 Global Wakeboard Bindings Revenue Market Share by Company (2019-2024)
- 3.3 Global Wakeboard Bindings Sale Price by Company
- 3.4 Key Manufacturers Wakeboard Bindings Producing Area Distribution, Sales Area, Product Type
  - 3.4.1 Key Manufacturers Wakeboard Bindings Product Location Distribution
- 3.4.2 Players Wakeboard Bindings Products Offered
- 3.5 Market Concentration Rate Analysis
  - 3.5.1 Competition Landscape Analysis
  - 3.5.2 Concentration Ratio (CR3, CR5 and CR10) & (2019-2024)
- 3.6 New Products and Potential Entrants
- 3.7 Mergers & Acquisitions, Expansion

# 4 WORLD HISTORIC REVIEW FOR WAKEBOARD BINDINGS BY GEOGRAPHIC REGION

- 4.1 World Historic Wakeboard Bindings Market Size by Geographic Region (2019-2024)
- 4.1.1 Global Wakeboard Bindings Annual Sales by Geographic Region (2019-2024)
- 4.1.2 Global Wakeboard Bindings Annual Revenue by Geographic Region (2019-2024)
- 4.2 World Historic Wakeboard Bindings Market Size by Country/Region (2019-2024)
- 4.2.1 Global Wakeboard Bindings Annual Sales by Country/Region (2019-2024)
- 4.2.2 Global Wakeboard Bindings Annual Revenue by Country/Region (2019-2024)
- 4.3 Americas Wakeboard Bindings Sales Growth
- 4.4 APAC Wakeboard Bindings Sales Growth
- 4.5 Europe Wakeboard Bindings Sales Growth
- 4.6 Middle East & Africa Wakeboard Bindings Sales Growth

#### **5 AMERICAS**

- 5.1 Americas Wakeboard Bindings Sales by Country
  - 5.1.1 Americas Wakeboard Bindings Sales by Country (2019-2024)
  - 5.1.2 Americas Wakeboard Bindings Revenue by Country (2019-2024)
- 5.2 Americas Wakeboard Bindings Sales by Type
- 5.3 Americas Wakeboard Bindings Sales by Application



- 5.4 United States
- 5.5 Canada
- 5.6 Mexico
- 5.7 Brazil

#### 6 APAC

- 6.1 APAC Wakeboard Bindings Sales by Region
  - 6.1.1 APAC Wakeboard Bindings Sales by Region (2019-2024)
  - 6.1.2 APAC Wakeboard Bindings Revenue by Region (2019-2024)
- 6.2 APAC Wakeboard Bindings Sales by Type
- 6.3 APAC Wakeboard Bindings Sales by Application
- 6.4 China
- 6.5 Japan
- 6.6 South Korea
- 6.7 Southeast Asia
- 6.8 India
- 6.9 Australia
- 6.10 China Taiwan

#### **7 EUROPE**

- 7.1 Europe Wakeboard Bindings by Country
  - 7.1.1 Europe Wakeboard Bindings Sales by Country (2019-2024)
  - 7.1.2 Europe Wakeboard Bindings Revenue by Country (2019-2024)
- 7.2 Europe Wakeboard Bindings Sales by Type
- 7.3 Europe Wakeboard Bindings Sales by Application
- 7.4 Germany
- 7.5 France
- 7.6 UK
- 7.7 Italy
- 7.8 Russia

#### **8 MIDDLE EAST & AFRICA**

- 8.1 Middle East & Africa Wakeboard Bindings by Country
- 8.1.1 Middle East & Africa Wakeboard Bindings Sales by Country (2019-2024)
- 8.1.2 Middle East & Africa Wakeboard Bindings Revenue by Country (2019-2024)
- 8.2 Middle East & Africa Wakeboard Bindings Sales by Type



- 8.3 Middle East & Africa Wakeboard Bindings Sales by Application
- 8.4 Egypt
- 8.5 South Africa
- 8.6 Israel
- 8.7 Turkey
- 8.8 GCC Countries

#### 9 MARKET DRIVERS, CHALLENGES AND TRENDS

- 9.1 Market Drivers & Growth Opportunities
- 9.2 Market Challenges & Risks
- 9.3 Industry Trends

#### 10 MANUFACTURING COST STRUCTURE ANALYSIS

- 10.1 Raw Material and Suppliers
- 10.2 Manufacturing Cost Structure Analysis of Wakeboard Bindings
- 10.3 Manufacturing Process Analysis of Wakeboard Bindings
- 10.4 Industry Chain Structure of Wakeboard Bindings

#### 11 MARKETING, DISTRIBUTORS AND CUSTOMER

- 11.1 Sales Channel
  - 11.1.1 Direct Channels
  - 11.1.2 Indirect Channels
- 11.2 Wakeboard Bindings Distributors
- 11.3 Wakeboard Bindings Customer

# 12 WORLD FORECAST REVIEW FOR WAKEBOARD BINDINGS BY GEOGRAPHIC REGION

- 12.1 Global Wakeboard Bindings Market Size Forecast by Region
  - 12.1.1 Global Wakeboard Bindings Forecast by Region (2025-2030)
- 12.1.2 Global Wakeboard Bindings Annual Revenue Forecast by Region (2025-2030)
- 12.2 Americas Forecast by Country
- 12.3 APAC Forecast by Region
- 12.4 Europe Forecast by Country
- 12.5 Middle East & Africa Forecast by Country
- 12.6 Global Wakeboard Bindings Forecast by Type



# 12.7 Global Wakeboard Bindings Forecast by Application

#### 13 KEY PLAYERS ANALYSIS

1	2	. 1	Ι.	In	h	_

- 13.1.1 Jobe Company Information
- 13.1.2 Jobe Wakeboard Bindings Product Portfolios and Specifications
- 13.1.3 Jobe Wakeboard Bindings Sales, Revenue, Price and Gross Margin (2019-2024)
  - 13.1.4 Jobe Main Business Overview
  - 13.1.5 Jobe Latest Developments
- 13.2 Cabrinha Kites
- 13.2.1 Cabrinha Kites Company Information
- 13.2.2 Cabrinha Kites Wakeboard Bindings Product Portfolios and Specifications
- 13.2.3 Cabrinha Kites Wakeboard Bindings Sales, Revenue, Price and Gross Margin (2019-2024)
  - 13.2.4 Cabrinha Kites Main Business Overview
  - 13.2.5 Cabrinha Kites Latest Developments
- 13.3 Spinera
  - 13.3.1 Spinera Company Information
  - 13.3.2 Spinera Wakeboard Bindings Product Portfolios and Specifications
- 13.3.3 Spinera Wakeboard Bindings Sales, Revenue, Price and Gross Margin (2019-2024)
  - 13.3.4 Spinera Main Business Overview
  - 13.3.5 Spinera Latest Developments
- 13.4 Liquid Force Kiteboarding
  - 13.4.1 Liquid Force Kiteboarding Company Information
- 13.4.2 Liquid Force Kiteboarding Wakeboard Bindings Product Portfolios and Specifications
- 13.4.3 Liquid Force Kiteboarding Wakeboard Bindings Sales, Revenue, Price and Gross Margin (2019-2024)
  - 13.4.4 Liquid Force Kiteboarding Main Business Overview
  - 13.4.5 Liquid Force Kiteboarding Latest Developments
- 13.5 Slingshot Sports
  - 13.5.1 Slingshot Sports Company Information
  - 13.5.2 Slingshot Sports Wakeboard Bindings Product Portfolios and Specifications
- 13.5.3 Slingshot Sports Wakeboard Bindings Sales, Revenue, Price and Gross Margin (2019-2024)
  - 13.5.4 Slingshot Sports Main Business Overview



- 13.5.5 Slingshot Sports Latest Developments
- 13.6 O'Brien
- 13.6.1 O'Brien Company Information
- 13.6.2 O'Brien Wakeboard Bindings Product Portfolios and Specifications
- 13.6.3 O'Brien Wakeboard Bindings Sales, Revenue, Price and Gross Margin (2019-2024)
  - 13.6.4 O'Brien Main Business Overview
  - 13.6.5 O'Brien Latest Developments
- 13.7 Crazy Fly
  - 13.7.1 Crazy Fly Company Information
  - 13.7.2 Crazy Fly Wakeboard Bindings Product Portfolios and Specifications
- 13.7.3 Crazy Fly Wakeboard Bindings Sales, Revenue, Price and Gross Margin (2019-2024)
  - 13.7.4 Crazy Fly Main Business Overview
  - 13.7.5 Crazy Fly Latest Developments
- 13.8 Hyperlite
  - 13.8.1 Hyperlite Company Information
  - 13.8.2 Hyperlite Wakeboard Bindings Product Portfolios and Specifications
- 13.8.3 Hyperlite Wakeboard Bindings Sales, Revenue, Price and Gross Margin (2019-2024)
  - 13.8.4 Hyperlite Main Business Overview
  - 13.8.5 Hyperlite Latest Developments
- 13.9 Connelly skis
  - 13.9.1 Connelly skis Company Information
  - 13.9.2 Connelly skis Wakeboard Bindings Product Portfolios and Specifications
- 13.9.3 Connelly skis Wakeboard Bindings Sales, Revenue, Price and Gross Margin (2019-2024)
  - 13.9.4 Connelly skis Main Business Overview
  - 13.9.5 Connelly skis Latest Developments
- 13.10 Ron Marks
  - 13.10.1 Ron Marks Company Information
  - 13.10.2 Ron Marks Wakeboard Bindings Product Portfolios and Specifications
- 13.10.3 Ron Marks Wakeboard Bindings Sales, Revenue, Price and Gross Margin (2019-2024)
  - 13.10.4 Ron Marks Main Business Overview
  - 13.10.5 Ron Marks Latest Developments
- 13.11 AIRHEAD SPORTS GROUP
  - 13.11.1 AIRHEAD SPORTS GROUP Company Information
  - 13.11.2 AIRHEAD SPORTS GROUP Wakeboard Bindings Product Portfolios and



## **Specifications**

- 13.11.3 AIRHEAD SPORTS GROUP Wakeboard Bindings Sales, Revenue, Price and Gross Margin (2019-2024)
  - 13.11.4 AIRHEAD SPORTS GROUP Main Business Overview
  - 13.11.5 AIRHEAD SPORTS GROUP Latest Developments
- 13.12 Ronix
  - 13.12.1 Ronix Company Information
  - 13.12.2 Ronix Wakeboard Bindings Product Portfolios and Specifications
- 13.12.3 Ronix Wakeboard Bindings Sales, Revenue, Price and Gross Margin (2019-2024)
  - 13.12.4 Ronix Main Business Overview
  - 13.12.5 Ronix Latest Developments

#### 14 RESEARCH FINDINGS AND CONCLUSION



# **List Of Tables**

#### LIST OF TABLES

- Table 1. Wakeboard Bindings Annual Sales CAGR by Geographic Region (2019, 2023 & 2030) & (\$ millions)
- Table 2. Wakeboard Bindings Annual Sales CAGR by Country/Region (2019, 2023 & 2030) & (\$ millions)
- Table 3. Major Players of Lace-Up Wakeboard Bindings
- Table 4. Major Players of Buckled Wakeboard Bindings
- Table 5. Global Wakeboard Bindings Sales by Type (2019-2024) & (K Pairs)
- Table 6. Global Wakeboard Bindings Sales Market Share by Type (2019-2024)
- Table 7. Global Wakeboard Bindings Revenue by Type (2019-2024) & (\$ million)
- Table 8. Global Wakeboard Bindings Revenue Market Share by Type (2019-2024)
- Table 9. Global Wakeboard Bindings Sale Price by Type (2019-2024) & (USD/Pair)
- Table 10. Global Wakeboard Bindings Sales by Application (2019-2024) & (K Pairs)
- Table 11. Global Wakeboard Bindings Sales Market Share by Application (2019-2024)
- Table 12. Global Wakeboard Bindings Revenue by Application (2019-2024)
- Table 13. Global Wakeboard Bindings Revenue Market Share by Application (2019-2024)
- Table 14. Global Wakeboard Bindings Sale Price by Application (2019-2024) & (USD/Pair)
- Table 15. Global Wakeboard Bindings Sales by Company (2019-2024) & (K Pairs)
- Table 16. Global Wakeboard Bindings Sales Market Share by Company (2019-2024)
- Table 17. Global Wakeboard Bindings Revenue by Company (2019-2024) (\$ Millions)
- Table 18. Global Wakeboard Bindings Revenue Market Share by Company (2019-2024)
- Table 19. Global Wakeboard Bindings Sale Price by Company (2019-2024) & (USD/Pair)
- Table 20. Key Manufacturers Wakeboard Bindings Producing Area Distribution and Sales Area
- Table 21. Players Wakeboard Bindings Products Offered
- Table 22. Wakeboard Bindings Concentration Ratio (CR3, CR5 and CR10) & (2019-2024)
- Table 23. New Products and Potential Entrants
- Table 24. Mergers & Acquisitions, Expansion
- Table 25. Global Wakeboard Bindings Sales by Geographic Region (2019-2024) & (K Pairs)
- Table 26. Global Wakeboard Bindings Sales Market Share Geographic Region



(2019-2024)

- Table 27. Global Wakeboard Bindings Revenue by Geographic Region (2019-2024) & (\$ millions)
- Table 28. Global Wakeboard Bindings Revenue Market Share by Geographic Region (2019-2024)
- Table 29. Global Wakeboard Bindings Sales by Country/Region (2019-2024) & (K Pairs)
- Table 30. Global Wakeboard Bindings Sales Market Share by Country/Region (2019-2024)
- Table 31. Global Wakeboard Bindings Revenue by Country/Region (2019-2024) & (\$ millions)
- Table 32. Global Wakeboard Bindings Revenue Market Share by Country/Region (2019-2024)
- Table 33. Americas Wakeboard Bindings Sales by Country (2019-2024) & (K Pairs)
- Table 34. Americas Wakeboard Bindings Sales Market Share by Country (2019-2024)
- Table 35. Americas Wakeboard Bindings Revenue by Country (2019-2024) & (\$ Millions)
- Table 36. Americas Wakeboard Bindings Revenue Market Share by Country (2019-2024)
- Table 37. Americas Wakeboard Bindings Sales by Type (2019-2024) & (K Pairs)
- Table 38. Americas Wakeboard Bindings Sales by Application (2019-2024) & (K Pairs)
- Table 39. APAC Wakeboard Bindings Sales by Region (2019-2024) & (K Pairs)
- Table 40. APAC Wakeboard Bindings Sales Market Share by Region (2019-2024)
- Table 41. APAC Wakeboard Bindings Revenue by Region (2019-2024) & (\$ Millions)
- Table 42. APAC Wakeboard Bindings Revenue Market Share by Region (2019-2024)
- Table 43. APAC Wakeboard Bindings Sales by Type (2019-2024) & (K Pairs)
- Table 44. APAC Wakeboard Bindings Sales by Application (2019-2024) & (K Pairs)
- Table 45. Europe Wakeboard Bindings Sales by Country (2019-2024) & (K Pairs)
- Table 46. Europe Wakeboard Bindings Sales Market Share by Country (2019-2024)
- Table 47. Europe Wakeboard Bindings Revenue by Country (2019-2024) & (\$ Millions)
- Table 48. Europe Wakeboard Bindings Revenue Market Share by Country (2019-2024)
- Table 49. Europe Wakeboard Bindings Sales by Type (2019-2024) & (K Pairs)
- Table 50. Europe Wakeboard Bindings Sales by Application (2019-2024) & (K Pairs)
- Table 51. Middle East & Africa Wakeboard Bindings Sales by Country (2019-2024) & (K Pairs)
- Table 52. Middle East & Africa Wakeboard Bindings Sales Market Share by Country (2019-2024)
- Table 53. Middle East & Africa Wakeboard Bindings Revenue by Country (2019-2024) & (\$ Millions)



- Table 54. Middle East & Africa Wakeboard Bindings Revenue Market Share by Country (2019-2024)
- Table 55. Middle East & Africa Wakeboard Bindings Sales by Type (2019-2024) & (K Pairs)
- Table 56. Middle East & Africa Wakeboard Bindings Sales by Application (2019-2024) & (K Pairs)
- Table 57. Key Market Drivers & Growth Opportunities of Wakeboard Bindings
- Table 58. Key Market Challenges & Risks of Wakeboard Bindings
- Table 59. Key Industry Trends of Wakeboard Bindings
- Table 60. Wakeboard Bindings Raw Material
- Table 61. Key Suppliers of Raw Materials
- Table 62. Wakeboard Bindings Distributors List
- Table 63. Wakeboard Bindings Customer List
- Table 64. Global Wakeboard Bindings Sales Forecast by Region (2025-2030) & (K Pairs)
- Table 65. Global Wakeboard Bindings Revenue Forecast by Region (2025-2030) & (\$ millions)
- Table 66. Americas Wakeboard Bindings Sales Forecast by Country (2025-2030) & (K Pairs)
- Table 67. Americas Wakeboard Bindings Revenue Forecast by Country (2025-2030) & (\$ millions)
- Table 68. APAC Wakeboard Bindings Sales Forecast by Region (2025-2030) & (K Pairs)
- Table 69. APAC Wakeboard Bindings Revenue Forecast by Region (2025-2030) & (\$ millions)
- Table 70. Europe Wakeboard Bindings Sales Forecast by Country (2025-2030) & (K Pairs)
- Table 71. Europe Wakeboard Bindings Revenue Forecast by Country (2025-2030) & (\$ millions)
- Table 72. Middle East & Africa Wakeboard Bindings Sales Forecast by Country (2025-2030) & (K Pairs)
- Table 73. Middle East & Africa Wakeboard Bindings Revenue Forecast by Country (2025-2030) & (\$ millions)
- Table 74. Global Wakeboard Bindings Sales Forecast by Type (2025-2030) & (K Pairs)
- Table 75. Global Wakeboard Bindings Revenue Forecast by Type (2025-2030) & (\$ Millions)
- Table 76. Global Wakeboard Bindings Sales Forecast by Application (2025-2030) & (K Pairs)
- Table 77. Global Wakeboard Bindings Revenue Forecast by Application (2025-2030) &



## (\$ Millions)

Table 78. Jobe Basic Information, Wakeboard Bindings Manufacturing Base, Sales Area and Its Competitors

Table 79. Jobe Wakeboard Bindings Product Portfolios and Specifications

Table 80. Jobe Wakeboard Bindings Sales (K Pairs), Revenue (\$ Million), Price (USD/Pair) and Gross Margin (2019-2024)

Table 81. Jobe Main Business

Table 82. Jobe Latest Developments

Table 83. Cabrinha Kites Basic Information, Wakeboard Bindings Manufacturing Base, Sales Area and Its Competitors

Table 84. Cabrinha Kites Wakeboard Bindings Product Portfolios and Specifications

Table 85. Cabrinha Kites Wakeboard Bindings Sales (K Pairs), Revenue (\$ Million),

Price (USD/Pair) and Gross Margin (2019-2024)

Table 86. Cabrinha Kites Main Business

Table 87. Cabrinha Kites Latest Developments

Table 88. Spinera Basic Information, Wakeboard Bindings Manufacturing Base, Sales Area and Its Competitors

Table 89. Spinera Wakeboard Bindings Product Portfolios and Specifications

Table 90. Spinera Wakeboard Bindings Sales (K Pairs), Revenue (\$ Million), Price (USD/Pair) and Gross Margin (2019-2024)

Table 91. Spinera Main Business

Table 92. Spinera Latest Developments

Table 93. Liquid Force Kiteboarding Basic Information, Wakeboard Bindings

Manufacturing Base, Sales Area and Its Competitors

Table 94. Liquid Force Kiteboarding Wakeboard Bindings Product Portfolios and Specifications

Table 95. Liquid Force Kiteboarding Wakeboard Bindings Sales (K Pairs), Revenue (\$ Million), Price (USD/Pair) and Gross Margin (2019-2024)

Table 96. Liquid Force Kiteboarding Main Business

Table 97. Liquid Force Kiteboarding Latest Developments

Table 98. Slingshot Sports Basic Information, Wakeboard Bindings Manufacturing Base, Sales Area and Its Competitors

Table 99. Slingshot Sports Wakeboard Bindings Product Portfolios and Specifications

Table 100. Slingshot Sports Wakeboard Bindings Sales (K Pairs), Revenue (\$ Million),

Price (USD/Pair) and Gross Margin (2019-2024)

Table 101. Slingshot Sports Main Business

Table 102. Slingshot Sports Latest Developments

Table 103. O'Brien Basic Information, Wakeboard Bindings Manufacturing Base, Sales Area and Its Competitors



Table 104. O'Brien Wakeboard Bindings Product Portfolios and Specifications

Table 105. O'Brien Wakeboard Bindings Sales (K Pairs), Revenue (\$ Million), Price

(USD/Pair) and Gross Margin (2019-2024)

Table 106. O'Brien Main Business

Table 107. O'Brien Latest Developments

Table 108. Crazy Fly Basic Information, Wakeboard Bindings Manufacturing Base,

Sales Area and Its Competitors

Table 109. Crazy Fly Wakeboard Bindings Product Portfolios and Specifications

Table 110. Crazy Fly Wakeboard Bindings Sales (K Pairs), Revenue (\$ Million), Price

(USD/Pair) and Gross Margin (2019-2024)

Table 111. Crazy Fly Main Business

Table 112. Crazy Fly Latest Developments

Table 113. Hyperlite Basic Information, Wakeboard Bindings Manufacturing Base, Sales

Area and Its Competitors

Table 114. Hyperlite Wakeboard Bindings Product Portfolios and Specifications

Table 115. Hyperlite Wakeboard Bindings Sales (K Pairs), Revenue (\$ Million), Price

(USD/Pair) and Gross Margin (2019-2024)

Table 116. Hyperlite Main Business

Table 117. Hyperlite Latest Developments

Table 118. Connelly skis Basic Information, Wakeboard Bindings Manufacturing Base,

Sales Area and Its Competitors

Table 119. Connelly skis Wakeboard Bindings Product Portfolios and Specifications

Table 120. Connelly skis Wakeboard Bindings Sales (K Pairs), Revenue (\$ Million),

Price (USD/Pair) and Gross Margin (2019-2024)

Table 121. Connelly skis Main Business

Table 122. Connelly skis Latest Developments

Table 123. Ron Marks Basic Information, Wakeboard Bindings Manufacturing Base,

Sales Area and Its Competitors

Table 124. Ron Marks Wakeboard Bindings Product Portfolios and Specifications

Table 125. Ron Marks Wakeboard Bindings Sales (K Pairs), Revenue (\$ Million), Price

(USD/Pair) and Gross Margin (2019-2024)

Table 126. Ron Marks Main Business

Table 127. Ron Marks Latest Developments

Table 128. AIRHEAD SPORTS GROUP Basic Information, Wakeboard Bindings

Manufacturing Base, Sales Area and Its Competitors

Table 129. AIRHEAD SPORTS GROUP Wakeboard Bindings Product Portfolios and

**Specifications** 

Table 130. AIRHEAD SPORTS GROUP Wakeboard Bindings Sales (K Pairs), Revenue

(\$ Million), Price (USD/Pair) and Gross Margin (2019-2024)



Table 131. AIRHEAD SPORTS GROUP Main Business

Table 132. AIRHEAD SPORTS GROUP Latest Developments

Table 133. Ronix Basic Information, Wakeboard Bindings Manufacturing Base, Sales Area and Its Competitors

Table 134. Ronix Wakeboard Bindings Product Portfolios and Specifications

Table 135. Ronix Wakeboard Bindings Sales (K Pairs), Revenue (\$ Million), Price

(USD/Pair) and Gross Margin (2019-2024)

Table 136. Ronix Main Business

Table 137. Ronix Latest Developments



# **List Of Figures**

#### LIST OF FIGURES

- Figure 1. Picture of Wakeboard Bindings
- Figure 2. Wakeboard Bindings Report Years Considered
- Figure 3. Research Objectives
- Figure 4. Research Methodology
- Figure 5. Research Process and Data Source
- Figure 6. Global Wakeboard Bindings Sales Growth Rate 2019-2030 (K Pairs)
- Figure 7. Global Wakeboard Bindings Revenue Growth Rate 2019-2030 (\$ Millions)
- Figure 8. Wakeboard Bindings Sales by Region (2019, 2023 & 2030) & (\$ Millions)
- Figure 9. Product Picture of Lace-Up Wakeboard Bindings
- Figure 10. Product Picture of Buckled Wakeboard Bindings
- Figure 11. Global Wakeboard Bindings Sales Market Share by Type in 2023
- Figure 12. Global Wakeboard Bindings Revenue Market Share by Type (2019-2024)
- Figure 13. Wakeboard Bindings Consumed in Sports Race
- Figure 14. Global Wakeboard Bindings Market: Sports Race (2019-2024) & (K Pairs)
- Figure 15. Wakeboard Bindings Consumed in Entertainment
- Figure 16. Global Wakeboard Bindings Market: Entertainment (2019-2024) & (K Pairs)
- Figure 17. Global Wakeboard Bindings Sales Market Share by Application (2023)
- Figure 18. Global Wakeboard Bindings Revenue Market Share by Application in 2023
- Figure 19. Wakeboard Bindings Sales Market by Company in 2023 (K Pairs)
- Figure 20. Global Wakeboard Bindings Sales Market Share by Company in 2023
- Figure 21. Wakeboard Bindings Revenue Market by Company in 2023 (\$ Million)
- Figure 22. Global Wakeboard Bindings Revenue Market Share by Company in 2023
- Figure 23. Global Wakeboard Bindings Sales Market Share by Geographic Region (2019-2024)
- Figure 24. Global Wakeboard Bindings Revenue Market Share by Geographic Region in 2023
- Figure 25. Americas Wakeboard Bindings Sales 2019-2024 (K Pairs)
- Figure 26. Americas Wakeboard Bindings Revenue 2019-2024 (\$ Millions)
- Figure 27. APAC Wakeboard Bindings Sales 2019-2024 (K Pairs)
- Figure 28. APAC Wakeboard Bindings Revenue 2019-2024 (\$ Millions)
- Figure 29. Europe Wakeboard Bindings Sales 2019-2024 (K Pairs)
- Figure 30. Europe Wakeboard Bindings Revenue 2019-2024 (\$ Millions)
- Figure 31. Middle East & Africa Wakeboard Bindings Sales 2019-2024 (K Pairs)
- Figure 32. Middle East & Africa Wakeboard Bindings Revenue 2019-2024 (\$ Millions)
- Figure 33. Americas Wakeboard Bindings Sales Market Share by Country in 2023



- Figure 34. Americas Wakeboard Bindings Revenue Market Share by Country in 2023
- Figure 35. Americas Wakeboard Bindings Sales Market Share by Type (2019-2024)
- Figure 36. Americas Wakeboard Bindings Sales Market Share by Application (2019-2024)
- Figure 37. United States Wakeboard Bindings Revenue Growth 2019-2024 (\$ Millions)
- Figure 38. Canada Wakeboard Bindings Revenue Growth 2019-2024 (\$ Millions)
- Figure 39. Mexico Wakeboard Bindings Revenue Growth 2019-2024 (\$ Millions)
- Figure 40. Brazil Wakeboard Bindings Revenue Growth 2019-2024 (\$ Millions)
- Figure 41. APAC Wakeboard Bindings Sales Market Share by Region in 2023
- Figure 42. APAC Wakeboard Bindings Revenue Market Share by Regions in 2023
- Figure 43. APAC Wakeboard Bindings Sales Market Share by Type (2019-2024)
- Figure 44. APAC Wakeboard Bindings Sales Market Share by Application (2019-2024)
- Figure 45. China Wakeboard Bindings Revenue Growth 2019-2024 (\$ Millions)
- Figure 46. Japan Wakeboard Bindings Revenue Growth 2019-2024 (\$ Millions)
- Figure 47. South Korea Wakeboard Bindings Revenue Growth 2019-2024 (\$ Millions)
- Figure 48. Southeast Asia Wakeboard Bindings Revenue Growth 2019-2024 (\$ Millions)
- Figure 49. India Wakeboard Bindings Revenue Growth 2019-2024 (\$ Millions)
- Figure 50. Australia Wakeboard Bindings Revenue Growth 2019-2024 (\$ Millions)
- Figure 51. China Taiwan Wakeboard Bindings Revenue Growth 2019-2024 (\$ Millions)
- Figure 52. Europe Wakeboard Bindings Sales Market Share by Country in 2023
- Figure 53. Europe Wakeboard Bindings Revenue Market Share by Country in 2023
- Figure 54. Europe Wakeboard Bindings Sales Market Share by Type (2019-2024)
- Figure 55. Europe Wakeboard Bindings Sales Market Share by Application (2019-2024)
- Figure 56. Germany Wakeboard Bindings Revenue Growth 2019-2024 (\$ Millions)
- Figure 57. France Wakeboard Bindings Revenue Growth 2019-2024 (\$ Millions)
- Figure 58. UK Wakeboard Bindings Revenue Growth 2019-2024 (\$ Millions)
- Figure 59. Italy Wakeboard Bindings Revenue Growth 2019-2024 (\$ Millions)
- Figure 60. Russia Wakeboard Bindings Revenue Growth 2019-2024 (\$ Millions)
- Figure 61. Middle East & Africa Wakeboard Bindings Sales Market Share by Country in 2023
- Figure 62. Middle East & Africa Wakeboard Bindings Revenue Market Share by Country in 2023
- Figure 63. Middle East & Africa Wakeboard Bindings Sales Market Share by Type (2019-2024)
- Figure 64. Middle East & Africa Wakeboard Bindings Sales Market Share by Application (2019-2024)
- Figure 65. Egypt Wakeboard Bindings Revenue Growth 2019-2024 (\$ Millions)
- Figure 66. South Africa Wakeboard Bindings Revenue Growth 2019-2024 (\$ Millions)
- Figure 67. Israel Wakeboard Bindings Revenue Growth 2019-2024 (\$ Millions)



- Figure 68. Turkey Wakeboard Bindings Revenue Growth 2019-2024 (\$ Millions)
- Figure 69. GCC Country Wakeboard Bindings Revenue Growth 2019-2024 (\$ Millions)
- Figure 70. Manufacturing Cost Structure Analysis of Wakeboard Bindings in 2023
- Figure 71. Manufacturing Process Analysis of Wakeboard Bindings
- Figure 72. Industry Chain Structure of Wakeboard Bindings
- Figure 73. Channels of Distribution
- Figure 74. Global Wakeboard Bindings Sales Market Forecast by Region (2025-2030)
- Figure 75. Global Wakeboard Bindings Revenue Market Share Forecast by Region (2025-2030)
- Figure 76. Global Wakeboard Bindings Sales Market Share Forecast by Type (2025-2030)
- Figure 77. Global Wakeboard Bindings Revenue Market Share Forecast by Type (2025-2030)
- Figure 78. Global Wakeboard Bindings Sales Market Share Forecast by Application (2025-2030)
- Figure 79. Global Wakeboard Bindings Revenue Market Share Forecast by Application (2025-2030)



#### I would like to order

Product name: Global Wakeboard Bindings Market Growth 2024-2030
Product link: <a href="https://marketpublishers.com/r/G590FF6F5C9BEN.html">https://marketpublishers.com/r/G590FF6F5C9BEN.html</a>

Price: US\$ 3,660.00 (Single User License / Electronic Delivery)

If you want to order Corporate License or Hard Copy, please, contact our Customer

Service:

info@marketpublishers.com

# **Payment**

First name:

To pay by Credit Card (Visa, MasterCard, American Express, PayPal), please, click button on product page <a href="https://marketpublishers.com/r/G590FF6F5C9BEN.html">https://marketpublishers.com/r/G590FF6F5C9BEN.html</a>

To pay by Wire Transfer, please, fill in your contact details in the form below:

Last name:	
Email:	
Company:	
Address:	
City:	
Zip code:	
Country:	
Tel:	
Fax:	
Your message:	
	**All fields are required
	Custumer signature

Please, note that by ordering from marketpublishers.com you are agreeing to our Terms & Conditions at <a href="https://marketpublishers.com/docs/terms.html">https://marketpublishers.com/docs/terms.html</a>

To place an order via fax simply print this form, fill in the information below and fax the completed form to +44 20 7900 3970