

# Global Violet Essential Oil Market Growth 2024-2030

https://marketpublishers.com/r/G220E3413026EN.html

Date: June 2024

Pages: 111

Price: US\$ 3,660.00 (Single User License)

ID: G220E3413026EN

# **Abstracts**

The report requires updating with new data and is sent in 48 hours after order is placed.

According to our LPI (LP Information) latest study, the global Violet Essential Oil market size was valued at US\$ million in 2023. With growing demand in downstream market, the Violet Essential Oil is forecast to a readjusted size of US\$ million by 2030 with a CAGR of % during review period.

The research report highlights the growth potential of the global Violet Essential Oil market. Violet Essential Oil are expected to show stable growth in the future market. However, product differentiation, reducing costs, and supply chain optimization remain crucial for the widespread adoption of Violet Essential Oil. Market players need to invest in research and development, forge strategic partnerships, and align their offerings with evolving consumer preferences to capitalize on the immense opportunities presented by the Violet Essential Oil market.

Violet essential oil is the essential oil extracted from violet leaves, especially ?-ionone, which can fight tumors and remove toxins from the body.

#### Key Features:

The report on Violet Essential Oil market reflects various aspects and provide valuable insights into the industry.

Market Size and Growth: The research report provide an overview of the current size and growth of the Violet Essential Oil market. It may include historical data, market segmentation by Type (e.g., Natural Essential Oil, Synthetic Essential Oil), and regional breakdowns.



Market Drivers and Challenges: The report can identify and analyse the factors driving the growth of the Violet Essential Oil market, such as government regulations, environmental concerns, technological advancements, and changing consumer preferences. It can also highlight the challenges faced by the industry, including infrastructure limitations, range anxiety, and high upfront costs.

Competitive Landscape: The research report provides analysis of the competitive landscape within the Violet Essential Oil market. It includes profiles of key players, their market share, strategies, and product offerings. The report can also highlight emerging players and their potential impact on the market.

Technological Developments: The research report can delve into the latest technological developments in the Violet Essential Oil industry. This include advancements in Violet Essential Oil technology, Violet Essential Oil new entrants, Violet Essential Oil new investment, and other innovations that are shaping the future of Violet Essential Oil.

Downstream Procumbent Preference: The report can shed light on customer procumbent behaviour and adoption trends in the Violet Essential Oil market. It includes factors influencing customer 'purchasing decisions, preferences for Violet Essential Oil product.

Government Policies and Incentives: The research report analyse the impact of government policies and incentives on the Violet Essential Oil market. This may include an assessment of regulatory frameworks, subsidies, tax incentives, and other measures aimed at promoting Violet Essential Oil market. The report also evaluates the effectiveness of these policies in driving market growth.

Environmental Impact and Sustainability: The research report assess the environmental impact and sustainability aspects of the Violet Essential Oil market.

Market Forecasts and Future Outlook: Based on the analysis conducted, the research report provide market forecasts and outlook for the Violet Essential Oil industry. This includes projections of market size, growth rates, regional trends, and predictions on technological advancements and policy developments.

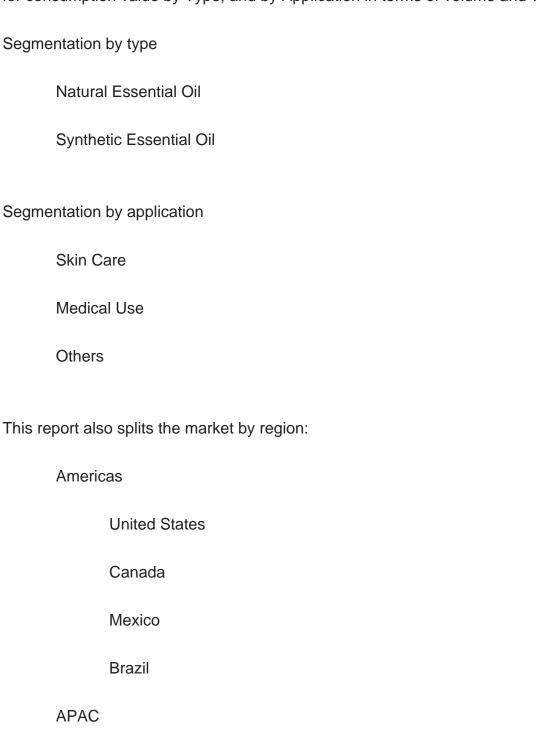
Recommendations and Opportunities: The report conclude with recommendations for industry stakeholders, policymakers, and investors. It highlights potential opportunities for market players to capitalize on emerging trends, overcome challenges, and



contribute to the growth and development of the Violet Essential Oil market.

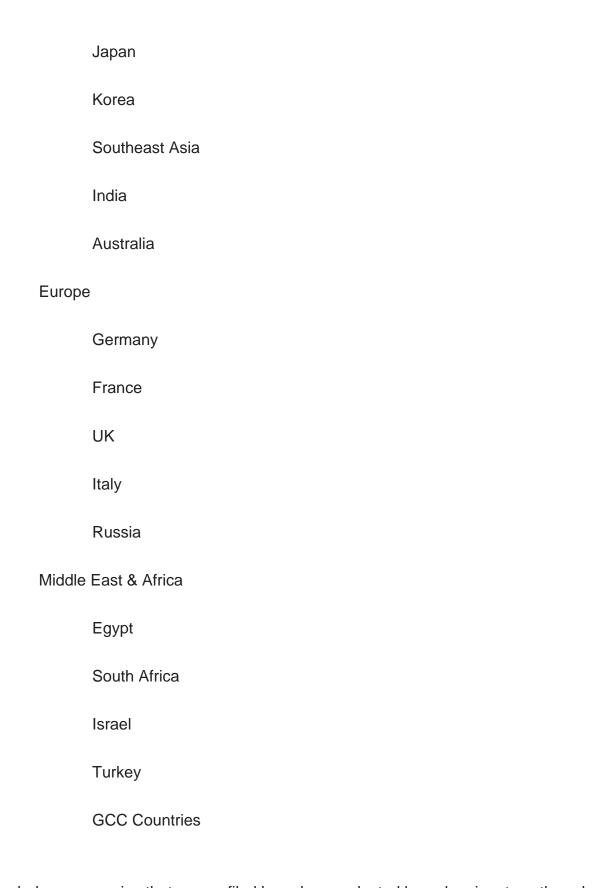
Market Segmentation:

Violet Essential Oil market is split by Type and by Application. For the period 2019-2030, the growth among segments provides accurate calculations and forecasts for consumption value by Type, and by Application in terms of volume and value.



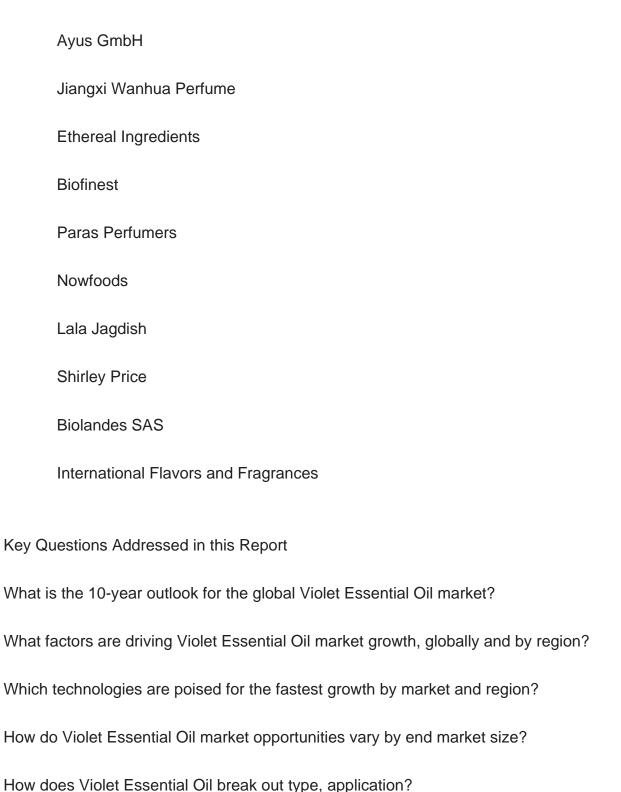
China





The below companies that are profiled have been selected based on inputs gathered from primary experts and analyzing the company's coverage, product portfolio, its market penetration.







# **Contents**

#### 1 SCOPE OF THE REPORT

- 1.1 Market Introduction
- 1.2 Years Considered
- 1.3 Research Objectives
- 1.4 Market Research Methodology
- 1.5 Research Process and Data Source
- 1.6 Economic Indicators
- 1.7 Currency Considered
- 1.8 Market Estimation Caveats

#### **2 EXECUTIVE SUMMARY**

- 2.1 World Market Overview
  - 2.1.1 Global Violet Essential Oil Annual Sales 2019-2030
- 2.1.2 World Current & Future Analysis for Violet Essential Oil by Geographic Region, 2019, 2023 & 2030
- 2.1.3 World Current & Future Analysis for Violet Essential Oil by Country/Region, 2019, 2023 & 2030
- 2.2 Violet Essential Oil Segment by Type
  - 2.2.1 Natural Essential Oil
  - 2.2.2 Synthetic Essential Oil
- 2.3 Violet Essential Oil Sales by Type
  - 2.3.1 Global Violet Essential Oil Sales Market Share by Type (2019-2024)
  - 2.3.2 Global Violet Essential Oil Revenue and Market Share by Type (2019-2024)
  - 2.3.3 Global Violet Essential Oil Sale Price by Type (2019-2024)
- 2.4 Violet Essential Oil Segment by Application
  - 2.4.1 Skin Care
  - 2.4.2 Medical Use
  - 2.4.3 Others
- 2.5 Violet Essential Oil Sales by Application
  - 2.5.1 Global Violet Essential Oil Sale Market Share by Application (2019-2024)
- 2.5.2 Global Violet Essential Oil Revenue and Market Share by Application (2019-2024)
  - 2.5.3 Global Violet Essential Oil Sale Price by Application (2019-2024)

## 3 GLOBAL VIOLET ESSENTIAL OIL BY COMPANY



- 3.1 Global Violet Essential Oil Breakdown Data by Company
  - 3.1.1 Global Violet Essential Oil Annual Sales by Company (2019-2024)
  - 3.1.2 Global Violet Essential Oil Sales Market Share by Company (2019-2024)
- 3.2 Global Violet Essential Oil Annual Revenue by Company (2019-2024)
  - 3.2.1 Global Violet Essential Oil Revenue by Company (2019-2024)
- 3.2.2 Global Violet Essential Oil Revenue Market Share by Company (2019-2024)
- 3.3 Global Violet Essential Oil Sale Price by Company
- 3.4 Key Manufacturers Violet Essential Oil Producing Area Distribution, Sales Area, Product Type
  - 3.4.1 Key Manufacturers Violet Essential Oil Product Location Distribution
  - 3.4.2 Players Violet Essential Oil Products Offered
- 3.5 Market Concentration Rate Analysis
  - 3.5.1 Competition Landscape Analysis
  - 3.5.2 Concentration Ratio (CR3, CR5 and CR10) & (2019-2024)
- 3.6 New Products and Potential Entrants
- 3.7 Mergers & Acquisitions, Expansion

# 4 WORLD HISTORIC REVIEW FOR VIOLET ESSENTIAL OIL BY GEOGRAPHIC REGION

- 4.1 World Historic Violet Essential Oil Market Size by Geographic Region (2019-2024)
- 4.1.1 Global Violet Essential Oil Annual Sales by Geographic Region (2019-2024)
- 4.1.2 Global Violet Essential Oil Annual Revenue by Geographic Region (2019-2024)
- 4.2 World Historic Violet Essential Oil Market Size by Country/Region (2019-2024)
- 4.2.1 Global Violet Essential Oil Annual Sales by Country/Region (2019-2024)
- 4.2.2 Global Violet Essential Oil Annual Revenue by Country/Region (2019-2024)
- 4.3 Americas Violet Essential Oil Sales Growth
- 4.4 APAC Violet Essential Oil Sales Growth
- 4.5 Europe Violet Essential Oil Sales Growth
- 4.6 Middle East & Africa Violet Essential Oil Sales Growth

#### **5 AMERICAS**

- 5.1 Americas Violet Essential Oil Sales by Country
  - 5.1.1 Americas Violet Essential Oil Sales by Country (2019-2024)
  - 5.1.2 Americas Violet Essential Oil Revenue by Country (2019-2024)
- 5.2 Americas Violet Essential Oil Sales by Type
- 5.3 Americas Violet Essential Oil Sales by Application



- 5.4 United States
- 5.5 Canada
- 5.6 Mexico
- 5.7 Brazil

#### 6 APAC

- 6.1 APAC Violet Essential Oil Sales by Region
  - 6.1.1 APAC Violet Essential Oil Sales by Region (2019-2024)
  - 6.1.2 APAC Violet Essential Oil Revenue by Region (2019-2024)
- 6.2 APAC Violet Essential Oil Sales by Type
- 6.3 APAC Violet Essential Oil Sales by Application
- 6.4 China
- 6.5 Japan
- 6.6 South Korea
- 6.7 Southeast Asia
- 6.8 India
- 6.9 Australia
- 6.10 China Taiwan

#### **7 EUROPE**

- 7.1 Europe Violet Essential Oil by Country
  - 7.1.1 Europe Violet Essential Oil Sales by Country (2019-2024)
- 7.1.2 Europe Violet Essential Oil Revenue by Country (2019-2024)
- 7.2 Europe Violet Essential Oil Sales by Type
- 7.3 Europe Violet Essential Oil Sales by Application
- 7.4 Germany
- 7.5 France
- 7.6 UK
- 7.7 Italy
- 7.8 Russia

#### **8 MIDDLE EAST & AFRICA**

- 8.1 Middle East & Africa Violet Essential Oil by Country
  - 8.1.1 Middle East & Africa Violet Essential Oil Sales by Country (2019-2024)
  - 8.1.2 Middle East & Africa Violet Essential Oil Revenue by Country (2019-2024)
- 8.2 Middle East & Africa Violet Essential Oil Sales by Type



- 8.3 Middle East & Africa Violet Essential Oil Sales by Application
- 8.4 Egypt
- 8.5 South Africa
- 8.6 Israel
- 8.7 Turkey
- 8.8 GCC Countries

## 9 MARKET DRIVERS, CHALLENGES AND TRENDS

- 9.1 Market Drivers & Growth Opportunities
- 9.2 Market Challenges & Risks
- 9.3 Industry Trends

#### 10 MANUFACTURING COST STRUCTURE ANALYSIS

- 10.1 Raw Material and Suppliers
- 10.2 Manufacturing Cost Structure Analysis of Violet Essential Oil
- 10.3 Manufacturing Process Analysis of Violet Essential Oil
- 10.4 Industry Chain Structure of Violet Essential Oil

## 11 MARKETING, DISTRIBUTORS AND CUSTOMER

- 11.1 Sales Channel
  - 11.1.1 Direct Channels
  - 11.1.2 Indirect Channels
- 11.2 Violet Essential Oil Distributors
- 11.3 Violet Essential Oil Customer

# 12 WORLD FORECAST REVIEW FOR VIOLET ESSENTIAL OIL BY GEOGRAPHIC REGION

- 12.1 Global Violet Essential Oil Market Size Forecast by Region
  - 12.1.1 Global Violet Essential Oil Forecast by Region (2025-2030)
  - 12.1.2 Global Violet Essential Oil Annual Revenue Forecast by Region (2025-2030)
- 12.2 Americas Forecast by Country
- 12.3 APAC Forecast by Region
- 12.4 Europe Forecast by Country
- 12.5 Middle East & Africa Forecast by Country
- 12.6 Global Violet Essential Oil Forecast by Type



# 12.7 Global Violet Essential Oil Forecast by Application

#### 13 KEY PLAYERS ANALYSIS

- 13.1 Ayus GmbH
  - 13.1.1 Ayus GmbH Company Information
  - 13.1.2 Ayus GmbH Violet Essential Oil Product Portfolios and Specifications
- 13.1.3 Ayus GmbH Violet Essential Oil Sales, Revenue, Price and Gross Margin (2019-2024)
  - 13.1.4 Ayus GmbH Main Business Overview
  - 13.1.5 Ayus GmbH Latest Developments
- 13.2 Jiangxi Wanhua Perfume
- 13.2.1 Jiangxi Wanhua Perfume Company Information
- 13.2.2 Jiangxi Wanhua Perfume Violet Essential Oil Product Portfolios and Specifications
- 13.2.3 Jiangxi Wanhua Perfume Violet Essential Oil Sales, Revenue, Price and Gross Margin (2019-2024)
  - 13.2.4 Jiangxi Wanhua Perfume Main Business Overview
  - 13.2.5 Jiangxi Wanhua Perfume Latest Developments
- 13.3 Ethereal Ingredients
  - 13.3.1 Ethereal Ingredients Company Information
  - 13.3.2 Ethereal Ingredients Violet Essential Oil Product Portfolios and Specifications
- 13.3.3 Ethereal Ingredients Violet Essential Oil Sales, Revenue, Price and Gross Margin (2019-2024)
  - 13.3.4 Ethereal Ingredients Main Business Overview
  - 13.3.5 Ethereal Ingredients Latest Developments
- 13.4 Biofinest
  - 13.4.1 Biofinest Company Information
- 13.4.2 Biofinest Violet Essential Oil Product Portfolios and Specifications
- 13.4.3 Biofinest Violet Essential Oil Sales, Revenue, Price and Gross Margin (2019-2024)
  - 13.4.4 Biofinest Main Business Overview
  - 13.4.5 Biofinest Latest Developments
- 13.5 Paras Perfumers
- 13.5.1 Paras Perfumers Company Information
- 13.5.2 Paras Perfumers Violet Essential Oil Product Portfolios and Specifications
- 13.5.3 Paras Perfumers Violet Essential Oil Sales, Revenue, Price and Gross Margin (2019-2024)
  - 13.5.4 Paras Perfumers Main Business Overview



- 13.5.5 Paras Perfumers Latest Developments
- 13.6 Nowfoods
  - 13.6.1 Nowfoods Company Information
  - 13.6.2 Nowfoods Violet Essential Oil Product Portfolios and Specifications
- 13.6.3 Nowfoods Violet Essential Oil Sales, Revenue, Price and Gross Margin (2019-2024)
  - 13.6.4 Nowfoods Main Business Overview
  - 13.6.5 Nowfoods Latest Developments
- 13.7 Lala Jagdish
  - 13.7.1 Lala Jagdish Company Information
  - 13.7.2 Lala Jagdish Violet Essential Oil Product Portfolios and Specifications
- 13.7.3 Lala Jagdish Violet Essential Oil Sales, Revenue, Price and Gross Margin (2019-2024)
  - 13.7.4 Lala Jagdish Main Business Overview
  - 13.7.5 Lala Jagdish Latest Developments
- 13.8 Shirley Price
  - 13.8.1 Shirley Price Company Information
  - 13.8.2 Shirley Price Violet Essential Oil Product Portfolios and Specifications
- 13.8.3 Shirley Price Violet Essential Oil Sales, Revenue, Price and Gross Margin (2019-2024)
  - 13.8.4 Shirley Price Main Business Overview
  - 13.8.5 Shirley Price Latest Developments
- 13.9 Biolandes SAS
  - 13.9.1 Biolandes SAS Company Information
  - 13.9.2 Biolandes SAS Violet Essential Oil Product Portfolios and Specifications
- 13.9.3 Biolandes SAS Violet Essential Oil Sales, Revenue, Price and Gross Margin (2019-2024)
  - 13.9.4 Biolandes SAS Main Business Overview
- 13.9.5 Biolandes SAS Latest Developments
- 13.10 International Flavors and Fragrances
  - 13.10.1 International Flavors and Fragrances Company Information
- 13.10.2 International Flavors and Fragrances Violet Essential Oil Product Portfolios and Specifications
- 13.10.3 International Flavors and Fragrances Violet Essential Oil Sales, Revenue, Price and Gross Margin (2019-2024)
  - 13.10.4 International Flavors and Fragrances Main Business Overview
  - 13.10.5 International Flavors and Fragrances Latest Developments

### 14 RESEARCH FINDINGS AND CONCLUSION







# **List Of Tables**

#### LIST OF TABLES

- Table 1. Violet Essential Oil Annual Sales CAGR by Geographic Region (2019, 2023 &
- 2030) & (\$ millions)
- Table 2. Violet Essential Oil Annual Sales CAGR by Country/Region (2019, 2023 &
- 2030) & (\$ millions)
- Table 3. Major Players of Natural Essential Oil
- Table 4. Major Players of Synthetic Essential Oil
- Table 5. Global Violet Essential Oil Sales by Type (2019-2024) & (K Tons)
- Table 6. Global Violet Essential Oil Sales Market Share by Type (2019-2024)
- Table 7. Global Violet Essential Oil Revenue by Type (2019-2024) & (\$ million)
- Table 8. Global Violet Essential Oil Revenue Market Share by Type (2019-2024)
- Table 9. Global Violet Essential Oil Sale Price by Type (2019-2024) & (US\$/Ton)
- Table 10. Global Violet Essential Oil Sales by Application (2019-2024) & (K Tons)
- Table 11. Global Violet Essential Oil Sales Market Share by Application (2019-2024)
- Table 12. Global Violet Essential Oil Revenue by Application (2019-2024)
- Table 13. Global Violet Essential Oil Revenue Market Share by Application (2019-2024)
- Table 14. Global Violet Essential Oil Sale Price by Application (2019-2024) & (US\$/Ton)
- Table 15. Global Violet Essential Oil Sales by Company (2019-2024) & (K Tons)
- Table 16. Global Violet Essential Oil Sales Market Share by Company (2019-2024)
- Table 17. Global Violet Essential Oil Revenue by Company (2019-2024) (\$ Millions)
- Table 18. Global Violet Essential Oil Revenue Market Share by Company (2019-2024)
- Table 19. Global Violet Essential Oil Sale Price by Company (2019-2024) & (US\$/Ton)
- Table 20. Key Manufacturers Violet Essential Oil Producing Area Distribution and Sales Area
- Table 21. Players Violet Essential Oil Products Offered
- Table 22. Violet Essential Oil Concentration Ratio (CR3, CR5 and CR10) & (2019-2024)
- Table 23. New Products and Potential Entrants
- Table 24. Mergers & Acquisitions, Expansion
- Table 25. Global Violet Essential Oil Sales by Geographic Region (2019-2024) & (K Tons)
- Table 26. Global Violet Essential Oil Sales Market Share Geographic Region (2019-2024)
- Table 27. Global Violet Essential Oil Revenue by Geographic Region (2019-2024) & (\$ millions)
- Table 28. Global Violet Essential Oil Revenue Market Share by Geographic Region (2019-2024)



- Table 29. Global Violet Essential Oil Sales by Country/Region (2019-2024) & (K Tons)
- Table 30. Global Violet Essential Oil Sales Market Share by Country/Region (2019-2024)
- Table 31. Global Violet Essential Oil Revenue by Country/Region (2019-2024) & (\$ millions)
- Table 32. Global Violet Essential Oil Revenue Market Share by Country/Region (2019-2024)
- Table 33. Americas Violet Essential Oil Sales by Country (2019-2024) & (K Tons)
- Table 34. Americas Violet Essential Oil Sales Market Share by Country (2019-2024)
- Table 35. Americas Violet Essential Oil Revenue by Country (2019-2024) & (\$ Millions)
- Table 36. Americas Violet Essential Oil Revenue Market Share by Country (2019-2024)
- Table 37. Americas Violet Essential Oil Sales by Type (2019-2024) & (K Tons)
- Table 38. Americas Violet Essential Oil Sales by Application (2019-2024) & (K Tons)
- Table 39. APAC Violet Essential Oil Sales by Region (2019-2024) & (K Tons)
- Table 40. APAC Violet Essential Oil Sales Market Share by Region (2019-2024)
- Table 41. APAC Violet Essential Oil Revenue by Region (2019-2024) & (\$ Millions)
- Table 42. APAC Violet Essential Oil Revenue Market Share by Region (2019-2024)
- Table 43. APAC Violet Essential Oil Sales by Type (2019-2024) & (K Tons)
- Table 44. APAC Violet Essential Oil Sales by Application (2019-2024) & (K Tons)
- Table 45. Europe Violet Essential Oil Sales by Country (2019-2024) & (K Tons)
- Table 46. Europe Violet Essential Oil Sales Market Share by Country (2019-2024)
- Table 47. Europe Violet Essential Oil Revenue by Country (2019-2024) & (\$ Millions)
- Table 48. Europe Violet Essential Oil Revenue Market Share by Country (2019-2024)
- Table 49. Europe Violet Essential Oil Sales by Type (2019-2024) & (K Tons)
- Table 50. Europe Violet Essential Oil Sales by Application (2019-2024) & (K Tons)
- Table 51. Middle East & Africa Violet Essential Oil Sales by Country (2019-2024) & (K Tons)
- Table 52. Middle East & Africa Violet Essential Oil Sales Market Share by Country (2019-2024)
- Table 53. Middle East & Africa Violet Essential Oil Revenue by Country (2019-2024) & (\$ Millions)
- Table 54. Middle East & Africa Violet Essential Oil Revenue Market Share by Country (2019-2024)
- Table 55. Middle East & Africa Violet Essential Oil Sales by Type (2019-2024) & (K Tons)
- Table 56. Middle East & Africa Violet Essential Oil Sales by Application (2019-2024) & (K Tons)
- Table 57. Key Market Drivers & Growth Opportunities of Violet Essential Oil
- Table 58. Key Market Challenges & Risks of Violet Essential Oil



- Table 59. Key Industry Trends of Violet Essential Oil
- Table 60. Violet Essential Oil Raw Material
- Table 61. Key Suppliers of Raw Materials
- Table 62. Violet Essential Oil Distributors List
- Table 63. Violet Essential Oil Customer List
- Table 64. Global Violet Essential Oil Sales Forecast by Region (2025-2030) & (K Tons)
- Table 65. Global Violet Essential Oil Revenue Forecast by Region (2025-2030) & (\$ millions)
- Table 66. Americas Violet Essential Oil Sales Forecast by Country (2025-2030) & (K Tons)
- Table 67. Americas Violet Essential Oil Revenue Forecast by Country (2025-2030) & (\$ millions)
- Table 68. APAC Violet Essential Oil Sales Forecast by Region (2025-2030) & (K Tons)
- Table 69. APAC Violet Essential Oil Revenue Forecast by Region (2025-2030) & (\$ millions)
- Table 70. Europe Violet Essential Oil Sales Forecast by Country (2025-2030) & (K Tons)
- Table 71. Europe Violet Essential Oil Revenue Forecast by Country (2025-2030) & (\$ millions)
- Table 72. Middle East & Africa Violet Essential Oil Sales Forecast by Country (2025-2030) & (K Tons)
- Table 73. Middle East & Africa Violet Essential Oil Revenue Forecast by Country (2025-2030) & (\$ millions)
- Table 74. Global Violet Essential Oil Sales Forecast by Type (2025-2030) & (K Tons)
- Table 75. Global Violet Essential Oil Revenue Forecast by Type (2025-2030) & (\$ Millions)
- Table 76. Global Violet Essential Oil Sales Forecast by Application (2025-2030) & (K Tons)
- Table 77. Global Violet Essential Oil Revenue Forecast by Application (2025-2030) & (\$ Millions)
- Table 78. Ayus GmbH Basic Information, Violet Essential Oil Manufacturing Base, Sales Area and Its Competitors
- Table 79. Ayus GmbH Violet Essential Oil Product Portfolios and Specifications
- Table 80. Ayus GmbH Violet Essential Oil Sales (K Tons), Revenue (\$ Million), Price (US\$/Ton) and Gross Margin (2019-2024)
- Table 81. Ayus GmbH Main Business
- Table 82. Ayus GmbH Latest Developments
- Table 83. Jiangxi Wanhua Perfume Basic Information, Violet Essential Oil Manufacturing Base, Sales Area and Its Competitors



Table 84. Jiangxi Wanhua Perfume Violet Essential Oil Product Portfolios and Specifications

Table 85. Jiangxi Wanhua Perfume Violet Essential Oil Sales (K Tons), Revenue (\$ Million), Price (US\$/Ton) and Gross Margin (2019-2024)

Table 86. Jiangxi Wanhua Perfume Main Business

Table 87. Jiangxi Wanhua Perfume Latest Developments

Table 88. Ethereal Ingredients Basic Information, Violet Essential Oil Manufacturing

Base, Sales Area and Its Competitors

Table 89. Ethereal Ingredients Violet Essential Oil Product Portfolios and Specifications

Table 90. Ethereal Ingredients Violet Essential Oil Sales (K Tons), Revenue (\$ Million),

Price (US\$/Ton) and Gross Margin (2019-2024)

Table 91. Ethereal Ingredients Main Business

Table 92. Ethereal Ingredients Latest Developments

Table 93. Biofinest Basic Information, Violet Essential Oil Manufacturing Base, Sales Area and Its Competitors

Table 94. Biofinest Violet Essential Oil Product Portfolios and Specifications

Table 95. Biofinest Violet Essential Oil Sales (K Tons), Revenue (\$ Million), Price

(US\$/Ton) and Gross Margin (2019-2024)

Table 96. Biofinest Main Business

Table 97. Biofinest Latest Developments

Table 98. Paras Perfumers Basic Information, Violet Essential Oil Manufacturing Base,

Sales Area and Its Competitors

Table 99. Paras Perfumers Violet Essential Oil Product Portfolios and Specifications

Table 100. Paras Perfumers Violet Essential Oil Sales (K Tons), Revenue (\$ Million),

Price (US\$/Ton) and Gross Margin (2019-2024)

Table 101. Paras Perfumers Main Business

Table 102. Paras Perfumers Latest Developments

Table 103. Nowfoods Basic Information, Violet Essential Oil Manufacturing Base, Sales Area and Its Competitors

Table 104. Nowfoods Violet Essential Oil Product Portfolios and Specifications

Table 105. Nowfoods Violet Essential Oil Sales (K Tons), Revenue (\$ Million), Price

(US\$/Ton) and Gross Margin (2019-2024)

Table 106. Nowfoods Main Business

Table 107. Nowfoods Latest Developments

Table 108. Lala Jagdish Basic Information, Violet Essential Oil Manufacturing Base,

Sales Area and Its Competitors

Table 109. Lala Jagdish Violet Essential Oil Product Portfolios and Specifications

Table 110. Lala Jagdish Violet Essential Oil Sales (K Tons), Revenue (\$ Million), Price

(US\$/Ton) and Gross Margin (2019-2024)



Table 111. Lala Jagdish Main Business

Table 112. Lala Jagdish Latest Developments

Table 113. Shirley Price Basic Information, Violet Essential Oil Manufacturing Base,

Sales Area and Its Competitors

Table 114. Shirley Price Violet Essential Oil Product Portfolios and Specifications

Table 115. Shirley Price Violet Essential Oil Sales (K Tons), Revenue (\$ Million), Price

(US\$/Ton) and Gross Margin (2019-2024)

Table 116. Shirley Price Main Business

Table 117. Shirley Price Latest Developments

Table 118. Biolandes SAS Basic Information, Violet Essential Oil Manufacturing Base,

Sales Area and Its Competitors

Table 119. Biolandes SAS Violet Essential Oil Product Portfolios and Specifications

Table 120. Biolandes SAS Violet Essential Oil Sales (K Tons), Revenue (\$ Million),

Price (US\$/Ton) and Gross Margin (2019-2024)

Table 121. Biolandes SAS Main Business

Table 122. Biolandes SAS Latest Developments

Table 123. International Flavors and Fragrances Basic Information, Violet Essential Oil

Manufacturing Base, Sales Area and Its Competitors

Table 124. International Flavors and Fragrances Violet Essential Oil Product Portfolios

and Specifications

Table 125. International Flavors and Fragrances Violet Essential Oil Sales (K Tons),

Revenue (\$ Million), Price (US\$/Ton) and Gross Margin (2019-2024)

Table 126. International Flavors and Fragrances Main Business

Table 127. International Flavors and Fragrances Latest Developments



# **List Of Figures**

#### **LIST OF FIGURES**

- Figure 1. Picture of Violet Essential Oil
- Figure 2. Violet Essential Oil Report Years Considered
- Figure 3. Research Objectives
- Figure 4. Research Methodology
- Figure 5. Research Process and Data Source
- Figure 6. Global Violet Essential Oil Sales Growth Rate 2019-2030 (K Tons)
- Figure 7. Global Violet Essential Oil Revenue Growth Rate 2019-2030 (\$ Millions)
- Figure 8. Violet Essential Oil Sales by Region (2019, 2023 & 2030) & (\$ Millions)
- Figure 9. Product Picture of Natural Essential Oil
- Figure 10. Product Picture of Synthetic Essential Oil
- Figure 11. Global Violet Essential Oil Sales Market Share by Type in 2023
- Figure 12. Global Violet Essential Oil Revenue Market Share by Type (2019-2024)
- Figure 13. Violet Essential Oil Consumed in Skin Care
- Figure 14. Global Violet Essential Oil Market: Skin Care (2019-2024) & (K Tons)
- Figure 15. Violet Essential Oil Consumed in Medical Use
- Figure 16. Global Violet Essential Oil Market: Medical Use (2019-2024) & (K Tons)
- Figure 17. Violet Essential Oil Consumed in Others
- Figure 18. Global Violet Essential Oil Market: Others (2019-2024) & (K Tons)
- Figure 19. Global Violet Essential Oil Sales Market Share by Application (2023)
- Figure 20. Global Violet Essential Oil Revenue Market Share by Application in 2023
- Figure 21. Violet Essential Oil Sales Market by Company in 2023 (K Tons)
- Figure 22. Global Violet Essential Oil Sales Market Share by Company in 2023
- Figure 23. Violet Essential Oil Revenue Market by Company in 2023 (\$ Million)
- Figure 24. Global Violet Essential Oil Revenue Market Share by Company in 2023
- Figure 25. Global Violet Essential Oil Sales Market Share by Geographic Region (2019-2024)
- Figure 26. Global Violet Essential Oil Revenue Market Share by Geographic Region in 2023
- Figure 27. Americas Violet Essential Oil Sales 2019-2024 (K Tons)
- Figure 28. Americas Violet Essential Oil Revenue 2019-2024 (\$ Millions)
- Figure 29. APAC Violet Essential Oil Sales 2019-2024 (K Tons)
- Figure 30. APAC Violet Essential Oil Revenue 2019-2024 (\$ Millions)
- Figure 31. Europe Violet Essential Oil Sales 2019-2024 (K Tons)
- Figure 32. Europe Violet Essential Oil Revenue 2019-2024 (\$ Millions)
- Figure 33. Middle East & Africa Violet Essential Oil Sales 2019-2024 (K Tons)



- Figure 34. Middle East & Africa Violet Essential Oil Revenue 2019-2024 (\$ Millions)
- Figure 35. Americas Violet Essential Oil Sales Market Share by Country in 2023
- Figure 36. Americas Violet Essential Oil Revenue Market Share by Country in 2023
- Figure 37. Americas Violet Essential Oil Sales Market Share by Type (2019-2024)
- Figure 38. Americas Violet Essential Oil Sales Market Share by Application (2019-2024)
- Figure 39. United States Violet Essential Oil Revenue Growth 2019-2024 (\$ Millions)
- Figure 40. Canada Violet Essential Oil Revenue Growth 2019-2024 (\$ Millions)
- Figure 41. Mexico Violet Essential Oil Revenue Growth 2019-2024 (\$ Millions)
- Figure 42. Brazil Violet Essential Oil Revenue Growth 2019-2024 (\$ Millions)
- Figure 43. APAC Violet Essential Oil Sales Market Share by Region in 2023
- Figure 44. APAC Violet Essential Oil Revenue Market Share by Regions in 2023
- Figure 45. APAC Violet Essential Oil Sales Market Share by Type (2019-2024)
- Figure 46. APAC Violet Essential Oil Sales Market Share by Application (2019-2024)
- Figure 47. China Violet Essential Oil Revenue Growth 2019-2024 (\$ Millions)
- Figure 48. Japan Violet Essential Oil Revenue Growth 2019-2024 (\$ Millions)
- Figure 49. South Korea Violet Essential Oil Revenue Growth 2019-2024 (\$ Millions)
- Figure 50. Southeast Asia Violet Essential Oil Revenue Growth 2019-2024 (\$ Millions)
- Figure 51. India Violet Essential Oil Revenue Growth 2019-2024 (\$ Millions)
- Figure 52. Australia Violet Essential Oil Revenue Growth 2019-2024 (\$ Millions)
- Figure 53. China Taiwan Violet Essential Oil Revenue Growth 2019-2024 (\$ Millions)
- Figure 54. Europe Violet Essential Oil Sales Market Share by Country in 2023
- Figure 55. Europe Violet Essential Oil Revenue Market Share by Country in 2023
- Figure 56. Europe Violet Essential Oil Sales Market Share by Type (2019-2024)
- Figure 57. Europe Violet Essential Oil Sales Market Share by Application (2019-2024)
- Figure 58. Germany Violet Essential Oil Revenue Growth 2019-2024 (\$ Millions)
- Figure 59. France Violet Essential Oil Revenue Growth 2019-2024 (\$ Millions)
- Figure 60. UK Violet Essential Oil Revenue Growth 2019-2024 (\$ Millions)
- Figure 61. Italy Violet Essential Oil Revenue Growth 2019-2024 (\$ Millions)
- Figure 62. Russia Violet Essential Oil Revenue Growth 2019-2024 (\$ Millions)
- Figure 63. Middle East & Africa Violet Essential Oil Sales Market Share by Country in 2023
- Figure 64. Middle East & Africa Violet Essential Oil Revenue Market Share by Country in 2023
- Figure 65. Middle East & Africa Violet Essential Oil Sales Market Share by Type (2019-2024)
- Figure 66. Middle East & Africa Violet Essential Oil Sales Market Share by Application (2019-2024)
- Figure 67. Egypt Violet Essential Oil Revenue Growth 2019-2024 (\$ Millions)
- Figure 68. South Africa Violet Essential Oil Revenue Growth 2019-2024 (\$ Millions)



- Figure 69. Israel Violet Essential Oil Revenue Growth 2019-2024 (\$ Millions)
- Figure 70. Turkey Violet Essential Oil Revenue Growth 2019-2024 (\$ Millions)
- Figure 71. GCC Country Violet Essential Oil Revenue Growth 2019-2024 (\$ Millions)
- Figure 72. Manufacturing Cost Structure Analysis of Violet Essential Oil in 2023
- Figure 73. Manufacturing Process Analysis of Violet Essential Oil
- Figure 74. Industry Chain Structure of Violet Essential Oil
- Figure 75. Channels of Distribution
- Figure 76. Global Violet Essential Oil Sales Market Forecast by Region (2025-2030)
- Figure 77. Global Violet Essential Oil Revenue Market Share Forecast by Region (2025-2030)
- Figure 78. Global Violet Essential Oil Sales Market Share Forecast by Type (2025-2030)
- Figure 79. Global Violet Essential Oil Revenue Market Share Forecast by Type (2025-2030)
- Figure 80. Global Violet Essential Oil Sales Market Share Forecast by Application (2025-2030)
- Figure 81. Global Violet Essential Oil Revenue Market Share Forecast by Application (2025-2030)



## I would like to order

Product name: Global Violet Essential Oil Market Growth 2024-2030
Product link: <a href="https://marketpublishers.com/r/G220E3413026EN.html">https://marketpublishers.com/r/G220E3413026EN.html</a>

Price: US\$ 3,660.00 (Single User License / Electronic Delivery)

If you want to order Corporate License or Hard Copy, please, contact our Customer

Service:

info@marketpublishers.com

# **Payment**

To pay by Credit Card (Visa, MasterCard, American Express, PayPal), please, click button on product page <a href="https://marketpublishers.com/r/G220E3413026EN.html">https://marketpublishers.com/r/G220E3413026EN.html</a>

To pay by Wire Transfer, please, fill in your contact details in the form below:

First name:		
Last name:		
Email:		
Company:		
Address:		
City:		
Zip code:		
Country:		
Tel:		
Fax:		
Your message:		
	**All fields are required	
	Custumer signature	

Please, note that by ordering from marketpublishers.com you are agreeing to our Terms & Conditions at <a href="https://marketpublishers.com/docs/terms.html">https://marketpublishers.com/docs/terms.html</a>

To place an order via fax simply print this form, fill in the information below and fax the completed form to +44 20 7900 3970