

# Global Video Conference Phone Market Growth 2024-2030

https://marketpublishers.com/r/G60107E0A42BEN.html

Date: March 2024

Pages: 115

Price: US\$ 3,660.00 (Single User License)

ID: G60107E0A42BEN

### **Abstracts**

The report requires updating with new data and is sent in 48 hours after order is placed.

According to our LPI (LP Information) latest study, the global Video Conference Phone market size was valued at US\$ million in 2023. With growing demand in downstream market, the Video Conference Phone is forecast to a readjusted size of US\$ million by 2030 with a CAGR of % during review period.

The research report highlights the growth potential of the global Video Conference Phone market. Video Conference Phone are expected to show stable growth in the future market. However, product differentiation, reducing costs, and supply chain optimization remain crucial for the widespread adoption of Video Conference Phone. Market players need to invest in research and development, forge strategic partnerships, and align their offerings with evolving consumer preferences to capitalize on the immense opportunities presented by the Video Conference Phone market.

#### Key Features:

The report on Video Conference Phone market reflects various aspects and provide valuable insights into the industry.

Market Size and Growth: The research report provide an overview of the current size and growth of the Video Conference Phone market. It may include historical data, market segmentation by Type (e.g., Endpoint Systems, Multipoint Systems), and regional breakdowns.

Market Drivers and Challenges: The report can identify and analyse the factors driving



the growth of the Video Conference Phone market, such as government regulations, environmental concerns, technological advancements, and changing consumer preferences. It can also highlight the challenges faced by the industry, including infrastructure limitations, range anxiety, and high upfront costs.

Competitive Landscape: The research report provides analysis of the competitive landscape within the Video Conference Phone market. It includes profiles of key players, their market share, strategies, and product offerings. The report can also highlight emerging players and their potential impact on the market.

Technological Developments: The research report can delve into the latest technological developments in the Video Conference Phone industry. This include advancements in Video Conference Phone technology, Video Conference Phone new entrants, Video Conference Phone new investment, and other innovations that are shaping the future of Video Conference Phone.

Downstream Procumbent Preference: The report can shed light on customer procumbent behaviour and adoption trends in the Video Conference Phone market. It includes factors influencing customer 'purchasing decisions, preferences for Video Conference Phone product.

Government Policies and Incentives: The research report analyse the impact of government policies and incentives on the Video Conference Phone market. This may include an assessment of regulatory frameworks, subsidies, tax incentives, and other measures aimed at promoting Video Conference Phone market. The report also evaluates the effectiveness of these policies in driving market growth.

Environmental Impact and Sustainability: The research report assess the environmental impact and sustainability aspects of the Video Conference Phone market.

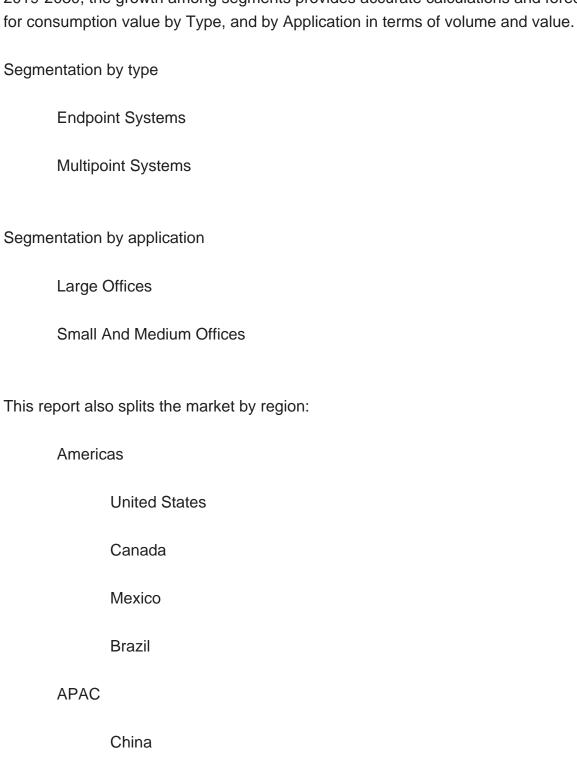
Market Forecasts and Future Outlook: Based on the analysis conducted, the research report provide market forecasts and outlook for the Video Conference Phone industry. This includes projections of market size, growth rates, regional trends, and predictions on technological advancements and policy developments.

Recommendations and Opportunities: The report conclude with recommendations for industry stakeholders, policymakers, and investors. It highlights potential opportunities for market players to capitalize on emerging trends, overcome challenges, and contribute to the growth and development of the Video Conference Phone market.



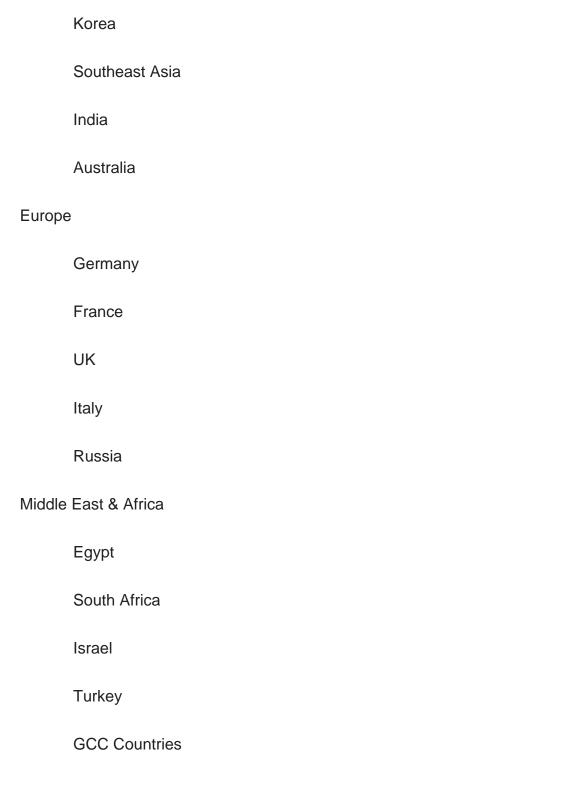
#### Market Segmentation:

Video Conference Phone market is split by Type and by Application. For the period 2019-2030, the growth among segments provides accurate calculations and forecasts for consumption value by Type, and by Application in terms of volume and value.



Japan

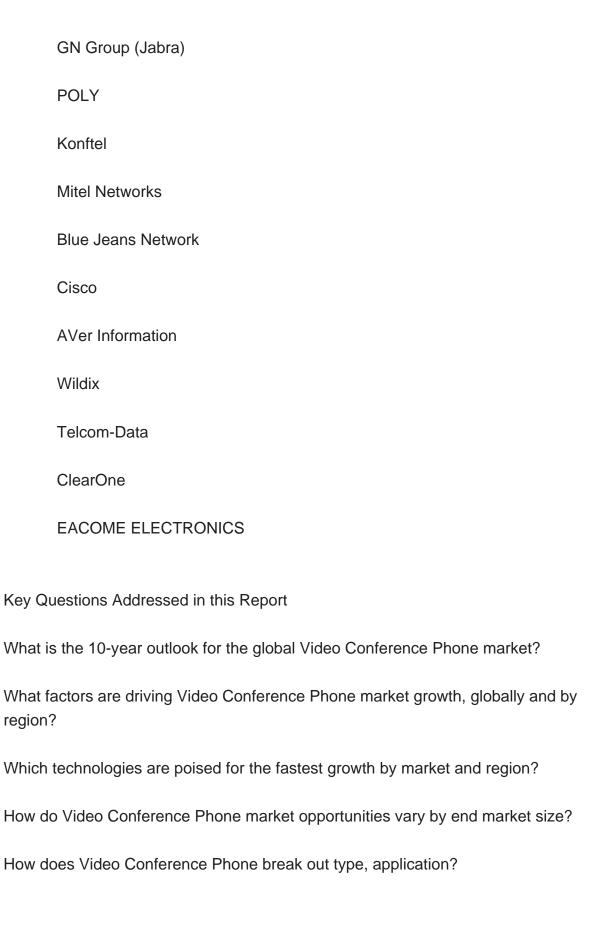




The below companies that are profiled have been selected based on inputs gathered from primary experts and analyzing the company's coverage, product portfolio, its market penetration.

Yealink







#### **Contents**

#### 1 SCOPE OF THE REPORT

- 1.1 Market Introduction
- 1.2 Years Considered
- 1.3 Research Objectives
- 1.4 Market Research Methodology
- 1.5 Research Process and Data Source
- 1.6 Economic Indicators
- 1.7 Currency Considered
- 1.8 Market Estimation Caveats

#### **2 EXECUTIVE SUMMARY**

- 2.1 World Market Overview
  - 2.1.1 Global Video Conference Phone Annual Sales 2019-2030
- 2.1.2 World Current & Future Analysis for Video Conference Phone by Geographic Region, 2019, 2023 & 2030
- 2.1.3 World Current & Future Analysis for Video Conference Phone by Country/Region, 2019, 2023 & 2030
- 2.2 Video Conference Phone Segment by Type
  - 2.2.1 Endpoint Systems
  - 2.2.2 Multipoint Systems
- 2.3 Video Conference Phone Sales by Type
  - 2.3.1 Global Video Conference Phone Sales Market Share by Type (2019-2024)
- 2.3.2 Global Video Conference Phone Revenue and Market Share by Type (2019-2024)
  - 2.3.3 Global Video Conference Phone Sale Price by Type (2019-2024)
- 2.4 Video Conference Phone Segment by Application
  - 2.4.1 Large Offices
  - 2.4.2 Small And Medium Offices
- 2.5 Video Conference Phone Sales by Application
  - 2.5.1 Global Video Conference Phone Sale Market Share by Application (2019-2024)
- 2.5.2 Global Video Conference Phone Revenue and Market Share by Application (2019-2024)
  - 2.5.3 Global Video Conference Phone Sale Price by Application (2019-2024)

#### **3 GLOBAL VIDEO CONFERENCE PHONE BY COMPANY**



- 3.1 Global Video Conference Phone Breakdown Data by Company
  - 3.1.1 Global Video Conference Phone Annual Sales by Company (2019-2024)
  - 3.1.2 Global Video Conference Phone Sales Market Share by Company (2019-2024)
- 3.2 Global Video Conference Phone Annual Revenue by Company (2019-2024)
  - 3.2.1 Global Video Conference Phone Revenue by Company (2019-2024)
- 3.2.2 Global Video Conference Phone Revenue Market Share by Company (2019-2024)
- 3.3 Global Video Conference Phone Sale Price by Company
- 3.4 Key Manufacturers Video Conference Phone Producing Area Distribution, Sales Area, Product Type
  - 3.4.1 Key Manufacturers Video Conference Phone Product Location Distribution
  - 3.4.2 Players Video Conference Phone Products Offered
- 3.5 Market Concentration Rate Analysis
  - 3.5.1 Competition Landscape Analysis
  - 3.5.2 Concentration Ratio (CR3, CR5 and CR10) & (2019-2024)
- 3.6 New Products and Potential Entrants
- 3.7 Mergers & Acquisitions, Expansion

# 4 WORLD HISTORIC REVIEW FOR VIDEO CONFERENCE PHONE BY GEOGRAPHIC REGION

- 4.1 World Historic Video Conference Phone Market Size by Geographic Region (2019-2024)
- 4.1.1 Global Video Conference Phone Annual Sales by Geographic Region (2019-2024)
- 4.1.2 Global Video Conference Phone Annual Revenue by Geographic Region (2019-2024)
- 4.2 World Historic Video Conference Phone Market Size by Country/Region (2019-2024)
  - 4.2.1 Global Video Conference Phone Annual Sales by Country/Region (2019-2024)
- 4.2.2 Global Video Conference Phone Annual Revenue by Country/Region (2019-2024)
- 4.3 Americas Video Conference Phone Sales Growth
- 4.4 APAC Video Conference Phone Sales Growth
- 4.5 Europe Video Conference Phone Sales Growth
- 4.6 Middle East & Africa Video Conference Phone Sales Growth

#### **5 AMERICAS**



- 5.1 Americas Video Conference Phone Sales by Country
  - 5.1.1 Americas Video Conference Phone Sales by Country (2019-2024)
  - 5.1.2 Americas Video Conference Phone Revenue by Country (2019-2024)
- 5.2 Americas Video Conference Phone Sales by Type
- 5.3 Americas Video Conference Phone Sales by Application
- 5.4 United States
- 5.5 Canada
- 5.6 Mexico
- 5.7 Brazil

#### 6 APAC

- 6.1 APAC Video Conference Phone Sales by Region
  - 6.1.1 APAC Video Conference Phone Sales by Region (2019-2024)
- 6.1.2 APAC Video Conference Phone Revenue by Region (2019-2024)
- 6.2 APAC Video Conference Phone Sales by Type
- 6.3 APAC Video Conference Phone Sales by Application
- 6.4 China
- 6.5 Japan
- 6.6 South Korea
- 6.7 Southeast Asia
- 6.8 India
- 6.9 Australia
- 6.10 China Taiwan

#### **7 EUROPE**

- 7.1 Europe Video Conference Phone by Country
  - 7.1.1 Europe Video Conference Phone Sales by Country (2019-2024)
  - 7.1.2 Europe Video Conference Phone Revenue by Country (2019-2024)
- 7.2 Europe Video Conference Phone Sales by Type
- 7.3 Europe Video Conference Phone Sales by Application
- 7.4 Germany
- 7.5 France
- 7.6 UK
- 7.7 Italy
- 7.8 Russia



#### **8 MIDDLE EAST & AFRICA**

- 8.1 Middle East & Africa Video Conference Phone by Country
  - 8.1.1 Middle East & Africa Video Conference Phone Sales by Country (2019-2024)
  - 8.1.2 Middle East & Africa Video Conference Phone Revenue by Country (2019-2024)
- 8.2 Middle East & Africa Video Conference Phone Sales by Type
- 8.3 Middle East & Africa Video Conference Phone Sales by Application
- 8.4 Egypt
- 8.5 South Africa
- 8.6 Israel
- 8.7 Turkey
- 8.8 GCC Countries

#### 9 MARKET DRIVERS, CHALLENGES AND TRENDS

- 9.1 Market Drivers & Growth Opportunities
- 9.2 Market Challenges & Risks
- 9.3 Industry Trends

#### 10 MANUFACTURING COST STRUCTURE ANALYSIS

- 10.1 Raw Material and Suppliers
- 10.2 Manufacturing Cost Structure Analysis of Video Conference Phone
- 10.3 Manufacturing Process Analysis of Video Conference Phone
- 10.4 Industry Chain Structure of Video Conference Phone

#### 11 MARKETING, DISTRIBUTORS AND CUSTOMER

- 11.1 Sales Channel
  - 11.1.1 Direct Channels
  - 11.1.2 Indirect Channels
- 11.2 Video Conference Phone Distributors
- 11.3 Video Conference Phone Customer

# 12 WORLD FORECAST REVIEW FOR VIDEO CONFERENCE PHONE BY GEOGRAPHIC REGION

12.1 Global Video Conference Phone Market Size Forecast by Region 12.1.1 Global Video Conference Phone Forecast by Region (2025-2030)



- 12.1.2 Global Video Conference Phone Annual Revenue Forecast by Region (2025-2030)
- 12.2 Americas Forecast by Country
- 12.3 APAC Forecast by Region
- 12.4 Europe Forecast by Country
- 12.5 Middle East & Africa Forecast by Country
- 12.6 Global Video Conference Phone Forecast by Type
- 12.7 Global Video Conference Phone Forecast by Application

#### 13 KEY PLAYERS ANALYSIS

- 13.1 Yealink
  - 13.1.1 Yealink Company Information
  - 13.1.2 Yealink Video Conference Phone Product Portfolios and Specifications
- 13.1.3 Yealink Video Conference Phone Sales, Revenue, Price and Gross Margin (2019-2024)
  - 13.1.4 Yealink Main Business Overview
  - 13.1.5 Yealink Latest Developments
- 13.2 GN Group (Jabra)
  - 13.2.1 GN Group (Jabra) Company Information
- 13.2.2 GN Group (Jabra) Video Conference Phone Product Portfolios and Specifications
- 13.2.3 GN Group (Jabra) Video Conference Phone Sales, Revenue, Price and Gross Margin (2019-2024)
  - 13.2.4 GN Group (Jabra) Main Business Overview
  - 13.2.5 GN Group (Jabra) Latest Developments
- 13.3 POLY
  - 13.3.1 POLY Company Information
  - 13.3.2 POLY Video Conference Phone Product Portfolios and Specifications
- 13.3.3 POLY Video Conference Phone Sales, Revenue, Price and Gross Margin (2019-2024)
  - 13.3.4 POLY Main Business Overview
  - 13.3.5 POLY Latest Developments
- 13.4 Konftel
  - 13.4.1 Konftel Company Information
  - 13.4.2 Konftel Video Conference Phone Product Portfolios and Specifications
- 13.4.3 Konftel Video Conference Phone Sales, Revenue, Price and Gross Margin (2019-2024)
  - 13.4.4 Konftel Main Business Overview



- 13.4.5 Konftel Latest Developments
- 13.5 Mitel Networks
- 13.5.1 Mitel Networks Company Information
- 13.5.2 Mitel Networks Video Conference Phone Product Portfolios and Specifications
- 13.5.3 Mitel Networks Video Conference Phone Sales, Revenue, Price and Gross Margin (2019-2024)
  - 13.5.4 Mitel Networks Main Business Overview
  - 13.5.5 Mitel Networks Latest Developments
- 13.6 Blue Jeans Network
  - 13.6.1 Blue Jeans Network Company Information
- 13.6.2 Blue Jeans Network Video Conference Phone Product Portfolios and Specifications
- 13.6.3 Blue Jeans Network Video Conference Phone Sales, Revenue, Price and Gross Margin (2019-2024)
  - 13.6.4 Blue Jeans Network Main Business Overview
  - 13.6.5 Blue Jeans Network Latest Developments
- 13.7 Cisco
  - 13.7.1 Cisco Company Information
  - 13.7.2 Cisco Video Conference Phone Product Portfolios and Specifications
- 13.7.3 Cisco Video Conference Phone Sales, Revenue, Price and Gross Margin (2019-2024)
  - 13.7.4 Cisco Main Business Overview
  - 13.7.5 Cisco Latest Developments
- 13.8 AVer Information
  - 13.8.1 AVer Information Company Information
- 13.8.2 AVer Information Video Conference Phone Product Portfolios and Specifications
- 13.8.3 AVer Information Video Conference Phone Sales, Revenue, Price and Gross Margin (2019-2024)
  - 13.8.4 AVer Information Main Business Overview
  - 13.8.5 AVer Information Latest Developments
- 13.9 Wildix
  - 13.9.1 Wildix Company Information
  - 13.9.2 Wildix Video Conference Phone Product Portfolios and Specifications
- 13.9.3 Wildix Video Conference Phone Sales, Revenue, Price and Gross Margin (2019-2024)
  - 13.9.4 Wildix Main Business Overview
  - 13.9.5 Wildix Latest Developments
- 13.10 Telcom-Data



- 13.10.1 Telcom-Data Company Information
- 13.10.2 Telcom-Data Video Conference Phone Product Portfolios and Specifications
- 13.10.3 Telcom-Data Video Conference Phone Sales, Revenue, Price and Gross Margin (2019-2024)
  - 13.10.4 Telcom-Data Main Business Overview
- 13.10.5 Telcom-Data Latest Developments
- 13.11 ClearOne
  - 13.11.1 ClearOne Company Information
  - 13.11.2 ClearOne Video Conference Phone Product Portfolios and Specifications
- 13.11.3 ClearOne Video Conference Phone Sales, Revenue, Price and Gross Margin (2019-2024)
  - 13.11.4 ClearOne Main Business Overview
  - 13.11.5 ClearOne Latest Developments
- 13.12 EACOME ELECTRONICS
- 13.12.1 EACOME ELECTRONICS Company Information
- 13.12.2 EACOME ELECTRONICS Video Conference Phone Product Portfolios and Specifications
- 13.12.3 EACOME ELECTRONICS Video Conference Phone Sales, Revenue, Price and Gross Margin (2019-2024)
  - 13.12.4 EACOME ELECTRONICS Main Business Overview
  - 13.12.5 EACOME ELECTRONICS Latest Developments

#### 14 RESEARCH FINDINGS AND CONCLUSION



#### **List Of Tables**

#### LIST OF TABLES

- Table 1. Video Conference Phone Annual Sales CAGR by Geographic Region (2019, 2023 & 2030) & (\$ millions)
- Table 2. Video Conference Phone Annual Sales CAGR by Country/Region (2019, 2023 & 2030) & (\$ millions)
- Table 3. Major Players of Endpoint Systems
- Table 4. Major Players of Multipoint Systems
- Table 5. Global Video Conference Phone Sales by Type (2019-2024) & (K Units)
- Table 6. Global Video Conference Phone Sales Market Share by Type (2019-2024)
- Table 7. Global Video Conference Phone Revenue by Type (2019-2024) & (\$ million)
- Table 8. Global Video Conference Phone Revenue Market Share by Type (2019-2024)
- Table 9. Global Video Conference Phone Sale Price by Type (2019-2024) & (USD/Unit)
- Table 10. Global Video Conference Phone Sales by Application (2019-2024) & (K Units)
- Table 11. Global Video Conference Phone Sales Market Share by Application (2019-2024)
- Table 12. Global Video Conference Phone Revenue by Application (2019-2024)
- Table 13. Global Video Conference Phone Revenue Market Share by Application (2019-2024)
- Table 14. Global Video Conference Phone Sale Price by Application (2019-2024) & (USD/Unit)
- Table 15. Global Video Conference Phone Sales by Company (2019-2024) & (K Units)
- Table 16. Global Video Conference Phone Sales Market Share by Company (2019-2024)
- Table 17. Global Video Conference Phone Revenue by Company (2019-2024) (\$ Millions)
- Table 18. Global Video Conference Phone Revenue Market Share by Company (2019-2024)
- Table 19. Global Video Conference Phone Sale Price by Company (2019-2024) & (USD/Unit)
- Table 20. Key Manufacturers Video Conference Phone Producing Area Distribution and Sales Area
- Table 21. Players Video Conference Phone Products Offered
- Table 22. Video Conference Phone Concentration Ratio (CR3, CR5 and CR10) & (2019-2024)
- Table 23. New Products and Potential Entrants
- Table 24. Mergers & Acquisitions, Expansion



- Table 25. Global Video Conference Phone Sales by Geographic Region (2019-2024) & (K Units)
- Table 26. Global Video Conference Phone Sales Market Share Geographic Region (2019-2024)
- Table 27. Global Video Conference Phone Revenue by Geographic Region (2019-2024) & (\$ millions)
- Table 28. Global Video Conference Phone Revenue Market Share by Geographic Region (2019-2024)
- Table 29. Global Video Conference Phone Sales by Country/Region (2019-2024) & (K Units)
- Table 30. Global Video Conference Phone Sales Market Share by Country/Region (2019-2024)
- Table 31. Global Video Conference Phone Revenue by Country/Region (2019-2024) & (\$ millions)
- Table 32. Global Video Conference Phone Revenue Market Share by Country/Region (2019-2024)
- Table 33. Americas Video Conference Phone Sales by Country (2019-2024) & (K Units)
- Table 34. Americas Video Conference Phone Sales Market Share by Country (2019-2024)
- Table 35. Americas Video Conference Phone Revenue by Country (2019-2024) & (\$ Millions)
- Table 36. Americas Video Conference Phone Revenue Market Share by Country (2019-2024)
- Table 37. Americas Video Conference Phone Sales by Type (2019-2024) & (K Units)
- Table 38. Americas Video Conference Phone Sales by Application (2019-2024) & (K Units)
- Table 39. APAC Video Conference Phone Sales by Region (2019-2024) & (K Units)
- Table 40. APAC Video Conference Phone Sales Market Share by Region (2019-2024)
- Table 41. APAC Video Conference Phone Revenue by Region (2019-2024) & (\$ Millions)
- Table 42. APAC Video Conference Phone Revenue Market Share by Region (2019-2024)
- Table 43. APAC Video Conference Phone Sales by Type (2019-2024) & (K Units)
- Table 44. APAC Video Conference Phone Sales by Application (2019-2024) & (K Units)
- Table 45. Europe Video Conference Phone Sales by Country (2019-2024) & (K Units)
- Table 46. Europe Video Conference Phone Sales Market Share by Country (2019-2024)
- Table 47. Europe Video Conference Phone Revenue by Country (2019-2024) & (\$ Millions)



- Table 48. Europe Video Conference Phone Revenue Market Share by Country (2019-2024)
- Table 49. Europe Video Conference Phone Sales by Type (2019-2024) & (K Units)
- Table 50. Europe Video Conference Phone Sales by Application (2019-2024) & (K Units)
- Table 51. Middle East & Africa Video Conference Phone Sales by Country (2019-2024) & (K Units)
- Table 52. Middle East & Africa Video Conference Phone Sales Market Share by Country (2019-2024)
- Table 53. Middle East & Africa Video Conference Phone Revenue by Country (2019-2024) & (\$ Millions)
- Table 54. Middle East & Africa Video Conference Phone Revenue Market Share by Country (2019-2024)
- Table 55. Middle East & Africa Video Conference Phone Sales by Type (2019-2024) & (K Units)
- Table 56. Middle East & Africa Video Conference Phone Sales by Application (2019-2024) & (K Units)
- Table 57. Key Market Drivers & Growth Opportunities of Video Conference Phone
- Table 58. Key Market Challenges & Risks of Video Conference Phone
- Table 59. Key Industry Trends of Video Conference Phone
- Table 60. Video Conference Phone Raw Material
- Table 61. Key Suppliers of Raw Materials
- Table 62. Video Conference Phone Distributors List
- Table 63. Video Conference Phone Customer List
- Table 64. Global Video Conference Phone Sales Forecast by Region (2025-2030) & (K Units)
- Table 65. Global Video Conference Phone Revenue Forecast by Region (2025-2030) & (\$ millions)
- Table 66. Americas Video Conference Phone Sales Forecast by Country (2025-2030) & (K Units)
- Table 67. Americas Video Conference Phone Revenue Forecast by Country (2025-2030) & (\$ millions)
- Table 68. APAC Video Conference Phone Sales Forecast by Region (2025-2030) & (K Units)
- Table 69. APAC Video Conference Phone Revenue Forecast by Region (2025-2030) & (\$ millions)
- Table 70. Europe Video Conference Phone Sales Forecast by Country (2025-2030) & (K Units)
- Table 71. Europe Video Conference Phone Revenue Forecast by Country (2025-2030)



& (\$ millions)

Table 72. Middle East & Africa Video Conference Phone Sales Forecast by Country (2025-2030) & (K Units)

Table 73. Middle East & Africa Video Conference Phone Revenue Forecast by Country (2025-2030) & (\$ millions)

Table 74. Global Video Conference Phone Sales Forecast by Type (2025-2030) & (K Units)

Table 75. Global Video Conference Phone Revenue Forecast by Type (2025-2030) & (\$ Millions)

Table 76. Global Video Conference Phone Sales Forecast by Application (2025-2030) & (K Units)

Table 77. Global Video Conference Phone Revenue Forecast by Application (2025-2030) & (\$ Millions)

Table 78. Yealink Basic Information, Video Conference Phone Manufacturing Base, Sales Area and Its Competitors

Table 79. Yealink Video Conference Phone Product Portfolios and Specifications

Table 80. Yealink Video Conference Phone Sales (K Units), Revenue (\$ Million), Price (USD/Unit) and Gross Margin (2019-2024)

Table 81. Yealink Main Business

Table 82. Yealink Latest Developments

Table 83. GN Group (Jabra) Basic Information, Video Conference Phone Manufacturing Base, Sales Area and Its Competitors

Table 84. GN Group (Jabra) Video Conference Phone Product Portfolios and Specifications

Table 85. GN Group (Jabra) Video Conference Phone Sales (K Units), Revenue (\$ Million), Price (USD/Unit) and Gross Margin (2019-2024)

Table 86. GN Group (Jabra) Main Business

Table 87. GN Group (Jabra) Latest Developments

Table 88. POLY Basic Information, Video Conference Phone Manufacturing Base,

Sales Area and Its Competitors

Table 89. POLY Video Conference Phone Product Portfolios and Specifications

Table 90. POLY Video Conference Phone Sales (K Units), Revenue (\$ Million), Price (USD/Unit) and Gross Margin (2019-2024)

Table 91. POLY Main Business

Table 92. POLY Latest Developments

Table 93. Konftel Basic Information, Video Conference Phone Manufacturing Base,

Sales Area and Its Competitors

Table 94. Konftel Video Conference Phone Product Portfolios and Specifications

Table 95. Konftel Video Conference Phone Sales (K Units), Revenue (\$ Million), Price



(USD/Unit) and Gross Margin (2019-2024)

Table 96. Konftel Main Business

Table 97. Konftel Latest Developments

Table 98. Mitel Networks Basic Information, Video Conference Phone Manufacturing

Base, Sales Area and Its Competitors

Table 99. Mitel Networks Video Conference Phone Product Portfolios and Specifications

Table 100. Mitel Networks Video Conference Phone Sales (K Units), Revenue (\$

Million), Price (USD/Unit) and Gross Margin (2019-2024)

Table 101. Mitel Networks Main Business

Table 102. Mitel Networks Latest Developments

Table 103. Blue Jeans Network Basic Information, Video Conference Phone

Manufacturing Base, Sales Area and Its Competitors

Table 104. Blue Jeans Network Video Conference Phone Product Portfolios and Specifications

Table 105. Blue Jeans Network Video Conference Phone Sales (K Units), Revenue (\$

Million), Price (USD/Unit) and Gross Margin (2019-2024)

Table 106. Blue Jeans Network Main Business

Table 107. Blue Jeans Network Latest Developments

Table 108. Cisco Basic Information, Video Conference Phone Manufacturing Base,

Sales Area and Its Competitors

Table 109. Cisco Video Conference Phone Product Portfolios and Specifications

Table 110. Cisco Video Conference Phone Sales (K Units), Revenue (\$ Million), Price

(USD/Unit) and Gross Margin (2019-2024)

Table 111. Cisco Main Business

Table 112. Cisco Latest Developments

Table 113. AVer Information Basic Information, Video Conference Phone Manufacturing

Base, Sales Area and Its Competitors

Table 114. AVer Information Video Conference Phone Product Portfolios and Specifications

Table 115. AVer Information Video Conference Phone Sales (K Units), Revenue (\$

Million), Price (USD/Unit) and Gross Margin (2019-2024)

Table 116. AVer Information Main Business

Table 117. AVer Information Latest Developments

Table 118. Wildix Basic Information, Video Conference Phone Manufacturing Base,

Sales Area and Its Competitors

Table 119. Wildix Video Conference Phone Product Portfolios and Specifications

Table 120. Wildix Video Conference Phone Sales (K Units), Revenue (\$ Million), Price

(USD/Unit) and Gross Margin (2019-2024)



Table 121. Wildix Main Business

Table 122. Wildix Latest Developments

Table 123. Telcom-Data Basic Information, Video Conference Phone Manufacturing

Base, Sales Area and Its Competitors

Table 124. Telcom-Data Video Conference Phone Product Portfolios and Specifications

Table 125. Telcom-Data Video Conference Phone Sales (K Units), Revenue (\$ Million),

Price (USD/Unit) and Gross Margin (2019-2024)

Table 126. Telcom-Data Main Business

Table 127. Telcom-Data Latest Developments

Table 128. ClearOne Basic Information, Video Conference Phone Manufacturing Base,

Sales Area and Its Competitors

Table 129. ClearOne Video Conference Phone Product Portfolios and Specifications

Table 130. ClearOne Video Conference Phone Sales (K Units), Revenue (\$ Million),

Price (USD/Unit) and Gross Margin (2019-2024)

Table 131. ClearOne Main Business

Table 132. ClearOne Latest Developments

Table 133. EACOME ELECTRONICS Basic Information, Video Conference Phone

Manufacturing Base, Sales Area and Its Competitors

Table 134. EACOME ELECTRONICS Video Conference Phone Product Portfolios and

Specifications

Table 135. EACOME ELECTRONICS Video Conference Phone Sales (K Units),

Revenue (\$ Million), Price (USD/Unit) and Gross Margin (2019-2024)

Table 136. EACOME ELECTRONICS Main Business

Table 137. EACOME ELECTRONICS Latest Developments



## **List Of Figures**

#### **LIST OF FIGURES**

- Figure 1. Picture of Video Conference Phone
- Figure 2. Video Conference Phone Report Years Considered
- Figure 3. Research Objectives
- Figure 4. Research Methodology
- Figure 5. Research Process and Data Source
- Figure 6. Global Video Conference Phone Sales Growth Rate 2019-2030 (K Units)
- Figure 7. Global Video Conference Phone Revenue Growth Rate 2019-2030 (\$ Millions)
- Figure 8. Video Conference Phone Sales by Region (2019, 2023 & 2030) & (\$ Millions)
- Figure 9. Product Picture of Endpoint Systems
- Figure 10. Product Picture of Multipoint Systems
- Figure 11. Global Video Conference Phone Sales Market Share by Type in 2023
- Figure 12. Global Video Conference Phone Revenue Market Share by Type (2019-2024)
- Figure 13. Video Conference Phone Consumed in Large Offices
- Figure 14. Global Video Conference Phone Market: Large Offices (2019-2024) & (K Units)
- Figure 15. Video Conference Phone Consumed in Small And Medium Offices
- Figure 16. Global Video Conference Phone Market: Small And Medium Offices (2019-2024) & (K Units)
- Figure 17. Global Video Conference Phone Sales Market Share by Application (2023)
- Figure 18. Global Video Conference Phone Revenue Market Share by Application in 2023
- Figure 19. Video Conference Phone Sales Market by Company in 2023 (K Units)
- Figure 20. Global Video Conference Phone Sales Market Share by Company in 2023
- Figure 21. Video Conference Phone Revenue Market by Company in 2023 (\$ Million)
- Figure 22. Global Video Conference Phone Revenue Market Share by Company in 2023
- Figure 23. Global Video Conference Phone Sales Market Share by Geographic Region (2019-2024)
- Figure 24. Global Video Conference Phone Revenue Market Share by Geographic Region in 2023
- Figure 25. Americas Video Conference Phone Sales 2019-2024 (K Units)
- Figure 26. Americas Video Conference Phone Revenue 2019-2024 (\$ Millions)
- Figure 27. APAC Video Conference Phone Sales 2019-2024 (K Units)
- Figure 28. APAC Video Conference Phone Revenue 2019-2024 (\$ Millions)



- Figure 29. Europe Video Conference Phone Sales 2019-2024 (K Units)
- Figure 30. Europe Video Conference Phone Revenue 2019-2024 (\$ Millions)
- Figure 31. Middle East & Africa Video Conference Phone Sales 2019-2024 (K Units)
- Figure 32. Middle East & Africa Video Conference Phone Revenue 2019-2024 (\$ Millions)
- Figure 33. Americas Video Conference Phone Sales Market Share by Country in 2023
- Figure 34. Americas Video Conference Phone Revenue Market Share by Country in 2023
- Figure 35. Americas Video Conference Phone Sales Market Share by Type (2019-2024)
- Figure 36. Americas Video Conference Phone Sales Market Share by Application (2019-2024)
- Figure 37. United States Video Conference Phone Revenue Growth 2019-2024 (\$ Millions)
- Figure 38. Canada Video Conference Phone Revenue Growth 2019-2024 (\$ Millions)
- Figure 39. Mexico Video Conference Phone Revenue Growth 2019-2024 (\$ Millions)
- Figure 40. Brazil Video Conference Phone Revenue Growth 2019-2024 (\$ Millions)
- Figure 41. APAC Video Conference Phone Sales Market Share by Region in 2023
- Figure 42. APAC Video Conference Phone Revenue Market Share by Regions in 2023
- Figure 43. APAC Video Conference Phone Sales Market Share by Type (2019-2024)
- Figure 44. APAC Video Conference Phone Sales Market Share by Application (2019-2024)
- Figure 45. China Video Conference Phone Revenue Growth 2019-2024 (\$ Millions)
- Figure 46. Japan Video Conference Phone Revenue Growth 2019-2024 (\$ Millions)
- Figure 47. South Korea Video Conference Phone Revenue Growth 2019-2024 (\$ Millions)
- Figure 48. Southeast Asia Video Conference Phone Revenue Growth 2019-2024 (\$ Millions)
- Figure 49. India Video Conference Phone Revenue Growth 2019-2024 (\$ Millions)
- Figure 50. Australia Video Conference Phone Revenue Growth 2019-2024 (\$ Millions)
- Figure 51. China Taiwan Video Conference Phone Revenue Growth 2019-2024 (\$ Millions)
- Figure 52. Europe Video Conference Phone Sales Market Share by Country in 2023
- Figure 53. Europe Video Conference Phone Revenue Market Share by Country in 2023
- Figure 54. Europe Video Conference Phone Sales Market Share by Type (2019-2024)
- Figure 55. Europe Video Conference Phone Sales Market Share by Application (2019-2024)
- Figure 56. Germany Video Conference Phone Revenue Growth 2019-2024 (\$ Millions)
- Figure 57. France Video Conference Phone Revenue Growth 2019-2024 (\$ Millions)



- Figure 58. UK Video Conference Phone Revenue Growth 2019-2024 (\$ Millions)
- Figure 59. Italy Video Conference Phone Revenue Growth 2019-2024 (\$ Millions)
- Figure 60. Russia Video Conference Phone Revenue Growth 2019-2024 (\$ Millions)
- Figure 61. Middle East & Africa Video Conference Phone Sales Market Share by Country in 2023
- Figure 62. Middle East & Africa Video Conference Phone Revenue Market Share by Country in 2023
- Figure 63. Middle East & Africa Video Conference Phone Sales Market Share by Type (2019-2024)
- Figure 64. Middle East & Africa Video Conference Phone Sales Market Share by Application (2019-2024)
- Figure 65. Egypt Video Conference Phone Revenue Growth 2019-2024 (\$ Millions)
- Figure 66. South Africa Video Conference Phone Revenue Growth 2019-2024 (\$ Millions)
- Figure 67. Israel Video Conference Phone Revenue Growth 2019-2024 (\$ Millions)
- Figure 68. Turkey Video Conference Phone Revenue Growth 2019-2024 (\$ Millions)
- Figure 69. GCC Country Video Conference Phone Revenue Growth 2019-2024 (\$ Millions)
- Figure 70. Manufacturing Cost Structure Analysis of Video Conference Phone in 2023
- Figure 71. Manufacturing Process Analysis of Video Conference Phone
- Figure 72. Industry Chain Structure of Video Conference Phone
- Figure 73. Channels of Distribution
- Figure 74. Global Video Conference Phone Sales Market Forecast by Region (2025-2030)
- Figure 75. Global Video Conference Phone Revenue Market Share Forecast by Region (2025-2030)
- Figure 76. Global Video Conference Phone Sales Market Share Forecast by Type (2025-2030)
- Figure 77. Global Video Conference Phone Revenue Market Share Forecast by Type (2025-2030)
- Figure 78. Global Video Conference Phone Sales Market Share Forecast by Application (2025-2030)
- Figure 79. Global Video Conference Phone Revenue Market Share Forecast by Application (2025-2030)



#### I would like to order

Product name: Global Video Conference Phone Market Growth 2024-2030

Product link: <a href="https://marketpublishers.com/r/G60107E0A42BEN.html">https://marketpublishers.com/r/G60107E0A42BEN.html</a>

Price: US\$ 3,660.00 (Single User License / Electronic Delivery)

If you want to order Corporate License or Hard Copy, please, contact our Customer

Service:

info@marketpublishers.com

### **Payment**

To pay by Credit Card (Visa, MasterCard, American Express, PayPal), please, click button on product page <a href="https://marketpublishers.com/r/G60107E0A42BEN.html">https://marketpublishers.com/r/G60107E0A42BEN.html</a>

To pay by Wire Transfer, please, fill in your contact details in the form below:

| First name:   |                           |
|---------------|---------------------------|
| Last name:    |                           |
| Email:        |                           |
| Company:      |                           |
| Address:      |                           |
| City:         |                           |
| Zip code:     |                           |
| Country:      |                           |
| Tel:          |                           |
| Fax:          |                           |
| Your message: |                           |
|               |                           |
|               |                           |
|               |                           |
|               | **All fields are required |
|               | Custumer signature        |
|               |                           |
|               |                           |

Please, note that by ordering from marketpublishers.com you are agreeing to our Terms & Conditions at <a href="https://marketpublishers.com/docs/terms.html">https://marketpublishers.com/docs/terms.html</a>

To place an order via fax simply print this form, fill in the information below and fax the completed form to +44 20 7900 3970