

# Global Veterinary Diet Dog Food Market Growth 2023-2029

https://marketpublishers.com/r/G288711F62E8EN.html

Date: March 2023

Pages: 113

Price: US\$ 3,660.00 (Single User License)

ID: G288711F62E8EN

## **Abstracts**

The report requires updating with new data and is sent in 48 hours after order is placed.

Veterinary Diet Dog Food are formulated with targeted nutrition, and are scientifically designed and clinically proven to help manage and treat specific health conditions. These specially formulated diets should only be used under the recommendation and supervision of your pet's veterinarian, and are usually only available exclusively from veterinary clinics and hospitals.

LPI (LP Information)' newest research report, the "Veterinary Diet Dog Food Industry Forecast" looks at past sales and reviews total world Veterinary Diet Dog Food sales in 2022, providing a comprehensive analysis by region and market sector of projected Veterinary Diet Dog Food sales for 2023 through 2029. With Veterinary Diet Dog Food sales broken down by region, market sector and sub-sector, this report provides a detailed analysis in US\$ millions of the world Veterinary Diet Dog Food industry.

This Insight Report provides a comprehensive analysis of the global Veterinary Diet Dog Food landscape and highlights key trends related to product segmentation, company formation, revenue, and market share, latest development, and M&A activity. This report also analyzes the strategies of leading global companies with a focus on Veterinary Diet Dog Food portfolios and capabilities, market entry strategies, market positions, and geographic footprints, to better understand these firms' unique position in an accelerating global Veterinary Diet Dog Food market.

This Insight Report evaluates the key market trends, drivers, and affecting factors shaping the global outlook for Veterinary Diet Dog Food and breaks down the forecast by type, by application, geography, and market size to highlight emerging pockets of



opportunity. With a transparent methodology based on hundreds of bottom-up qualitative and quantitative market inputs, this study forecast offers a highly nuanced view of the current state and future trajectory in the global Veterinary Diet Dog Food.

The global Veterinary Diet Dog Food market size is projected to grow from US\$ million in 2022 to US\$ million in 2029; it is expected to grow at a CAGR of % from 2023 to 2029.

United States market for Veterinary Diet Dog Food is estimated to increase from US\$ million in 2022 to US\$ million by 2029, at a CAGR of % from 2023 through 2029.

China market for Veterinary Diet Dog Food is estimated to increase from US\$ million in 2022 to US\$ million by 2029, at a CAGR of % from 2023 through 2029.

Europe market for Veterinary Diet Dog Food is estimated to increase from US\$ million in 2022 to US\$ million by 2029, at a CAGR of % from 2023 through 2029.

Global key Veterinary Diet Dog Food players cover Hill's Pet Nutrition, Mars, Nestle Purina, J.M. Smucker, Blue Buffalo, Diamond Dog Foods, Affinity Petcare (Agrolimen), Heristo and Virbac, etc. In terms of revenue, the global two largest companies occupied for a share nearly % in 2022.

This report presents a comprehensive overview, market shares, and growth opportunities of Veterinary Diet Dog Food market by product type, application, key manufacturers and key regions and countries.

Market Segmentation:

Segmentation by type

Weight Management

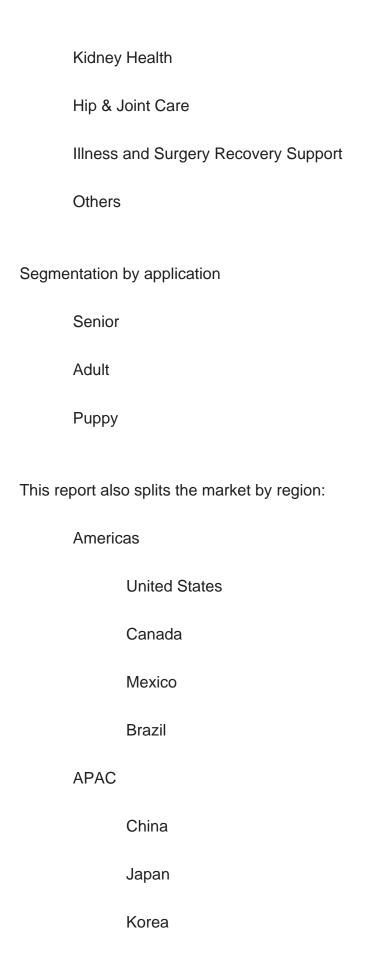
Digestive Care

Diabetes

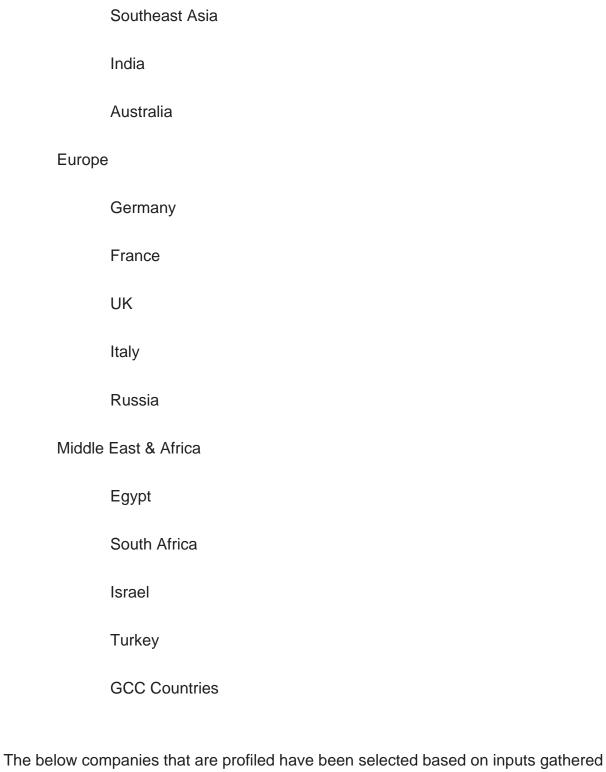
Skin & Coat Care

Allergy & Immune System Health







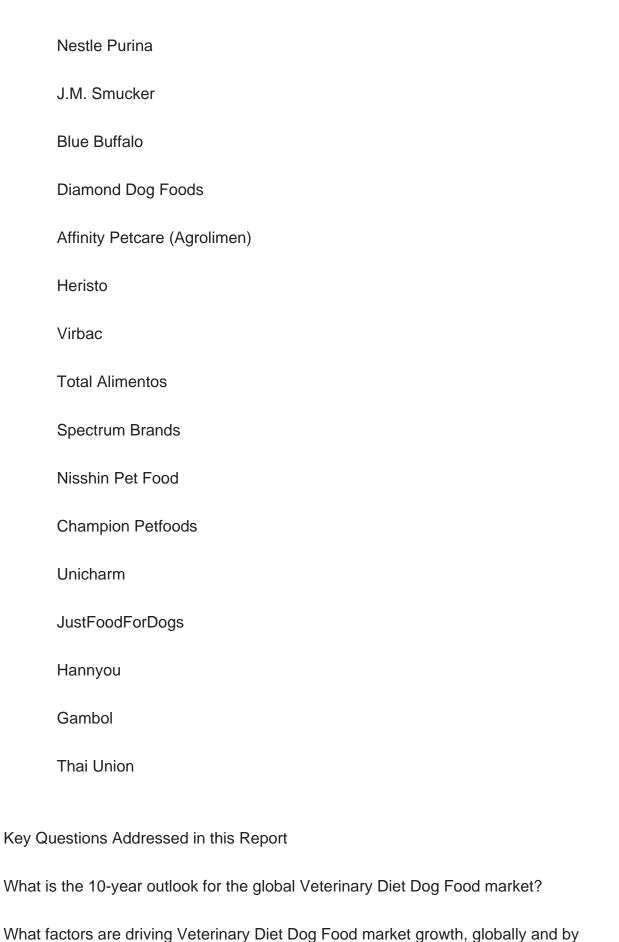


The below companies that are profiled have been selected based on inputs gathered from primary experts and analyzing the company's coverage, product portfolio, its market penetration.

Hill's Pet Nutrition

Mars





Global Veterinary Diet Dog Food Market Growth 2023-2029

region?



Which technologies are poised for the fastest growth by market and region?

How do Veterinary Diet Dog Food market opportunities vary by end market size?

How does Veterinary Diet Dog Food break out type, application?

What are the influences of COVID-19 and Russia-Ukraine war?



### **Contents**

#### 1 SCOPE OF THE REPORT

- 1.1 Market Introduction
- 1.2 Years Considered
- 1.3 Research Objectives
- 1.4 Market Research Methodology
- 1.5 Research Process and Data Source
- 1.6 Economic Indicators
- 1.7 Currency Considered
- 1.8 Market Estimation Caveats

#### **2 EXECUTIVE SUMMARY**

- 2.1 World Market Overview
  - 2.1.1 Global Veterinary Diet Dog Food Annual Sales 2018-2029
- 2.1.2 World Current & Future Analysis for Veterinary Diet Dog Food by Geographic Region, 2018, 2022 & 2029
- 2.1.3 World Current & Future Analysis for Veterinary Diet Dog Food by Country/Region, 2018, 2022 & 2029
- 2.2 Veterinary Diet Dog Food Segment by Type
  - 2.2.1 Weight Management
  - 2.2.2 Digestive Care
  - 2.2.3 Diabetes
  - 2.2.4 Skin & Coat Care
  - 2.2.5 Allergy & Immune System Health
  - 2.2.6 Kidney Health
  - 2.2.7 Hip & Joint Care
  - 2.2.8 Illness and Surgery Recovery Support
  - 2.2.9 Others
- 2.3 Veterinary Diet Dog Food Sales by Type
  - 2.3.1 Global Veterinary Diet Dog Food Sales Market Share by Type (2018-2023)
- 2.3.2 Global Veterinary Diet Dog Food Revenue and Market Share by Type (2018-2023)
- 2.3.3 Global Veterinary Diet Dog Food Sale Price by Type (2018-2023)
- 2.4 Veterinary Diet Dog Food Segment by Application
  - 2.4.1 Senior
  - 2.4.2 Adult



- 2.4.3 Puppy
- 2.5 Veterinary Diet Dog Food Sales by Application
  - 2.5.1 Global Veterinary Diet Dog Food Sale Market Share by Application (2018-2023)
- 2.5.2 Global Veterinary Diet Dog Food Revenue and Market Share by Application (2018-2023)
- 2.5.3 Global Veterinary Diet Dog Food Sale Price by Application (2018-2023)

#### 3 GLOBAL VETERINARY DIET DOG FOOD BY COMPANY

- 3.1 Global Veterinary Diet Dog Food Breakdown Data by Company
  - 3.1.1 Global Veterinary Diet Dog Food Annual Sales by Company (2018-2023)
  - 3.1.2 Global Veterinary Diet Dog Food Sales Market Share by Company (2018-2023)
- 3.2 Global Veterinary Diet Dog Food Annual Revenue by Company (2018-2023)
  - 3.2.1 Global Veterinary Diet Dog Food Revenue by Company (2018-2023)
- 3.2.2 Global Veterinary Diet Dog Food Revenue Market Share by Company (2018-2023)
- 3.3 Global Veterinary Diet Dog Food Sale Price by Company
- 3.4 Key Manufacturers Veterinary Diet Dog Food Producing Area Distribution, Sales Area, Product Type
  - 3.4.1 Key Manufacturers Veterinary Diet Dog Food Product Location Distribution
  - 3.4.2 Players Veterinary Diet Dog Food Products Offered
- 3.5 Market Concentration Rate Analysis
  - 3.5.1 Competition Landscape Analysis
- 3.5.2 Concentration Ratio (CR3, CR5 and CR10) & (2018-2023)
- 3.6 New Products and Potential Entrants
- 3.7 Mergers & Acquisitions, Expansion

# 4 WORLD HISTORIC REVIEW FOR VETERINARY DIET DOG FOOD BY GEOGRAPHIC REGION

- 4.1 World Historic Veterinary Diet Dog Food Market Size by Geographic Region (2018-2023)
- 4.1.1 Global Veterinary Diet Dog Food Annual Sales by Geographic Region (2018-2023)
- 4.1.2 Global Veterinary Diet Dog Food Annual Revenue by Geographic Region (2018-2023)
- 4.2 World Historic Veterinary Diet Dog Food Market Size by Country/Region (2018-2023)
  - 4.2.1 Global Veterinary Diet Dog Food Annual Sales by Country/Region (2018-2023)



- 4.2.2 Global Veterinary Diet Dog Food Annual Revenue by Country/Region (2018-2023)
- 4.3 Americas Veterinary Diet Dog Food Sales Growth
- 4.4 APAC Veterinary Diet Dog Food Sales Growth
- 4.5 Europe Veterinary Diet Dog Food Sales Growth
- 4.6 Middle East & Africa Veterinary Diet Dog Food Sales Growth

#### **5 AMERICAS**

- 5.1 Americas Veterinary Diet Dog Food Sales by Country
  - 5.1.1 Americas Veterinary Diet Dog Food Sales by Country (2018-2023)
  - 5.1.2 Americas Veterinary Diet Dog Food Revenue by Country (2018-2023)
- 5.2 Americas Veterinary Diet Dog Food Sales by Type
- 5.3 Americas Veterinary Diet Dog Food Sales by Application
- 5.4 United States
- 5.5 Canada
- 5.6 Mexico
- 5.7 Brazil

#### 6 APAC

- 6.1 APAC Veterinary Diet Dog Food Sales by Region
- 6.1.1 APAC Veterinary Diet Dog Food Sales by Region (2018-2023)
- 6.1.2 APAC Veterinary Diet Dog Food Revenue by Region (2018-2023)
- 6.2 APAC Veterinary Diet Dog Food Sales by Type
- 6.3 APAC Veterinary Diet Dog Food Sales by Application
- 6.4 China
- 6.5 Japan
- 6.6 South Korea
- 6.7 Southeast Asia
- 6.8 India
- 6.9 Australia
- 6.10 China Taiwan

#### **7 EUROPE**

- 7.1 Europe Veterinary Diet Dog Food by Country
  - 7.1.1 Europe Veterinary Diet Dog Food Sales by Country (2018-2023)
  - 7.1.2 Europe Veterinary Diet Dog Food Revenue by Country (2018-2023)



- 7.2 Europe Veterinary Diet Dog Food Sales by Type
- 7.3 Europe Veterinary Diet Dog Food Sales by Application
- 7.4 Germany
- 7.5 France
- 7.6 UK
- 7.7 Italy
- 7.8 Russia

#### **8 MIDDLE EAST & AFRICA**

- 8.1 Middle East & Africa Veterinary Diet Dog Food by Country
  - 8.1.1 Middle East & Africa Veterinary Diet Dog Food Sales by Country (2018-2023)
  - 8.1.2 Middle East & Africa Veterinary Diet Dog Food Revenue by Country (2018-2023)
- 8.2 Middle East & Africa Veterinary Diet Dog Food Sales by Type
- 8.3 Middle East & Africa Veterinary Diet Dog Food Sales by Application
- 8.4 Egypt
- 8.5 South Africa
- 8.6 Israel
- 8.7 Turkey
- 8.8 GCC Countries

# 9 MARKET DRIVERS, CHALLENGES AND TRENDS

- 9.1 Market Drivers & Growth Opportunities
- 9.2 Market Challenges & Risks
- 9.3 Industry Trends

#### 10 MANUFACTURING COST STRUCTURE ANALYSIS

- 10.1 Raw Material and Suppliers
- 10.2 Manufacturing Cost Structure Analysis of Veterinary Diet Dog Food
- 10.3 Manufacturing Process Analysis of Veterinary Diet Dog Food
- 10.4 Industry Chain Structure of Veterinary Diet Dog Food

#### 11 MARKETING, DISTRIBUTORS AND CUSTOMER

- 11.1 Sales Channel
  - 11.1.1 Direct Channels
  - 11.1.2 Indirect Channels



- 11.2 Veterinary Diet Dog Food Distributors
- 11.3 Veterinary Diet Dog Food Customer

# 12 WORLD FORECAST REVIEW FOR VETERINARY DIET DOG FOOD BY GEOGRAPHIC REGION

- 12.1 Global Veterinary Diet Dog Food Market Size Forecast by Region
- 12.1.1 Global Veterinary Diet Dog Food Forecast by Region (2024-2029)
- 12.1.2 Global Veterinary Diet Dog Food Annual Revenue Forecast by Region (2024-2029)
- 12.2 Americas Forecast by Country
- 12.3 APAC Forecast by Region
- 12.4 Europe Forecast by Country
- 12.5 Middle East & Africa Forecast by Country
- 12.6 Global Veterinary Diet Dog Food Forecast by Type
- 12.7 Global Veterinary Diet Dog Food Forecast by Application

#### 13 KEY PLAYERS ANALYSIS

- 13.1 Hill's Pet Nutrition
  - 13.1.1 Hill's Pet Nutrition Company Information
- 13.1.2 Hill's Pet Nutrition Veterinary Diet Dog Food Product Portfolios and Specifications
- 13.1.3 Hill's Pet Nutrition Veterinary Diet Dog Food Sales, Revenue, Price and Gross Margin (2018-2023)
  - 13.1.4 Hill's Pet Nutrition Main Business Overview
  - 13.1.5 Hill's Pet Nutrition Latest Developments
- 13.2 Mars
  - 13.2.1 Mars Company Information
- 13.2.2 Mars Veterinary Diet Dog Food Product Portfolios and Specifications
- 13.2.3 Mars Veterinary Diet Dog Food Sales, Revenue, Price and Gross Margin (2018-2023)
  - 13.2.4 Mars Main Business Overview
  - 13.2.5 Mars Latest Developments
- 13.3 Nestle Purina
  - 13.3.1 Nestle Purina Company Information
  - 13.3.2 Nestle Purina Veterinary Diet Dog Food Product Portfolios and Specifications
- 13.3.3 Nestle Purina Veterinary Diet Dog Food Sales, Revenue, Price and Gross Margin (2018-2023)



- 13.3.4 Nestle Purina Main Business Overview
- 13.3.5 Nestle Purina Latest Developments
- 13.4 J.M. Smucker
  - 13.4.1 J.M. Smucker Company Information
- 13.4.2 J.M. Smucker Veterinary Diet Dog Food Product Portfolios and Specifications
- 13.4.3 J.M. Smucker Veterinary Diet Dog Food Sales, Revenue, Price and Gross Margin (2018-2023)
  - 13.4.4 J.M. Smucker Main Business Overview
  - 13.4.5 J.M. Smucker Latest Developments
- 13.5 Blue Buffalo
- 13.5.1 Blue Buffalo Company Information
- 13.5.2 Blue Buffalo Veterinary Diet Dog Food Product Portfolios and Specifications
- 13.5.3 Blue Buffalo Veterinary Diet Dog Food Sales, Revenue, Price and Gross Margin (2018-2023)
  - 13.5.4 Blue Buffalo Main Business Overview
  - 13.5.5 Blue Buffalo Latest Developments
- 13.6 Diamond Dog Foods
  - 13.6.1 Diamond Dog Foods Company Information
- 13.6.2 Diamond Dog Foods Veterinary Diet Dog Food Product Portfolios and Specifications
- 13.6.3 Diamond Dog Foods Veterinary Diet Dog Food Sales, Revenue, Price and Gross Margin (2018-2023)
  - 13.6.4 Diamond Dog Foods Main Business Overview
  - 13.6.5 Diamond Dog Foods Latest Developments
- 13.7 Affinity Petcare (Agrolimen)
  - 13.7.1 Affinity Petcare (Agrolimen) Company Information
- 13.7.2 Affinity Petcare (Agrolimen) Veterinary Diet Dog Food Product Portfolios and Specifications
- 13.7.3 Affinity Petcare (Agrolimen) Veterinary Diet Dog Food Sales, Revenue, Price and Gross Margin (2018-2023)
  - 13.7.4 Affinity Petcare (Agrolimen) Main Business Overview
  - 13.7.5 Affinity Petcare (Agrolimen) Latest Developments
- 13.8 Heristo
  - 13.8.1 Heristo Company Information
  - 13.8.2 Heristo Veterinary Diet Dog Food Product Portfolios and Specifications
- 13.8.3 Heristo Veterinary Diet Dog Food Sales, Revenue, Price and Gross Margin (2018-2023)
  - 13.8.4 Heristo Main Business Overview
  - 13.8.5 Heristo Latest Developments



- 13.9 Virbac
  - 13.9.1 Virbac Company Information
  - 13.9.2 Virbac Veterinary Diet Dog Food Product Portfolios and Specifications
- 13.9.3 Virbac Veterinary Diet Dog Food Sales, Revenue, Price and Gross Margin (2018-2023)
  - 13.9.4 Virbac Main Business Overview
  - 13.9.5 Virbac Latest Developments
- 13.10 Total Alimentos
  - 13.10.1 Total Alimentos Company Information
- 13.10.2 Total Alimentos Veterinary Diet Dog Food Product Portfolios and Specifications
- 13.10.3 Total Alimentos Veterinary Diet Dog Food Sales, Revenue, Price and Gross Margin (2018-2023)
  - 13.10.4 Total Alimentos Main Business Overview
  - 13.10.5 Total Alimentos Latest Developments
- 13.11 Spectrum Brands
- 13.11.1 Spectrum Brands Company Information
- 13.11.2 Spectrum Brands Veterinary Diet Dog Food Product Portfolios and Specifications
- 13.11.3 Spectrum Brands Veterinary Diet Dog Food Sales, Revenue, Price and Gross Margin (2018-2023)
  - 13.11.4 Spectrum Brands Main Business Overview
  - 13.11.5 Spectrum Brands Latest Developments
- 13.12 Nisshin Pet Food
  - 13.12.1 Nisshin Pet Food Company Information
- 13.12.2 Nisshin Pet Food Veterinary Diet Dog Food Product Portfolios and Specifications
- 13.12.3 Nisshin Pet Food Veterinary Diet Dog Food Sales, Revenue, Price and Gross Margin (2018-2023)
  - 13.12.4 Nisshin Pet Food Main Business Overview
  - 13.12.5 Nisshin Pet Food Latest Developments
- 13.13 Champion Petfoods
  - 13.13.1 Champion Petfoods Company Information
- 13.13.2 Champion Petfoods Veterinary Diet Dog Food Product Portfolios and Specifications
- 13.13.3 Champion Petfoods Veterinary Diet Dog Food Sales, Revenue, Price and Gross Margin (2018-2023)
  - 13.13.4 Champion Petfoods Main Business Overview
  - 13.13.5 Champion Petfoods Latest Developments



- 13.14 Unicharm
- 13.14.1 Unicharm Company Information
- 13.14.2 Unicharm Veterinary Diet Dog Food Product Portfolios and Specifications
- 13.14.3 Unicharm Veterinary Diet Dog Food Sales, Revenue, Price and Gross Margin (2018-2023)
  - 13.14.4 Unicharm Main Business Overview
  - 13.14.5 Unicharm Latest Developments
- 13.15 JustFoodForDogs
  - 13.15.1 JustFoodForDogs Company Information
- 13.15.2 JustFoodForDogs Veterinary Diet Dog Food Product Portfolios and Specifications
- 13.15.3 JustFoodForDogs Veterinary Diet Dog Food Sales, Revenue, Price and Gross Margin (2018-2023)
  - 13.15.4 JustFoodForDogs Main Business Overview
  - 13.15.5 JustFoodForDogs Latest Developments
- 13.16 Hannyou
  - 13.16.1 Hannyou Company Information
  - 13.16.2 Hannyou Veterinary Diet Dog Food Product Portfolios and Specifications
- 13.16.3 Hannyou Veterinary Diet Dog Food Sales, Revenue, Price and Gross Margin (2018-2023)
  - 13.16.4 Hannyou Main Business Overview
  - 13.16.5 Hannyou Latest Developments
- 13.17 Gambol
  - 13.17.1 Gambol Company Information
  - 13.17.2 Gambol Veterinary Diet Dog Food Product Portfolios and Specifications
- 13.17.3 Gambol Veterinary Diet Dog Food Sales, Revenue, Price and Gross Margin (2018-2023)
  - 13.17.4 Gambol Main Business Overview
  - 13.17.5 Gambol Latest Developments
- 13.18 Thai Union
  - 13.18.1 Thai Union Company Information
  - 13.18.2 Thai Union Veterinary Diet Dog Food Product Portfolios and Specifications
- 13.18.3 Thai Union Veterinary Diet Dog Food Sales, Revenue, Price and Gross Margin (2018-2023)
  - 13.18.4 Thai Union Main Business Overview
  - 13.18.5 Thai Union Latest Developments

#### 14 RESEARCH FINDINGS AND CONCLUSION



## **List Of Tables**

#### LIST OF TABLES

- Table 1. Veterinary Diet Dog Food Annual Sales CAGR by Geographic Region (2018, 2022 & 2029) & (\$ millions)
- Table 2. Veterinary Diet Dog Food Annual Sales CAGR by Country/Region (2018, 2022 & 2029) & (\$ millions)
- Table 3. Major Players of Weight Management
- Table 4. Major Players of Digestive Care
- Table 5. Major Players of Diabetes
- Table 6. Major Players of Skin & Coat Care
- Table 7. Major Players of Allergy & Immune System Health
- Table 8. Major Players of Kidney Health
- Table 9. Major Players of Hip & Joint Care
- Table 10. Major Players of Illness and Surgery Recovery Support
- Table 11. Major Players of Others
- Table 12. Global Veterinary Diet Dog Food Sales by Type (2018-2023) & (K MT)
- Table 13. Global Veterinary Diet Dog Food Sales Market Share by Type (2018-2023)
- Table 14. Global Veterinary Diet Dog Food Revenue by Type (2018-2023) & (\$ million)
- Table 15. Global Veterinary Diet Dog Food Revenue Market Share by Type (2018-2023)
- Table 16. Global Veterinary Diet Dog Food Sale Price by Type (2018-2023) & (US\$/MT)
- Table 17. Global Veterinary Diet Dog Food Sales by Application (2018-2023) & (K MT)
- Table 18. Global Veterinary Diet Dog Food Sales Market Share by Application (2018-2023)
- Table 19. Global Veterinary Diet Dog Food Revenue by Application (2018-2023)
- Table 20. Global Veterinary Diet Dog Food Revenue Market Share by Application (2018-2023)
- Table 21. Global Veterinary Diet Dog Food Sale Price by Application (2018-2023) & (US\$/MT)
- Table 22. Global Veterinary Diet Dog Food Sales by Company (2018-2023) & (K MT)
- Table 23. Global Veterinary Diet Dog Food Sales Market Share by Company (2018-2023)
- Table 24. Global Veterinary Diet Dog Food Revenue by Company (2018-2023) (\$ Millions)
- Table 25. Global Veterinary Diet Dog Food Revenue Market Share by Company (2018-2023)
- Table 26. Global Veterinary Diet Dog Food Sale Price by Company (2018-2023) &



(US\$/MT)

- Table 27. Key Manufacturers Veterinary Diet Dog Food Producing Area Distribution and Sales Area
- Table 28. Players Veterinary Diet Dog Food Products Offered
- Table 29. Veterinary Diet Dog Food Concentration Ratio (CR3, CR5 and CR10) & (2018-2023)
- Table 30. New Products and Potential Entrants
- Table 31. Mergers & Acquisitions, Expansion
- Table 32. Global Veterinary Diet Dog Food Sales by Geographic Region (2018-2023) & (K MT)
- Table 33. Global Veterinary Diet Dog Food Sales Market Share Geographic Region (2018-2023)
- Table 34. Global Veterinary Diet Dog Food Revenue by Geographic Region (2018-2023) & (\$ millions)
- Table 35. Global Veterinary Diet Dog Food Revenue Market Share by Geographic Region (2018-2023)
- Table 36. Global Veterinary Diet Dog Food Sales by Country/Region (2018-2023) & (K MT)
- Table 37. Global Veterinary Diet Dog Food Sales Market Share by Country/Region (2018-2023)
- Table 38. Global Veterinary Diet Dog Food Revenue by Country/Region (2018-2023) & (\$ millions)
- Table 39. Global Veterinary Diet Dog Food Revenue Market Share by Country/Region (2018-2023)
- Table 40. Americas Veterinary Diet Dog Food Sales by Country (2018-2023) & (K MT)
- Table 41. Americas Veterinary Diet Dog Food Sales Market Share by Country (2018-2023)
- Table 42. Americas Veterinary Diet Dog Food Revenue by Country (2018-2023) & (\$ Millions)
- Table 43. Americas Veterinary Diet Dog Food Revenue Market Share by Country (2018-2023)
- Table 44. Americas Veterinary Diet Dog Food Sales by Type (2018-2023) & (K MT)
- Table 45. Americas Veterinary Diet Dog Food Sales by Application (2018-2023) & (K MT)
- Table 46. APAC Veterinary Diet Dog Food Sales by Region (2018-2023) & (K MT)
- Table 47. APAC Veterinary Diet Dog Food Sales Market Share by Region (2018-2023)
- Table 48. APAC Veterinary Diet Dog Food Revenue by Region (2018-2023) & (\$ Millions)
- Table 49. APAC Veterinary Diet Dog Food Revenue Market Share by Region



(2018-2023)

Table 50. APAC Veterinary Diet Dog Food Sales by Type (2018-2023) & (K MT)

Table 51. APAC Veterinary Diet Dog Food Sales by Application (2018-2023) & (K MT)

Table 52. Europe Veterinary Diet Dog Food Sales by Country (2018-2023) & (K MT)

Table 53. Europe Veterinary Diet Dog Food Sales Market Share by Country (2018-2023)

Table 54. Europe Veterinary Diet Dog Food Revenue by Country (2018-2023) & (\$ Millions)

Table 55. Europe Veterinary Diet Dog Food Revenue Market Share by Country (2018-2023)

Table 56. Europe Veterinary Diet Dog Food Sales by Type (2018-2023) & (K MT)

Table 57. Europe Veterinary Diet Dog Food Sales by Application (2018-2023) & (K MT)

Table 58. Middle East & Africa Veterinary Diet Dog Food Sales by Country (2018-2023) & (K MT)

Table 59. Middle East & Africa Veterinary Diet Dog Food Sales Market Share by Country (2018-2023)

Table 60. Middle East & Africa Veterinary Diet Dog Food Revenue by Country (2018-2023) & (\$ Millions)

Table 61. Middle East & Africa Veterinary Diet Dog Food Revenue Market Share by Country (2018-2023)

Table 62. Middle East & Africa Veterinary Diet Dog Food Sales by Type (2018-2023) & (K MT)

Table 63. Middle East & Africa Veterinary Diet Dog Food Sales by Application (2018-2023) & (K MT)

Table 64. Key Market Drivers & Growth Opportunities of Veterinary Diet Dog Food

Table 65. Key Market Challenges & Risks of Veterinary Diet Dog Food

Table 66. Key Industry Trends of Veterinary Diet Dog Food

Table 67. Veterinary Diet Dog Food Raw Material

Table 68. Key Suppliers of Raw Materials

Table 69. Veterinary Diet Dog Food Distributors List

Table 70. Veterinary Diet Dog Food Customer List

Table 71. Global Veterinary Diet Dog Food Sales Forecast by Region (2024-2029) & (K MT)

Table 72. Global Veterinary Diet Dog Food Revenue Forecast by Region (2024-2029) & (\$ millions)

Table 73. Americas Veterinary Diet Dog Food Sales Forecast by Country (2024-2029) & (K MT)

Table 74. Americas Veterinary Diet Dog Food Revenue Forecast by Country (2024-2029) & (\$ millions)



Table 75. APAC Veterinary Diet Dog Food Sales Forecast by Region (2024-2029) & (K MT)

Table 76. APAC Veterinary Diet Dog Food Revenue Forecast by Region (2024-2029) & (\$ millions)

Table 77. Europe Veterinary Diet Dog Food Sales Forecast by Country (2024-2029) & (K MT)

Table 78. Europe Veterinary Diet Dog Food Revenue Forecast by Country (2024-2029) & (\$ millions)

Table 79. Middle East & Africa Veterinary Diet Dog Food Sales Forecast by Country (2024-2029) & (K MT)

Table 80. Middle East & Africa Veterinary Diet Dog Food Revenue Forecast by Country (2024-2029) & (\$ millions)

Table 81. Global Veterinary Diet Dog Food Sales Forecast by Type (2024-2029) & (K MT)

Table 82. Global Veterinary Diet Dog Food Revenue Forecast by Type (2024-2029) & (\$ Millions)

Table 83. Global Veterinary Diet Dog Food Sales Forecast by Application (2024-2029) & (K MT)

Table 84. Global Veterinary Diet Dog Food Revenue Forecast by Application (2024-2029) & (\$ Millions)

Table 85. Hill's Pet Nutrition Basic Information, Veterinary Diet Dog Food Manufacturing Base, Sales Area and Its Competitors

Table 86. Hill's Pet Nutrition Veterinary Diet Dog Food Product Portfolios and Specifications

Table 87. Hill's Pet Nutrition Veterinary Diet Dog Food Sales (K MT), Revenue (\$ Million), Price (US\$/MT) and Gross Margin (2018-2023)

Table 88. Hill's Pet Nutrition Main Business

Table 89. Hill's Pet Nutrition Latest Developments

Table 90. Mars Basic Information, Veterinary Diet Dog Food Manufacturing Base, Sales Area and Its Competitors

Table 91. Mars Veterinary Diet Dog Food Product Portfolios and Specifications

Table 92. Mars Veterinary Diet Dog Food Sales (K MT), Revenue (\$ Million), Price (US\$/MT) and Gross Margin (2018-2023)

Table 93. Mars Main Business

Table 94. Mars Latest Developments

Table 95. Nestle Purina Basic Information, Veterinary Diet Dog Food Manufacturing Base, Sales Area and Its Competitors

Table 96. Nestle Purina Veterinary Diet Dog Food Product Portfolios and Specifications

Table 97. Nestle Purina Veterinary Diet Dog Food Sales (K MT), Revenue (\$ Million),



Price (US\$/MT) and Gross Margin (2018-2023)

Table 98. Nestle Purina Main Business

Table 99. Nestle Purina Latest Developments

Table 100. J.M. Smucker Basic Information, Veterinary Diet Dog Food Manufacturing

Base, Sales Area and Its Competitors

Table 101. J.M. Smucker Veterinary Diet Dog Food Product Portfolios and Specifications

Table 102. J.M. Smucker Veterinary Diet Dog Food Sales (K MT), Revenue (\$ Million),

Price (US\$/MT) and Gross Margin (2018-2023)

Table 103. J.M. Smucker Main Business

Table 104. J.M. Smucker Latest Developments

Table 105. Blue Buffalo Basic Information, Veterinary Diet Dog Food Manufacturing

Base, Sales Area and Its Competitors

Table 106. Blue Buffalo Veterinary Diet Dog Food Product Portfolios and Specifications

Table 107. Blue Buffalo Veterinary Diet Dog Food Sales (K MT), Revenue (\$ Million),

Price (US\$/MT) and Gross Margin (2018-2023)

Table 108. Blue Buffalo Main Business

Table 109. Blue Buffalo Latest Developments

Table 110. Diamond Dog Foods Basic Information, Veterinary Diet Dog Food

Manufacturing Base, Sales Area and Its Competitors

Table 111. Diamond Dog Foods Veterinary Diet Dog Food Product Portfolios and Specifications

Table 112. Diamond Dog Foods Veterinary Diet Dog Food Sales (K MT), Revenue (\$

Million), Price (US\$/MT) and Gross Margin (2018-2023)

Table 113. Diamond Dog Foods Main Business

Table 114. Diamond Dog Foods Latest Developments

Table 115. Affinity Petcare (Agrolimen) Basic Information, Veterinary Diet Dog Food

Manufacturing Base, Sales Area and Its Competitors

Table 116. Affinity Petcare (Agrolimen) Veterinary Diet Dog Food Product Portfolios and Specifications

Table 117. Affinity Petcare (Agrolimen) Veterinary Diet Dog Food Sales (K MT),

Revenue (\$ Million), Price (US\$/MT) and Gross Margin (2018-2023)

Table 118. Affinity Petcare (Agrolimen) Main Business

Table 119. Affinity Petcare (Agrolimen) Latest Developments

Table 120. Heristo Basic Information, Veterinary Diet Dog Food Manufacturing Base,

Sales Area and Its Competitors

Table 121. Heristo Veterinary Diet Dog Food Product Portfolios and Specifications

Table 122. Heristo Veterinary Diet Dog Food Sales (K MT), Revenue (\$ Million), Price

(US\$/MT) and Gross Margin (2018-2023)



Table 123. Heristo Main Business

Table 124. Heristo Latest Developments

Table 125. Virbac Basic Information, Veterinary Diet Dog Food Manufacturing Base,

Sales Area and Its Competitors

Table 126. Virbac Veterinary Diet Dog Food Product Portfolios and Specifications

Table 127. Virbac Veterinary Diet Dog Food Sales (K MT), Revenue (\$ Million), Price

(US\$/MT) and Gross Margin (2018-2023)

Table 128. Virbac Main Business

Table 129. Virbac Latest Developments

Table 130. Total Alimentos Basic Information, Veterinary Diet Dog Food Manufacturing

Base, Sales Area and Its Competitors

Table 131. Total Alimentos Veterinary Diet Dog Food Product Portfolios and

Specifications

Table 132. Total Alimentos Veterinary Diet Dog Food Sales (K MT), Revenue (\$

Million), Price (US\$/MT) and Gross Margin (2018-2023)

Table 133. Total Alimentos Main Business

Table 134. Total Alimentos Latest Developments

Table 135. Spectrum Brands Basic Information, Veterinary Diet Dog Food

Manufacturing Base, Sales Area and Its Competitors

Table 136. Spectrum Brands Veterinary Diet Dog Food Product Portfolios and

Specifications

Table 137. Spectrum Brands Veterinary Diet Dog Food Sales (K MT), Revenue (\$

Million), Price (US\$/MT) and Gross Margin (2018-2023)

Table 138. Spectrum Brands Main Business

Table 139. Spectrum Brands Latest Developments

Table 140. Nisshin Pet Food Basic Information, Veterinary Diet Dog Food

Manufacturing Base, Sales Area and Its Competitors

Table 141. Nisshin Pet Food Veterinary Diet Dog Food Product Portfolios and

**Specifications** 

Table 142. Nisshin Pet Food Veterinary Diet Dog Food Sales (K MT), Revenue (\$

Million), Price (US\$/MT) and Gross Margin (2018-2023)

Table 143. Nisshin Pet Food Main Business

Table 144. Nisshin Pet Food Latest Developments

Table 145. Champion Petfoods Basic Information, Veterinary Diet Dog Food

Manufacturing Base, Sales Area and Its Competitors

Table 146. Champion Petfoods Veterinary Diet Dog Food Product Portfolios and

**Specifications** 

Table 147. Champion Petfoods Veterinary Diet Dog Food Sales (K MT), Revenue (\$

Million), Price (US\$/MT) and Gross Margin (2018-2023)



Table 148. Champion Petfoods Main Business

Table 149. Champion Petfoods Latest Developments

Table 150. Unicharm Basic Information, Veterinary Diet Dog Food Manufacturing Base,

Sales Area and Its Competitors

Table 151. Unicharm Veterinary Diet Dog Food Product Portfolios and Specifications

Table 152. Unicharm Veterinary Diet Dog Food Sales (K MT), Revenue (\$ Million), Price

(US\$/MT) and Gross Margin (2018-2023)

Table 153. Unicharm Main Business

Table 154. Unicharm Latest Developments

Table 155. JustFoodForDogs Basic Information, Veterinary Diet Dog Food

Manufacturing Base, Sales Area and Its Competitors

Table 156. JustFoodForDogs Veterinary Diet Dog Food Product Portfolios and Specifications

Table 157. JustFoodForDogs Veterinary Diet Dog Food Sales (K MT), Revenue (\$

Million), Price (US\$/MT) and Gross Margin (2018-2023)

Table 158. JustFoodForDogs Main Business

Table 159. JustFoodForDogs Latest Developments

Table 160. Hannyou Basic Information, Veterinary Diet Dog Food Manufacturing Base,

Sales Area and Its Competitors

Table 161. Hannyou Veterinary Diet Dog Food Product Portfolios and Specifications

Table 162. Hannyou Veterinary Diet Dog Food Sales (K MT), Revenue (\$ Million), Price

(US\$/MT) and Gross Margin (2018-2023)

Table 163. Hannyou Main Business

Table 164. Hannyou Latest Developments

Table 165. Gambol Basic Information, Veterinary Diet Dog Food Manufacturing Base,

Sales Area and Its Competitors

Table 166. Gambol Veterinary Diet Dog Food Product Portfolios and Specifications

Table 167. Gambol Veterinary Diet Dog Food Sales (K MT), Revenue (\$ Million), Price

(US\$/MT) and Gross Margin (2018-2023)

Table 168. Gambol Main Business

Table 169. Gambol Latest Developments

Table 170. Thai Union Basic Information, Veterinary Diet Dog Food Manufacturing

Base, Sales Area and Its Competitors

Table 171. Thai Union Veterinary Diet Dog Food Product Portfolios and Specifications

Table 172. Thai Union Veterinary Diet Dog Food Sales (K MT), Revenue (\$ Million),

Price (US\$/MT) and Gross Margin (2018-2023)

Table 173. Thai Union Main Business

Table 174. Thai Union Latest Developments



# **List Of Figures**

#### LIST OF FIGURES

- Figure 1. Picture of Veterinary Diet Dog Food
- Figure 2. Veterinary Diet Dog Food Report Years Considered
- Figure 3. Research Objectives
- Figure 4. Research Methodology
- Figure 5. Research Process and Data Source
- Figure 6. Global Veterinary Diet Dog Food Sales Growth Rate 2018-2029 (K MT)
- Figure 7. Global Veterinary Diet Dog Food Revenue Growth Rate 2018-2029 (\$

Millions)

- Figure 8. Veterinary Diet Dog Food Sales by Region (2018, 2022 & 2029) & (\$ Millions)
- Figure 9. Product Picture of Weight Management
- Figure 10. Product Picture of Digestive Care
- Figure 11. Product Picture of Diabetes
- Figure 12. Product Picture of Skin & Coat Care
- Figure 13. Product Picture of Allergy & Immune System Health
- Figure 14. Product Picture of Kidney Health
- Figure 15. Product Picture of Hip & Joint Care
- Figure 16. Product Picture of Illness and Surgery Recovery Support
- Figure 17. Product Picture of Others
- Figure 18. Global Veterinary Diet Dog Food Sales Market Share by Type in 2022
- Figure 19. Global Veterinary Diet Dog Food Revenue Market Share by Type (2018-2023)
- Figure 20. Veterinary Diet Dog Food Consumed in Senior
- Figure 21. Global Veterinary Diet Dog Food Market: Senior (2018-2023) & (K MT)
- Figure 22. Veterinary Diet Dog Food Consumed in Adult
- Figure 23. Global Veterinary Diet Dog Food Market: Adult (2018-2023) & (K MT)
- Figure 24. Veterinary Diet Dog Food Consumed in Puppy
- Figure 25. Global Veterinary Diet Dog Food Market: Puppy (2018-2023) & (K MT)
- Figure 26. Global Veterinary Diet Dog Food Sales Market Share by Application (2022)
- Figure 27. Global Veterinary Diet Dog Food Revenue Market Share by Application in 2022
- Figure 28. Veterinary Diet Dog Food Sales Market by Company in 2022 (K MT)
- Figure 29. Global Veterinary Diet Dog Food Sales Market Share by Company in 2022
- Figure 30. Veterinary Diet Dog Food Revenue Market by Company in 2022 (\$ Million)
- Figure 31. Global Veterinary Diet Dog Food Revenue Market Share by Company in 2022



- Figure 32. Global Veterinary Diet Dog Food Sales Market Share by Geographic Region (2018-2023)
- Figure 33. Global Veterinary Diet Dog Food Revenue Market Share by Geographic Region in 2022
- Figure 34. Americas Veterinary Diet Dog Food Sales 2018-2023 (K MT)
- Figure 35. Americas Veterinary Diet Dog Food Revenue 2018-2023 (\$ Millions)
- Figure 36. APAC Veterinary Diet Dog Food Sales 2018-2023 (K MT)
- Figure 37. APAC Veterinary Diet Dog Food Revenue 2018-2023 (\$ Millions)
- Figure 38. Europe Veterinary Diet Dog Food Sales 2018-2023 (K MT)
- Figure 39. Europe Veterinary Diet Dog Food Revenue 2018-2023 (\$ Millions)
- Figure 40. Middle East & Africa Veterinary Diet Dog Food Sales 2018-2023 (K MT)
- Figure 41. Middle East & Africa Veterinary Diet Dog Food Revenue 2018-2023 (\$ Millions)
- Figure 42. Americas Veterinary Diet Dog Food Sales Market Share by Country in 2022
- Figure 43. Americas Veterinary Diet Dog Food Revenue Market Share by Country in 2022
- Figure 44. Americas Veterinary Diet Dog Food Sales Market Share by Type (2018-2023)
- Figure 45. Americas Veterinary Diet Dog Food Sales Market Share by Application (2018-2023)
- Figure 46. United States Veterinary Diet Dog Food Revenue Growth 2018-2023 (\$ Millions)
- Figure 47. Canada Veterinary Diet Dog Food Revenue Growth 2018-2023 (\$ Millions)
- Figure 48. Mexico Veterinary Diet Dog Food Revenue Growth 2018-2023 (\$ Millions)
- Figure 49. Brazil Veterinary Diet Dog Food Revenue Growth 2018-2023 (\$ Millions)
- Figure 50. APAC Veterinary Diet Dog Food Sales Market Share by Region in 2022
- Figure 51. APAC Veterinary Diet Dog Food Revenue Market Share by Regions in 2022
- Figure 52. APAC Veterinary Diet Dog Food Sales Market Share by Type (2018-2023)
- Figure 53. APAC Veterinary Diet Dog Food Sales Market Share by Application (2018-2023)
- Figure 54. China Veterinary Diet Dog Food Revenue Growth 2018-2023 (\$ Millions)
- Figure 55. Japan Veterinary Diet Dog Food Revenue Growth 2018-2023 (\$ Millions)
- Figure 56. South Korea Veterinary Diet Dog Food Revenue Growth 2018-2023 (\$ Millions)
- Figure 57. Southeast Asia Veterinary Diet Dog Food Revenue Growth 2018-2023 (\$ Millions)
- Figure 58. India Veterinary Diet Dog Food Revenue Growth 2018-2023 (\$ Millions)
- Figure 59. Australia Veterinary Diet Dog Food Revenue Growth 2018-2023 (\$ Millions)
- Figure 60. China Taiwan Veterinary Diet Dog Food Revenue Growth 2018-2023 (\$



#### Millions)

- Figure 61. Europe Veterinary Diet Dog Food Sales Market Share by Country in 2022
- Figure 62. Europe Veterinary Diet Dog Food Revenue Market Share by Country in 2022
- Figure 63. Europe Veterinary Diet Dog Food Sales Market Share by Type (2018-2023)
- Figure 64. Europe Veterinary Diet Dog Food Sales Market Share by Application (2018-2023)
- Figure 65. Germany Veterinary Diet Dog Food Revenue Growth 2018-2023 (\$ Millions)
- Figure 66. France Veterinary Diet Dog Food Revenue Growth 2018-2023 (\$ Millions)
- Figure 67. UK Veterinary Diet Dog Food Revenue Growth 2018-2023 (\$ Millions)
- Figure 68. Italy Veterinary Diet Dog Food Revenue Growth 2018-2023 (\$ Millions)
- Figure 69. Russia Veterinary Diet Dog Food Revenue Growth 2018-2023 (\$ Millions)
- Figure 70. Middle East & Africa Veterinary Diet Dog Food Sales Market Share by Country in 2022
- Figure 71. Middle East & Africa Veterinary Diet Dog Food Revenue Market Share by Country in 2022
- Figure 72. Middle East & Africa Veterinary Diet Dog Food Sales Market Share by Type (2018-2023)
- Figure 73. Middle East & Africa Veterinary Diet Dog Food Sales Market Share by Application (2018-2023)
- Figure 74. Egypt Veterinary Diet Dog Food Revenue Growth 2018-2023 (\$ Millions)
- Figure 75. South Africa Veterinary Diet Dog Food Revenue Growth 2018-2023 (\$ Millions)
- Figure 76. Israel Veterinary Diet Dog Food Revenue Growth 2018-2023 (\$ Millions)
- Figure 77. Turkey Veterinary Diet Dog Food Revenue Growth 2018-2023 (\$ Millions)
- Figure 78. GCC Country Veterinary Diet Dog Food Revenue Growth 2018-2023 (\$ Millions)
- Figure 79. Manufacturing Cost Structure Analysis of Veterinary Diet Dog Food in 2022
- Figure 80. Manufacturing Process Analysis of Veterinary Diet Dog Food
- Figure 81. Industry Chain Structure of Veterinary Diet Dog Food
- Figure 82. Channels of Distribution
- Figure 83. Global Veterinary Diet Dog Food Sales Market Forecast by Region (2024-2029)
- Figure 84. Global Veterinary Diet Dog Food Revenue Market Share Forecast by Region (2024-2029)
- Figure 85. Global Veterinary Diet Dog Food Sales Market Share Forecast by Type (2024-2029)
- Figure 86. Global Veterinary Diet Dog Food Revenue Market Share Forecast by Type (2024-2029)
- Figure 87. Global Veterinary Diet Dog Food Sales Market Share Forecast by Application



(2024-2029)

Figure 88. Global Veterinary Diet Dog Food Revenue Market Share Forecast by Application (2024-2029)



#### I would like to order

Product name: Global Veterinary Diet Dog Food Market Growth 2023-2029

Product link: https://marketpublishers.com/r/G288711F62E8EN.html

Price: US\$ 3,660.00 (Single User License / Electronic Delivery)

If you want to order Corporate License or Hard Copy, please, contact our Customer

Service:

info@marketpublishers.com

# **Payment**

To pay by Credit Card (Visa, MasterCard, American Express, PayPal), please, click button on product page <a href="https://marketpublishers.com/r/G288711F62E8EN.html">https://marketpublishers.com/r/G288711F62E8EN.html</a>

To pay by Wire Transfer, please, fill in your contact details in the form below:

First name:	
Last name:	
Email:	
Company:	
Address:	
City:	
Zip code:	
Country:	
Tel:	
Fax:	
Your message:	
	**All fields are required
	Custumer signature

Please, note that by ordering from marketpublishers.com you are agreeing to our Terms & Conditions at <a href="https://marketpublishers.com/docs/terms.html">https://marketpublishers.com/docs/terms.html</a>

To place an order via fax simply print this form, fill in the information below and fax the completed form to +44 20 7900 3970