

# Global Vegetable Packing Machines Market Growth 2024-2030

https://marketpublishers.com/r/G4107814F7FBEN.html

Date: February 2024

Pages: 98

Price: US\$ 3,660.00 (Single User License)

ID: G4107814F7FBEN

#### **Abstracts**

The report requires updating with new data and is sent in 48 hours after order is placed.

According to our LPI (LP Information) latest study, the global Vegetable Packing Machines market size was valued at US\$ million in 2023. With growing demand in downstream market, the Vegetable Packing Machines is forecast to a readjusted size of US\$ million by 2030 with a CAGR of % during review period.

The research report highlights the growth potential of the global Vegetable Packing Machines market. Vegetable Packing Machines are expected to show stable growth in the future market. However, product differentiation, reducing costs, and supply chain optimization remain crucial for the widespread adoption of Vegetable Packing Machines. Market players need to invest in research and development, forge strategic partnerships, and align their offerings with evolving consumer preferences to capitalize on the immense opportunities presented by the Vegetable Packing Machines market.

Vegetable packaging machines are specifically designed to handle fruit and vegetable packaging needs.

#### Key Features:

The report on Vegetable Packing Machines market reflects various aspects and provide valuable insights into the industry.

Market Size and Growth: The research report provide an overview of the current size and growth of the Vegetable Packing Machines market. It may include historical data, market segmentation by Type (e.g., Full-Automatic Packing Machine, Manual Packing



Machine), and regional breakdowns.

Market Drivers and Challenges: The report can identify and analyse the factors driving the growth of the Vegetable Packing Machines market, such as government regulations, environmental concerns, technological advancements, and changing consumer preferences. It can also highlight the challenges faced by the industry, including infrastructure limitations, range anxiety, and high upfront costs.

Competitive Landscape: The research report provides analysis of the competitive landscape within the Vegetable Packing Machines market. It includes profiles of key players, their market share, strategies, and product offerings. The report can also highlight emerging players and their potential impact on the market.

Technological Developments: The research report can delve into the latest technological developments in the Vegetable Packing Machines industry. This include advancements in Vegetable Packing Machines technology, Vegetable Packing Machines new entrants, Vegetable Packing Machines new investment, and other innovations that are shaping the future of Vegetable Packing Machines.

Downstream Procumbent Preference: The report can shed light on customer procumbent behaviour and adoption trends in the Vegetable Packing Machines market. It includes factors influencing customer 'purchasing decisions, preferences for Vegetable Packing Machines product.

Government Policies and Incentives: The research report analyse the impact of government policies and incentives on the Vegetable Packing Machines market. This may include an assessment of regulatory frameworks, subsidies, tax incentives, and other measures aimed at promoting Vegetable Packing Machines market. The report also evaluates the effectiveness of these policies in driving market growth.

Environmental Impact and Sustainability: The research report assess the environmental impact and sustainability aspects of the Vegetable Packing Machines market.

Market Forecasts and Future Outlook: Based on the analysis conducted, the research report provide market forecasts and outlook for the Vegetable Packing Machines industry. This includes projections of market size, growth rates, regional trends, and predictions on technological advancements and policy developments.

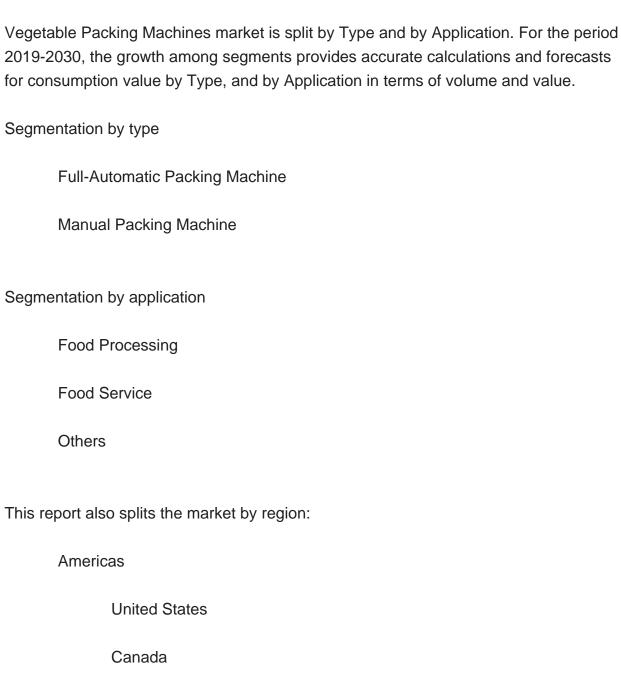
Recommendations and Opportunities: The report conclude with recommendations for



industry stakeholders, policymakers, and investors. It highlights potential opportunities for market players to capitalize on emerging trends, overcome challenges, and contribute to the growth and development of the Vegetable Packing Machines market.

#### Market Segmentation:

2019-2030, the growth among segments provides accurate calculations and forecasts

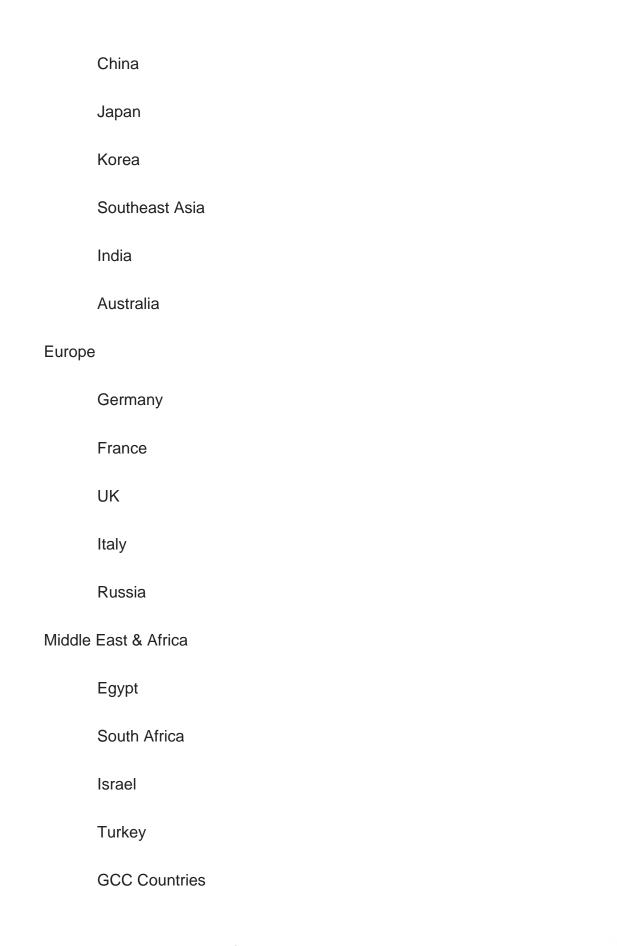


**APAC** 

Mexico

Brazil



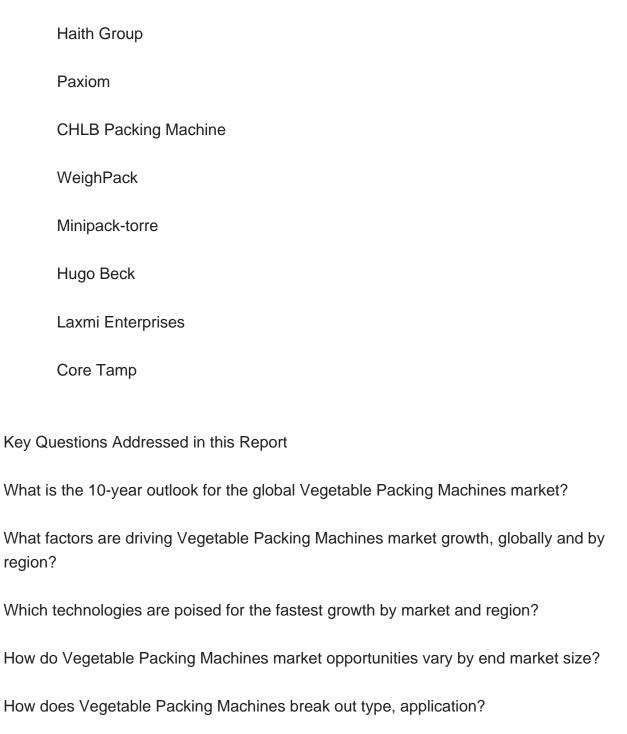


The below companies that are profiled have been selected based on inputs gathered



**Premier Tech** 

from primary experts and analyzing the company's coverage, product portfolio, its market penetration.





#### **Contents**

#### 1 SCOPE OF THE REPORT

- 1.1 Market Introduction
- 1.2 Years Considered
- 1.3 Research Objectives
- 1.4 Market Research Methodology
- 1.5 Research Process and Data Source
- 1.6 Economic Indicators
- 1.7 Currency Considered
- 1.8 Market Estimation Caveats

#### **2 EXECUTIVE SUMMARY**

- 2.1 World Market Overview
  - 2.1.1 Global Vegetable Packing Machines Annual Sales 2019-2030
- 2.1.2 World Current & Future Analysis for Vegetable Packing Machines by Geographic Region, 2019, 2023 & 2030
- 2.1.3 World Current & Future Analysis for Vegetable Packing Machines by Country/Region, 2019, 2023 & 2030
- 2.2 Vegetable Packing Machines Segment by Type
  - 2.2.1 Full-Automatic Packing Machine
  - 2.2.2 Manual Packing Machine
- 2.3 Vegetable Packing Machines Sales by Type
  - 2.3.1 Global Vegetable Packing Machines Sales Market Share by Type (2019-2024)
- 2.3.2 Global Vegetable Packing Machines Revenue and Market Share by Type (2019-2024)
  - 2.3.3 Global Vegetable Packing Machines Sale Price by Type (2019-2024)
- 2.4 Vegetable Packing Machines Segment by Application
  - 2.4.1 Food Processing
  - 2.4.2 Food Service
  - 2.4.3 Others
- 2.5 Vegetable Packing Machines Sales by Application
- 2.5.1 Global Vegetable Packing Machines Sale Market Share by Application (2019-2024)
- 2.5.2 Global Vegetable Packing Machines Revenue and Market Share by Application (2019-2024)
- 2.5.3 Global Vegetable Packing Machines Sale Price by Application (2019-2024)



#### **3 GLOBAL VEGETABLE PACKING MACHINES BY COMPANY**

- 3.1 Global Vegetable Packing Machines Breakdown Data by Company
  - 3.1.1 Global Vegetable Packing Machines Annual Sales by Company (2019-2024)
- 3.1.2 Global Vegetable Packing Machines Sales Market Share by Company (2019-2024)
- 3.2 Global Vegetable Packing Machines Annual Revenue by Company (2019-2024)
  - 3.2.1 Global Vegetable Packing Machines Revenue by Company (2019-2024)
- 3.2.2 Global Vegetable Packing Machines Revenue Market Share by Company (2019-2024)
- 3.3 Global Vegetable Packing Machines Sale Price by Company
- 3.4 Key Manufacturers Vegetable Packing Machines Producing Area Distribution, Sales Area, Product Type
  - 3.4.1 Key Manufacturers Vegetable Packing Machines Product Location Distribution
  - 3.4.2 Players Vegetable Packing Machines Products Offered
- 3.5 Market Concentration Rate Analysis
  - 3.5.1 Competition Landscape Analysis
  - 3.5.2 Concentration Ratio (CR3, CR5 and CR10) & (2019-2024)
- 3.6 New Products and Potential Entrants
- 3.7 Mergers & Acquisitions, Expansion

# 4 WORLD HISTORIC REVIEW FOR VEGETABLE PACKING MACHINES BY GEOGRAPHIC REGION

- 4.1 World Historic Vegetable Packing Machines Market Size by Geographic Region (2019-2024)
- 4.1.1 Global Vegetable Packing Machines Annual Sales by Geographic Region (2019-2024)
- 4.1.2 Global Vegetable Packing Machines Annual Revenue by Geographic Region (2019-2024)
- 4.2 World Historic Vegetable Packing Machines Market Size by Country/Region (2019-2024)
- 4.2.1 Global Vegetable Packing Machines Annual Sales by Country/Region (2019-2024)
- 4.2.2 Global Vegetable Packing Machines Annual Revenue by Country/Region (2019-2024)
- 4.3 Americas Vegetable Packing Machines Sales Growth
- 4.4 APAC Vegetable Packing Machines Sales Growth



- 4.5 Europe Vegetable Packing Machines Sales Growth
- 4.6 Middle East & Africa Vegetable Packing Machines Sales Growth

#### **5 AMERICAS**

- 5.1 Americas Vegetable Packing Machines Sales by Country
  - 5.1.1 Americas Vegetable Packing Machines Sales by Country (2019-2024)
- 5.1.2 Americas Vegetable Packing Machines Revenue by Country (2019-2024)
- 5.2 Americas Vegetable Packing Machines Sales by Type
- 5.3 Americas Vegetable Packing Machines Sales by Application
- 5.4 United States
- 5.5 Canada
- 5.6 Mexico
- 5.7 Brazil

#### 6 APAC

- 6.1 APAC Vegetable Packing Machines Sales by Region
  - 6.1.1 APAC Vegetable Packing Machines Sales by Region (2019-2024)
  - 6.1.2 APAC Vegetable Packing Machines Revenue by Region (2019-2024)
- 6.2 APAC Vegetable Packing Machines Sales by Type
- 6.3 APAC Vegetable Packing Machines Sales by Application
- 6.4 China
- 6.5 Japan
- 6.6 South Korea
- 6.7 Southeast Asia
- 6.8 India
- 6.9 Australia
- 6.10 China Taiwan

#### **7 EUROPE**

- 7.1 Europe Vegetable Packing Machines by Country
- 7.1.1 Europe Vegetable Packing Machines Sales by Country (2019-2024)
- 7.1.2 Europe Vegetable Packing Machines Revenue by Country (2019-2024)
- 7.2 Europe Vegetable Packing Machines Sales by Type
- 7.3 Europe Vegetable Packing Machines Sales by Application
- 7.4 Germany
- 7.5 France



- 7.6 UK
- 7.7 Italy
- 7.8 Russia

#### **8 MIDDLE EAST & AFRICA**

- 8.1 Middle East & Africa Vegetable Packing Machines by Country
  - 8.1.1 Middle East & Africa Vegetable Packing Machines Sales by Country (2019-2024)
- 8.1.2 Middle East & Africa Vegetable Packing Machines Revenue by Country (2019-2024)
- 8.2 Middle East & Africa Vegetable Packing Machines Sales by Type
- 8.3 Middle East & Africa Vegetable Packing Machines Sales by Application
- 8.4 Egypt
- 8.5 South Africa
- 8.6 Israel
- 8.7 Turkey
- 8.8 GCC Countries

#### 9 MARKET DRIVERS, CHALLENGES AND TRENDS

- 9.1 Market Drivers & Growth Opportunities
- 9.2 Market Challenges & Risks
- 9.3 Industry Trends

#### 10 MANUFACTURING COST STRUCTURE ANALYSIS

- 10.1 Raw Material and Suppliers
- 10.2 Manufacturing Cost Structure Analysis of Vegetable Packing Machines
- 10.3 Manufacturing Process Analysis of Vegetable Packing Machines
- 10.4 Industry Chain Structure of Vegetable Packing Machines

#### 11 MARKETING, DISTRIBUTORS AND CUSTOMER

- 11.1 Sales Channel
  - 11.1.1 Direct Channels
  - 11.1.2 Indirect Channels
- 11.2 Vegetable Packing Machines Distributors
- 11.3 Vegetable Packing Machines Customer



## 12 WORLD FORECAST REVIEW FOR VEGETABLE PACKING MACHINES BY GEOGRAPHIC REGION

- 12.1 Global Vegetable Packing Machines Market Size Forecast by Region
  - 12.1.1 Global Vegetable Packing Machines Forecast by Region (2025-2030)
- 12.1.2 Global Vegetable Packing Machines Annual Revenue Forecast by Region (2025-2030)
- 12.2 Americas Forecast by Country
- 12.3 APAC Forecast by Region
- 12.4 Europe Forecast by Country
- 12.5 Middle East & Africa Forecast by Country
- 12.6 Global Vegetable Packing Machines Forecast by Type
- 12.7 Global Vegetable Packing Machines Forecast by Application

#### 13 KEY PLAYERS ANALYSIS

- 13.1 Premier Tech
  - 13.1.1 Premier Tech Company Information
- 13.1.2 Premier Tech Vegetable Packing Machines Product Portfolios and Specifications
- 13.1.3 Premier Tech Vegetable Packing Machines Sales, Revenue, Price and Gross Margin (2019-2024)
  - 13.1.4 Premier Tech Main Business Overview
  - 13.1.5 Premier Tech Latest Developments
- 13.2 Haith Group
  - 13.2.1 Haith Group Company Information
  - 13.2.2 Haith Group Vegetable Packing Machines Product Portfolios and Specifications
- 13.2.3 Haith Group Vegetable Packing Machines Sales, Revenue, Price and Gross Margin (2019-2024)
  - 13.2.4 Haith Group Main Business Overview
  - 13.2.5 Haith Group Latest Developments
- 13.3 Paxiom
  - 13.3.1 Paxiom Company Information
  - 13.3.2 Paxiom Vegetable Packing Machines Product Portfolios and Specifications
- 13.3.3 Paxiom Vegetable Packing Machines Sales, Revenue, Price and Gross Margin (2019-2024)
  - 13.3.4 Paxiom Main Business Overview
  - 13.3.5 Paxiom Latest Developments
- 13.4 CHLB Packing Machine



- 13.4.1 CHLB Packing Machine Company Information
- 13.4.2 CHLB Packing Machine Vegetable Packing Machines Product Portfolios and Specifications
- 13.4.3 CHLB Packing Machine Vegetable Packing Machines Sales, Revenue, Price and Gross Margin (2019-2024)
  - 13.4.4 CHLB Packing Machine Main Business Overview
  - 13.4.5 CHLB Packing Machine Latest Developments
- 13.5 WeighPack
  - 13.5.1 WeighPack Company Information
  - 13.5.2 WeighPack Vegetable Packing Machines Product Portfolios and Specifications
- 13.5.3 WeighPack Vegetable Packing Machines Sales, Revenue, Price and Gross Margin (2019-2024)
  - 13.5.4 WeighPack Main Business Overview
  - 13.5.5 WeighPack Latest Developments
- 13.6 Minipack-torre
  - 13.6.1 Minipack-torre Company Information
- 13.6.2 Minipack-torre Vegetable Packing Machines Product Portfolios and Specifications
- 13.6.3 Minipack-torre Vegetable Packing Machines Sales, Revenue, Price and Gross Margin (2019-2024)
  - 13.6.4 Minipack-torre Main Business Overview
  - 13.6.5 Minipack-torre Latest Developments
- 13.7 Hugo Beck
  - 13.7.1 Hugo Beck Company Information
  - 13.7.2 Hugo Beck Vegetable Packing Machines Product Portfolios and Specifications
- 13.7.3 Hugo Beck Vegetable Packing Machines Sales, Revenue, Price and Gross Margin (2019-2024)
  - 13.7.4 Hugo Beck Main Business Overview
  - 13.7.5 Hugo Beck Latest Developments
- 13.8 Laxmi Enterprises
  - 13.8.1 Laxmi Enterprises Company Information
- 13.8.2 Laxmi Enterprises Vegetable Packing Machines Product Portfolios and Specifications
- 13.8.3 Laxmi Enterprises Vegetable Packing Machines Sales, Revenue, Price and Gross Margin (2019-2024)
  - 13.8.4 Laxmi Enterprises Main Business Overview
  - 13.8.5 Laxmi Enterprises Latest Developments
- 13.9 Core Tamp
- 13.9.1 Core Tamp Company Information



13.9.2 Core Tamp Vegetable Packing Machines Product Portfolios and Specifications 13.9.3 Core Tamp Vegetable Packing Machines Sales, Revenue, Price and Gross Margin (2019-2024)

13.9.4 Core Tamp Main Business Overview

13.9.5 Core Tamp Latest Developments

#### 14 RESEARCH FINDINGS AND CONCLUSION



#### **List Of Tables**

#### LIST OF TABLES

- Table 1. Vegetable Packing Machines Annual Sales CAGR by Geographic Region (2019, 2023 & 2030) & (\$ millions)
- Table 2. Vegetable Packing Machines Annual Sales CAGR by Country/Region (2019, 2023 & 2030) & (\$ millions)
- Table 3. Major Players of Full-Automatic Packing Machine
- Table 4. Major Players of Manual Packing Machine
- Table 5. Global Vegetable Packing Machines Sales by Type (2019-2024) & (Unit)
- Table 6. Global Vegetable Packing Machines Sales Market Share by Type (2019-2024)
- Table 7. Global Vegetable Packing Machines Revenue by Type (2019-2024) & (\$ million)
- Table 8. Global Vegetable Packing Machines Revenue Market Share by Type (2019-2024)
- Table 9. Global Vegetable Packing Machines Sale Price by Type (2019-2024) & (USD/Unit)
- Table 10. Global Vegetable Packing Machines Sales by Application (2019-2024) & (Unit)
- Table 11. Global Vegetable Packing Machines Sales Market Share by Application (2019-2024)
- Table 12. Global Vegetable Packing Machines Revenue by Application (2019-2024)
- Table 13. Global Vegetable Packing Machines Revenue Market Share by Application (2019-2024)
- Table 14. Global Vegetable Packing Machines Sale Price by Application (2019-2024) & (USD/Unit)
- Table 15. Global Vegetable Packing Machines Sales by Company (2019-2024) & (Unit)
- Table 16. Global Vegetable Packing Machines Sales Market Share by Company (2019-2024)
- Table 17. Global Vegetable Packing Machines Revenue by Company (2019-2024) (\$ Millions)
- Table 18. Global Vegetable Packing Machines Revenue Market Share by Company (2019-2024)
- Table 19. Global Vegetable Packing Machines Sale Price by Company (2019-2024) & (USD/Unit)
- Table 20. Key Manufacturers Vegetable Packing Machines Producing Area Distribution and Sales Area
- Table 21. Players Vegetable Packing Machines Products Offered



- Table 22. Vegetable Packing Machines Concentration Ratio (CR3, CR5 and CR10) & (2019-2024)
- Table 23. New Products and Potential Entrants
- Table 24. Mergers & Acquisitions, Expansion
- Table 25. Global Vegetable Packing Machines Sales by Geographic Region (2019-2024) & (Unit)
- Table 26. Global Vegetable Packing Machines Sales Market Share Geographic Region (2019-2024)
- Table 27. Global Vegetable Packing Machines Revenue by Geographic Region (2019-2024) & (\$ millions)
- Table 28. Global Vegetable Packing Machines Revenue Market Share by Geographic Region (2019-2024)
- Table 29. Global Vegetable Packing Machines Sales by Country/Region (2019-2024) & (Unit)
- Table 30. Global Vegetable Packing Machines Sales Market Share by Country/Region (2019-2024)
- Table 31. Global Vegetable Packing Machines Revenue by Country/Region (2019-2024) & (\$ millions)
- Table 32. Global Vegetable Packing Machines Revenue Market Share by Country/Region (2019-2024)
- Table 33. Americas Vegetable Packing Machines Sales by Country (2019-2024) & (Unit)
- Table 34. Americas Vegetable Packing Machines Sales Market Share by Country (2019-2024)
- Table 35. Americas Vegetable Packing Machines Revenue by Country (2019-2024) & (\$ Millions)
- Table 36. Americas Vegetable Packing Machines Revenue Market Share by Country (2019-2024)
- Table 37. Americas Vegetable Packing Machines Sales by Type (2019-2024) & (Unit)
- Table 38. Americas Vegetable Packing Machines Sales by Application (2019-2024) & (Unit)
- Table 39. APAC Vegetable Packing Machines Sales by Region (2019-2024) & (Unit)
- Table 40. APAC Vegetable Packing Machines Sales Market Share by Region (2019-2024)
- Table 41. APAC Vegetable Packing Machines Revenue by Region (2019-2024) & (\$ Millions)
- Table 42. APAC Vegetable Packing Machines Revenue Market Share by Region (2019-2024)
- Table 43. APAC Vegetable Packing Machines Sales by Type (2019-2024) & (Unit)



- Table 44. APAC Vegetable Packing Machines Sales by Application (2019-2024) & (Unit)
- Table 45. Europe Vegetable Packing Machines Sales by Country (2019-2024) & (Unit)
- Table 46. Europe Vegetable Packing Machines Sales Market Share by Country (2019-2024)
- Table 47. Europe Vegetable Packing Machines Revenue by Country (2019-2024) & (\$ Millions)
- Table 48. Europe Vegetable Packing Machines Revenue Market Share by Country (2019-2024)
- Table 49. Europe Vegetable Packing Machines Sales by Type (2019-2024) & (Unit)
- Table 50. Europe Vegetable Packing Machines Sales by Application (2019-2024) & (Unit)
- Table 51. Middle East & Africa Vegetable Packing Machines Sales by Country (2019-2024) & (Unit)
- Table 52. Middle East & Africa Vegetable Packing Machines Sales Market Share by Country (2019-2024)
- Table 53. Middle East & Africa Vegetable Packing Machines Revenue by Country (2019-2024) & (\$ Millions)
- Table 54. Middle East & Africa Vegetable Packing Machines Revenue Market Share by Country (2019-2024)
- Table 55. Middle East & Africa Vegetable Packing Machines Sales by Type (2019-2024) & (Unit)
- Table 56. Middle East & Africa Vegetable Packing Machines Sales by Application (2019-2024) & (Unit)
- Table 57. Key Market Drivers & Growth Opportunities of Vegetable Packing Machines
- Table 58. Key Market Challenges & Risks of Vegetable Packing Machines
- Table 59. Key Industry Trends of Vegetable Packing Machines
- Table 60. Vegetable Packing Machines Raw Material
- Table 61. Key Suppliers of Raw Materials
- Table 62. Vegetable Packing Machines Distributors List
- Table 63. Vegetable Packing Machines Customer List
- Table 64. Global Vegetable Packing Machines Sales Forecast by Region (2025-2030) & (Unit)
- Table 65. Global Vegetable Packing Machines Revenue Forecast by Region (2025-2030) & (\$ millions)
- Table 66. Americas Vegetable Packing Machines Sales Forecast by Country (2025-2030) & (Unit)
- Table 67. Americas Vegetable Packing Machines Revenue Forecast by Country (2025-2030) & (\$ millions)



Table 68. APAC Vegetable Packing Machines Sales Forecast by Region (2025-2030) & (Unit)

Table 69. APAC Vegetable Packing Machines Revenue Forecast by Region (2025-2030) & (\$ millions)

Table 70. Europe Vegetable Packing Machines Sales Forecast by Country (2025-2030) & (Unit)

Table 71. Europe Vegetable Packing Machines Revenue Forecast by Country (2025-2030) & (\$ millions)

Table 72. Middle East & Africa Vegetable Packing Machines Sales Forecast by Country (2025-2030) & (Unit)

Table 73. Middle East & Africa Vegetable Packing Machines Revenue Forecast by Country (2025-2030) & (\$ millions)

Table 74. Global Vegetable Packing Machines Sales Forecast by Type (2025-2030) & (Unit)

Table 75. Global Vegetable Packing Machines Revenue Forecast by Type (2025-2030) & (\$ Millions)

Table 76. Global Vegetable Packing Machines Sales Forecast by Application (2025-2030) & (Unit)

Table 77. Global Vegetable Packing Machines Revenue Forecast by Application (2025-2030) & (\$ Millions)

Table 78. Premier Tech Basic Information, Vegetable Packing Machines Manufacturing Base, Sales Area and Its Competitors

Table 79. Premier Tech Vegetable Packing Machines Product Portfolios and Specifications

Table 80. Premier Tech Vegetable Packing Machines Sales (Unit), Revenue (\$ Million), Price (USD/Unit) and Gross Margin (2019-2024)

Table 81. Premier Tech Main Business

Table 82. Premier Tech Latest Developments

Table 83. Haith Group Basic Information, Vegetable Packing Machines Manufacturing Base, Sales Area and Its Competitors

Table 84. Haith Group Vegetable Packing Machines Product Portfolios and Specifications

Table 85. Haith Group Vegetable Packing Machines Sales (Unit), Revenue (\$ Million), Price (USD/Unit) and Gross Margin (2019-2024)

Table 86. Haith Group Main Business

Table 87. Haith Group Latest Developments

Table 88. Paxiom Basic Information, Vegetable Packing Machines Manufacturing Base, Sales Area and Its Competitors

Table 89. Paxiom Vegetable Packing Machines Product Portfolios and Specifications



Table 90. Paxiom Vegetable Packing Machines Sales (Unit), Revenue (\$ Million), Price (USD/Unit) and Gross Margin (2019-2024)

Table 91. Paxiom Main Business

Table 92. Paxiom Latest Developments

Table 93. CHLB Packing Machine Basic Information, Vegetable Packing Machines Manufacturing Base, Sales Area and Its Competitors

Table 94. CHLB Packing Machine Vegetable Packing Machines Product Portfolios and Specifications

Table 95. CHLB Packing Machine Vegetable Packing Machines Sales (Unit), Revenue (\$ Million), Price (USD/Unit) and Gross Margin (2019-2024)

Table 96. CHLB Packing Machine Main Business

Table 97. CHLB Packing Machine Latest Developments

Table 98. WeighPack Basic Information, Vegetable Packing Machines Manufacturing

Base, Sales Area and Its Competitors

Table 99. WeighPack Vegetable Packing Machines Product Portfolios and Specifications

Table 100. WeighPack Vegetable Packing Machines Sales (Unit), Revenue (\$ Million), Price (USD/Unit) and Gross Margin (2019-2024)

Table 101. WeighPack Main Business

Table 102. WeighPack Latest Developments

Table 103. Minipack-torre Basic Information, Vegetable Packing Machines

Manufacturing Base, Sales Area and Its Competitors

Table 104. Minipack-torre Vegetable Packing Machines Product Portfolios and Specifications

Table 105. Minipack-torre Vegetable Packing Machines Sales (Unit), Revenue (\$

Million), Price (USD/Unit) and Gross Margin (2019-2024)

Table 106. Minipack-torre Main Business

Table 107. Minipack-torre Latest Developments

Table 108. Hugo Beck Basic Information, Vegetable Packing Machines Manufacturing

Base, Sales Area and Its Competitors

Table 109. Hugo Beck Vegetable Packing Machines Product Portfolios and Specifications

Table 110. Hugo Beck Vegetable Packing Machines Sales (Unit), Revenue (\$ Million),

Price (USD/Unit) and Gross Margin (2019-2024)

Table 111. Hugo Beck Main Business

Table 112. Hugo Beck Latest Developments

Table 113. Laxmi Enterprises Basic Information, Vegetable Packing Machines

Manufacturing Base, Sales Area and Its Competitors

Table 114. Laxmi Enterprises Vegetable Packing Machines Product Portfolios and



#### **Specifications**

Table 115. Laxmi Enterprises Vegetable Packing Machines Sales (Unit), Revenue (\$ Million), Price (USD/Unit) and Gross Margin (2019-2024)

Table 116. Laxmi Enterprises Main Business

Table 117. Laxmi Enterprises Latest Developments

Table 118. Core Tamp Basic Information, Vegetable Packing Machines Manufacturing Base, Sales Area and Its Competitors

Table 119. Core Tamp Vegetable Packing Machines Product Portfolios and Specifications

Table 120. Core Tamp Vegetable Packing Machines Sales (Unit), Revenue (\$ Million), Price (USD/Unit) and Gross Margin (2019-2024)

Table 121. Core Tamp Main Business

Table 122. Core Tamp Latest Developments



### **List Of Figures**

#### LIST OF FIGURES

- Figure 1. Picture of Vegetable Packing Machines
- Figure 2. Vegetable Packing Machines Report Years Considered
- Figure 3. Research Objectives
- Figure 4. Research Methodology
- Figure 5. Research Process and Data Source
- Figure 6. Global Vegetable Packing Machines Sales Growth Rate 2019-2030 (Unit)
- Figure 7. Global Vegetable Packing Machines Revenue Growth Rate 2019-2030 (\$ Millions)
- Figure 8. Vegetable Packing Machines Sales by Region (2019, 2023 & 2030) & (\$ Millions)
- Figure 9. Product Picture of Full-Automatic Packing Machine
- Figure 10. Product Picture of Manual Packing Machine
- Figure 11. Global Vegetable Packing Machines Sales Market Share by Type in 2023
- Figure 12. Global Vegetable Packing Machines Revenue Market Share by Type (2019-2024)
- Figure 13. Vegetable Packing Machines Consumed in Food Processing
- Figure 14. Global Vegetable Packing Machines Market: Food Processing (2019-2024) & (Unit)
- Figure 15. Vegetable Packing Machines Consumed in Food Service
- Figure 16. Global Vegetable Packing Machines Market: Food Service (2019-2024) & (Unit)
- Figure 17. Vegetable Packing Machines Consumed in Others
- Figure 18. Global Vegetable Packing Machines Market: Others (2019-2024) & (Unit)
- Figure 19. Global Vegetable Packing Machines Sales Market Share by Application (2023)
- Figure 20. Global Vegetable Packing Machines Revenue Market Share by Application in 2023
- Figure 21. Vegetable Packing Machines Sales Market by Company in 2023 (Unit)
- Figure 22. Global Vegetable Packing Machines Sales Market Share by Company in 2023
- Figure 23. Vegetable Packing Machines Revenue Market by Company in 2023 (\$ Million)
- Figure 24. Global Vegetable Packing Machines Revenue Market Share by Company in 2023
- Figure 25. Global Vegetable Packing Machines Sales Market Share by Geographic



Region (2019-2024)

Figure 26. Global Vegetable Packing Machines Revenue Market Share by Geographic Region in 2023

Figure 27. Americas Vegetable Packing Machines Sales 2019-2024 (Unit)

Figure 28. Americas Vegetable Packing Machines Revenue 2019-2024 (\$ Millions)

Figure 29. APAC Vegetable Packing Machines Sales 2019-2024 (Unit)

Figure 30. APAC Vegetable Packing Machines Revenue 2019-2024 (\$ Millions)

Figure 31. Europe Vegetable Packing Machines Sales 2019-2024 (Unit)

Figure 32. Europe Vegetable Packing Machines Revenue 2019-2024 (\$ Millions)

Figure 33. Middle East & Africa Vegetable Packing Machines Sales 2019-2024 (Unit)

Figure 34. Middle East & Africa Vegetable Packing Machines Revenue 2019-2024 (\$ Millions)

Figure 35. Americas Vegetable Packing Machines Sales Market Share by Country in 2023

Figure 36. Americas Vegetable Packing Machines Revenue Market Share by Country in 2023

Figure 37. Americas Vegetable Packing Machines Sales Market Share by Type (2019-2024)

Figure 38. Americas Vegetable Packing Machines Sales Market Share by Application (2019-2024)

Figure 39. United States Vegetable Packing Machines Revenue Growth 2019-2024 (\$ Millions)

Figure 40. Canada Vegetable Packing Machines Revenue Growth 2019-2024 (\$ Millions)

Figure 41. Mexico Vegetable Packing Machines Revenue Growth 2019-2024 (\$ Millions)

Figure 42. Brazil Vegetable Packing Machines Revenue Growth 2019-2024 (\$ Millions)

Figure 43. APAC Vegetable Packing Machines Sales Market Share by Region in 2023

Figure 44. APAC Vegetable Packing Machines Revenue Market Share by Regions in 2023

Figure 45. APAC Vegetable Packing Machines Sales Market Share by Type (2019-2024)

Figure 46. APAC Vegetable Packing Machines Sales Market Share by Application (2019-2024)

Figure 47. China Vegetable Packing Machines Revenue Growth 2019-2024 (\$ Millions)

Figure 48. Japan Vegetable Packing Machines Revenue Growth 2019-2024 (\$ Millions)

Figure 49. South Korea Vegetable Packing Machines Revenue Growth 2019-2024 (\$ Millions)

Figure 50. Southeast Asia Vegetable Packing Machines Revenue Growth 2019-2024 (\$



#### Millions)

- Figure 51. India Vegetable Packing Machines Revenue Growth 2019-2024 (\$ Millions)
- Figure 52. Australia Vegetable Packing Machines Revenue Growth 2019-2024 (\$ Millions)
- Figure 53. China Taiwan Vegetable Packing Machines Revenue Growth 2019-2024 (\$ Millions)
- Figure 54. Europe Vegetable Packing Machines Sales Market Share by Country in 2023
- Figure 55. Europe Vegetable Packing Machines Revenue Market Share by Country in 2023
- Figure 56. Europe Vegetable Packing Machines Sales Market Share by Type (2019-2024)
- Figure 57. Europe Vegetable Packing Machines Sales Market Share by Application (2019-2024)
- Figure 58. Germany Vegetable Packing Machines Revenue Growth 2019-2024 (\$ Millions)
- Figure 59. France Vegetable Packing Machines Revenue Growth 2019-2024 (\$ Millions)
- Figure 60. UK Vegetable Packing Machines Revenue Growth 2019-2024 (\$ Millions)
- Figure 61. Italy Vegetable Packing Machines Revenue Growth 2019-2024 (\$ Millions)
- Figure 62. Russia Vegetable Packing Machines Revenue Growth 2019-2024 (\$ Millions)
- Figure 63. Middle East & Africa Vegetable Packing Machines Sales Market Share by Country in 2023
- Figure 64. Middle East & Africa Vegetable Packing Machines Revenue Market Share by Country in 2023
- Figure 65. Middle East & Africa Vegetable Packing Machines Sales Market Share by Type (2019-2024)
- Figure 66. Middle East & Africa Vegetable Packing Machines Sales Market Share by Application (2019-2024)
- Figure 67. Egypt Vegetable Packing Machines Revenue Growth 2019-2024 (\$ Millions)
- Figure 68. South Africa Vegetable Packing Machines Revenue Growth 2019-2024 (\$ Millions)
- Figure 69. Israel Vegetable Packing Machines Revenue Growth 2019-2024 (\$ Millions)
- Figure 70. Turkey Vegetable Packing Machines Revenue Growth 2019-2024 (\$ Millions)
- Figure 71. GCC Country Vegetable Packing Machines Revenue Growth 2019-2024 (\$ Millions)
- Figure 72. Manufacturing Cost Structure Analysis of Vegetable Packing Machines in 2023
- Figure 73. Manufacturing Process Analysis of Vegetable Packing Machines
- Figure 74. Industry Chain Structure of Vegetable Packing Machines



Figure 75. Channels of Distribution

Figure 76. Global Vegetable Packing Machines Sales Market Forecast by Region (2025-2030)

Figure 77. Global Vegetable Packing Machines Revenue Market Share Forecast by Region (2025-2030)

Figure 78. Global Vegetable Packing Machines Sales Market Share Forecast by Type (2025-2030)

Figure 79. Global Vegetable Packing Machines Revenue Market Share Forecast by Type (2025-2030)

Figure 80. Global Vegetable Packing Machines Sales Market Share Forecast by Application (2025-2030)

Figure 81. Global Vegetable Packing Machines Revenue Market Share Forecast by Application (2025-2030)



#### I would like to order

Product name: Global Vegetable Packing Machines Market Growth 2024-2030

Product link: https://marketpublishers.com/r/G4107814F7FBEN.html

Price: US\$ 3,660.00 (Single User License / Electronic Delivery)

If you want to order Corporate License or Hard Copy, please, contact our Customer

Service:

info@marketpublishers.com

### **Payment**

First name:

To pay by Credit Card (Visa, MasterCard, American Express, PayPal), please, click button on product page <a href="https://marketpublishers.com/r/G4107814F7FBEN.html">https://marketpublishers.com/r/G4107814F7FBEN.html</a>

To pay by Wire Transfer, please, fill in your contact details in the form below:

Last name:	
Email:	
Company:	
Address:	
City:	
Zip code:	
Country:	
Tel:	
Fax:	
Your message:	
	**All fields are required
	Custumer signature

Please, note that by ordering from marketpublishers.com you are agreeing to our Terms & Conditions at <a href="https://marketpublishers.com/docs/terms.html">https://marketpublishers.com/docs/terms.html</a>

To place an order via fax simply print this form, fill in the information below and fax the completed form to +44 20 7900 3970