

Global Variable Speed Chain Hoist Market Growth 2023-2029

https://marketpublishers.com/r/G81065516FFFEN.html

Date: November 2023

Pages: 155

Price: US\$ 3,660.00 (Single User License)

ID: G81065516FFFEN

Abstracts

The report requires updating with new data and is sent in 48 hours after order is placed.

According to our LPI (LP Information) latest study, the global Variable Speed Chain Hoist market size was valued at US\$ 694.6 million in 2022. With growing demand in downstream market, the Variable Speed Chain Hoist is forecast to a readjusted size of US\$ 1230 million by 2029 with a CAGR of 8.5% during review period.

The research report highlights the growth potential of the global Variable Speed Chain Hoist market. Variable Speed Chain Hoist are expected to show stable growth in the future market. However, product differentiation, reducing costs, and supply chain optimization remain crucial for the widespread adoption of Variable Speed Chain Hoist. Market players need to invest in research and development, forge strategic partnerships, and align their offerings with evolving consumer preferences to capitalize on the immense opportunities presented by the Variable Speed Chain Hoist market.

Chain hoist with variable speed and features soft start, rapid acceleration and soft stop. Variable speed chain hoist is a mechanical device with electricity power-sources for lifting material, typically consisting of a rope or chain around a drum or wheel lift, and a hook for attaching payload. The basic electric hoist has two important characteristics to define it: Lifting medium and power type.

Electric hoists are vital tools in various industries and applications, serving the purpose of lifting, lowering, and moving heavy loads with precision and efficiency. These hoists are commonly used in manufacturing, construction, warehousing, logistics, and several other sectors where the safe and efficient handling of materials is essential. Unlike manual hoists that rely on physical exertion, electric hoists are powered by electricity,



allowing for smooth and controlled lifting operations. This precision is essential in industries that require accurate positioning of heavy loads. Increasing investments in construction equipment are driving an upsurge in the adoption of electric hoists within the industry. As construction projects become more ambitious and complex, the need for advanced lifting solutions has intensified, propelling the demand for electric hoists. Construction companies are increasingly investing in technologically advanced machinery to improve productivity, reduce costs, and enhance safety on construction sites. The increasing focus on worker safety has become a catalyst for the adoption of electric hoists in various industries. As workplace safety standards become more stringent and companies prioritize the well-being of their employees, electric hoists offer a compelling solution that aligns with these goals. As industries prioritize cost-effective solutions and operational flexibility, renting electric hoists has become a strategic choice. This trend is particularly notable in sectors that experience variable workloads, project-based operations, or seasonal demands.

Key Features:

The report on Variable Speed Chain Hoist market reflects various aspects and provide valuable insights into the industry.

Market Size and Growth: The research report provide an overview of the current size and growth of the Variable Speed Chain Hoist market. It may include historical data, market segmentation by Type (e.g., 230V, 400V), and regional breakdowns.

Market Drivers and Challenges: The report can identify and analyse the factors driving the growth of the Variable Speed Chain Hoist market, such as government regulations, environmental concerns, technological advancements, and changing consumer preferences. It can also highlight the challenges faced by the industry, including infrastructure limitations, range anxiety, and high upfront costs.

Competitive Landscape: The research report provides analysis of the competitive landscape within the Variable Speed Chain Hoist market. It includes profiles of key players, their market share, strategies, and product offerings. The report can also highlight emerging players and their potential impact on the market.

Technological Developments: The research report can delve into the latest technological developments in the Variable Speed Chain Hoist industry. This include advancements in Variable Speed Chain Hoist technology, Variable Speed Chain Hoist new entrants, Variable Speed Chain Hoist new investment, and other innovations that



are shaping the future of Variable Speed Chain Hoist.

Downstream Procumbent Preference: The report can shed light on customer procumbent behaviour and adoption trends in the Variable Speed Chain Hoist market. It includes factors influencing customer 'purchasing decisions, preferences for Variable Speed Chain Hoist product.

Government Policies and Incentives: The research report analyse the impact of government policies and incentives on the Variable Speed Chain Hoist market. This may include an assessment of regulatory frameworks, subsidies, tax incentives, and other measures aimed at promoting Variable Speed Chain Hoist market. The report also evaluates the effectiveness of these policies in driving market growth.

Environmental Impact and Sustainability: The research report assess the environmental impact and sustainability aspects of the Variable Speed Chain Hoist market.

Market Forecasts and Future Outlook: Based on the analysis conducted, the research report provide market forecasts and outlook for the Variable Speed Chain Hoist industry. This includes projections of market size, growth rates, regional trends, and predictions on technological advancements and policy developments.

Recommendations and Opportunities: The report conclude with recommendations for industry stakeholders, policymakers, and investors. It highlights potential opportunities for market players to capitalize on emerging trends, overcome challenges, and contribute to the growth and development of the Variable Speed Chain Hoist market.

Market Segmentation:

Variable Speed Chain Hoist market is split by Type and by Application. For the period 2018-2029, the growth among segments provides accurate calculations and forecasts for consumption value by Type, and by Application in terms of volume and value.

Segmentation by type

230V

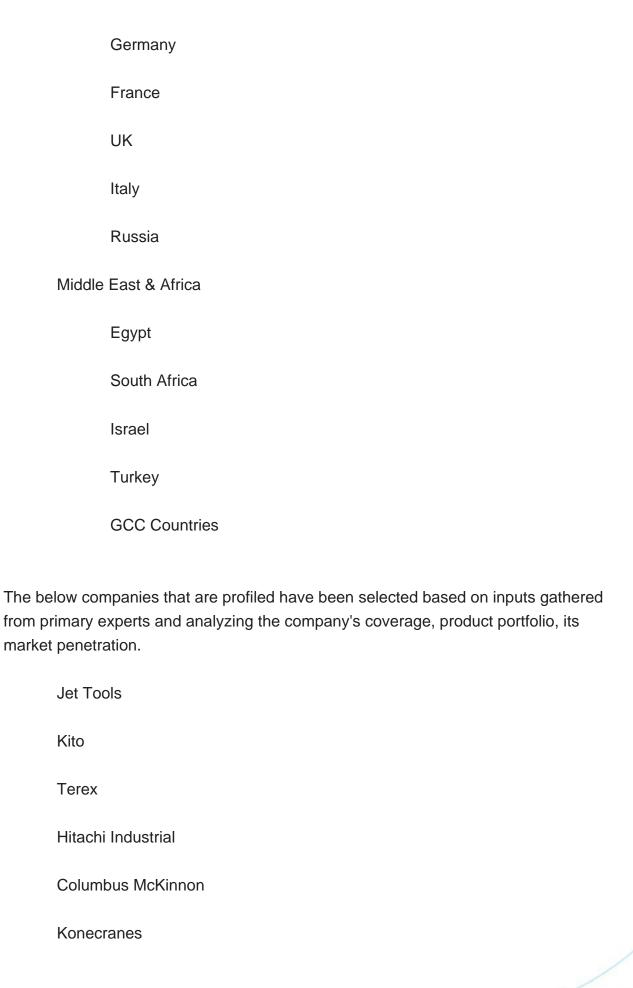
400V



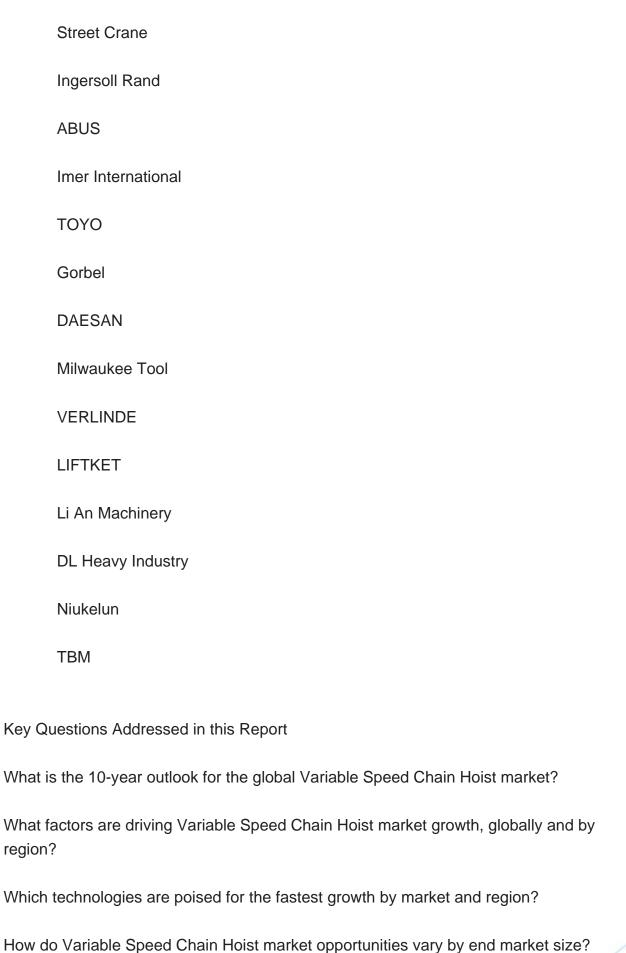
Segmentation by application **Construction Sites** Marinas and Shipyards Mining and Excavating Operation Others This report also splits the market by region: Americas **United States** Canada Mexico Brazil **APAC** China Japan Korea Southeast Asia India Australia

Europe











How does Variable Speed Chain Hoist break out type, application?



Contents

The report requires updating with new data and is sent in 48 hours after order is placed.

According to our LPI (LP Information) latest study, the global Variable Speed Chain Hoist market size was valued at US\$ 694.6 million in 2022. With growing demand in downstream market, the Variable Speed Chain Hoist is forecast to a readjusted size of US\$ 1230 million by 2029 with a CAGR of 8.5% during review period.

The research report highlights the growth potential of the global Variable Speed Chain Hoist market. Variable Speed Chain Hoist are expected to show stable growth in the future market. However, product differentiation, reducing costs, and supply chain optimization remain crucial for the widespread adoption of Variable Speed Chain Hoist. Market players need to invest in research and development, forge strategic partnerships, and align their offerings with evolving consumer preferences to capitalize on the immense opportunities presented by the Variable Speed Chain Hoist market.

Chain hoist with variable speed and features soft start, rapid acceleration and soft stop. Variable speed chain hoist is a mechanical device with electricity power-sources for lifting material, typically consisting of a rope or chain around a drum or wheel lift, and a hook for attaching payload. The basic electric hoist has two important characteristics to define it: Lifting medium and power type.

Electric hoists are vital tools in various industries and applications, serving the purpose of lifting, lowering, and moving heavy loads with precision and efficiency. These hoists are commonly used in manufacturing, construction, warehousing, logistics, and several other sectors where the safe and efficient handling of materials is essential. Unlike manual hoists that rely on physical exertion, electric hoists are powered by electricity, allowing for smooth and controlled lifting operations. This precision is essential in industries that require accurate positioning of heavy loads. Increasing investments in construction equipment are driving an upsurge in the adoption of electric hoists within the industry. As construction projects become more ambitious and complex, the need for advanced lifting solutions has intensified, propelling the demand for electric hoists. Construction companies are increasingly investing in technologically advanced machinery to improve productivity, reduce costs, and enhance safety on construction sites. The increasing focus on worker safety has become a catalyst for the adoption of electric hoists in various industries. As workplace safety standards become more stringent and companies prioritize the well-being of their employees, electric hoists offer



a compelling solution that aligns with these goals. As industries prioritize cost-effective solutions and operational flexibility, renting electric hoists has become a strategic choice. This trend is particularly notable in sectors that experience variable workloads, project-based operations, or seasonal demands.

Key Features:

The report on Variable Speed Chain Hoist market reflects various aspects and provide valuable insights into the industry.

Market Size and Growth: The research report provide an overview of the current size and growth of the Variable Speed Chain Hoist market. It may include historical data, market segmentation by Type (e.g., 230V, 400V), and regional breakdowns.

Market Drivers and Challenges: The report can identify and analyse the factors driving the growth of the Variable Speed Chain Hoist market, such as government regulations, environmental concerns, technological advancements, and changing consumer preferences. It can also highlight the challenges faced by the industry, including infrastructure limitations, range anxiety, and high upfront costs.

Competitive Landscape: The research report provides analysis of the competitive landscape within the Variable Speed Chain Hoist market. It includes profiles of key players, their market share, strategies, and product offerings. The report can also highlight emerging players and their potential impact on the market.

Technological Developments: The research report can delve into the latest technological developments in the Variable Speed Chain Hoist industry. This include advancements in Variable Speed Chain Hoist technology, Variable Speed Chain Hoist new entrants, Variable Speed Chain Hoist new investment, and other innovations that are shaping the future of Variable Speed Chain Hoist.

Downstream Procumbent Preference: The report can shed light on customer procumbent behaviour and adoption trends in the Variable Speed Chain Hoist market. It includes factors influencing customer 'purchasing decisions, preferences for Variable Speed Chain Hoist product.

Government Policies and Incentives: The research report analyse the impact of government policies and incentives on the Variable Speed Chain Hoist market. This may include an assessment of regulatory frameworks, subsidies, tax incentives, and



other measures aimed at promoting Variable Speed Chain Hoist market. The report also evaluates the effectiveness of these policies in driving market growth.

Environmental Impact and Sustainability: The research report assess the environmental impact and sustainability aspects of the Variable Speed Chain Hoist market.

Market Forecasts and Future Outlook: Based on the analysis conducted, the research report provide market forecasts and outlook for the Variable Speed Chain Hoist industry. This includes projections of market size, growth rates, regional trends, and predictions on technological advancements and policy developments.

Recommendations and Opportunities: The report conclude with recommendations for industry stakeholders, policymakers, and investors. It highlights potential opportunities for market players to capitalize on emerging trends, overcome challenges, and contribute to the growth and development of the Variable Speed Chain Hoist market.

Market Segmentation:

Variable Speed Chain Hoist market is split by Type and by Application. For the period 2018-2029, the growth among segments provides accurate calculations and forecasts for consumption value by Type, and by Application in terms of volume and value.

Segmentation by type

230V

400V

Segmentation by application

Construction Sites

Marinas and Shipyards

Mining and Excavating Operation

Others

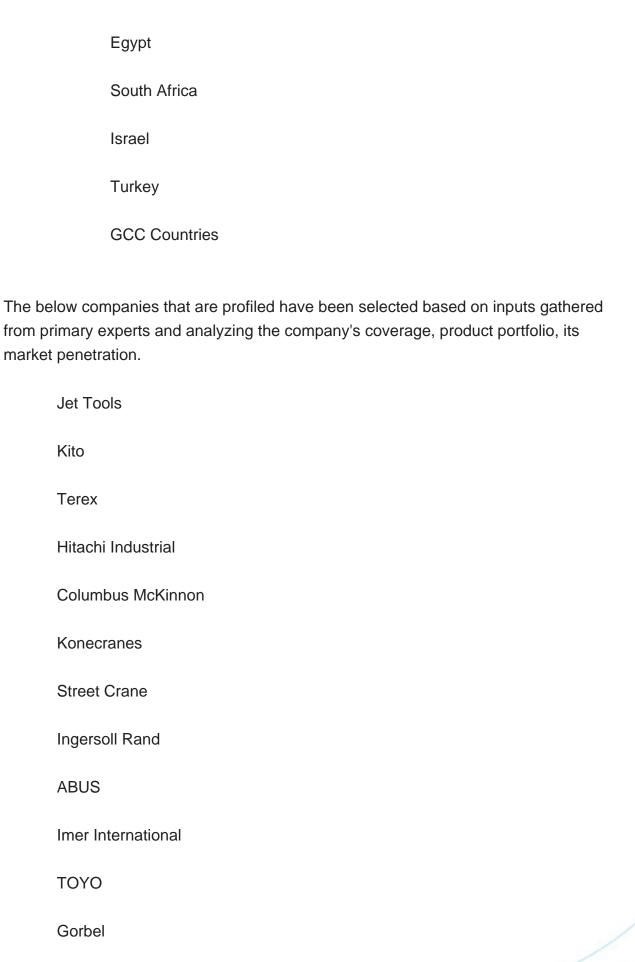


This report also splits the market by region:

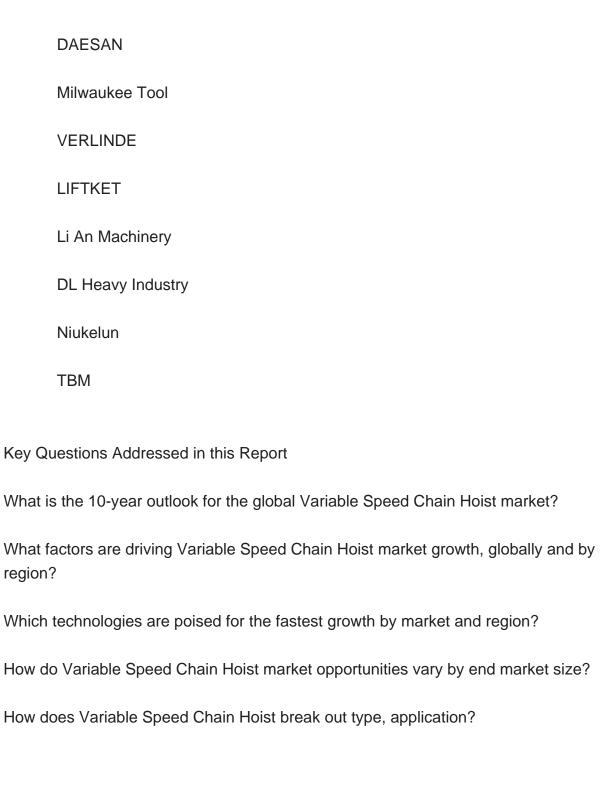
Americ	cas
	United States
	Canada
	Mexico
	Brazil
APAC	
	China
	Japan
	Korea
	Southeast Asia
	India
	Australia
Europe	9
	Germany
	France
	UK
	Italy
	Russia

Middle East & Africa











List Of Tables

LIST OF TABLES

- Table 1. Variable Speed Chain Hoist Annual Sales CAGR by Geographic Region (2018, 2022 & 2029) & (\$ millions)
- Table 2. Variable Speed Chain Hoist Annual Sales CAGR by Country/Region (2018, 2022 & 2029) & (\$ millions)
- Table 3. Major Players of 230V
- Table 4. Major Players of 400V
- Table 5. Global Variable Speed Chain Hoist Sales by Type (2018-2023) & (K Units)
- Table 6. Global Variable Speed Chain Hoist Sales Market Share by Type (2018-2023)
- Table 7. Global Variable Speed Chain Hoist Revenue by Type (2018-2023) & (\$ million)
- Table 8. Global Variable Speed Chain Hoist Revenue Market Share by Type (2018-2023)
- Table 9. Global Variable Speed Chain Hoist Sale Price by Type (2018-2023) & (US\$/Unit)
- Table 10. Global Variable Speed Chain Hoist Sales by Application (2018-2023) & (K Units)
- Table 11. Global Variable Speed Chain Hoist Sales Market Share by Application (2018-2023)
- Table 12. Global Variable Speed Chain Hoist Revenue by Application (2018-2023)
- Table 13. Global Variable Speed Chain Hoist Revenue Market Share by Application (2018-2023)
- Table 14. Global Variable Speed Chain Hoist Sale Price by Application (2018-2023) & (US\$/Unit)
- Table 15. Global Variable Speed Chain Hoist Sales by Company (2018-2023) & (K Units)
- Table 16. Global Variable Speed Chain Hoist Sales Market Share by Company (2018-2023)
- Table 17. Global Variable Speed Chain Hoist Revenue by Company (2018-2023) (\$ Millions)
- Table 18. Global Variable Speed Chain Hoist Revenue Market Share by Company (2018-2023)
- Table 19. Global Variable Speed Chain Hoist Sale Price by Company (2018-2023) & (US\$/Unit)
- Table 20. Key Manufacturers Variable Speed Chain Hoist Producing Area Distribution and Sales Area
- Table 21. Players Variable Speed Chain Hoist Products Offered



- Table 22. Variable Speed Chain Hoist Concentration Ratio (CR3, CR5 and CR10) & (2018-2023)
- Table 23. New Products and Potential Entrants
- Table 24. Mergers & Acquisitions, Expansion
- Table 25. Global Variable Speed Chain Hoist Sales by Geographic Region (2018-2023) & (K Units)
- Table 26. Global Variable Speed Chain Hoist Sales Market Share Geographic Region (2018-2023)
- Table 27. Global Variable Speed Chain Hoist Revenue by Geographic Region (2018-2023) & (\$ millions)
- Table 28. Global Variable Speed Chain Hoist Revenue Market Share by Geographic Region (2018-2023)
- Table 29. Global Variable Speed Chain Hoist Sales by Country/Region (2018-2023) & (K Units)
- Table 30. Global Variable Speed Chain Hoist Sales Market Share by Country/Region (2018-2023)
- Table 31. Global Variable Speed Chain Hoist Revenue by Country/Region (2018-2023) & (\$ millions)
- Table 32. Global Variable Speed Chain Hoist Revenue Market Share by Country/Region (2018-2023)
- Table 33. Americas Variable Speed Chain Hoist Sales by Country (2018-2023) & (K Units)
- Table 34. Americas Variable Speed Chain Hoist Sales Market Share by Country (2018-2023)
- Table 35. Americas Variable Speed Chain Hoist Revenue by Country (2018-2023) & (\$ Millions)
- Table 36. Americas Variable Speed Chain Hoist Revenue Market Share by Country (2018-2023)
- Table 37. Americas Variable Speed Chain Hoist Sales by Type (2018-2023) & (K Units)
- Table 38. Americas Variable Speed Chain Hoist Sales by Application (2018-2023) & (K Units)
- Table 39. APAC Variable Speed Chain Hoist Sales by Region (2018-2023) & (K Units)
- Table 40. APAC Variable Speed Chain Hoist Sales Market Share by Region (2018-2023)
- Table 41. APAC Variable Speed Chain Hoist Revenue by Region (2018-2023) & (\$ Millions)
- Table 42. APAC Variable Speed Chain Hoist Revenue Market Share by Region (2018-2023)
- Table 43. APAC Variable Speed Chain Hoist Sales by Type (2018-2023) & (K Units)



- Table 44. APAC Variable Speed Chain Hoist Sales by Application (2018-2023) & (K Units)
- Table 45. Europe Variable Speed Chain Hoist Sales by Country (2018-2023) & (K Units)
- Table 46. Europe Variable Speed Chain Hoist Sales Market Share by Country (2018-2023)
- Table 47. Europe Variable Speed Chain Hoist Revenue by Country (2018-2023) & (\$ Millions)
- Table 48. Europe Variable Speed Chain Hoist Revenue Market Share by Country (2018-2023)
- Table 49. Europe Variable Speed Chain Hoist Sales by Type (2018-2023) & (K Units)
- Table 50. Europe Variable Speed Chain Hoist Sales by Application (2018-2023) & (K Units)
- Table 51. Middle East & Africa Variable Speed Chain Hoist Sales by Country (2018-2023) & (K Units)
- Table 52. Middle East & Africa Variable Speed Chain Hoist Sales Market Share by Country (2018-2023)
- Table 53. Middle East & Africa Variable Speed Chain Hoist Revenue by Country (2018-2023) & (\$ Millions)
- Table 54. Middle East & Africa Variable Speed Chain Hoist Revenue Market Share by Country (2018-2023)
- Table 55. Middle East & Africa Variable Speed Chain Hoist Sales by Type (2018-2023) & (K Units)
- Table 56. Middle East & Africa Variable Speed Chain Hoist Sales by Application (2018-2023) & (K Units)
- Table 57. Key Market Drivers & Growth Opportunities of Variable Speed Chain Hoist
- Table 58. Key Market Challenges & Risks of Variable Speed Chain Hoist
- Table 59. Key Industry Trends of Variable Speed Chain Hoist
- Table 60. Variable Speed Chain Hoist Raw Material
- Table 61. Key Suppliers of Raw Materials
- Table 62. Variable Speed Chain Hoist Distributors List
- Table 63. Variable Speed Chain Hoist Customer List
- Table 64. Global Variable Speed Chain Hoist Sales Forecast by Region (2024-2029) & (K Units)
- Table 65. Global Variable Speed Chain Hoist Revenue Forecast by Region (2024-2029) & (\$ millions)
- Table 66. Americas Variable Speed Chain Hoist Sales Forecast by Country (2024-2029) & (K Units)
- Table 67. Americas Variable Speed Chain Hoist Revenue Forecast by Country (2024-2029) & (\$ millions)



Table 68. APAC Variable Speed Chain Hoist Sales Forecast by Region (2024-2029) & (K Units)

Table 69. APAC Variable Speed Chain Hoist Revenue Forecast by Region (2024-2029) & (\$ millions)

Table 70. Europe Variable Speed Chain Hoist Sales Forecast by Country (2024-2029) & (K Units)

Table 71. Europe Variable Speed Chain Hoist Revenue Forecast by Country (2024-2029) & (\$ millions)

Table 72. Middle East & Africa Variable Speed Chain Hoist Sales Forecast by Country (2024-2029) & (K Units)

Table 73. Middle East & Africa Variable Speed Chain Hoist Revenue Forecast by Country (2024-2029) & (\$ millions)

Table 74. Global Variable Speed Chain Hoist Sales Forecast by Type (2024-2029) & (K Units)

Table 75. Global Variable Speed Chain Hoist Revenue Forecast by Type (2024-2029) & (\$ Millions)

Table 76. Global Variable Speed Chain Hoist Sales Forecast by Application (2024-2029) & (K Units)

Table 77. Global Variable Speed Chain Hoist Revenue Forecast by Application (2024-2029) & (\$ Millions)

Table 78. Jet Tools Basic Information, Variable Speed Chain Hoist Manufacturing Base, Sales Area and Its Competitors

Table 79. Jet Tools Variable Speed Chain Hoist Product Portfolios and Specifications

Table 80. Jet Tools Variable Speed Chain Hoist Sales (K Units), Revenue (\$ Million),

Price (US\$/Unit) and Gross Margin (2018-2023)

Table 81. Jet Tools Main Business

Table 82. Jet Tools Latest Developments

Table 83. Kito Basic Information, Variable Speed Chain Hoist Manufacturing Base,

Sales Area and Its Competitors

Table 84. Kito Variable Speed Chain Hoist Product Portfolios and Specifications

Table 85. Kito Variable Speed Chain Hoist Sales (K Units), Revenue (\$ Million), Price (US\$/Unit) and Gross Margin (2018-2023)

Table 86. Kito Main Business

Table 87. Kito Latest Developments

Table 88. Terex Basic Information, Variable Speed Chain Hoist Manufacturing Base, Sales Area and Its Competitors

Table 89. Terex Variable Speed Chain Hoist Product Portfolios and Specifications

Table 90. Terex Variable Speed Chain Hoist Sales (K Units), Revenue (\$ Million), Price (US\$/Unit) and Gross Margin (2018-2023)



Table 91. Terex Main Business

Table 92. Terex Latest Developments

Table 93. Hitachi Industrial Basic Information, Variable Speed Chain Hoist

Manufacturing Base, Sales Area and Its Competitors

Table 94. Hitachi Industrial Variable Speed Chain Hoist Product Portfolios and Specifications

Table 95. Hitachi Industrial Variable Speed Chain Hoist Sales (K Units), Revenue (\$

Million), Price (US\$/Unit) and Gross Margin (2018-2023)

Table 96. Hitachi Industrial Main Business

Table 97. Hitachi Industrial Latest Developments

Table 98. Columbus McKinnon Basic Information, Variable Speed Chain Hoist

Manufacturing Base, Sales Area and Its Competitors

Table 99. Columbus McKinnon Variable Speed Chain Hoist Product Portfolios and Specifications

Table 100. Columbus McKinnon Variable Speed Chain Hoist Sales (K Units), Revenue

(\$ Million), Price (US\$/Unit) and Gross Margin (2018-2023)

Table 101. Columbus McKinnon Main Business

Table 102. Columbus McKinnon Latest Developments

Table 103. Konecranes Basic Information, Variable Speed Chain Hoist Manufacturing

Base, Sales Area and Its Competitors

Table 104. Konecranes Variable Speed Chain Hoist Product Portfolios and Specifications

Table 105. Konecranes Variable Speed Chain Hoist Sales (K Units), Revenue (\$

Million), Price (US\$/Unit) and Gross Margin (2018-2023)

Table 106. Konecranes Main Business

Table 107. Konecranes Latest Developments

Table 108. Street Crane Basic Information, Variable Speed Chain Hoist Manufacturing

Base, Sales Area and Its Competitors

Table 109. Street Crane Variable Speed Chain Hoist Product Portfolios and Specifications

Table 110. Street Crane Variable Speed Chain Hoist Sales (K Units), Revenue (\$

Million), Price (US\$/Unit) and Gross Margin (2018-2023)

Table 111. Street Crane Main Business

Table 112. Street Crane Latest Developments

Table 113. Ingersoll Rand Basic Information, Variable Speed Chain Hoist Manufacturing

Base, Sales Area and Its Competitors

Table 114. Ingersoll Rand Variable Speed Chain Hoist Product Portfolios and Specifications

Table 115. Ingersoll Rand Variable Speed Chain Hoist Sales (K Units), Revenue (\$



Million), Price (US\$/Unit) and Gross Margin (2018-2023)

Table 116. Ingersoll Rand Main Business

Table 117. Ingersoll Rand Latest Developments

Table 118. ABUS Basic Information, Variable Speed Chain Hoist Manufacturing Base,

Sales Area and Its Competitors

Table 119. ABUS Variable Speed Chain Hoist Product Portfolios and Specifications

Table 120. ABUS Variable Speed Chain Hoist Sales (K Units), Revenue (\$ Million),

Price (US\$/Unit) and Gross Margin (2018-2023)

Table 121. ABUS Main Business

Table 122. ABUS Latest Developments

Table 123. Imer International Basic Information, Variable Speed Chain Hoist

Manufacturing Base, Sales Area and Its Competitors

Table 124. Imer International Variable Speed Chain Hoist Product Portfolios and Specifications

Table 125. Imer International Variable Speed Chain Hoist Sales (K Units), Revenue (\$

Million), Price (US\$/Unit) and Gross Margin (2018-2023)

Table 126. Imer International Main Business

Table 127. Imer International Latest Developments

Table 128. TOYO Basic Information, Variable Speed Chain Hoist Manufacturing Base,

Sales Area and Its Competitors

Table 129. TOYO Variable Speed Chain Hoist Product Portfolios and Specifications

Table 130. TOYO Variable Speed Chain Hoist Sales (K Units), Revenue (\$ Million),

Price (US\$/Unit) and Gross Margin (2018-2023)

Table 131. TOYO Main Business

Table 132. TOYO Latest Developments

Table 133. Gorbel Basic Information, Variable Speed Chain Hoist Manufacturing Base,

Sales Area and Its Competitors

Table 134. Gorbel Variable Speed Chain Hoist Product Portfolios and Specifications

Table 135. Gorbel Variable Speed Chain Hoist Sales (K Units), Revenue (\$ Million),

Price (US\$/Unit) and Gross Margin (2018-2023)

Table 136. Gorbel Main Business

Table 137. Gorbel Latest Developments

Table 138. DAESAN Basic Information, Variable Speed Chain Hoist Manufacturing

Base, Sales Area and Its Competitors

Table 139. DAESAN Variable Speed Chain Hoist Product Portfolios and Specifications

Table 140. DAESAN Variable Speed Chain Hoist Sales (K Units), Revenue (\$ Million),

Price (US\$/Unit) and Gross Margin (2018-2023)

Table 141. DAESAN Main Business

Table 142. DAESAN Latest Developments



Table 143. Milwaukee Tool Basic Information, Variable Speed Chain Hoist

Manufacturing Base, Sales Area and Its Competitors

Table 144. Milwaukee Tool Variable Speed Chain Hoist Product Portfolios and **Specifications**

Table 145. Milwaukee Tool Variable Speed Chain Hoist Sales (K Units), Revenue (\$

Million), Price (US\$/Unit) and Gross Margin (2018-2023)

Table 146. Milwaukee Tool Main Business

Table 147. Milwaukee Tool Latest Developments

Table 148. VERLINDE Basic Information, Variable Speed Chain Hoist Manufacturing

Base, Sales Area and Its Competitors

Table 149. VERLINDE Variable Speed Chain Hoist Product Portfolios and

Specifications

Table 150. VERLINDE Variable Speed Chain Hoist Sales (K Units), Revenue (\$ Million),

Price (US\$/Unit) and Gross Margin (2018-2023)

Table 151. VERLINDE Main Business

Table 152. VERLINDE Latest Developments

Table 153. LIFTKET Basic Information, Variable Speed Chain Hoist Manufacturing

Base, Sales Area and Its Competitors

Table 154. LIFTKET Variable Speed Chain Hoist Product Portfolios and Specifications

Table 155. LIFTKET Variable Speed Chain Hoist Sales (K Units), Revenue (\$ Million),

Price (US\$/Unit) and Gross Margin (2018-2023)

Table 156. LIFTKET Main Business

Table 157. LIFTKET Latest Developments

Table 158. Li An Machinery Basic Information, Variable Speed Chain Hoist

Manufacturing Base, Sales Area and Its Competitors

Table 159. Li An Machinery Variable Speed Chain Hoist Product Portfolios and

Specifications

Table 160. Li An Machinery Variable Speed Chain Hoist Sales (K Units), Revenue (\$

Million), Price (US\$/Unit) and Gross Margin (2018-2023)

Table 161. Li An Machinery Main Business

Table 162. Li An Machinery Latest Developments

Table 163. DL Heavy Industry Basic Information, Variable Speed Chain Hoist

Manufacturing Base, Sales Area and Its Competitors

Table 164. DL Heavy Industry Variable Speed Chain Hoist Product Portfolios and

Specifications

Table 165. DL Heavy Industry Variable Speed Chain Hoist Sales (K Units), Revenue (\$

Million), Price (US\$/Unit) and Gross Margin (2018-2023)

Table 166. DL Heavy Industry Main Business

Table 167. DL Heavy Industry Latest Developments



Table 168. Niukelun Basic Information, Variable Speed Chain Hoist Manufacturing

Base, Sales Area and Its Competitors

Table 169. Niukelun Variable Speed Chain Hoist Product Portfolios and Specifications

Table 170. Niukelun Variable Speed Chain Hoist Sales (K Units), Revenue (\$ Million),

Price (US\$/Unit) and Gross Margin (2018-2023)

Table 171. Niukelun Main Business

Table 172. Niukelun Latest Developments

Table 173. TBM Basic Information, Variable Speed Chain Hoist Manufacturing Base,

Sales Area and Its Competitors

Table 174. TBM Variable Speed Chain Hoist Product Portfolios and Specifications

Table 175. TBM Variable Speed Chain Hoist Sales (K Units), Revenue (\$ Million), Price

(US\$/Unit) and Gross Margin (2018-2023)

Table 176. TBM Main Business

Table 177. TBM Latest Developments



List Of Figures

LIST OF FIGURES

- Figure 1. Picture of Variable Speed Chain Hoist
- Figure 2. Variable Speed Chain Hoist Report Years Considered
- Figure 3. Research Objectives
- Figure 4. Research Methodology
- Figure 5. Research Process and Data Source
- Figure 6. Global Variable Speed Chain Hoist Sales Growth Rate 2018-2029 (K Units)
- Figure 7. Global Variable Speed Chain Hoist Revenue Growth Rate 2018-2029 (\$ Millions)
- Figure 8. Variable Speed Chain Hoist Sales by Region (2018, 2022 & 2029) & (\$ Millions)
- Figure 9. Product Picture of 230V
- Figure 10. Product Picture of 400V
- Figure 11. Global Variable Speed Chain Hoist Sales Market Share by Type in 2022
- Figure 12. Global Variable Speed Chain Hoist Revenue Market Share by Type (2018-2023)
- Figure 13. Variable Speed Chain Hoist Consumed in Construction Sites
- Figure 14. Global Variable Speed Chain Hoist Market: Construction Sites (2018-2023) & (K Units)
- Figure 15. Variable Speed Chain Hoist Consumed in Marinas and Shipyards
- Figure 16. Global Variable Speed Chain Hoist Market: Marinas and Shipyards (2018-2023) & (K Units)
- Figure 17. Variable Speed Chain Hoist Consumed in Mining and Excavating Operation
- Figure 18. Global Variable Speed Chain Hoist Market: Mining and Excavating Operation (2018-2023) & (K Units)
- Figure 19. Variable Speed Chain Hoist Consumed in Others
- Figure 20. Global Variable Speed Chain Hoist Market: Others (2018-2023) & (K Units)
- Figure 21. Global Variable Speed Chain Hoist Sales Market Share by Application (2022)
- Figure 22. Global Variable Speed Chain Hoist Revenue Market Share by Application in 2022
- Figure 23. Variable Speed Chain Hoist Sales Market by Company in 2022 (K Units)
- Figure 24. Global Variable Speed Chain Hoist Sales Market Share by Company in 2022
- Figure 25. Variable Speed Chain Hoist Revenue Market by Company in 2022 (\$ Million)
- Figure 26. Global Variable Speed Chain Hoist Revenue Market Share by Company in 2022
- Figure 27. Global Variable Speed Chain Hoist Sales Market Share by Geographic



Region (2018-2023)

Figure 28. Global Variable Speed Chain Hoist Revenue Market Share by Geographic Region in 2022

Figure 29. Americas Variable Speed Chain Hoist Sales 2018-2023 (K Units)

Figure 30. Americas Variable Speed Chain Hoist Revenue 2018-2023 (\$ Millions)

Figure 31. APAC Variable Speed Chain Hoist Sales 2018-2023 (K Units)

Figure 32. APAC Variable Speed Chain Hoist Revenue 2018-2023 (\$ Millions)

Figure 33. Europe Variable Speed Chain Hoist Sales 2018-2023 (K Units)

Figure 34. Europe Variable Speed Chain Hoist Revenue 2018-2023 (\$ Millions)

Figure 35. Middle East & Africa Variable Speed Chain Hoist Sales 2018-2023 (K Units)

Figure 36. Middle East & Africa Variable Speed Chain Hoist Revenue 2018-2023 (\$ Millions)

Figure 37. Americas Variable Speed Chain Hoist Sales Market Share by Country in 2022

Figure 38. Americas Variable Speed Chain Hoist Revenue Market Share by Country in 2022

Figure 39. Americas Variable Speed Chain Hoist Sales Market Share by Type (2018-2023)

Figure 40. Americas Variable Speed Chain Hoist Sales Market Share by Application (2018-2023)

Figure 41. United States Variable Speed Chain Hoist Revenue Growth 2018-2023 (\$ Millions)

Figure 42. Canada Variable Speed Chain Hoist Revenue Growth 2018-2023 (\$ Millions)

Figure 43. Mexico Variable Speed Chain Hoist Revenue Growth 2018-2023 (\$ Millions)

Figure 44. Brazil Variable Speed Chain Hoist Revenue Growth 2018-2023 (\$ Millions)

Figure 45. APAC Variable Speed Chain Hoist Sales Market Share by Region in 2022

Figure 46. APAC Variable Speed Chain Hoist Revenue Market Share by Regions in 2022

Figure 47. APAC Variable Speed Chain Hoist Sales Market Share by Type (2018-2023)

Figure 48. APAC Variable Speed Chain Hoist Sales Market Share by Application (2018-2023)

Figure 49. China Variable Speed Chain Hoist Revenue Growth 2018-2023 (\$ Millions)

Figure 50. Japan Variable Speed Chain Hoist Revenue Growth 2018-2023 (\$ Millions)

Figure 51. South Korea Variable Speed Chain Hoist Revenue Growth 2018-2023 (\$ Millions)

Figure 52. Southeast Asia Variable Speed Chain Hoist Revenue Growth 2018-2023 (\$ Millions)

Figure 53. India Variable Speed Chain Hoist Revenue Growth 2018-2023 (\$ Millions)

Figure 54. Australia Variable Speed Chain Hoist Revenue Growth 2018-2023 (\$



Millions)

- Figure 55. China Taiwan Variable Speed Chain Hoist Revenue Growth 2018-2023 (\$ Millions)
- Figure 56. Europe Variable Speed Chain Hoist Sales Market Share by Country in 2022
- Figure 57. Europe Variable Speed Chain Hoist Revenue Market Share by Country in 2022
- Figure 58. Europe Variable Speed Chain Hoist Sales Market Share by Type (2018-2023)
- Figure 59. Europe Variable Speed Chain Hoist Sales Market Share by Application (2018-2023)
- Figure 60. Germany Variable Speed Chain Hoist Revenue Growth 2018-2023 (\$ Millions)
- Figure 61. France Variable Speed Chain Hoist Revenue Growth 2018-2023 (\$ Millions)
- Figure 62. UK Variable Speed Chain Hoist Revenue Growth 2018-2023 (\$ Millions)
- Figure 63. Italy Variable Speed Chain Hoist Revenue Growth 2018-2023 (\$ Millions)
- Figure 64. Russia Variable Speed Chain Hoist Revenue Growth 2018-2023 (\$ Millions)
- Figure 65. Middle East & Africa Variable Speed Chain Hoist Sales Market Share by Country in 2022
- Figure 66. Middle East & Africa Variable Speed Chain Hoist Revenue Market Share by Country in 2022
- Figure 67. Middle East & Africa Variable Speed Chain Hoist Sales Market Share by Type (2018-2023)
- Figure 68. Middle East & Africa Variable Speed Chain Hoist Sales Market Share by Application (2018-2023)
- Figure 69. Egypt Variable Speed Chain Hoist Revenue Growth 2018-2023 (\$ Millions)
- Figure 70. South Africa Variable Speed Chain Hoist Revenue Growth 2018-2023 (\$ Millions)
- Figure 71. Israel Variable Speed Chain Hoist Revenue Growth 2018-2023 (\$ Millions)
- Figure 72. Turkey Variable Speed Chain Hoist Revenue Growth 2018-2023 (\$ Millions)
- Figure 73. GCC Country Variable Speed Chain Hoist Revenue Growth 2018-2023 (\$ Millions)
- Figure 74. Manufacturing Cost Structure Analysis of Variable Speed Chain Hoist in 2022
- Figure 75. Manufacturing Process Analysis of Variable Speed Chain Hoist
- Figure 76. Industry Chain Structure of Variable Speed Chain Hoist
- Figure 77. Channels of Distribution
- Figure 78. Global Variable Speed Chain Hoist Sales Market Forecast by Region (2024-2029)
- Figure 79. Global Variable Speed Chain Hoist Revenue Market Share Forecast by



Region (2024-2029)

Figure 80. Global Variable Speed Chain Hoist Sales Market Share Forecast by Type (2024-2029)

Figure 81. Global Variable Speed Chain Hoist Revenue Market Share Forecast by Type (2024-2029)

Figure 82. Global Variable Speed Chain Hoist Sales Market Share Forecast by Application (2024-2029)

Figure 83. Global Variable Speed Chain Hoist Revenue Market Share Forecast by Application (2024-2029)



I would like to order

Product name: Global Variable Speed Chain Hoist Market Growth 2023-2029

Product link: https://marketpublishers.com/r/G81065516FFFEN.html

Price: US\$ 3,660.00 (Single User License / Electronic Delivery)

If you want to order Corporate License or Hard Copy, please, contact our Customer

Service:

info@marketpublishers.com

Payment

To pay by Credit Card (Visa, MasterCard, American Express, PayPal), please, click button on product page https://marketpublishers.com/r/G81065516FFFEN.html

To pay by Wire Transfer, please, fill in your contact details in the form below:

First name:		
Last name:		
Email:		
Company:		
Address:		
City:		
Zip code:		
Country:		
Tel:		
Fax:		
Your message:		
	**All fields are required	
	Custumer signature	

Please, note that by ordering from marketpublishers.com you are agreeing to our Terms & Conditions at https://marketpublishers.com/docs/terms.html

To place an order via fax simply print this form, fill in the information below and fax the completed form to +44 20 7900 3970