

# Global UV Germicidal Lamp Market Growth 2024-2030

https://marketpublishers.com/r/G52954DAE0DDEN.html

Date: January 2024

Pages: 95

Price: US\$ 3,660.00 (Single User License)

ID: G52954DAE0DDEN

# **Abstracts**

The report requires updating with new data and is sent in 48 hours after order is placed.

According to our LPI (LP Information) latest study, the global UV Germicidal Lamp market size was valued at US\$ million in 2023. With growing demand in downstream market, the UV Germicidal Lamp is forecast to a readjusted size of US\$ million by 2030 with a CAGR of % during review period.

The research report highlights the growth potential of the global UV Germicidal Lamp market. UV Germicidal Lamp are expected to show stable growth in the future market. However, product differentiation, reducing costs, and supply chain optimization remain crucial for the widespread adoption of UV Germicidal Lamp. Market players need to invest in research and development, forge strategic partnerships, and align their offerings with evolving consumer preferences to capitalize on the immense opportunities presented by the UV Germicidal Lamp market.

A germicidal lamp is a special type of lamp which produces ultraviolet (UVC) light. This short-wave ultraviolet light disrupts DNA base pairing causing formation of pyrimidine dimers and leads to the inactivation of bacteria, viruses, and protozoa. It can also be used to produce ozone for water disinfection.

#### Key Features:

The report on UV Germicidal Lamp market reflects various aspects and provide valuable insights into the industry.

Market Size and Growth: The research report provide an overview of the current size and growth of the UV Germicidal Lamp market. It may include historical data, market segmentation by Type (e.g., Straight Tube, H-shape Tube), and regional breakdowns.



Market Drivers and Challenges: The report can identify and analyse the factors driving the growth of the UV Germicidal Lamp market, such as government regulations, environmental concerns, technological advancements, and changing consumer preferences. It can also highlight the challenges faced by the industry, including infrastructure limitations, range anxiety, and high upfront costs.

Competitive Landscape: The research report provides analysis of the competitive landscape within the UV Germicidal Lamp market. It includes profiles of key players, their market share, strategies, and product offerings. The report can also highlight emerging players and their potential impact on the market.

Technological Developments: The research report can delve into the latest technological developments in the UV Germicidal Lamp industry. This include advancements in UV Germicidal Lamp technology, UV Germicidal Lamp new entrants, UV Germicidal Lamp new investment, and other innovations that are shaping the future of UV Germicidal Lamp.

Downstream Procumbent Preference: The report can shed light on customer procumbent behaviour and adoption trends in the UV Germicidal Lamp market. It includes factors influencing customer ' purchasing decisions, preferences for UV Germicidal Lamp product.

Government Policies and Incentives: The research report analyse the impact of government policies and incentives on the UV Germicidal Lamp market. This may include an assessment of regulatory frameworks, subsidies, tax incentives, and other measures aimed at promoting UV Germicidal Lamp market. The report also evaluates the effectiveness of these policies in driving market growth.

Environmental Impact and Sustainability: The research report assess the environmental impact and sustainability aspects of the UV Germicidal Lamp market.

Market Forecasts and Future Outlook: Based on the analysis conducted, the research report provide market forecasts and outlook for the UV Germicidal Lamp industry. This includes projections of market size, growth rates, regional trends, and predictions on technological advancements and policy developments.

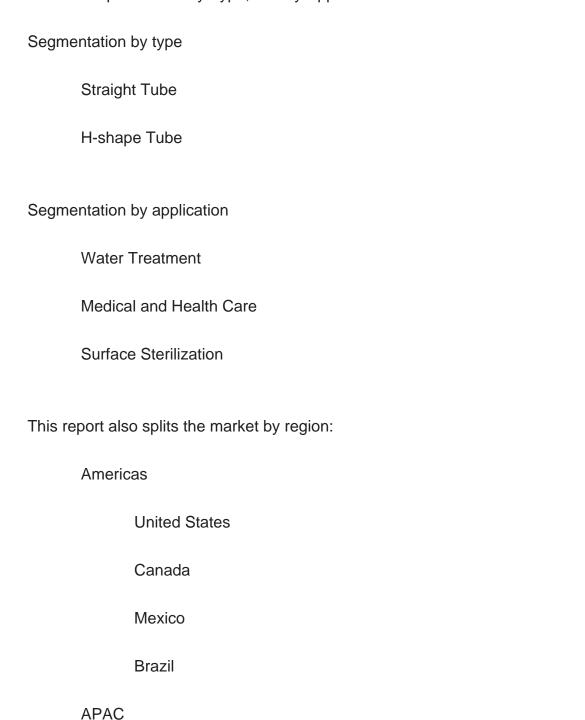
Recommendations and Opportunities: The report conclude with recommendations for industry stakeholders, policymakers, and investors. It highlights potential opportunities



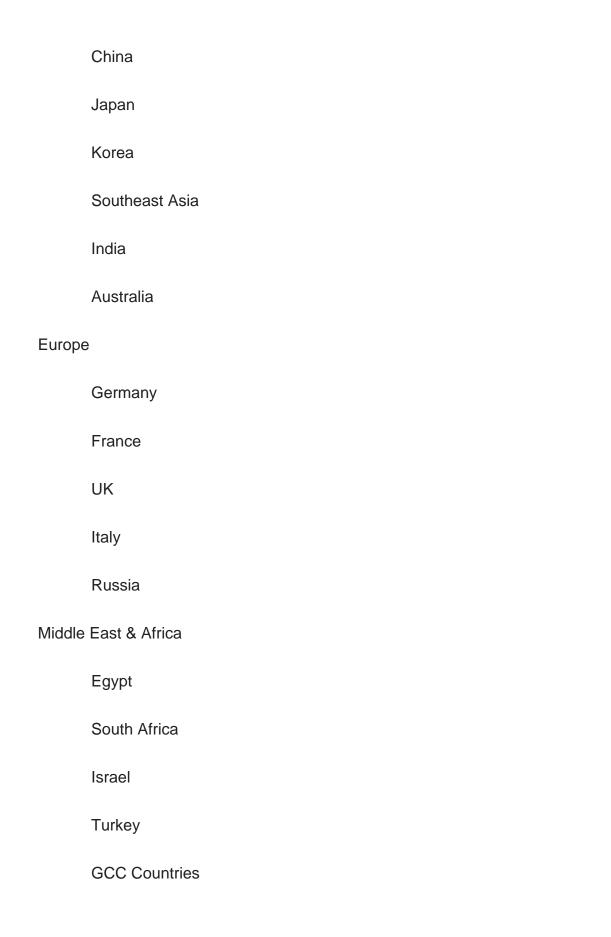
for market players to capitalize on emerging trends, overcome challenges, and contribute to the growth and development of the UV Germicidal Lamp market.

Market Segmentation:

UV Germicidal Lamp market is split by Type and by Application. For the period 2019-2030, the growth among segments provides accurate calculations and forecasts for consumption value by Type, and by Application in terms of volume and value.

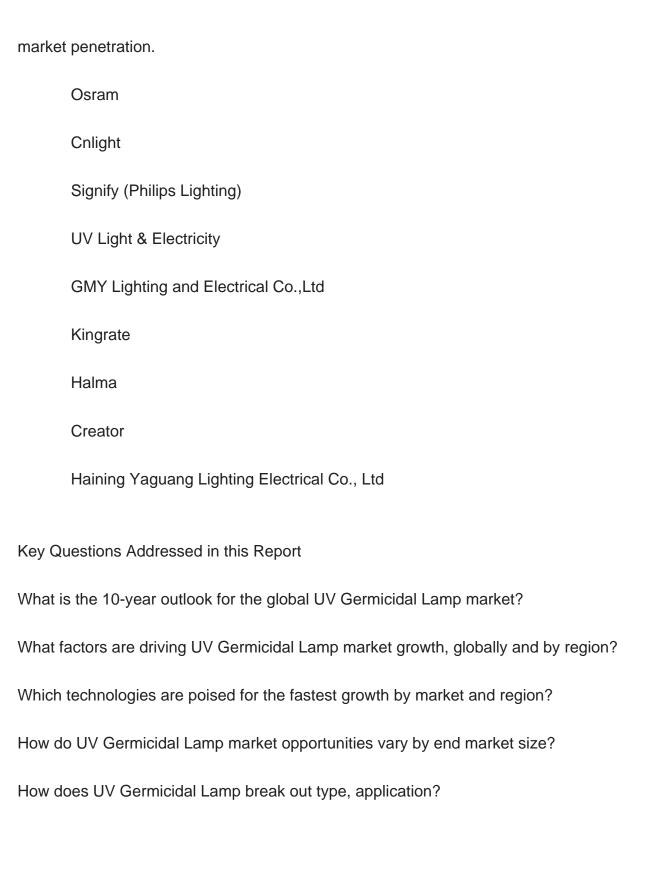






The below companies that are profiled have been selected based on inputs gathered from primary experts and analyzing the company's coverage, product portfolio, its







# **Contents**

#### 1 SCOPE OF THE REPORT

- 1.1 Market Introduction
- 1.2 Years Considered
- 1.3 Research Objectives
- 1.4 Market Research Methodology
- 1.5 Research Process and Data Source
- 1.6 Economic Indicators
- 1.7 Currency Considered
- 1.8 Market Estimation Caveats

#### **2 EXECUTIVE SUMMARY**

- 2.1 World Market Overview
  - 2.1.1 Global UV Germicidal Lamp Annual Sales 2019-2030
- 2.1.2 World Current & Future Analysis for UV Germicidal Lamp by Geographic Region, 2019, 2023 & 2030
- 2.1.3 World Current & Future Analysis for UV Germicidal Lamp by Country/Region, 2019, 2023 & 2030
- 2.2 UV Germicidal Lamp Segment by Type
  - 2.2.1 Straight Tube
  - 2.2.2 H-shape Tube
- 2.3 UV Germicidal Lamp Sales by Type
  - 2.3.1 Global UV Germicidal Lamp Sales Market Share by Type (2019-2024)
  - 2.3.2 Global UV Germicidal Lamp Revenue and Market Share by Type (2019-2024)
  - 2.3.3 Global UV Germicidal Lamp Sale Price by Type (2019-2024)
- 2.4 UV Germicidal Lamp Segment by Application
  - 2.4.1 Water Treatment
  - 2.4.2 Medical and Health Care
  - 2.4.3 Surface Sterilization
- 2.5 UV Germicidal Lamp Sales by Application
  - 2.5.1 Global UV Germicidal Lamp Sale Market Share by Application (2019-2024)
- 2.5.2 Global UV Germicidal Lamp Revenue and Market Share by Application (2019-2024)
  - 2.5.3 Global UV Germicidal Lamp Sale Price by Application (2019-2024)

### 3 GLOBAL UV GERMICIDAL LAMP BY COMPANY



- 3.1 Global UV Germicidal Lamp Breakdown Data by Company
  - 3.1.1 Global UV Germicidal Lamp Annual Sales by Company (2019-2024)
  - 3.1.2 Global UV Germicidal Lamp Sales Market Share by Company (2019-2024)
- 3.2 Global UV Germicidal Lamp Annual Revenue by Company (2019-2024)
  - 3.2.1 Global UV Germicidal Lamp Revenue by Company (2019-2024)
- 3.2.2 Global UV Germicidal Lamp Revenue Market Share by Company (2019-2024)
- 3.3 Global UV Germicidal Lamp Sale Price by Company
- 3.4 Key Manufacturers UV Germicidal Lamp Producing Area Distribution, Sales Area, Product Type
  - 3.4.1 Key Manufacturers UV Germicidal Lamp Product Location Distribution
  - 3.4.2 Players UV Germicidal Lamp Products Offered
- 3.5 Market Concentration Rate Analysis
  - 3.5.1 Competition Landscape Analysis
  - 3.5.2 Concentration Ratio (CR3, CR5 and CR10) & (2019-2024)
- 3.6 New Products and Potential Entrants
- 3.7 Mergers & Acquisitions, Expansion

# 4 WORLD HISTORIC REVIEW FOR UV GERMICIDAL LAMP BY GEOGRAPHIC REGION

- 4.1 World Historic UV Germicidal Lamp Market Size by Geographic Region (2019-2024)
- 4.1.1 Global UV Germicidal Lamp Annual Sales by Geographic Region (2019-2024)
- 4.1.2 Global UV Germicidal Lamp Annual Revenue by Geographic Region (2019-2024)
- 4.2 World Historic UV Germicidal Lamp Market Size by Country/Region (2019-2024)
  - 4.2.1 Global UV Germicidal Lamp Annual Sales by Country/Region (2019-2024)
  - 4.2.2 Global UV Germicidal Lamp Annual Revenue by Country/Region (2019-2024)
- 4.3 Americas UV Germicidal Lamp Sales Growth
- 4.4 APAC UV Germicidal Lamp Sales Growth
- 4.5 Europe UV Germicidal Lamp Sales Growth
- 4.6 Middle East & Africa UV Germicidal Lamp Sales Growth

#### **5 AMERICAS**

- 5.1 Americas UV Germicidal Lamp Sales by Country
  - 5.1.1 Americas UV Germicidal Lamp Sales by Country (2019-2024)
  - 5.1.2 Americas UV Germicidal Lamp Revenue by Country (2019-2024)
- 5.2 Americas UV Germicidal Lamp Sales by Type



- 5.3 Americas UV Germicidal Lamp Sales by Application
- 5.4 United States
- 5.5 Canada
- 5.6 Mexico
- 5.7 Brazil

#### 6 APAC

- 6.1 APAC UV Germicidal Lamp Sales by Region
  - 6.1.1 APAC UV Germicidal Lamp Sales by Region (2019-2024)
  - 6.1.2 APAC UV Germicidal Lamp Revenue by Region (2019-2024)
- 6.2 APAC UV Germicidal Lamp Sales by Type
- 6.3 APAC UV Germicidal Lamp Sales by Application
- 6.4 China
- 6.5 Japan
- 6.6 South Korea
- 6.7 Southeast Asia
- 6.8 India
- 6.9 Australia
- 6.10 China Taiwan

#### **7 EUROPE**

- 7.1 Europe UV Germicidal Lamp by Country
- 7.1.1 Europe UV Germicidal Lamp Sales by Country (2019-2024)
- 7.1.2 Europe UV Germicidal Lamp Revenue by Country (2019-2024)
- 7.2 Europe UV Germicidal Lamp Sales by Type
- 7.3 Europe UV Germicidal Lamp Sales by Application
- 7.4 Germany
- 7.5 France
- 7.6 UK
- 7.7 Italy
- 7.8 Russia

## **8 MIDDLE EAST & AFRICA**

- 8.1 Middle East & Africa UV Germicidal Lamp by Country
  - 8.1.1 Middle East & Africa UV Germicidal Lamp Sales by Country (2019-2024)
  - 8.1.2 Middle East & Africa UV Germicidal Lamp Revenue by Country (2019-2024)



- 8.2 Middle East & Africa UV Germicidal Lamp Sales by Type
- 8.3 Middle East & Africa UV Germicidal Lamp Sales by Application
- 8.4 Egypt
- 8.5 South Africa
- 8.6 Israel
- 8.7 Turkey
- 8.8 GCC Countries

## 9 MARKET DRIVERS, CHALLENGES AND TRENDS

- 9.1 Market Drivers & Growth Opportunities
- 9.2 Market Challenges & Risks
- 9.3 Industry Trends

#### 10 MANUFACTURING COST STRUCTURE ANALYSIS

- 10.1 Raw Material and Suppliers
- 10.2 Manufacturing Cost Structure Analysis of UV Germicidal Lamp
- 10.3 Manufacturing Process Analysis of UV Germicidal Lamp
- 10.4 Industry Chain Structure of UV Germicidal Lamp

#### 11 MARKETING, DISTRIBUTORS AND CUSTOMER

- 11.1 Sales Channel
  - 11.1.1 Direct Channels
  - 11.1.2 Indirect Channels
- 11.2 UV Germicidal Lamp Distributors
- 11.3 UV Germicidal Lamp Customer

# 12 WORLD FORECAST REVIEW FOR UV GERMICIDAL LAMP BY GEOGRAPHIC REGION

- 12.1 Global UV Germicidal Lamp Market Size Forecast by Region
  - 12.1.1 Global UV Germicidal Lamp Forecast by Region (2025-2030)
- 12.1.2 Global UV Germicidal Lamp Annual Revenue Forecast by Region (2025-2030)
- 12.2 Americas Forecast by Country
- 12.3 APAC Forecast by Region
- 12.4 Europe Forecast by Country
- 12.5 Middle East & Africa Forecast by Country



- 12.6 Global UV Germicidal Lamp Forecast by Type
- 12.7 Global UV Germicidal Lamp Forecast by Application

#### 13 KEY PLAYERS ANALYSIS

- 13.1 Osram
  - 13.1.1 Osram Company Information
  - 13.1.2 Osram UV Germicidal Lamp Product Portfolios and Specifications
- 13.1.3 Osram UV Germicidal Lamp Sales, Revenue, Price and Gross Margin (2019-2024)
  - 13.1.4 Osram Main Business Overview
  - 13.1.5 Osram Latest Developments
- 13.2 Cnlight
  - 13.2.1 Cnlight Company Information
  - 13.2.2 Cnlight UV Germicidal Lamp Product Portfolios and Specifications
- 13.2.3 Cnlight UV Germicidal Lamp Sales, Revenue, Price and Gross Margin (2019-2024)
  - 13.2.4 Cnlight Main Business Overview
  - 13.2.5 Cnlight Latest Developments
- 13.3 Signify (Philips Lighting)
- 13.3.1 Signify (Philips Lighting) Company Information
- 13.3.2 Signify (Philips Lighting) UV Germicidal Lamp Product Portfolios and Specifications
- 13.3.3 Signify (Philips Lighting) UV Germicidal Lamp Sales, Revenue, Price and Gross Margin (2019-2024)
  - 13.3.4 Signify (Philips Lighting) Main Business Overview
  - 13.3.5 Signify (Philips Lighting) Latest Developments
- 13.4 UV Light & Electricity
  - 13.4.1 UV Light & Electricity Company Information
- 13.4.2 UV Light & Electricity UV Germicidal Lamp Product Portfolios and

#### **Specifications**

- 13.4.3 UV Light & Electricity UV Germicidal Lamp Sales, Revenue, Price and Gross Margin (2019-2024)
  - 13.4.4 UV Light & Electricity Main Business Overview
  - 13.4.5 UV Light & Electricity Latest Developments
- 13.5 GMY Lighting and Electrical Co.,Ltd
- 13.5.1 GMY Lighting and Electrical Co., Ltd Company Information
- 13.5.2 GMY Lighting and Electrical Co.,Ltd UV Germicidal Lamp Product Portfolios and Specifications



- 13.5.3 GMY Lighting and Electrical Co.,Ltd UV Germicidal Lamp Sales, Revenue, Price and Gross Margin (2019-2024)
  - 13.5.4 GMY Lighting and Electrical Co.,Ltd Main Business Overview
  - 13.5.5 GMY Lighting and Electrical Co.,Ltd Latest Developments
- 13.6 Kingrate
  - 13.6.1 Kingrate Company Information
  - 13.6.2 Kingrate UV Germicidal Lamp Product Portfolios and Specifications
- 13.6.3 Kingrate UV Germicidal Lamp Sales, Revenue, Price and Gross Margin (2019-2024)
  - 13.6.4 Kingrate Main Business Overview
  - 13.6.5 Kingrate Latest Developments
- 13.7 Halma
- 13.7.1 Halma Company Information
- 13.7.2 Halma UV Germicidal Lamp Product Portfolios and Specifications
- 13.7.3 Halma UV Germicidal Lamp Sales, Revenue, Price and Gross Margin (2019-2024)
  - 13.7.4 Halma Main Business Overview
  - 13.7.5 Halma Latest Developments
- 13.8 Creator
  - 13.8.1 Creator Company Information
  - 13.8.2 Creator UV Germicidal Lamp Product Portfolios and Specifications
- 13.8.3 Creator UV Germicidal Lamp Sales, Revenue, Price and Gross Margin (2019-2024)
  - 13.8.4 Creator Main Business Overview
  - 13.8.5 Creator Latest Developments
- 13.9 Haining Yaguang Lighting Electrical Co., Ltd
  - 13.9.1 Haining Yaguang Lighting Electrical Co., Ltd Company Information
- 13.9.2 Haining Yaguang Lighting Electrical Co., Ltd UV Germicidal Lamp Product Portfolios and Specifications
- 13.9.3 Haining Yaguang Lighting Electrical Co., Ltd UV Germicidal Lamp Sales, Revenue, Price and Gross Margin (2019-2024)
  - 13.9.4 Haining Yaguang Lighting Electrical Co., Ltd Main Business Overview
  - 13.9.5 Haining Yaguang Lighting Electrical Co., Ltd Latest Developments

## 14 RESEARCH FINDINGS AND CONCLUSION



# **List Of Tables**

#### LIST OF TABLES

- Table 1. UV Germicidal Lamp Annual Sales CAGR by Geographic Region (2019, 2023 & 2030) & (\$ millions)
- Table 2. UV Germicidal Lamp Annual Sales CAGR by Country/Region (2019, 2023 & 2030) & (\$ millions)
- Table 3. Major Players of Straight Tube
- Table 4. Major Players of H-shape Tube
- Table 5. Global UV Germicidal Lamp Sales by Type (2019-2024) & (K Units)
- Table 6. Global UV Germicidal Lamp Sales Market Share by Type (2019-2024)
- Table 7. Global UV Germicidal Lamp Revenue by Type (2019-2024) & (\$ million)
- Table 8. Global UV Germicidal Lamp Revenue Market Share by Type (2019-2024)
- Table 9. Global UV Germicidal Lamp Sale Price by Type (2019-2024) & (USD/Unit)
- Table 10. Global UV Germicidal Lamp Sales by Application (2019-2024) & (K Units)
- Table 11. Global UV Germicidal Lamp Sales Market Share by Application (2019-2024)
- Table 12. Global UV Germicidal Lamp Revenue by Application (2019-2024)
- Table 13. Global UV Germicidal Lamp Revenue Market Share by Application (2019-2024)
- Table 14. Global UV Germicidal Lamp Sale Price by Application (2019-2024) & (USD/Unit)
- Table 15. Global UV Germicidal Lamp Sales by Company (2019-2024) & (K Units)
- Table 16. Global UV Germicidal Lamp Sales Market Share by Company (2019-2024)
- Table 17. Global UV Germicidal Lamp Revenue by Company (2019-2024) (\$ Millions)
- Table 18. Global UV Germicidal Lamp Revenue Market Share by Company (2019-2024)
- Table 19. Global UV Germicidal Lamp Sale Price by Company (2019-2024) & (USD/Unit)
- Table 20. Key Manufacturers UV Germicidal Lamp Producing Area Distribution and Sales Area
- Table 21. Players UV Germicidal Lamp Products Offered
- Table 22. UV Germicidal Lamp Concentration Ratio (CR3, CR5 and CR10) & (2019-2024)
- Table 23. New Products and Potential Entrants
- Table 24. Mergers & Acquisitions, Expansion
- Table 25. Global UV Germicidal Lamp Sales by Geographic Region (2019-2024) & (K Units)
- Table 26. Global UV Germicidal Lamp Sales Market Share Geographic Region



(2019-2024)

- Table 27. Global UV Germicidal Lamp Revenue by Geographic Region (2019-2024) & (\$ millions)
- Table 28. Global UV Germicidal Lamp Revenue Market Share by Geographic Region (2019-2024)
- Table 29. Global UV Germicidal Lamp Sales by Country/Region (2019-2024) & (K Units)
- Table 30. Global UV Germicidal Lamp Sales Market Share by Country/Region (2019-2024)
- Table 31. Global UV Germicidal Lamp Revenue by Country/Region (2019-2024) & (\$ millions)
- Table 32. Global UV Germicidal Lamp Revenue Market Share by Country/Region (2019-2024)
- Table 33. Americas UV Germicidal Lamp Sales by Country (2019-2024) & (K Units)
- Table 34. Americas UV Germicidal Lamp Sales Market Share by Country (2019-2024)
- Table 35. Americas UV Germicidal Lamp Revenue by Country (2019-2024) & (\$ Millions)
- Table 36. Americas UV Germicidal Lamp Revenue Market Share by Country (2019-2024)
- Table 37. Americas UV Germicidal Lamp Sales by Type (2019-2024) & (K Units)
- Table 38. Americas UV Germicidal Lamp Sales by Application (2019-2024) & (K Units)
- Table 39. APAC UV Germicidal Lamp Sales by Region (2019-2024) & (K Units)
- Table 40. APAC UV Germicidal Lamp Sales Market Share by Region (2019-2024)
- Table 41. APAC UV Germicidal Lamp Revenue by Region (2019-2024) & (\$ Millions)
- Table 42. APAC UV Germicidal Lamp Revenue Market Share by Region (2019-2024)
- Table 43. APAC UV Germicidal Lamp Sales by Type (2019-2024) & (K Units)
- Table 44. APAC UV Germicidal Lamp Sales by Application (2019-2024) & (K Units)
- Table 45. Europe UV Germicidal Lamp Sales by Country (2019-2024) & (K Units)
- Table 46. Europe UV Germicidal Lamp Sales Market Share by Country (2019-2024)
- Table 47. Europe UV Germicidal Lamp Revenue by Country (2019-2024) & (\$ Millions)
- Table 48. Europe UV Germicidal Lamp Revenue Market Share by Country (2019-2024)
- Table 49. Europe UV Germicidal Lamp Sales by Type (2019-2024) & (K Units)
- Table 50. Europe UV Germicidal Lamp Sales by Application (2019-2024) & (K Units)
- Table 51. Middle East & Africa UV Germicidal Lamp Sales by Country (2019-2024) & (K Units)
- Table 52. Middle East & Africa UV Germicidal Lamp Sales Market Share by Country (2019-2024)
- Table 53. Middle East & Africa UV Germicidal Lamp Revenue by Country (2019-2024) & (\$ Millions)



- Table 54. Middle East & Africa UV Germicidal Lamp Revenue Market Share by Country (2019-2024)
- Table 55. Middle East & Africa UV Germicidal Lamp Sales by Type (2019-2024) & (K Units)
- Table 56. Middle East & Africa UV Germicidal Lamp Sales by Application (2019-2024) & (K Units)
- Table 57. Key Market Drivers & Growth Opportunities of UV Germicidal Lamp
- Table 58. Key Market Challenges & Risks of UV Germicidal Lamp
- Table 59. Key Industry Trends of UV Germicidal Lamp
- Table 60. UV Germicidal Lamp Raw Material
- Table 61. Key Suppliers of Raw Materials
- Table 62. UV Germicidal Lamp Distributors List
- Table 63. UV Germicidal Lamp Customer List
- Table 64. Global UV Germicidal Lamp Sales Forecast by Region (2025-2030) & (K Units)
- Table 65. Global UV Germicidal Lamp Revenue Forecast by Region (2025-2030) & (\$ millions)
- Table 66. Americas UV Germicidal Lamp Sales Forecast by Country (2025-2030) & (K Units)
- Table 67. Americas UV Germicidal Lamp Revenue Forecast by Country (2025-2030) & (\$ millions)
- Table 68. APAC UV Germicidal Lamp Sales Forecast by Region (2025-2030) & (K Units)
- Table 69. APAC UV Germicidal Lamp Revenue Forecast by Region (2025-2030) & (\$ millions)
- Table 70. Europe UV Germicidal Lamp Sales Forecast by Country (2025-2030) & (K Units)
- Table 71. Europe UV Germicidal Lamp Revenue Forecast by Country (2025-2030) & (\$ millions)
- Table 72. Middle East & Africa UV Germicidal Lamp Sales Forecast by Country (2025-2030) & (K Units)
- Table 73. Middle East & Africa UV Germicidal Lamp Revenue Forecast by Country (2025-2030) & (\$ millions)
- Table 74. Global UV Germicidal Lamp Sales Forecast by Type (2025-2030) & (K Units)
- Table 75. Global UV Germicidal Lamp Revenue Forecast by Type (2025-2030) & (\$ Millions)
- Table 76. Global UV Germicidal Lamp Sales Forecast by Application (2025-2030) & (K Units)
- Table 77. Global UV Germicidal Lamp Revenue Forecast by Application (2025-2030) &



(\$ Millions)

Table 78. Osram Basic Information, UV Germicidal Lamp Manufacturing Base, Sales Area and Its Competitors

Table 79. Osram UV Germicidal Lamp Product Portfolios and Specifications

Table 80. Osram UV Germicidal Lamp Sales (K Units), Revenue (\$ Million), Price (USD/Unit) and Gross Margin (2019-2024)

Table 81. Osram Main Business

Table 82. Osram Latest Developments

Table 83. Cnlight Basic Information, UV Germicidal Lamp Manufacturing Base, Sales Area and Its Competitors

Table 84. Cnlight UV Germicidal Lamp Product Portfolios and Specifications

Table 85. Cnlight UV Germicidal Lamp Sales (K Units), Revenue (\$ Million), Price (USD/Unit) and Gross Margin (2019-2024)

Table 86. Cnlight Main Business

Table 87. Cnlight Latest Developments

Table 88. Signify (Philips Lighting) Basic Information, UV Germicidal Lamp

Manufacturing Base, Sales Area and Its Competitors

Table 89. Signify (Philips Lighting) UV Germicidal Lamp Product Portfolios and Specifications

Table 90. Signify (Philips Lighting) UV Germicidal Lamp Sales (K Units), Revenue (\$ Million), Price (USD/Unit) and Gross Margin (2019-2024)

Table 91. Signify (Philips Lighting) Main Business

Table 92. Signify (Philips Lighting) Latest Developments

Table 93. UV Light & Electricity Basic Information, UV Germicidal Lamp Manufacturing Base, Sales Area and Its Competitors

Table 94. UV Light & Electricity UV Germicidal Lamp Product Portfolios and Specifications

Table 95. UV Light & Electricity UV Germicidal Lamp Sales (K Units), Revenue (\$ Million), Price (USD/Unit) and Gross Margin (2019-2024)

Table 96. UV Light & Electricity Main Business

Table 97. UV Light & Electricity Latest Developments

Table 98. GMY Lighting and Electrical Co.,Ltd Basic Information, UV Germicidal Lamp Manufacturing Base, Sales Area and Its Competitors

Table 99. GMY Lighting and Electrical Co.,Ltd UV Germicidal Lamp Product Portfolios and Specifications

Table 100. GMY Lighting and Electrical Co.,Ltd UV Germicidal Lamp Sales (K Units),

Revenue (\$ Million), Price (USD/Unit) and Gross Margin (2019-2024)

Table 101. GMY Lighting and Electrical Co.,Ltd Main Business

Table 102. GMY Lighting and Electrical Co., Ltd Latest Developments



Table 103. Kingrate Basic Information, UV Germicidal Lamp Manufacturing Base, Sales Area and Its Competitors

Table 104. Kingrate UV Germicidal Lamp Product Portfolios and Specifications

Table 105. Kingrate UV Germicidal Lamp Sales (K Units), Revenue (\$ Million), Price (USD/Unit) and Gross Margin (2019-2024)

Table 106. Kingrate Main Business

Table 107. Kingrate Latest Developments

Table 108. Halma Basic Information, UV Germicidal Lamp Manufacturing Base, Sales Area and Its Competitors

Table 109. Halma UV Germicidal Lamp Product Portfolios and Specifications

Table 110. Halma UV Germicidal Lamp Sales (K Units), Revenue (\$ Million), Price (USD/Unit) and Gross Margin (2019-2024)

Table 111. Halma Main Business

Table 112. Halma Latest Developments

Table 113. Creator Basic Information, UV Germicidal Lamp Manufacturing Base, Sales Area and Its Competitors

Table 114. Creator UV Germicidal Lamp Product Portfolios and Specifications

Table 115. Creator UV Germicidal Lamp Sales (K Units), Revenue (\$ Million), Price (USD/Unit) and Gross Margin (2019-2024)

Table 116. Creator Main Business

Table 117. Creator Latest Developments

Table 118. Haining Yaguang Lighting Electrical Co., Ltd Basic Information, UV

Germicidal Lamp Manufacturing Base, Sales Area and Its Competitors

Table 119. Haining Yaguang Lighting Electrical Co., Ltd UV Germicidal Lamp Product Portfolios and Specifications

Table 120. Haining Yaguang Lighting Electrical Co., Ltd UV Germicidal Lamp Sales (K

Units), Revenue (\$ Million), Price (USD/Unit) and Gross Margin (2019-2024)

Table 121. Haining Yaguang Lighting Electrical Co., Ltd Main Business

Table 122. Haining Yaguang Lighting Electrical Co., Ltd Latest Developments



# **List Of Figures**

#### **LIST OF FIGURES**

- Figure 1. Picture of UV Germicidal Lamp
- Figure 2. UV Germicidal Lamp Report Years Considered
- Figure 3. Research Objectives
- Figure 4. Research Methodology
- Figure 5. Research Process and Data Source
- Figure 6. Global UV Germicidal Lamp Sales Growth Rate 2019-2030 (K Units)
- Figure 7. Global UV Germicidal Lamp Revenue Growth Rate 2019-2030 (\$ Millions)
- Figure 8. UV Germicidal Lamp Sales by Region (2019, 2023 & 2030) & (\$ Millions)
- Figure 9. Product Picture of Straight Tube
- Figure 10. Product Picture of H-shape Tube
- Figure 11. Global UV Germicidal Lamp Sales Market Share by Type in 2023
- Figure 12. Global UV Germicidal Lamp Revenue Market Share by Type (2019-2024)
- Figure 13. UV Germicidal Lamp Consumed in Water Treatment
- Figure 14. Global UV Germicidal Lamp Market: Water Treatment (2019-2024) & (K Units)
- Figure 15. UV Germicidal Lamp Consumed in Medical and Health Care
- Figure 16. Global UV Germicidal Lamp Market: Medical and Health Care (2019-2024) & (K Units)
- Figure 17. UV Germicidal Lamp Consumed in Surface Sterilization
- Figure 18. Global UV Germicidal Lamp Market: Surface Sterilization (2019-2024) & (K Units)
- Figure 19. Global UV Germicidal Lamp Sales Market Share by Application (2023)
- Figure 20. Global UV Germicidal Lamp Revenue Market Share by Application in 2023
- Figure 21. UV Germicidal Lamp Sales Market by Company in 2023 (K Units)
- Figure 22. Global UV Germicidal Lamp Sales Market Share by Company in 2023
- Figure 23. UV Germicidal Lamp Revenue Market by Company in 2023 (\$ Million)
- Figure 24. Global UV Germicidal Lamp Revenue Market Share by Company in 2023
- Figure 25. Global UV Germicidal Lamp Sales Market Share by Geographic Region (2019-2024)
- Figure 26. Global UV Germicidal Lamp Revenue Market Share by Geographic Region in 2023
- Figure 27. Americas UV Germicidal Lamp Sales 2019-2024 (K Units)
- Figure 28. Americas UV Germicidal Lamp Revenue 2019-2024 (\$ Millions)
- Figure 29. APAC UV Germicidal Lamp Sales 2019-2024 (K Units)
- Figure 30. APAC UV Germicidal Lamp Revenue 2019-2024 (\$ Millions)



- Figure 31. Europe UV Germicidal Lamp Sales 2019-2024 (K Units)
- Figure 32. Europe UV Germicidal Lamp Revenue 2019-2024 (\$ Millions)
- Figure 33. Middle East & Africa UV Germicidal Lamp Sales 2019-2024 (K Units)
- Figure 34. Middle East & Africa UV Germicidal Lamp Revenue 2019-2024 (\$ Millions)
- Figure 35. Americas UV Germicidal Lamp Sales Market Share by Country in 2023
- Figure 36. Americas UV Germicidal Lamp Revenue Market Share by Country in 2023
- Figure 37. Americas UV Germicidal Lamp Sales Market Share by Type (2019-2024)
- Figure 38. Americas UV Germicidal Lamp Sales Market Share by Application (2019-2024)
- Figure 39. United States UV Germicidal Lamp Revenue Growth 2019-2024 (\$ Millions)
- Figure 40. Canada UV Germicidal Lamp Revenue Growth 2019-2024 (\$ Millions)
- Figure 41. Mexico UV Germicidal Lamp Revenue Growth 2019-2024 (\$ Millions)
- Figure 42. Brazil UV Germicidal Lamp Revenue Growth 2019-2024 (\$ Millions)
- Figure 43. APAC UV Germicidal Lamp Sales Market Share by Region in 2023
- Figure 44. APAC UV Germicidal Lamp Revenue Market Share by Regions in 2023
- Figure 45. APAC UV Germicidal Lamp Sales Market Share by Type (2019-2024)
- Figure 46. APAC UV Germicidal Lamp Sales Market Share by Application (2019-2024)
- Figure 47. China UV Germicidal Lamp Revenue Growth 2019-2024 (\$ Millions)
- Figure 48. Japan UV Germicidal Lamp Revenue Growth 2019-2024 (\$ Millions)
- Figure 49. South Korea UV Germicidal Lamp Revenue Growth 2019-2024 (\$ Millions)
- Figure 50. Southeast Asia UV Germicidal Lamp Revenue Growth 2019-2024 (\$ Millions)
- Figure 51. India UV Germicidal Lamp Revenue Growth 2019-2024 (\$ Millions)
- Figure 52. Australia UV Germicidal Lamp Revenue Growth 2019-2024 (\$ Millions)
- Figure 53. China Taiwan UV Germicidal Lamp Revenue Growth 2019-2024 (\$ Millions)
- Figure 54. Europe UV Germicidal Lamp Sales Market Share by Country in 2023
- Figure 55. Europe UV Germicidal Lamp Revenue Market Share by Country in 2023
- Figure 56. Europe UV Germicidal Lamp Sales Market Share by Type (2019-2024)
- Figure 57. Europe UV Germicidal Lamp Sales Market Share by Application (2019-2024)
- Figure 58. Germany UV Germicidal Lamp Revenue Growth 2019-2024 (\$ Millions)
- Figure 59. France UV Germicidal Lamp Revenue Growth 2019-2024 (\$ Millions)
- Figure 60. UK UV Germicidal Lamp Revenue Growth 2019-2024 (\$ Millions)
- Figure 61. Italy UV Germicidal Lamp Revenue Growth 2019-2024 (\$ Millions)
- Figure 62. Russia UV Germicidal Lamp Revenue Growth 2019-2024 (\$ Millions)
- Figure 63. Middle East & Africa UV Germicidal Lamp Sales Market Share by Country in 2023
- Figure 64. Middle East & Africa UV Germicidal Lamp Revenue Market Share by Country in 2023
- Figure 65. Middle East & Africa UV Germicidal Lamp Sales Market Share by Type (2019-2024)



- Figure 66. Middle East & Africa UV Germicidal Lamp Sales Market Share by Application (2019-2024)
- Figure 67. Egypt UV Germicidal Lamp Revenue Growth 2019-2024 (\$ Millions)
- Figure 68. South Africa UV Germicidal Lamp Revenue Growth 2019-2024 (\$ Millions)
- Figure 69. Israel UV Germicidal Lamp Revenue Growth 2019-2024 (\$ Millions)
- Figure 70. Turkey UV Germicidal Lamp Revenue Growth 2019-2024 (\$ Millions)
- Figure 71. GCC Country UV Germicidal Lamp Revenue Growth 2019-2024 (\$ Millions)
- Figure 72. Manufacturing Cost Structure Analysis of UV Germicidal Lamp in 2023
- Figure 73. Manufacturing Process Analysis of UV Germicidal Lamp
- Figure 74. Industry Chain Structure of UV Germicidal Lamp
- Figure 75. Channels of Distribution
- Figure 76. Global UV Germicidal Lamp Sales Market Forecast by Region (2025-2030)
- Figure 77. Global UV Germicidal Lamp Revenue Market Share Forecast by Region (2025-2030)
- Figure 78. Global UV Germicidal Lamp Sales Market Share Forecast by Type (2025-2030)
- Figure 79. Global UV Germicidal Lamp Revenue Market Share Forecast by Type (2025-2030)
- Figure 80. Global UV Germicidal Lamp Sales Market Share Forecast by Application (2025-2030)
- Figure 81. Global UV Germicidal Lamp Revenue Market Share Forecast by Application (2025-2030)



### I would like to order

Product name: Global UV Germicidal Lamp Market Growth 2024-2030
Product link: <a href="https://marketpublishers.com/r/G52954DAE0DDEN.html">https://marketpublishers.com/r/G52954DAE0DDEN.html</a>

Price: US\$ 3,660.00 (Single User License / Electronic Delivery)

If you want to order Corporate License or Hard Copy, please, contact our Customer

Service:

info@marketpublishers.com

# **Payment**

To pay by Credit Card (Visa, MasterCard, American Express, PayPal), please, click button on product page <a href="https://marketpublishers.com/r/G52954DAE0DDEN.html">https://marketpublishers.com/r/G52954DAE0DDEN.html</a>

To pay by Wire Transfer, please, fill in your contact details in the form below:

First name:		
Last name:		
Email:		
Company:		
Address:		
City:		
Zip code:		
Country:		
Tel:		
Fax:		
Your message:		
	**All fields are required	
	Custumer signature	

To place an order via fax simply print this form, fill in the information below and fax the completed form to +44 20 7900 3970

& Conditions at https://marketpublishers.com/docs/terms.html

Please, note that by ordering from marketpublishers.com you are agreeing to our Terms