

Global Used Light Load Fully Automatic Forklift Market Growth 2023-2029

https://marketpublishers.com/r/GB125705BB68EN.html

Date: November 2023

Pages: 136

Price: US\$ 3,660.00 (Single User License)

ID: GB125705BB68EN

Abstracts

The report requires updating with new data and is sent in 48 hours after order is placed.

According to our LPI (LP Information) latest study, the global Used Light Load Fully Automatic Forklift market size was valued at US\$ million in 2022. With growing demand in downstream market, the Used Light Load Fully Automatic Forklift is forecast to a readjusted size of US\$ million by 2029 with a CAGR of % during review period.

The research report highlights the growth potential of the global Used Light Load Fully Automatic Forklift market. Used Light Load Fully Automatic Forklift are expected to show stable growth in the future market. However, product differentiation, reducing costs, and supply chain optimization remain crucial for the widespread adoption of Used Light Load Fully Automatic Forklift. Market players need to invest in research and development, forge strategic partnerships, and align their offerings with evolving consumer preferences to capitalize on the immense opportunities presented by the Used Light Load Fully Automatic Forklift market.

Key Features:

The report on Used Light Load Fully Automatic Forklift market reflects various aspects and provide valuable insights into the industry.

Market Size and Growth: The research report provide an overview of the current size and growth of the Used Light Load Fully Automatic Forklift market. It may include historical data, market segmentation by Type (e.g., Class 1, Class 2), and regional breakdowns.



Market Drivers and Challenges: The report can identify and analyse the factors driving the growth of the Used Light Load Fully Automatic Forklift market, such as government regulations, environmental concerns, technological advancements, and changing consumer preferences. It can also highlight the challenges faced by the industry, including infrastructure limitations, range anxiety, and high upfront costs.

Competitive Landscape: The research report provides analysis of the competitive landscape within the Used Light Load Fully Automatic Forklift market. It includes profiles of key players, their market share, strategies, and product offerings. The report can also highlight emerging players and their potential impact on the market.

Technological Developments: The research report can delve into the latest technological developments in the Used Light Load Fully Automatic Forklift industry. This include advancements in Used Light Load Fully Automatic Forklift technology, Used Light Load Fully Automatic Forklift new entrants, Used Light Load Fully Automatic Forklift new investment, and other innovations that are shaping the future of Used Light Load Fully Automatic Forklift.

Downstream Procumbent Preference: The report can shed light on customer procumbent behaviour and adoption trends in the Used Light Load Fully Automatic Forklift market. It includes factors influencing customer ' purchasing decisions, preferences for Used Light Load Fully Automatic Forklift product.

Government Policies and Incentives: The research report analyse the impact of government policies and incentives on the Used Light Load Fully Automatic Forklift market. This may include an assessment of regulatory frameworks, subsidies, tax incentives, and other measures aimed at promoting Used Light Load Fully Automatic Forklift market. The report also evaluates the effectiveness of these policies in driving market growth.

Environmental Impact and Sustainability: The research report assess the environmental impact and sustainability aspects of the Used Light Load Fully Automatic Forklift market.

Market Forecasts and Future Outlook: Based on the analysis conducted, the research report provide market forecasts and outlook for the Used Light Load Fully Automatic Forklift industry. This includes projections of market size, growth rates, regional trends, and predictions on technological advancements and policy developments.

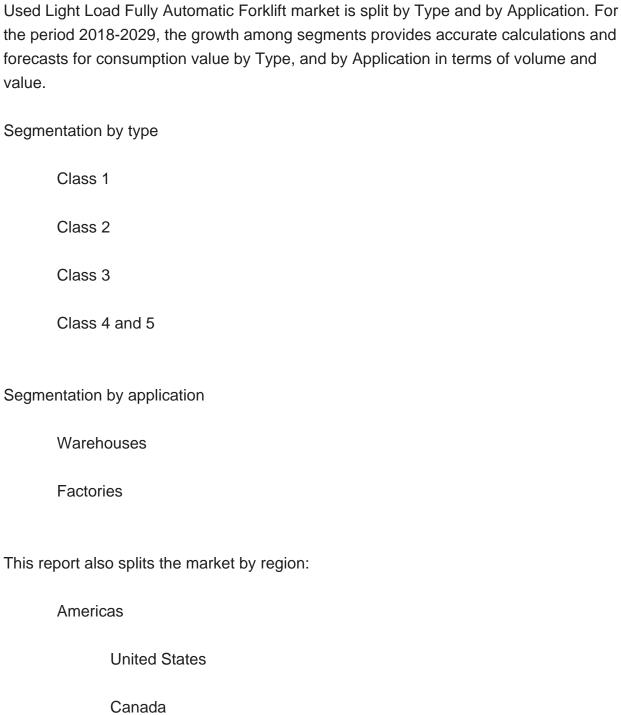
Recommendations and Opportunities: The report conclude with recommendations for



industry stakeholders, policymakers, and investors. It highlights potential opportunities for market players to capitalize on emerging trends, overcome challenges, and contribute to the growth and development of the Used Light Load Fully Automatic Forklift market.

Market Segmentation:

the period 2018-2029, the growth among segments provides accurate calculations and



Mexico



	Brazil
APAC	
	China
	Japan
	Korea
	Southeast Asia
	India
	Australia
Europe	
	Germany
	France
	UK
	Italy
	Russia
Middle East & Africa	
	Egypt
	South Africa
	Israel
	Turkey



GCC Countries

The below companies that are profiled have been selected based on inputs gathered from primary experts and analyzing the company's coverage, product portfolio, its market penetration.

Toyota		
Kion		
Jungheinrich		
Mitsubishi Logisnext		
Crown Equipment		
Hyster-Yale		
Anhui Heli		
Hangcha		
Clark Material Handling		
Doosan Corporation Industrial Vehicle		
Komatsu		
Lonking		
Hyundai Heavy Industries		
EP Equipment		
Manitou		
Paletrans Equipment		



Combilift

Hubtex Maschinenbau

Godrej & Boyce

Key Questions Addressed in this Report

What is the 10-year outlook for the global Used Light Load Fully Automatic Forklift market?

What factors are driving Used Light Load Fully Automatic Forklift market growth, globally and by region?

Which technologies are poised for the fastest growth by market and region?

How do Used Light Load Fully Automatic Forklift market opportunities vary by end market size?

How does Used Light Load Fully Automatic Forklift break out type, application?



Contents

The report requires updating with new data and is sent in 48 hours after order is placed.

According to our LPI (LP Information) latest study, the global Used Light Load Fully Automatic Forklift market size was valued at US\$ million in 2022. With growing demand in downstream market, the Used Light Load Fully Automatic Forklift is forecast to a readjusted size of US\$ million by 2029 with a CAGR of % during review period.

The research report highlights the growth potential of the global Used Light Load Fully Automatic Forklift market. Used Light Load Fully Automatic Forklift are expected to show stable growth in the future market. However, product differentiation, reducing costs, and supply chain optimization remain crucial for the widespread adoption of Used Light Load Fully Automatic Forklift. Market players need to invest in research and development, forge strategic partnerships, and align their offerings with evolving consumer preferences to capitalize on the immense opportunities presented by the Used Light Load Fully Automatic Forklift market.

Key Features:

The report on Used Light Load Fully Automatic Forklift market reflects various aspects and provide valuable insights into the industry.

Market Size and Growth: The research report provide an overview of the current size and growth of the Used Light Load Fully Automatic Forklift market. It may include historical data, market segmentation by Type (e.g., Class 1, Class 2), and regional breakdowns.

Market Drivers and Challenges: The report can identify and analyse the factors driving the growth of the Used Light Load Fully Automatic Forklift market, such as government regulations, environmental concerns, technological advancements, and changing consumer preferences. It can also highlight the challenges faced by the industry, including infrastructure limitations, range anxiety, and high upfront costs.

Competitive Landscape: The research report provides analysis of the competitive landscape within the Used Light Load Fully Automatic Forklift market. It includes profiles of key players, their market share, strategies, and product offerings. The report can also highlight emerging players and their potential impact on the market.



Technological Developments: The research report can delve into the latest technological developments in the Used Light Load Fully Automatic Forklift industry. This include advancements in Used Light Load Fully Automatic Forklift technology, Used Light Load Fully Automatic Forklift new entrants, Used Light Load Fully Automatic Forklift new investment, and other innovations that are shaping the future of Used Light Load Fully Automatic Forklift.

Downstream Procumbent Preference: The report can shed light on customer procumbent behaviour and adoption trends in the Used Light Load Fully Automatic Forklift market. It includes factors influencing customer 'purchasing decisions, preferences for Used Light Load Fully Automatic Forklift product.

Government Policies and Incentives: The research report analyse the impact of government policies and incentives on the Used Light Load Fully Automatic Forklift market. This may include an assessment of regulatory frameworks, subsidies, tax incentives, and other measures aimed at promoting Used Light Load Fully Automatic Forklift market. The report also evaluates the effectiveness of these policies in driving market growth.

Environmental Impact and Sustainability: The research report assess the environmental impact and sustainability aspects of the Used Light Load Fully Automatic Forklift market.

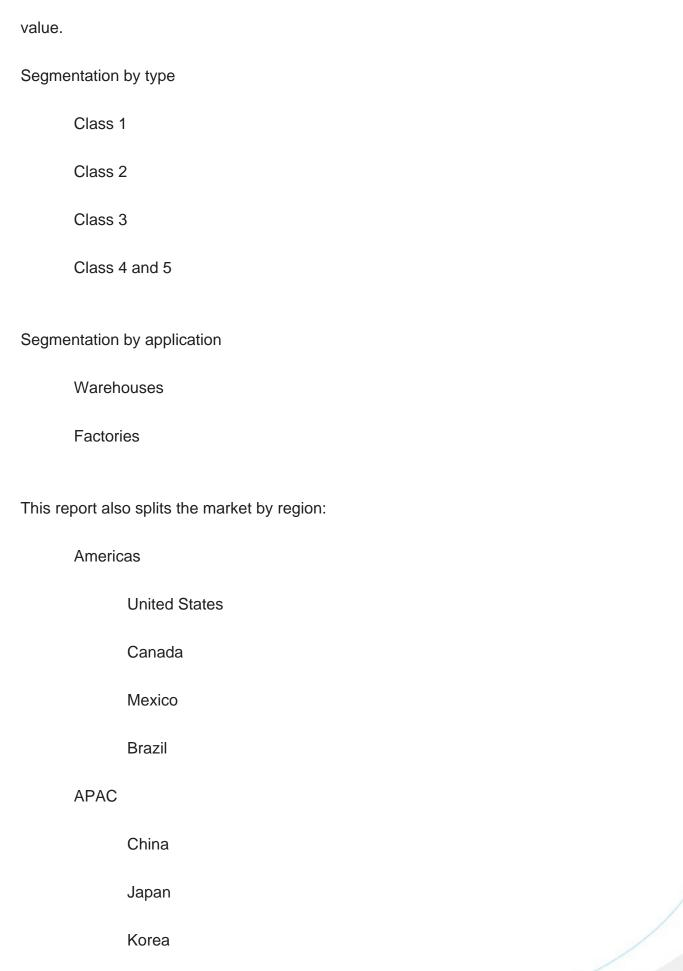
Market Forecasts and Future Outlook: Based on the analysis conducted, the research report provide market forecasts and outlook for the Used Light Load Fully Automatic Forklift industry. This includes projections of market size, growth rates, regional trends, and predictions on technological advancements and policy developments.

Recommendations and Opportunities: The report conclude with recommendations for industry stakeholders, policymakers, and investors. It highlights potential opportunities for market players to capitalize on emerging trends, overcome challenges, and contribute to the growth and development of the Used Light Load Fully Automatic Forklift market.


Market Segmentation:

Used Light Load Fully Automatic Forklift market is split by Type and by Application. For the period 2018-2029, the growth among segments provides accurate calculations and forecasts for consumption value by Type, and by Application in terms of volume and







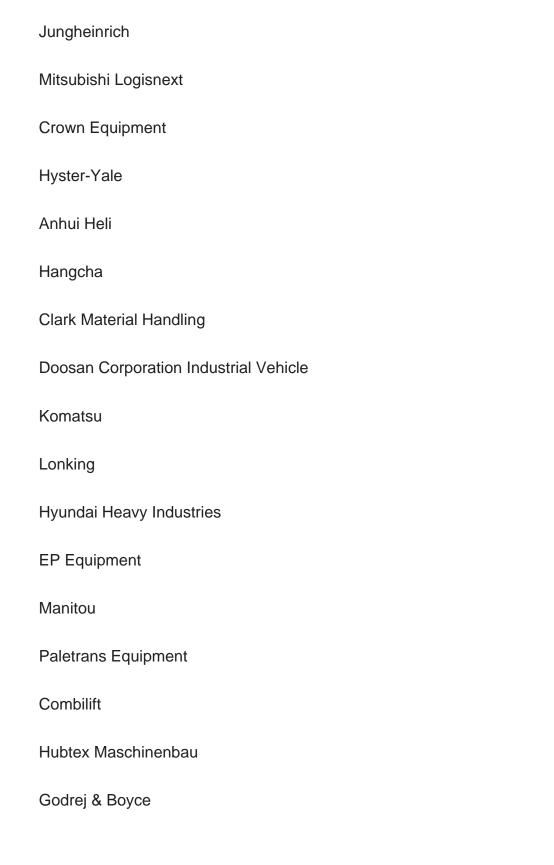


The below companies that are profiled have been selected based on inputs gathered from primary experts and analyzing the company's coverage, product portfolio, its market penetration.

Toyota

Kion





Key Questions Addressed in this Report

What is the 10-year outlook for the global Used Light Load Fully Automatic Forklift



market?

What factors are driving Used Light Load Fully Automatic Forklift market growth, globally and by region?

Which technologies are poised for the fastest growth by market and region?

How do Used Light Load Fully Automatic Forklift market opportunities vary by end market size?

How does Used Light Load Fully Automatic Forklift break out type, application?



List Of Tables

LIST OF TABLES

Table 1. Used Light Load Fully Automatic Forklift Annual Sales CAGR by Geographic Region (2018, 2022 & 2029) & (\$ millions)

Table 2. Used Light Load Fully Automatic Forklift Annual Sales CAGR by

Country/Region (2018, 2022 & 2029) & (\$ millions)

Table 3. Major Players of Class 1

Table 4. Major Players of Class 2

Table 5. Major Players of Class 3

Table 6. Major Players of Class 4 and 5

Table 7. Global Used Light Load Fully Automatic Forklift Sales by Type (2018-2023) & (K Units)

Table 8. Global Used Light Load Fully Automatic Forklift Sales Market Share by Type (2018-2023)

Table 9. Global Used Light Load Fully Automatic Forklift Revenue by Type (2018-2023) & (\$ million)

Table 10. Global Used Light Load Fully Automatic Forklift Revenue Market Share by Type (2018-2023)

Table 11. Global Used Light Load Fully Automatic Forklift Sale Price by Type (2018-2023) & (US\$/Unit)

Table 12. Global Used Light Load Fully Automatic Forklift Sales by Application (2018-2023) & (K Units)

Table 13. Global Used Light Load Fully Automatic Forklift Sales Market Share by Application (2018-2023)

Table 14. Global Used Light Load Fully Automatic Forklift Revenue by Application (2018-2023)

Table 15. Global Used Light Load Fully Automatic Forklift Revenue Market Share by Application (2018-2023)

Table 16. Global Used Light Load Fully Automatic Forklift Sale Price by Application (2018-2023) & (US\$/Unit)

Table 17. Global Used Light Load Fully Automatic Forklift Sales by Company (2018-2023) & (K Units)

Table 18. Global Used Light Load Fully Automatic Forklift Sales Market Share by Company (2018-2023)

Table 19. Global Used Light Load Fully Automatic Forklift Revenue by Company (2018-2023) (\$ Millions)

Table 20. Global Used Light Load Fully Automatic Forklift Revenue Market Share by



Company (2018-2023)

Table 21. Global Used Light Load Fully Automatic Forklift Sale Price by Company (2018-2023) & (US\$/Unit)

Table 22. Key Manufacturers Used Light Load Fully Automatic Forklift Producing Area Distribution and Sales Area

Table 23. Players Used Light Load Fully Automatic Forklift Products Offered

Table 24. Used Light Load Fully Automatic Forklift Concentration Ratio (CR3, CR5 and CR10) & (2018-2023)

Table 25. New Products and Potential Entrants

Table 26. Mergers & Acquisitions, Expansion

Table 27. Global Used Light Load Fully Automatic Forklift Sales by Geographic Region (2018-2023) & (K Units)

Table 28. Global Used Light Load Fully Automatic Forklift Sales Market Share Geographic Region (2018-2023)

Table 29. Global Used Light Load Fully Automatic Forklift Revenue by Geographic Region (2018-2023) & (\$ millions)

Table 30. Global Used Light Load Fully Automatic Forklift Revenue Market Share by Geographic Region (2018-2023)

Table 31. Global Used Light Load Fully Automatic Forklift Sales by Country/Region (2018-2023) & (K Units)

Table 32. Global Used Light Load Fully Automatic Forklift Sales Market Share by Country/Region (2018-2023)

Table 33. Global Used Light Load Fully Automatic Forklift Revenue by Country/Region (2018-2023) & (\$ millions)

Table 34. Global Used Light Load Fully Automatic Forklift Revenue Market Share by Country/Region (2018-2023)

Table 35. Americas Used Light Load Fully Automatic Forklift Sales by Country (2018-2023) & (K Units)

Table 36. Americas Used Light Load Fully Automatic Forklift Sales Market Share by Country (2018-2023)

Table 37. Americas Used Light Load Fully Automatic Forklift Revenue by Country (2018-2023) & (\$ Millions)

Table 38. Americas Used Light Load Fully Automatic Forklift Revenue Market Share by Country (2018-2023)

Table 39. Americas Used Light Load Fully Automatic Forklift Sales by Type (2018-2023) & (K Units)

Table 40. Americas Used Light Load Fully Automatic Forklift Sales by Application (2018-2023) & (K Units)

Table 41. APAC Used Light Load Fully Automatic Forklift Sales by Region (2018-2023)



& (K Units)

Table 42. APAC Used Light Load Fully Automatic Forklift Sales Market Share by Region (2018-2023)

Table 43. APAC Used Light Load Fully Automatic Forklift Revenue by Region (2018-2023) & (\$ Millions)

Table 44. APAC Used Light Load Fully Automatic Forklift Revenue Market Share by Region (2018-2023)

Table 45. APAC Used Light Load Fully Automatic Forklift Sales by Type (2018-2023) & (K Units)

Table 46. APAC Used Light Load Fully Automatic Forklift Sales by Application (2018-2023) & (K Units)

Table 47. Europe Used Light Load Fully Automatic Forklift Sales by Country (2018-2023) & (K Units)

Table 48. Europe Used Light Load Fully Automatic Forklift Sales Market Share by Country (2018-2023)

Table 49. Europe Used Light Load Fully Automatic Forklift Revenue by Country (2018-2023) & (\$ Millions)

Table 50. Europe Used Light Load Fully Automatic Forklift Revenue Market Share by Country (2018-2023)

Table 51. Europe Used Light Load Fully Automatic Forklift Sales by Type (2018-2023) & (K Units)

Table 52. Europe Used Light Load Fully Automatic Forklift Sales by Application (2018-2023) & (K Units)

Table 53. Middle East & Africa Used Light Load Fully Automatic Forklift Sales by Country (2018-2023) & (K Units)

Table 54. Middle East & Africa Used Light Load Fully Automatic Forklift Sales Market Share by Country (2018-2023)

Table 55. Middle East & Africa Used Light Load Fully Automatic Forklift Revenue by Country (2018-2023) & (\$ Millions)

Table 56. Middle East & Africa Used Light Load Fully Automatic Forklift Revenue Market Share by Country (2018-2023)

Table 57. Middle East & Africa Used Light Load Fully Automatic Forklift Sales by Type (2018-2023) & (K Units)

Table 58. Middle East & Africa Used Light Load Fully Automatic Forklift Sales by Application (2018-2023) & (K Units)

Table 59. Key Market Drivers & Growth Opportunities of Used Light Load Fully Automatic Forklift

Table 60. Key Market Challenges & Risks of Used Light Load Fully Automatic Forklift Table 61. Key Industry Trends of Used Light Load Fully Automatic Forklift



- Table 62. Used Light Load Fully Automatic Forklift Raw Material
- Table 63. Key Suppliers of Raw Materials
- Table 64. Used Light Load Fully Automatic Forklift Distributors List
- Table 65. Used Light Load Fully Automatic Forklift Customer List
- Table 66. Global Used Light Load Fully Automatic Forklift Sales Forecast by Region (2024-2029) & (K Units)
- Table 67. Global Used Light Load Fully Automatic Forklift Revenue Forecast by Region (2024-2029) & (\$ millions)
- Table 68. Americas Used Light Load Fully Automatic Forklift Sales Forecast by Country (2024-2029) & (K Units)
- Table 69. Americas Used Light Load Fully Automatic Forklift Revenue Forecast by Country (2024-2029) & (\$ millions)
- Table 70. APAC Used Light Load Fully Automatic Forklift Sales Forecast by Region (2024-2029) & (K Units)
- Table 71. APAC Used Light Load Fully Automatic Forklift Revenue Forecast by Region (2024-2029) & (\$ millions)
- Table 72. Europe Used Light Load Fully Automatic Forklift Sales Forecast by Country (2024-2029) & (K Units)
- Table 73. Europe Used Light Load Fully Automatic Forklift Revenue Forecast by Country (2024-2029) & (\$ millions)
- Table 74. Middle East & Africa Used Light Load Fully Automatic Forklift Sales Forecast by Country (2024-2029) & (K Units)
- Table 75. Middle East & Africa Used Light Load Fully Automatic Forklift Revenue Forecast by Country (2024-2029) & (\$ millions)
- Table 76. Global Used Light Load Fully Automatic Forklift Sales Forecast by Type (2024-2029) & (K Units)
- Table 77. Global Used Light Load Fully Automatic Forklift Revenue Forecast by Type (2024-2029) & (\$ Millions)
- Table 78. Global Used Light Load Fully Automatic Forklift Sales Forecast by Application (2024-2029) & (K Units)
- Table 79. Global Used Light Load Fully Automatic Forklift Revenue Forecast by Application (2024-2029) & (\$ Millions)
- Table 80. Toyota Basic Information, Used Light Load Fully Automatic Forklift Manufacturing Base, Sales Area and Its Competitors
- Table 81. Toyota Used Light Load Fully Automatic Forklift Product Portfolios and Specifications
- Table 82. Toyota Used Light Load Fully Automatic Forklift Sales (K Units), Revenue (\$ Million), Price (US\$/Unit) and Gross Margin (2018-2023)
- Table 83. Toyota Main Business



Table 84. Toyota Latest Developments

Table 85. Kion Basic Information, Used Light Load Fully Automatic Forklift

Manufacturing Base, Sales Area and Its Competitors

Table 86. Kion Used Light Load Fully Automatic Forklift Product Portfolios and Specifications

Table 87. Kion Used Light Load Fully Automatic Forklift Sales (K Units), Revenue (\$ Million), Price (US\$/Unit) and Gross Margin (2018-2023)

Table 88. Kion Main Business

Table 89. Kion Latest Developments

Table 90. Jungheinrich Basic Information, Used Light Load Fully Automatic Forklift Manufacturing Base, Sales Area and Its Competitors

Table 91. Jungheinrich Used Light Load Fully Automatic Forklift Product Portfolios and Specifications

Table 92. Jungheinrich Used Light Load Fully Automatic Forklift Sales (K Units),

Revenue (\$ Million), Price (US\$/Unit) and Gross Margin (2018-2023)

Table 93. Jungheinrich Main Business

Table 94. Jungheinrich Latest Developments

Table 95. Mitsubishi Logisnext Basic Information, Used Light Load Fully Automatic

Forklift Manufacturing Base, Sales Area and Its Competitors

Table 96. Mitsubishi Logisnext Used Light Load Fully Automatic Forklift Product

Portfolios and Specifications

Table 97. Mitsubishi Logisnext Used Light Load Fully Automatic Forklift Sales (K Units),

Revenue (\$ Million), Price (US\$/Unit) and Gross Margin (2018-2023)

Table 98. Mitsubishi Logisnext Main Business

Table 99. Mitsubishi Logisnext Latest Developments

Table 100. Crown Equipment Basic Information, Used Light Load Fully Automatic

Forklift Manufacturing Base, Sales Area and Its Competitors

Table 101. Crown Equipment Used Light Load Fully Automatic Forklift Product

Portfolios and Specifications

Table 102. Crown Equipment Used Light Load Fully Automatic Forklift Sales (K Units),

Revenue (\$ Million), Price (US\$/Unit) and Gross Margin (2018-2023)

Table 103. Crown Equipment Main Business

Table 104. Crown Equipment Latest Developments

Table 105. Hyster-Yale Basic Information, Used Light Load Fully Automatic Forklift

Manufacturing Base, Sales Area and Its Competitors

Table 106. Hyster-Yale Used Light Load Fully Automatic Forklift Product Portfolios and Specifications

Table 107. Hyster-Yale Used Light Load Fully Automatic Forklift Sales (K Units),

Revenue (\$ Million), Price (US\$/Unit) and Gross Margin (2018-2023)



- Table 108. Hyster-Yale Main Business
- Table 109. Hyster-Yale Latest Developments
- Table 110. Anhui Heli Basic Information, Used Light Load Fully Automatic Forklift

Manufacturing Base, Sales Area and Its Competitors

Table 111. Anhui Heli Used Light Load Fully Automatic Forklift Product Portfolios and Specifications

Table 112. Anhui Heli Used Light Load Fully Automatic Forklift Sales (K Units),

Revenue (\$ Million), Price (US\$/Unit) and Gross Margin (2018-2023)

- Table 113. Anhui Heli Main Business
- Table 114. Anhui Heli Latest Developments
- Table 115. Hangcha Basic Information, Used Light Load Fully Automatic Forklift Manufacturing Base, Sales Area and Its Competitors
- Table 116. Hangcha Used Light Load Fully Automatic Forklift Product Portfolios and Specifications
- Table 117. Hangcha Used Light Load Fully Automatic Forklift Sales (K Units), Revenue (\$ Million), Price (US\$/Unit) and Gross Margin (2018-2023)
- Table 118. Hangcha Main Business
- Table 119. Hangcha Latest Developments
- Table 120. Clark Material Handling Basic Information, Used Light Load Fully Automatic Forklift Manufacturing Base, Sales Area and Its Competitors
- Table 121. Clark Material Handling Used Light Load Fully Automatic Forklift Product Portfolios and Specifications
- Table 122. Clark Material Handling Used Light Load Fully Automatic Forklift Sales (K Units), Revenue (\$ Million), Price (US\$/Unit) and Gross Margin (2018-2023)
- Table 123. Clark Material Handling Main Business
- Table 124. Clark Material Handling Latest Developments
- Table 125. Doosan Corporation Industrial Vehicle Basic Information, Used Light Load Fully Automatic Forklift Manufacturing Base, Sales Area and Its Competitors
- Table 126. Doosan Corporation Industrial Vehicle Used Light Load Fully Automatic Forklift Product Portfolios and Specifications
- Table 127. Doosan Corporation Industrial Vehicle Used Light Load Fully Automatic Forklift Sales (K Units), Revenue (\$ Million), Price (US\$/Unit) and Gross Margin (2018-2023)
- Table 128. Doosan Corporation Industrial Vehicle Main Business
- Table 129. Doosan Corporation Industrial Vehicle Latest Developments
- Table 130. Komatsu Basic Information, Used Light Load Fully Automatic Forklift Manufacturing Base, Sales Area and Its Competitors
- Table 131. Komatsu Used Light Load Fully Automatic Forklift Product Portfolios and Specifications



Table 132. Komatsu Used Light Load Fully Automatic Forklift Sales (K Units), Revenue (\$ Million), Price (US\$/Unit) and Gross Margin (2018-2023)

Table 133. Komatsu Main Business

Table 134. Komatsu Latest Developments

Table 135. Lonking Basic Information, Used Light Load Fully Automatic Forklift Manufacturing Base, Sales Area and Its Competitors

Table 136. Lonking Used Light Load Fully Automatic Forklift Product Portfolios and Specifications

Table 137. Lonking Used Light Load Fully Automatic Forklift Sales (K Units), Revenue (\$ Million), Price (US\$/Unit) and Gross Margin (2018-2023)

Table 138. Lonking Main Business

Table 139. Lonking Latest Developments

Table 140. Hyundai Heavy Industries Basic Information, Used Light Load Fully

Automatic Forklift Manufacturing Base, Sales Area and Its Competitors

Table 141. Hyundai Heavy Industries Used Light Load Fully Automatic Forklift Product Portfolios and Specifications

Table 142. Hyundai Heavy Industries Used Light Load Fully Automatic Forklift Sales (K Units), Revenue (\$ Million), Price (US\$/Unit) and Gross Margin (2018-2023)

Table 143. Hyundai Heavy Industries Main Business

Table 144. Hyundai Heavy Industries Latest Developments

Table 145. EP Equipment Basic Information, Used Light Load Fully Automatic Forklift Manufacturing Base, Sales Area and Its Competitors

Table 146. EP Equipment Used Light Load Fully Automatic Forklift Product Portfolios and Specifications

Table 147. EP Equipment Used Light Load Fully Automatic Forklift Sales (K Units), Revenue (\$ Million), Price (US\$/Unit) and Gross Margin (2018-2023)

Table 148. EP Equipment Main Business

Table 149. EP Equipment Latest Developments

Table 150. Manitou Basic Information, Used Light Load Fully Automatic Forklift Manufacturing Base, Sales Area and Its Competitors

Table 151. Manitou Used Light Load Fully Automatic Forklift Product Portfolios and Specifications

Table 152. Manitou Used Light Load Fully Automatic Forklift Sales (K Units), Revenue (\$ Million), Price (US\$/Unit) and Gross Margin (2018-2023)

Table 153. Manitou Main Business

Table 154. Manitou Latest Developments

Table 155. Paletrans Equipment Basic Information, Used Light Load Fully Automatic Forklift Manufacturing Base, Sales Area and Its Competitors

Table 156. Paletrans Equipment Used Light Load Fully Automatic Forklift Product



Portfolios and Specifications

Table 157. Paletrans Equipment Used Light Load Fully Automatic Forklift Sales (K

Units), Revenue (\$ Million), Price (US\$/Unit) and Gross Margin (2018-2023)

Table 158. Paletrans Equipment Main Business

Table 159. Paletrans Equipment Latest Developments

Table 160. Combilift Basic Information, Used Light Load Fully Automatic Forklift

Manufacturing Base, Sales Area and Its Competitors

Table 161. Combilift Used Light Load Fully Automatic Forklift Product Portfolios and

Specifications

Table 162. Combilift Used Light Load Fully Automatic Forklift Sales (K Units), Revenue

(\$ Million), Price (US\$/Unit) and Gross Margin (2018-2023)

Table 163. Combilift Main Business

Table 164. Combilift Latest Developments

Table 165. Hubtex Maschinenbau Basic Information, Used Light Load Fully Automatic

Forklift Manufacturing Base, Sales Area and Its Competitors

Table 166. Hubtex Maschinenbau Used Light Load Fully Automatic Forklift Product

Portfolios and Specifications

Table 167. Hubtex Maschinenbau Used Light Load Fully Automatic Forklift Sales (K

Units), Revenue (\$ Million), Price (US\$/Unit) and Gross Margin (2018-2023)

Table 168. Hubtex Maschinenbau Main Business

Table 169. Hubtex Maschinenbau Latest Developments

Table 170. Godrej & Boyce Basic Information, Used Light Load Fully Automatic Forklift

Manufacturing Base, Sales Area and Its Competitors

Table 171. Godrej & Boyce Used Light Load Fully Automatic Forklift Product Portfolios

and Specifications

Table 172. Godrej & Boyce Used Light Load Fully Automatic Forklift Sales (K Units),

Revenue (\$ Million), Price (US\$/Unit) and Gross Margin (2018-2023)

Table 173. Godrej & Boyce Main Business

Table 174. Godrej & Boyce Latest Developments



List Of Figures

LIST OF FIGURES

- Figure 1. Picture of Used Light Load Fully Automatic Forklift
- Figure 2. Used Light Load Fully Automatic Forklift Report Years Considered
- Figure 3. Research Objectives
- Figure 4. Research Methodology
- Figure 5. Research Process and Data Source
- Figure 6. Global Used Light Load Fully Automatic Forklift Sales Growth Rate 2018-2029 (K Units)
- Figure 7. Global Used Light Load Fully Automatic Forklift Revenue Growth Rate 2018-2029 (\$ Millions)
- Figure 8. Used Light Load Fully Automatic Forklift Sales by Region (2018, 2022 & 2029) & (\$ Millions)
- Figure 9. Product Picture of Class 1
- Figure 10. Product Picture of Class 2
- Figure 11. Product Picture of Class 3
- Figure 12. Product Picture of Class 4 and 5
- Figure 13. Global Used Light Load Fully Automatic Forklift Sales Market Share by Type in 2022
- Figure 14. Global Used Light Load Fully Automatic Forklift Revenue Market Share by Type (2018-2023)
- Figure 15. Used Light Load Fully Automatic Forklift Consumed in Warehouses
- Figure 16. Global Used Light Load Fully Automatic Forklift Market: Warehouses (2018-2023) & (K Units)
- Figure 17. Used Light Load Fully Automatic Forklift Consumed in Factories
- Figure 18. Global Used Light Load Fully Automatic Forklift Market: Factories (2018-2023) & (K Units)
- Figure 19. Global Used Light Load Fully Automatic Forklift Sales Market Share by Application (2022)
- Figure 20. Global Used Light Load Fully Automatic Forklift Revenue Market Share by Application in 2022
- Figure 21. Used Light Load Fully Automatic Forklift Sales Market by Company in 2022 (K Units)
- Figure 22. Global Used Light Load Fully Automatic Forklift Sales Market Share by Company in 2022
- Figure 23. Used Light Load Fully Automatic Forklift Revenue Market by Company in 2022 (\$ Million)



- Figure 24. Global Used Light Load Fully Automatic Forklift Revenue Market Share by Company in 2022
- Figure 25. Global Used Light Load Fully Automatic Forklift Sales Market Share by Geographic Region (2018-2023)
- Figure 26. Global Used Light Load Fully Automatic Forklift Revenue Market Share by Geographic Region in 2022
- Figure 27. Americas Used Light Load Fully Automatic Forklift Sales 2018-2023 (K Units)
- Figure 28. Americas Used Light Load Fully Automatic Forklift Revenue 2018-2023 (\$ Millions)
- Figure 29. APAC Used Light Load Fully Automatic Forklift Sales 2018-2023 (K Units)
- Figure 30. APAC Used Light Load Fully Automatic Forklift Revenue 2018-2023 (\$ Millions)
- Figure 31. Europe Used Light Load Fully Automatic Forklift Sales 2018-2023 (K Units)
- Figure 32. Europe Used Light Load Fully Automatic Forklift Revenue 2018-2023 (\$ Millions)
- Figure 33. Middle East & Africa Used Light Load Fully Automatic Forklift Sales 2018-2023 (K Units)
- Figure 34. Middle East & Africa Used Light Load Fully Automatic Forklift Revenue 2018-2023 (\$ Millions)
- Figure 35. Americas Used Light Load Fully Automatic Forklift Sales Market Share by Country in 2022
- Figure 36. Americas Used Light Load Fully Automatic Forklift Revenue Market Share by Country in 2022
- Figure 37. Americas Used Light Load Fully Automatic Forklift Sales Market Share by Type (2018-2023)
- Figure 38. Americas Used Light Load Fully Automatic Forklift Sales Market Share by Application (2018-2023)
- Figure 39. United States Used Light Load Fully Automatic Forklift Revenue Growth 2018-2023 (\$ Millions)
- Figure 40. Canada Used Light Load Fully Automatic Forklift Revenue Growth 2018-2023 (\$ Millions)
- Figure 41. Mexico Used Light Load Fully Automatic Forklift Revenue Growth 2018-2023 (\$ Millions)
- Figure 42. Brazil Used Light Load Fully Automatic Forklift Revenue Growth 2018-2023 (\$ Millions)
- Figure 43. APAC Used Light Load Fully Automatic Forklift Sales Market Share by Region in 2022
- Figure 44. APAC Used Light Load Fully Automatic Forklift Revenue Market Share by Regions in 2022



Figure 45. APAC Used Light Load Fully Automatic Forklift Sales Market Share by Type (2018-2023)

Figure 46. APAC Used Light Load Fully Automatic Forklift Sales Market Share by Application (2018-2023)

Figure 47. China Used Light Load Fully Automatic Forklift Revenue Growth 2018-2023 (\$ Millions)

Figure 48. Japan Used Light Load Fully Automatic Forklift Revenue Growth 2018-2023 (\$ Millions)

Figure 49. South Korea Used Light Load Fully Automatic Forklift Revenue Growth 2018-2023 (\$ Millions)

Figure 50. Southeast Asia Used Light Load Fully Automatic Forklift Revenue Growth 2018-2023 (\$ Millions)

Figure 51. India Used Light Load Fully Automatic Forklift Revenue Growth 2018-2023 (\$ Millions)

Figure 52. Australia Used Light Load Fully Automatic Forklift Revenue Growth 2018-2023 (\$ Millions)

Figure 53. China Taiwan Used Light Load Fully Automatic Forklift Revenue Growth 2018-2023 (\$ Millions)

Figure 54. Europe Used Light Load Fully Automatic Forklift Sales Market Share by Country in 2022

Figure 55. Europe Used Light Load Fully Automatic Forklift Revenue Market Share by Country in 2022

Figure 56. Europe Used Light Load Fully Automatic Forklift Sales Market Share by Type (2018-2023)

Figure 57. Europe Used Light Load Fully Automatic Forklift Sales Market Share by Application (2018-2023)

Figure 58. Germany Used Light Load Fully Automatic Forklift Revenue Growth 2018-2023 (\$ Millions)

Figure 59. France Used Light Load Fully Automatic Forklift Revenue Growth 2018-2023 (\$ Millions)

Figure 60. UK Used Light Load Fully Automatic Forklift Revenue Growth 2018-2023 (\$ Millions)

Figure 61. Italy Used Light Load Fully Automatic Forklift Revenue Growth 2018-2023 (\$ Millions)

Figure 62. Russia Used Light Load Fully Automatic Forklift Revenue Growth 2018-2023 (\$ Millions)

Figure 63. Middle East & Africa Used Light Load Fully Automatic Forklift Sales Market Share by Country in 2022

Figure 64. Middle East & Africa Used Light Load Fully Automatic Forklift Revenue



Market Share by Country in 2022

Figure 65. Middle East & Africa Used Light Load Fully Automatic Forklift Sales Market Share by Type (2018-2023)

Figure 66. Middle East & Africa Used Light Load Fully Automatic Forklift Sales Market Share by Application (2018-2023)

Figure 67. Egypt Used Light Load Fully Automatic Forklift Revenue Growth 2018-2023 (\$ Millions)

Figure 68. South Africa Used Light Load Fully Automatic Forklift Revenue Growth 2018-2023 (\$ Millions)

Figure 69. Israel Used Light Load Fully Automatic Forklift Revenue Growth 2018-2023 (\$ Millions)

Figure 70. Turkey Used Light Load Fully Automatic Forklift Revenue Growth 2018-2023 (\$ Millions)

Figure 71. GCC Country Used Light Load Fully Automatic Forklift Revenue Growth 2018-2023 (\$ Millions)

Figure 72. Manufacturing Cost Structure Analysis of Used Light Load Fully Automatic Forklift in 2022

Figure 73. Manufacturing Process Analysis of Used Light Load Fully Automatic Forklift

Figure 74. Industry Chain Structure of Used Light Load Fully Automatic Forklift

Figure 75. Channels of Distribution

Figure 76. Global Used Light Load Fully Automatic Forklift Sales Market Forecast by Region (2024-2029)

Figure 77. Global Used Light Load Fully Automatic Forklift Revenue Market Share Forecast by Region (2024-2029)

Figure 78. Global Used Light Load Fully Automatic Forklift Sales Market Share Forecast by Type (2024-2029)

Figure 79. Global Used Light Load Fully Automatic Forklift Revenue Market Share Forecast by Type (2024-2029)

Figure 80. Global Used Light Load Fully Automatic Forklift Sales Market Share Forecast by Application (2024-2029)

Figure 81. Global Used Light Load Fully Automatic Forklift Revenue Market Share Forecast by Application (2024-2029)



I would like to order

Product name: Global Used Light Load Fully Automatic Forklift Market Growth 2023-2029

Product link: https://marketpublishers.com/r/GB125705BB68EN.html

Price: US\$ 3,660.00 (Single User License / Electronic Delivery)

If you want to order Corporate License or Hard Copy, please, contact our Customer

Service:

info@marketpublishers.com

Payment

To pay by Credit Card (Visa, MasterCard, American Express, PayPal), please, click button on product page https://marketpublishers.com/r/GB125705BB68EN.html

To pay by Wire Transfer, please, fill in your contact details in the form below:

First name:	
Last name:	
Email:	
Company:	
Address:	
City:	
Zip code:	
Country:	
Tel:	
Fax:	
Your message:	
	**All fields are required
	Custumer signature

Please, note that by ordering from marketpublishers.com you are agreeing to our Terms & Conditions at https://marketpublishers.com/docs/terms.html

To place an order via fax simply print this form, fill in the information below and fax the completed form to +44 20 7900 3970