

Global Used Automated Guided Forklift Market Growth 2023-2029

https://marketpublishers.com/r/G076A064F9CBEN.html

Date: November 2023

Pages: 138

Price: US\$ 3,660.00 (Single User License)

ID: G076A064F9CBEN

Abstracts

The report requires updating with new data and is sent in 48 hours after order is placed.

According to our LPI (LP Information) latest study, the global Used Automated Guided Forklift market size was valued at US\$ million in 2022. With growing demand in downstream market, the Used Automated Guided Forklift is forecast to a readjusted size of US\$ million by 2029 with a CAGR of % during review period.

The research report highlights the growth potential of the global Used Automated Guided Forklift market. Used Automated Guided Forklift are expected to show stable growth in the future market. However, product differentiation, reducing costs, and supply chain optimization remain crucial for the widespread adoption of Used Automated Guided Forklift. Market players need to invest in research and development, forge strategic partnerships, and align their offerings with evolving consumer preferences to capitalize on the immense opportunities presented by the Used Automated Guided Forklift market.

Key Features:

The report on Used Automated Guided Forklift market reflects various aspects and provide valuable insights into the industry.

Market Size and Growth: The research report provide an overview of the current size and growth of the Used Automated Guided Forklift market. It may include historical data, market segmentation by Type (e.g., Class 1, Class 2), and regional breakdowns.

Market Drivers and Challenges: The report can identify and analyse the factors driving



the growth of the Used Automated Guided Forklift market, such as government regulations, environmental concerns, technological advancements, and changing consumer preferences. It can also highlight the challenges faced by the industry, including infrastructure limitations, range anxiety, and high upfront costs.

Competitive Landscape: The research report provides analysis of the competitive landscape within the Used Automated Guided Forklift market. It includes profiles of key players, their market share, strategies, and product offerings. The report can also highlight emerging players and their potential impact on the market.

Technological Developments: The research report can delve into the latest technological developments in the Used Automated Guided Forklift industry. This include advancements in Used Automated Guided Forklift technology, Used Automated Guided Forklift new entrants, Used Automated Guided Forklift new investment, and other innovations that are shaping the future of Used Automated Guided Forklift.

Downstream Procumbent Preference: The report can shed light on customer procumbent behaviour and adoption trends in the Used Automated Guided Forklift market. It includes factors influencing customer ' purchasing decisions, preferences for Used Automated Guided Forklift product.

Government Policies and Incentives: The research report analyse the impact of government policies and incentives on the Used Automated Guided Forklift market. This may include an assessment of regulatory frameworks, subsidies, tax incentives, and other measures aimed at promoting Used Automated Guided Forklift market. The report also evaluates the effectiveness of these policies in driving market growth.

Environmental Impact and Sustainability: The research report assess the environmental impact and sustainability aspects of the Used Automated Guided Forklift market.

Market Forecasts and Future Outlook: Based on the analysis conducted, the research report provide market forecasts and outlook for the Used Automated Guided Forklift industry. This includes projections of market size, growth rates, regional trends, and predictions on technological advancements and policy developments.

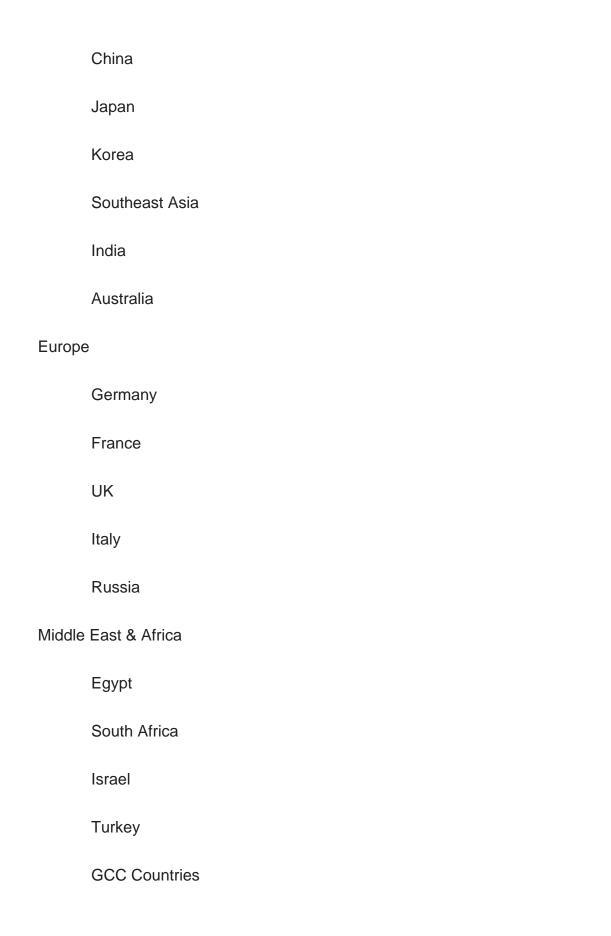
Recommendations and Opportunities: The report conclude with recommendations for industry stakeholders, policymakers, and investors. It highlights potential opportunities for market players to capitalize on emerging trends, overcome challenges, and contribute to the growth and development of the Used Automated Guided Forklift



market.
Market Segmentation:
Used Automated Guided Forklift market is split by Type and by Application. For the period 2018-2029, the growth among segments provides accurate calculations and forecasts for consumption value by Type, and by Application in terms of volume and value.
Segmentation by type
Class 1
Class 2
Class 3
Segmentation by application
Warehouses
Factories
This report also splits the market by region:
Americas
United States
Canada
Mexico
Brazil

APAC





The below companies that are profiled have been selected based on inputs gathered from primary experts and analyzing the company's coverage, product portfolio, its



market penetration.	
Toyota	
Kion	
Jungheinrich	
Mitsubishi Logisnext	
Crown Equipment	
Hyster-Yale	
Anhui Heli	
Hangcha	
Clark Material Handling	
Doosan Corporation Industrial Vehicle	
Komatsu	
Lonking	
Hyundai Heavy Industries	
EP Equipment	
Manitou	
Paletrans Equipment	
Combilift	
Hubtex Maschinenbau	
Godrej & Boyce	



Key Questions Addressed in this Report

What is the 10-year outlook for the global Used Automated Guided Forklift market?

What factors are driving Used Automated Guided Forklift market growth, globally and by region?

Which technologies are poised for the fastest growth by market and region?

How do Used Automated Guided Forklift market opportunities vary by end market size?

How does Used Automated Guided Forklift break out type, application?



Contents

The report requires updating with new data and is sent in 48 hours after order is placed.

According to our LPI (LP Information) latest study, the global Used Automated Guided Forklift market size was valued at US\$ million in 2022. With growing demand in downstream market, the Used Automated Guided Forklift is forecast to a readjusted size of US\$ million by 2029 with a CAGR of % during review period.

The research report highlights the growth potential of the global Used Automated Guided Forklift market. Used Automated Guided Forklift are expected to show stable growth in the future market. However, product differentiation, reducing costs, and supply chain optimization remain crucial for the widespread adoption of Used Automated Guided Forklift. Market players need to invest in research and development, forge strategic partnerships, and align their offerings with evolving consumer preferences to capitalize on the immense opportunities presented by the Used Automated Guided Forklift market.

Key Features:

The report on Used Automated Guided Forklift market reflects various aspects and provide valuable insights into the industry.

Market Size and Growth: The research report provide an overview of the current size and growth of the Used Automated Guided Forklift market. It may include historical data, market segmentation by Type (e.g., Class 1, Class 2), and regional breakdowns.

Market Drivers and Challenges: The report can identify and analyse the factors driving the growth of the Used Automated Guided Forklift market, such as government regulations, environmental concerns, technological advancements, and changing consumer preferences. It can also highlight the challenges faced by the industry, including infrastructure limitations, range anxiety, and high upfront costs.

Competitive Landscape: The research report provides analysis of the competitive landscape within the Used Automated Guided Forklift market. It includes profiles of key players, their market share, strategies, and product offerings. The report can also highlight emerging players and their potential impact on the market.



Technological Developments: The research report can delve into the latest technological developments in the Used Automated Guided Forklift industry. This include advancements in Used Automated Guided Forklift technology, Used Automated Guided Forklift new entrants, Used Automated Guided Forklift new investment, and other innovations that are shaping the future of Used Automated Guided Forklift.

Downstream Procumbent Preference: The report can shed light on customer procumbent behaviour and adoption trends in the Used Automated Guided Forklift market. It includes factors influencing customer ' purchasing decisions, preferences for Used Automated Guided Forklift product.

Government Policies and Incentives: The research report analyse the impact of government policies and incentives on the Used Automated Guided Forklift market. This may include an assessment of regulatory frameworks, subsidies, tax incentives, and other measures aimed at promoting Used Automated Guided Forklift market. The report also evaluates the effectiveness of these policies in driving market growth.

Environmental Impact and Sustainability: The research report assess the environmental impact and sustainability aspects of the Used Automated Guided Forklift market.

Market Forecasts and Future Outlook: Based on the analysis conducted, the research report provide market forecasts and outlook for the Used Automated Guided Forklift industry. This includes projections of market size, growth rates, regional trends, and predictions on technological advancements and policy developments.

Recommendations and Opportunities: The report conclude with recommendations for industry stakeholders, policymakers, and investors. It highlights potential opportunities for market players to capitalize on emerging trends, overcome challenges, and contribute to the growth and development of the Used Automated Guided Forklift market.

Market Segmentation:

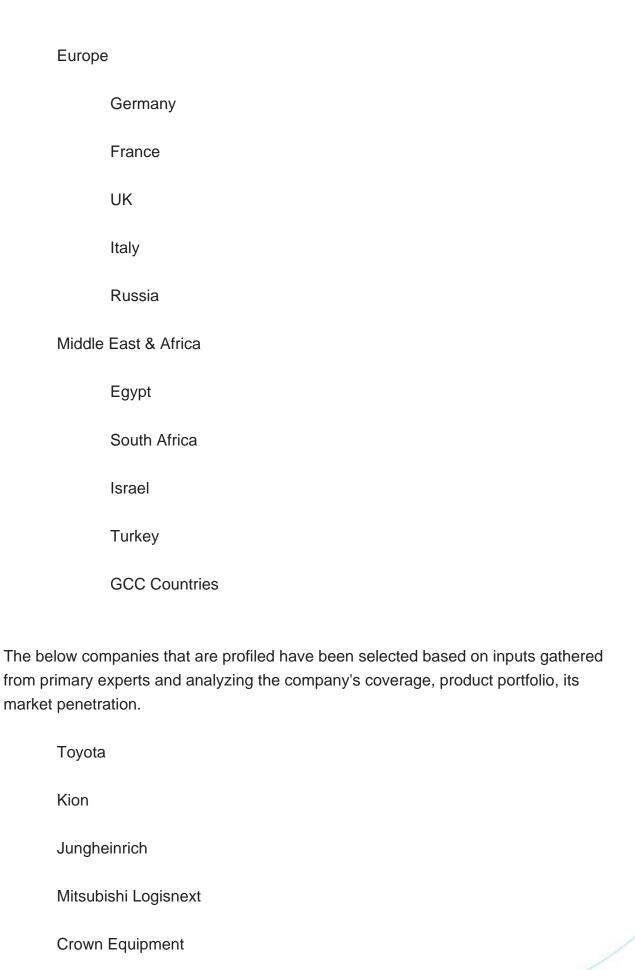
Used Automated Guided Forklift market is split by Type and by Application. For the period 2018-2029, the growth among segments provides accurate calculations and forecasts for consumption value by Type, and by Application in terms of volume and value.

Segmentation by type

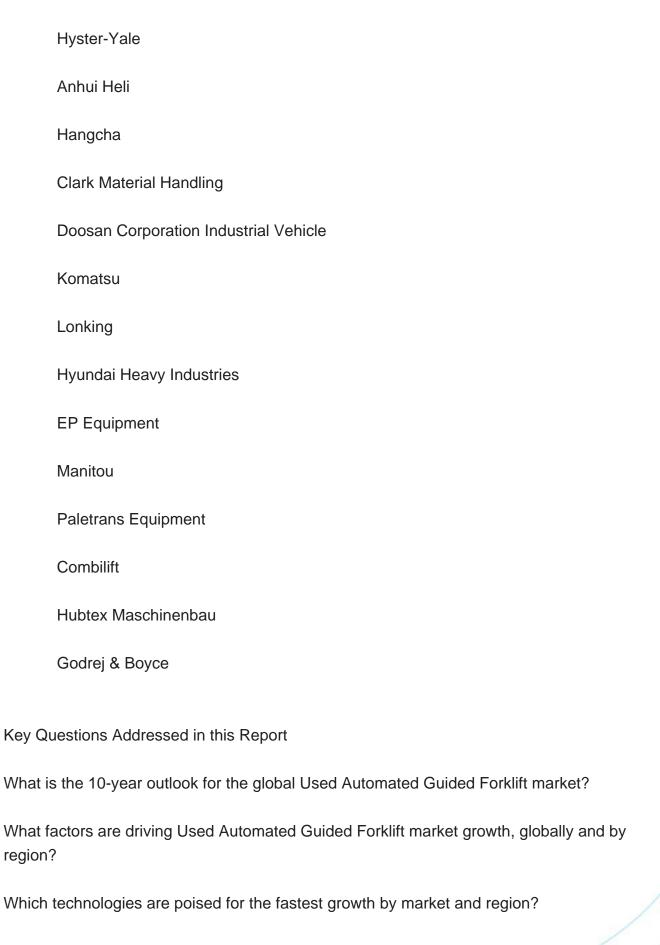


Class ²	1
Class 2	2
Class 3	3
Segmentation	by application
Wareh	ouses
Factori	es
This report als	o splits the market by region:
Americ	as
	United States
	Canada
	Mexico
	Brazil
APAC	
	China
	Japan
	Korea
	Southeast Asia
	India
	Australia











How do Used Automated Guided Forklift market opportunities vary by end market size?

How does Used Automated Guided Forklift break out type, application?



List Of Tables

LIST OF TABLES

- Table 1. Used Automated Guided Forklift Annual Sales CAGR by Geographic Region (2018, 2022 & 2029) & (\$ millions)
- Table 2. Used Automated Guided Forklift Annual Sales CAGR by Country/Region (2018, 2022 & 2029) & (\$ millions)
- Table 3. Major Players of Class 1
- Table 4. Major Players of Class 2
- Table 5. Major Players of Class 3
- Table 6. Global Used Automated Guided Forklift Sales by Type (2018-2023) & (K Units)
- Table 7. Global Used Automated Guided Forklift Sales Market Share by Type (2018-2023)
- Table 8. Global Used Automated Guided Forklift Revenue by Type (2018-2023) & (\$ million)
- Table 9. Global Used Automated Guided Forklift Revenue Market Share by Type (2018-2023)
- Table 10. Global Used Automated Guided Forklift Sale Price by Type (2018-2023) & (US\$/Unit)
- Table 11. Global Used Automated Guided Forklift Sales by Application (2018-2023) & (K Units)
- Table 12. Global Used Automated Guided Forklift Sales Market Share by Application (2018-2023)
- Table 13. Global Used Automated Guided Forklift Revenue by Application (2018-2023)
- Table 14. Global Used Automated Guided Forklift Revenue Market Share by Application (2018-2023)
- Table 15. Global Used Automated Guided Forklift Sale Price by Application (2018-2023) & (US\$/Unit)
- Table 16. Global Used Automated Guided Forklift Sales by Company (2018-2023) & (K Units)
- Table 17. Global Used Automated Guided Forklift Sales Market Share by Company (2018-2023)
- Table 18. Global Used Automated Guided Forklift Revenue by Company (2018-2023) (\$ Millions)
- Table 19. Global Used Automated Guided Forklift Revenue Market Share by Company (2018-2023)
- Table 20. Global Used Automated Guided Forklift Sale Price by Company (2018-2023) & (US\$/Unit)



- Table 21. Key Manufacturers Used Automated Guided Forklift Producing Area Distribution and Sales Area
- Table 22. Players Used Automated Guided Forklift Products Offered
- Table 23. Used Automated Guided Forklift Concentration Ratio (CR3, CR5 and CR10) & (2018-2023)
- Table 24. New Products and Potential Entrants
- Table 25. Mergers & Acquisitions, Expansion
- Table 26. Global Used Automated Guided Forklift Sales by Geographic Region (2018-2023) & (K Units)
- Table 27. Global Used Automated Guided Forklift Sales Market Share Geographic Region (2018-2023)
- Table 28. Global Used Automated Guided Forklift Revenue by Geographic Region (2018-2023) & (\$ millions)
- Table 29. Global Used Automated Guided Forklift Revenue Market Share by Geographic Region (2018-2023)
- Table 30. Global Used Automated Guided Forklift Sales by Country/Region (2018-2023) & (K Units)
- Table 31. Global Used Automated Guided Forklift Sales Market Share by Country/Region (2018-2023)
- Table 32. Global Used Automated Guided Forklift Revenue by Country/Region (2018-2023) & (\$ millions)
- Table 33. Global Used Automated Guided Forklift Revenue Market Share by Country/Region (2018-2023)
- Table 34. Americas Used Automated Guided Forklift Sales by Country (2018-2023) & (K Units)
- Table 35. Americas Used Automated Guided Forklift Sales Market Share by Country (2018-2023)
- Table 36. Americas Used Automated Guided Forklift Revenue by Country (2018-2023) & (\$ Millions)
- Table 37. Americas Used Automated Guided Forklift Revenue Market Share by Country (2018-2023)
- Table 38. Americas Used Automated Guided Forklift Sales by Type (2018-2023) & (K Units)
- Table 39. Americas Used Automated Guided Forklift Sales by Application (2018-2023) & (K Units)
- Table 40. APAC Used Automated Guided Forklift Sales by Region (2018-2023) & (K Units)
- Table 41. APAC Used Automated Guided Forklift Sales Market Share by Region (2018-2023)



- Table 42. APAC Used Automated Guided Forklift Revenue by Region (2018-2023) & (\$ Millions)
- Table 43. APAC Used Automated Guided Forklift Revenue Market Share by Region (2018-2023)
- Table 44. APAC Used Automated Guided Forklift Sales by Type (2018-2023) & (K Units)
- Table 45. APAC Used Automated Guided Forklift Sales by Application (2018-2023) & (K Units)
- Table 46. Europe Used Automated Guided Forklift Sales by Country (2018-2023) & (K Units)
- Table 47. Europe Used Automated Guided Forklift Sales Market Share by Country (2018-2023)
- Table 48. Europe Used Automated Guided Forklift Revenue by Country (2018-2023) & (\$ Millions)
- Table 49. Europe Used Automated Guided Forklift Revenue Market Share by Country (2018-2023)
- Table 50. Europe Used Automated Guided Forklift Sales by Type (2018-2023) & (K Units)
- Table 51. Europe Used Automated Guided Forklift Sales by Application (2018-2023) & (K Units)
- Table 52. Middle East & Africa Used Automated Guided Forklift Sales by Country (2018-2023) & (K Units)
- Table 53. Middle East & Africa Used Automated Guided Forklift Sales Market Share by Country (2018-2023)
- Table 54. Middle East & Africa Used Automated Guided Forklift Revenue by Country (2018-2023) & (\$ Millions)
- Table 55. Middle East & Africa Used Automated Guided Forklift Revenue Market Share by Country (2018-2023)
- Table 56. Middle East & Africa Used Automated Guided Forklift Sales by Type (2018-2023) & (K Units)
- Table 57. Middle East & Africa Used Automated Guided Forklift Sales by Application (2018-2023) & (K Units)
- Table 58. Key Market Drivers & Growth Opportunities of Used Automated Guided Forklift
- Table 59. Key Market Challenges & Risks of Used Automated Guided Forklift
- Table 60. Key Industry Trends of Used Automated Guided Forklift
- Table 61. Used Automated Guided Forklift Raw Material
- Table 62. Key Suppliers of Raw Materials
- Table 63. Used Automated Guided Forklift Distributors List



Table 64. Used Automated Guided Forklift Customer List

Table 65. Global Used Automated Guided Forklift Sales Forecast by Region (2024-2029) & (K Units)

Table 66. Global Used Automated Guided Forklift Revenue Forecast by Region (2024-2029) & (\$ millions)

Table 67. Americas Used Automated Guided Forklift Sales Forecast by Country (2024-2029) & (K Units)

Table 68. Americas Used Automated Guided Forklift Revenue Forecast by Country (2024-2029) & (\$ millions)

Table 69. APAC Used Automated Guided Forklift Sales Forecast by Region (2024-2029) & (K Units)

Table 70. APAC Used Automated Guided Forklift Revenue Forecast by Region (2024-2029) & (\$ millions)

Table 71. Europe Used Automated Guided Forklift Sales Forecast by Country (2024-2029) & (K Units)

Table 72. Europe Used Automated Guided Forklift Revenue Forecast by Country (2024-2029) & (\$ millions)

Table 73. Middle East & Africa Used Automated Guided Forklift Sales Forecast by Country (2024-2029) & (K Units)

Table 74. Middle East & Africa Used Automated Guided Forklift Revenue Forecast by Country (2024-2029) & (\$ millions)

Table 75. Global Used Automated Guided Forklift Sales Forecast by Type (2024-2029) & (K Units)

Table 76. Global Used Automated Guided Forklift Revenue Forecast by Type (2024-2029) & (\$ Millions)

Table 77. Global Used Automated Guided Forklift Sales Forecast by Application (2024-2029) & (K Units)

Table 78. Global Used Automated Guided Forklift Revenue Forecast by Application (2024-2029) & (\$ Millions)

Table 79. Toyota Basic Information, Used Automated Guided Forklift Manufacturing Base, Sales Area and Its Competitors

Table 80. Toyota Used Automated Guided Forklift Product Portfolios and Specifications

Table 81. Toyota Used Automated Guided Forklift Sales (K Units), Revenue (\$ Million),

Price (US\$/Unit) and Gross Margin (2018-2023)

Table 82. Toyota Main Business

Table 83. Toyota Latest Developments

Table 84. Kion Basic Information, Used Automated Guided Forklift Manufacturing Base, Sales Area and Its Competitors

Table 85. Kion Used Automated Guided Forklift Product Portfolios and Specifications



Table 86. Kion Used Automated Guided Forklift Sales (K Units), Revenue (\$ Million),

Price (US\$/Unit) and Gross Margin (2018-2023)

Table 87. Kion Main Business

Table 88. Kion Latest Developments

Table 89. Jungheinrich Basic Information, Used Automated Guided Forklift

Manufacturing Base, Sales Area and Its Competitors

Table 90. Jungheinrich Used Automated Guided Forklift Product Portfolios and

Specifications

Table 91. Jungheinrich Used Automated Guided Forklift Sales (K Units), Revenue (\$

Million), Price (US\$/Unit) and Gross Margin (2018-2023)

Table 92. Jungheinrich Main Business

Table 93. Jungheinrich Latest Developments

Table 94. Mitsubishi Logisnext Basic Information, Used Automated Guided Forklift

Manufacturing Base, Sales Area and Its Competitors

Table 95. Mitsubishi Logisnext Used Automated Guided Forklift Product Portfolios and

Specifications

Table 96. Mitsubishi Logisnext Used Automated Guided Forklift Sales (K Units),

Revenue (\$ Million), Price (US\$/Unit) and Gross Margin (2018-2023)

Table 97. Mitsubishi Logisnext Main Business

Table 98. Mitsubishi Logisnext Latest Developments

Table 99. Crown Equipment Basic Information, Used Automated Guided Forklift

Manufacturing Base, Sales Area and Its Competitors

Table 100. Crown Equipment Used Automated Guided Forklift Product Portfolios and

Specifications

Table 101. Crown Equipment Used Automated Guided Forklift Sales (K Units), Revenue

(\$ Million), Price (US\$/Unit) and Gross Margin (2018-2023)

Table 102. Crown Equipment Main Business

Table 103. Crown Equipment Latest Developments

Table 104. Hyster-Yale Basic Information, Used Automated Guided Forklift

Manufacturing Base, Sales Area and Its Competitors

Table 105. Hyster-Yale Used Automated Guided Forklift Product Portfolios and

Specifications

Table 106. Hyster-Yale Used Automated Guided Forklift Sales (K Units), Revenue (\$

Million), Price (US\$/Unit) and Gross Margin (2018-2023)

Table 107. Hyster-Yale Main Business

Table 108. Hyster-Yale Latest Developments

Table 109. Anhui Heli Basic Information, Used Automated Guided Forklift Manufacturing

Base, Sales Area and Its Competitors

Table 110. Anhui Heli Used Automated Guided Forklift Product Portfolios and



Specifications

Table 111. Anhui Heli Used Automated Guided Forklift Sales (K Units), Revenue (\$

Million), Price (US\$/Unit) and Gross Margin (2018-2023)

Table 112. Anhui Heli Main Business

Table 113. Anhui Heli Latest Developments

Table 114. Hangcha Basic Information, Used Automated Guided Forklift Manufacturing

Base, Sales Area and Its Competitors

Table 115. Hangcha Used Automated Guided Forklift Product Portfolios and

Specifications

Table 116. Hangcha Used Automated Guided Forklift Sales (K Units), Revenue (\$

Million), Price (US\$/Unit) and Gross Margin (2018-2023)

Table 117. Hangcha Main Business

Table 118. Hangcha Latest Developments

Table 119. Clark Material Handling Basic Information, Used Automated Guided Forklift

Manufacturing Base, Sales Area and Its Competitors

Table 120. Clark Material Handling Used Automated Guided Forklift Product Portfolios

and Specifications

Table 121. Clark Material Handling Used Automated Guided Forklift Sales (K Units),

Revenue (\$ Million), Price (US\$/Unit) and Gross Margin (2018-2023)

Table 122. Clark Material Handling Main Business

Table 123. Clark Material Handling Latest Developments

Table 124. Doosan Corporation Industrial Vehicle Basic Information, Used Automated

Guided Forklift Manufacturing Base, Sales Area and Its Competitors

Table 125. Doosan Corporation Industrial Vehicle Used Automated Guided Forklift

Product Portfolios and Specifications

Table 126. Doosan Corporation Industrial Vehicle Used Automated Guided Forklift

Sales (K Units), Revenue (\$ Million), Price (US\$/Unit) and Gross Margin (2018-2023)

Table 127. Doosan Corporation Industrial Vehicle Main Business

Table 128. Doosan Corporation Industrial Vehicle Latest Developments

Table 129. Komatsu Basic Information, Used Automated Guided Forklift Manufacturing

Base, Sales Area and Its Competitors

Table 130. Komatsu Used Automated Guided Forklift Product Portfolios and

Specifications

Table 131. Komatsu Used Automated Guided Forklift Sales (K Units), Revenue (\$

Million), Price (US\$/Unit) and Gross Margin (2018-2023)

Table 132. Komatsu Main Business

Table 133. Komatsu Latest Developments

Table 134. Lonking Basic Information, Used Automated Guided Forklift Manufacturing

Base, Sales Area and Its Competitors



Table 135. Lonking Used Automated Guided Forklift Product Portfolios and Specifications

Table 136. Lonking Used Automated Guided Forklift Sales (K Units), Revenue (\$

Million), Price (US\$/Unit) and Gross Margin (2018-2023)

Table 137. Lonking Main Business

Table 138. Lonking Latest Developments

Table 139. Hyundai Heavy Industries Basic Information, Used Automated Guided

Forklift Manufacturing Base, Sales Area and Its Competitors

Table 140. Hyundai Heavy Industries Used Automated Guided Forklift Product

Portfolios and Specifications

Table 141. Hyundai Heavy Industries Used Automated Guided Forklift Sales (K Units),

Revenue (\$ Million), Price (US\$/Unit) and Gross Margin (2018-2023)

Table 142. Hyundai Heavy Industries Main Business

Table 143. Hyundai Heavy Industries Latest Developments

Table 144. EP Equipment Basic Information, Used Automated Guided Forklift

Manufacturing Base, Sales Area and Its Competitors

Table 145. EP Equipment Used Automated Guided Forklift Product Portfolios and Specifications

Table 146. EP Equipment Used Automated Guided Forklift Sales (K Units), Revenue (\$

Million), Price (US\$/Unit) and Gross Margin (2018-2023)

Table 147. EP Equipment Main Business

Table 148. EP Equipment Latest Developments

Table 149. Manitou Basic Information, Used Automated Guided Forklift Manufacturing

Base, Sales Area and Its Competitors

Table 150. Manitou Used Automated Guided Forklift Product Portfolios and

Specifications

Table 151. Manitou Used Automated Guided Forklift Sales (K Units), Revenue (\$

Million), Price (US\$/Unit) and Gross Margin (2018-2023)

Table 152. Manitou Main Business

Table 153. Manitou Latest Developments

Table 154. Paletrans Equipment Basic Information, Used Automated Guided Forklift

Manufacturing Base, Sales Area and Its Competitors

Table 155. Paletrans Equipment Used Automated Guided Forklift Product Portfolios and

Specifications

Table 156. Paletrans Equipment Used Automated Guided Forklift Sales (K Units),

Revenue (\$ Million), Price (US\$/Unit) and Gross Margin (2018-2023)

Table 157. Paletrans Equipment Main Business

Table 158. Paletrans Equipment Latest Developments

Table 159. Combilift Basic Information, Used Automated Guided Forklift Manufacturing



Base, Sales Area and Its Competitors

Table 160. Combilift Used Automated Guided Forklift Product Portfolios and Specifications

Table 161. Combilift Used Automated Guided Forklift Sales (K Units), Revenue (\$ Million), Price (US\$/Unit) and Gross Margin (2018-2023)

Table 162. Combilift Main Business

Table 163. Combilift Latest Developments

Table 164. Hubtex Maschinenbau Basic Information, Used Automated Guided Forklift Manufacturing Base, Sales Area and Its Competitors

Table 165. Hubtex Maschinenbau Used Automated Guided Forklift Product Portfolios and Specifications

Table 166. Hubtex Maschinenbau Used Automated Guided Forklift Sales (K Units),

Revenue (\$ Million), Price (US\$/Unit) and Gross Margin (2018-2023)

Table 167. Hubtex Maschinenbau Main Business

Table 168. Hubtex Maschinenbau Latest Developments

Table 169. Godrej & Boyce Basic Information, Used Automated Guided Forklift Manufacturing Base, Sales Area and Its Competitors

Table 170. Godrej & Boyce Used Automated Guided Forklift Product Portfolios and Specifications

Table 171. Godrej & Boyce Used Automated Guided Forklift Sales (K Units), Revenue (\$ Million), Price (US\$/Unit) and Gross Margin (2018-2023)

Table 172. Godrej & Boyce Main Business

Table 173. Godrej & Boyce Latest Developments



List Of Figures

LIST OF FIGURES

- Figure 1. Picture of Used Automated Guided Forklift
- Figure 2. Used Automated Guided Forklift Report Years Considered
- Figure 3. Research Objectives
- Figure 4. Research Methodology
- Figure 5. Research Process and Data Source
- Figure 6. Global Used Automated Guided Forklift Sales Growth Rate 2018-2029 (K Units)
- Figure 7. Global Used Automated Guided Forklift Revenue Growth Rate 2018-2029 (\$ Millions)
- Figure 8. Used Automated Guided Forklift Sales by Region (2018, 2022 & 2029) & (\$ Millions)
- Figure 9. Product Picture of Class 1
- Figure 10. Product Picture of Class 2
- Figure 11. Product Picture of Class 3
- Figure 12. Global Used Automated Guided Forklift Sales Market Share by Type in 2022
- Figure 13. Global Used Automated Guided Forklift Revenue Market Share by Type (2018-2023)
- Figure 14. Used Automated Guided Forklift Consumed in Warehouses
- Figure 15. Global Used Automated Guided Forklift Market: Warehouses (2018-2023) & (K Units)
- Figure 16. Used Automated Guided Forklift Consumed in Factories
- Figure 17. Global Used Automated Guided Forklift Market: Factories (2018-2023) & (K Units)
- Figure 18. Global Used Automated Guided Forklift Sales Market Share by Application (2022)
- Figure 19. Global Used Automated Guided Forklift Revenue Market Share by Application in 2022
- Figure 20. Used Automated Guided Forklift Sales Market by Company in 2022 (K Units)
- Figure 21. Global Used Automated Guided Forklift Sales Market Share by Company in 2022
- Figure 22. Used Automated Guided Forklift Revenue Market by Company in 2022 (\$ Million)
- Figure 23. Global Used Automated Guided Forklift Revenue Market Share by Company in 2022
- Figure 24. Global Used Automated Guided Forklift Sales Market Share by Geographic



Region (2018-2023)

Figure 25. Global Used Automated Guided Forklift Revenue Market Share by Geographic Region in 2022

Figure 26. Americas Used Automated Guided Forklift Sales 2018-2023 (K Units)

Figure 27. Americas Used Automated Guided Forklift Revenue 2018-2023 (\$ Millions)

Figure 28. APAC Used Automated Guided Forklift Sales 2018-2023 (K Units)

Figure 29. APAC Used Automated Guided Forklift Revenue 2018-2023 (\$ Millions)

Figure 30. Europe Used Automated Guided Forklift Sales 2018-2023 (K Units)

Figure 31. Europe Used Automated Guided Forklift Revenue 2018-2023 (\$ Millions)

Figure 32. Middle East & Africa Used Automated Guided Forklift Sales 2018-2023 (K Units)

Figure 33. Middle East & Africa Used Automated Guided Forklift Revenue 2018-2023 (\$ Millions)

Figure 34. Americas Used Automated Guided Forklift Sales Market Share by Country in 2022

Figure 35. Americas Used Automated Guided Forklift Revenue Market Share by Country in 2022

Figure 36. Americas Used Automated Guided Forklift Sales Market Share by Type (2018-2023)

Figure 37. Americas Used Automated Guided Forklift Sales Market Share by Application (2018-2023)

Figure 38. United States Used Automated Guided Forklift Revenue Growth 2018-2023 (\$ Millions)

Figure 39. Canada Used Automated Guided Forklift Revenue Growth 2018-2023 (\$ Millions)

Figure 40. Mexico Used Automated Guided Forklift Revenue Growth 2018-2023 (\$ Millions)

Figure 41. Brazil Used Automated Guided Forklift Revenue Growth 2018-2023 (\$ Millions)

Figure 42. APAC Used Automated Guided Forklift Sales Market Share by Region in 2022

Figure 43. APAC Used Automated Guided Forklift Revenue Market Share by Regions in 2022

Figure 44. APAC Used Automated Guided Forklift Sales Market Share by Type (2018-2023)

Figure 45. APAC Used Automated Guided Forklift Sales Market Share by Application (2018-2023)

Figure 46. China Used Automated Guided Forklift Revenue Growth 2018-2023 (\$ Millions)



- Figure 47. Japan Used Automated Guided Forklift Revenue Growth 2018-2023 (\$ Millions)
- Figure 48. South Korea Used Automated Guided Forklift Revenue Growth 2018-2023 (\$ Millions)
- Figure 49. Southeast Asia Used Automated Guided Forklift Revenue Growth 2018-2023 (\$ Millions)
- Figure 50. India Used Automated Guided Forklift Revenue Growth 2018-2023 (\$ Millions)
- Figure 51. Australia Used Automated Guided Forklift Revenue Growth 2018-2023 (\$ Millions)
- Figure 52. China Taiwan Used Automated Guided Forklift Revenue Growth 2018-2023 (\$ Millions)
- Figure 53. Europe Used Automated Guided Forklift Sales Market Share by Country in 2022
- Figure 54. Europe Used Automated Guided Forklift Revenue Market Share by Country in 2022
- Figure 55. Europe Used Automated Guided Forklift Sales Market Share by Type (2018-2023)
- Figure 56. Europe Used Automated Guided Forklift Sales Market Share by Application (2018-2023)
- Figure 57. Germany Used Automated Guided Forklift Revenue Growth 2018-2023 (\$ Millions)
- Figure 58. France Used Automated Guided Forklift Revenue Growth 2018-2023 (\$ Millions)
- Figure 59. UK Used Automated Guided Forklift Revenue Growth 2018-2023 (\$ Millions) Figure 60. Italy Used Automated Guided Forklift Revenue Growth 2018-2023 (\$
- Millions)
- Figure 61. Russia Used Automated Guided Forklift Revenue Growth 2018-2023 (\$ Millions)
- Figure 62. Middle East & Africa Used Automated Guided Forklift Sales Market Share by Country in 2022
- Figure 63. Middle East & Africa Used Automated Guided Forklift Revenue Market Share by Country in 2022
- Figure 64. Middle East & Africa Used Automated Guided Forklift Sales Market Share by Type (2018-2023)
- Figure 65. Middle East & Africa Used Automated Guided Forklift Sales Market Share by Application (2018-2023)
- Figure 66. Egypt Used Automated Guided Forklift Revenue Growth 2018-2023 (\$ Millions)



Figure 67. South Africa Used Automated Guided Forklift Revenue Growth 2018-2023 (\$ Millions)

Figure 68. Israel Used Automated Guided Forklift Revenue Growth 2018-2023 (\$ Millions)

Figure 69. Turkey Used Automated Guided Forklift Revenue Growth 2018-2023 (\$ Millions)

Figure 70. GCC Country Used Automated Guided Forklift Revenue Growth 2018-2023 (\$ Millions)

Figure 71. Manufacturing Cost Structure Analysis of Used Automated Guided Forklift in 2022

Figure 72. Manufacturing Process Analysis of Used Automated Guided Forklift

Figure 73. Industry Chain Structure of Used Automated Guided Forklift

Figure 74. Channels of Distribution

Figure 75. Global Used Automated Guided Forklift Sales Market Forecast by Region (2024-2029)

Figure 76. Global Used Automated Guided Forklift Revenue Market Share Forecast by Region (2024-2029)

Figure 77. Global Used Automated Guided Forklift Sales Market Share Forecast by Type (2024-2029)

Figure 78. Global Used Automated Guided Forklift Revenue Market Share Forecast by Type (2024-2029)

Figure 79. Global Used Automated Guided Forklift Sales Market Share Forecast by Application (2024-2029)

Figure 80. Global Used Automated Guided Forklift Revenue Market Share Forecast by Application (2024-2029)



I would like to order

Product name: Global Used Automated Guided Forklift Market Growth 2023-2029

Product link: https://marketpublishers.com/r/G076A064F9CBEN.html

Price: US\$ 3,660.00 (Single User License / Electronic Delivery)

If you want to order Corporate License or Hard Copy, please, contact our Customer

Service:

info@marketpublishers.com

Payment

To pay by Credit Card (Visa, MasterCard, American Express, PayPal), please, click button on product page https://marketpublishers.com/r/G076A064F9CBEN.html

To pay by Wire Transfer, please, fill in your contact details in the form below:

First name:	
Last name:	
Email:	
Company:	
Address:	
City:	
Zip code:	
Country:	
Tel:	
Fax:	
Your message:	
	**All fields are required
	Custumer signature

& Conditions at https://marketpublishers.com/docs/terms.html

Please, note that by ordering from marketpublishers.com you are agreeing to our Terms

To place an order via fax simply print this form, fill in the information below and fax the completed form to +44 20 7900 3970