

Global Underwater Marine Lights Market Growth 2024-2030

https://marketpublishers.com/r/G52539F424FEEN.html

Date: June 2024

Pages: 109

Price: US\$ 3,660.00 (Single User License)

ID: G52539F424FEEN

Abstracts

The report requires updating with new data and is sent in 48 hours after order is placed.

According to our LPI (LP Information) latest study, the global Underwater Marine Lights market size was valued at US\$ million in 2023. With growing demand in downstream market, the Underwater Marine Lights is forecast to a readjusted size of US\$ million by 2030 with a CAGR of % during review period.

The research report highlights the growth potential of the global Underwater Marine Lights market. Underwater Marine Lights are expected to show stable growth in the future market. However, product differentiation, reducing costs, and supply chain optimization remain crucial for the widespread adoption of Underwater Marine Lights. Market players need to invest in research and development, forge strategic partnerships, and align their offerings with evolving consumer preferences to capitalize on the immense opportunities presented by the Underwater Marine Lights market.

Key Features:

The report on Underwater Marine Lights market reflects various aspects and provide valuable insights into the industry.

Market Size and Growth: The research report provide an overview of the current size and growth of the Underwater Marine Lights market. It may include historical data, market segmentation by Type (e.g., LED, Others), and regional breakdowns.

Market Drivers and Challenges: The report can identify and analyse the factors driving the growth of the Underwater Marine Lights market, such as government regulations,



environmental concerns, technological advancements, and changing consumer preferences. It can also highlight the challenges faced by the industry, including infrastructure limitations, range anxiety, and high upfront costs.

Competitive Landscape: The research report provides analysis of the competitive landscape within the Underwater Marine Lights market. It includes profiles of key players, their market share, strategies, and product offerings. The report can also highlight emerging players and their potential impact on the market.

Technological Developments: The research report can delve into the latest technological developments in the Underwater Marine Lights industry. This include advancements in Underwater Marine Lights technology, Underwater Marine Lights new entrants, Underwater Marine Lights new investment, and other innovations that are shaping the future of Underwater Marine Lights.

Downstream Procumbent Preference: The report can shed light on customer procumbent behaviour and adoption trends in the Underwater Marine Lights market. It includes factors influencing customer 'purchasing decisions, preferences for Underwater Marine Lights product.

Government Policies and Incentives: The research report analyse the impact of government policies and incentives on the Underwater Marine Lights market. This may include an assessment of regulatory frameworks, subsidies, tax incentives, and other measures aimed at promoting Underwater Marine Lights market. The report also evaluates the effectiveness of these policies in driving market growth.

Environmental Impact and Sustainability: The research report assess the environmental impact and sustainability aspects of the Underwater Marine Lights market.

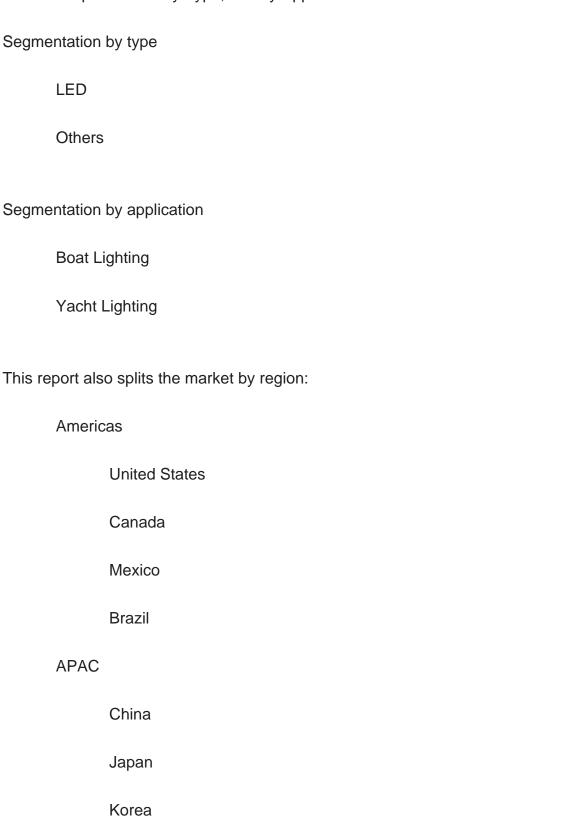
Market Forecasts and Future Outlook: Based on the analysis conducted, the research report provide market forecasts and outlook for the Underwater Marine Lights industry. This includes projections of market size, growth rates, regional trends, and predictions on technological advancements and policy developments.

Recommendations and Opportunities: The report conclude with recommendations for industry stakeholders, policymakers, and investors. It highlights potential opportunities for market players to capitalize on emerging trends, overcome challenges, and contribute to the growth and development of the Underwater Marine Lights market.




Market Segmentation:

Underwater Marine Lights market is split by Type and by Application. For the period 2019-2030, the growth among segments provides accurate calculations and forecasts for consumption value by Type, and by Application in terms of volume and value.





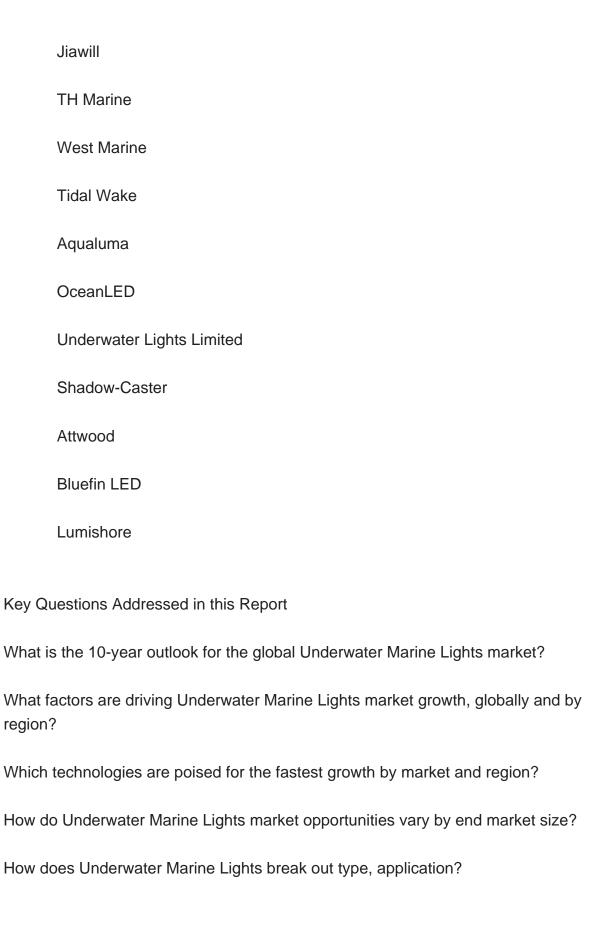


The below companies that are profiled have been selected based on inputs gathered from primary experts and analyzing the company's coverage, product portfolio, its market penetration.

Lumitec

Husukulight







Contents

1 SCOPE OF THE REPORT

- 1.1 Market Introduction
- 1.2 Years Considered
- 1.3 Research Objectives
- 1.4 Market Research Methodology
- 1.5 Research Process and Data Source
- 1.6 Economic Indicators
- 1.7 Currency Considered
- 1.8 Market Estimation Caveats

2 EXECUTIVE SUMMARY

- 2.1 World Market Overview
 - 2.1.1 Global Underwater Marine Lights Annual Sales 2019-2030
- 2.1.2 World Current & Future Analysis for Underwater Marine Lights by Geographic Region, 2019, 2023 & 2030
- 2.1.3 World Current & Future Analysis for Underwater Marine Lights by Country/Region, 2019, 2023 & 2030
- 2.2 Underwater Marine Lights Segment by Type
 - 2.2.1 LED
 - 2.2.2 Others
- 2.3 Underwater Marine Lights Sales by Type
 - 2.3.1 Global Underwater Marine Lights Sales Market Share by Type (2019-2024)
- 2.3.2 Global Underwater Marine Lights Revenue and Market Share by Type (2019-2024)
- 2.3.3 Global Underwater Marine Lights Sale Price by Type (2019-2024)
- 2.4 Underwater Marine Lights Segment by Application
 - 2.4.1 Boat Lighting
 - 2.4.2 Yacht Lighting
- 2.5 Underwater Marine Lights Sales by Application
 - 2.5.1 Global Underwater Marine Lights Sale Market Share by Application (2019-2024)
- 2.5.2 Global Underwater Marine Lights Revenue and Market Share by Application (2019-2024)
- 2.5.3 Global Underwater Marine Lights Sale Price by Application (2019-2024)

3 GLOBAL UNDERWATER MARINE LIGHTS BY COMPANY



- 3.1 Global Underwater Marine Lights Breakdown Data by Company
 - 3.1.1 Global Underwater Marine Lights Annual Sales by Company (2019-2024)
 - 3.1.2 Global Underwater Marine Lights Sales Market Share by Company (2019-2024)
- 3.2 Global Underwater Marine Lights Annual Revenue by Company (2019-2024)
 - 3.2.1 Global Underwater Marine Lights Revenue by Company (2019-2024)
- 3.2.2 Global Underwater Marine Lights Revenue Market Share by Company (2019-2024)
- 3.3 Global Underwater Marine Lights Sale Price by Company
- 3.4 Key Manufacturers Underwater Marine Lights Producing Area Distribution, Sales Area, Product Type
 - 3.4.1 Key Manufacturers Underwater Marine Lights Product Location Distribution
 - 3.4.2 Players Underwater Marine Lights Products Offered
- 3.5 Market Concentration Rate Analysis
 - 3.5.1 Competition Landscape Analysis
 - 3.5.2 Concentration Ratio (CR3, CR5 and CR10) & (2019-2024)
- 3.6 New Products and Potential Entrants
- 3.7 Mergers & Acquisitions, Expansion

4 WORLD HISTORIC REVIEW FOR UNDERWATER MARINE LIGHTS BY GEOGRAPHIC REGION

- 4.1 World Historic Underwater Marine Lights Market Size by Geographic Region (2019-2024)
- 4.1.1 Global Underwater Marine Lights Annual Sales by Geographic Region (2019-2024)
- 4.1.2 Global Underwater Marine Lights Annual Revenue by Geographic Region (2019-2024)
- 4.2 World Historic Underwater Marine Lights Market Size by Country/Region (2019-2024)
 - 4.2.1 Global Underwater Marine Lights Annual Sales by Country/Region (2019-2024)
- 4.2.2 Global Underwater Marine Lights Annual Revenue by Country/Region (2019-2024)
- 4.3 Americas Underwater Marine Lights Sales Growth
- 4.4 APAC Underwater Marine Lights Sales Growth
- 4.5 Europe Underwater Marine Lights Sales Growth
- 4.6 Middle East & Africa Underwater Marine Lights Sales Growth

5 AMERICAS



- 5.1 Americas Underwater Marine Lights Sales by Country
 - 5.1.1 Americas Underwater Marine Lights Sales by Country (2019-2024)
 - 5.1.2 Americas Underwater Marine Lights Revenue by Country (2019-2024)
- 5.2 Americas Underwater Marine Lights Sales by Type
- 5.3 Americas Underwater Marine Lights Sales by Application
- 5.4 United States
- 5.5 Canada
- 5.6 Mexico
- 5.7 Brazil

6 APAC

- 6.1 APAC Underwater Marine Lights Sales by Region
- 6.1.1 APAC Underwater Marine Lights Sales by Region (2019-2024)
- 6.1.2 APAC Underwater Marine Lights Revenue by Region (2019-2024)
- 6.2 APAC Underwater Marine Lights Sales by Type
- 6.3 APAC Underwater Marine Lights Sales by Application
- 6.4 China
- 6.5 Japan
- 6.6 South Korea
- 6.7 Southeast Asia
- 6.8 India
- 6.9 Australia
- 6.10 China Taiwan

7 EUROPE

- 7.1 Europe Underwater Marine Lights by Country
 - 7.1.1 Europe Underwater Marine Lights Sales by Country (2019-2024)
- 7.1.2 Europe Underwater Marine Lights Revenue by Country (2019-2024)
- 7.2 Europe Underwater Marine Lights Sales by Type
- 7.3 Europe Underwater Marine Lights Sales by Application
- 7.4 Germany
- 7.5 France
- 7.6 UK
- 7.7 Italy
- 7.8 Russia



8 MIDDLE EAST & AFRICA

- 8.1 Middle East & Africa Underwater Marine Lights by Country
 - 8.1.1 Middle East & Africa Underwater Marine Lights Sales by Country (2019-2024)
 - 8.1.2 Middle East & Africa Underwater Marine Lights Revenue by Country (2019-2024)
- 8.2 Middle East & Africa Underwater Marine Lights Sales by Type
- 8.3 Middle East & Africa Underwater Marine Lights Sales by Application
- 8.4 Egypt
- 8.5 South Africa
- 8.6 Israel
- 8.7 Turkey
- 8.8 GCC Countries

9 MARKET DRIVERS, CHALLENGES AND TRENDS

- 9.1 Market Drivers & Growth Opportunities
- 9.2 Market Challenges & Risks
- 9.3 Industry Trends

10 MANUFACTURING COST STRUCTURE ANALYSIS

- 10.1 Raw Material and Suppliers
- 10.2 Manufacturing Cost Structure Analysis of Underwater Marine Lights
- 10.3 Manufacturing Process Analysis of Underwater Marine Lights
- 10.4 Industry Chain Structure of Underwater Marine Lights

11 MARKETING, DISTRIBUTORS AND CUSTOMER

- 11.1 Sales Channel
 - 11.1.1 Direct Channels
 - 11.1.2 Indirect Channels
- 11.2 Underwater Marine Lights Distributors
- 11.3 Underwater Marine Lights Customer

12 WORLD FORECAST REVIEW FOR UNDERWATER MARINE LIGHTS BY GEOGRAPHIC REGION

- 12.1 Global Underwater Marine Lights Market Size Forecast by Region
 - 12.1.1 Global Underwater Marine Lights Forecast by Region (2025-2030)



- 12.1.2 Global Underwater Marine Lights Annual Revenue Forecast by Region (2025-2030)
- 12.2 Americas Forecast by Country
- 12.3 APAC Forecast by Region
- 12.4 Europe Forecast by Country
- 12.5 Middle East & Africa Forecast by Country
- 12.6 Global Underwater Marine Lights Forecast by Type
- 12.7 Global Underwater Marine Lights Forecast by Application

13 KEY PLAYERS ANALYSIS

- 13.1 Lumitec
 - 13.1.1 Lumitec Company Information
 - 13.1.2 Lumitec Underwater Marine Lights Product Portfolios and Specifications
- 13.1.3 Lumitec Underwater Marine Lights Sales, Revenue, Price and Gross Margin (2019-2024)
 - 13.1.4 Lumitec Main Business Overview
- 13.1.5 Lumitec Latest Developments
- 13.2 Husukulight
 - 13.2.1 Husukulight Company Information
 - 13.2.2 Husukulight Underwater Marine Lights Product Portfolios and Specifications
- 13.2.3 Husukulight Underwater Marine Lights Sales, Revenue, Price and Gross Margin (2019-2024)
 - 13.2.4 Husukulight Main Business Overview
 - 13.2.5 Husukulight Latest Developments
- 13.3 Jiawill
 - 13.3.1 Jiawill Company Information
 - 13.3.2 Jiawill Underwater Marine Lights Product Portfolios and Specifications
- 13.3.3 Jiawill Underwater Marine Lights Sales, Revenue, Price and Gross Margin (2019-2024)
 - 13.3.4 Jiawill Main Business Overview
 - 13.3.5 Jiawill Latest Developments
- 13.4 TH Marine
 - 13.4.1 TH Marine Company Information
 - 13.4.2 TH Marine Underwater Marine Lights Product Portfolios and Specifications
- 13.4.3 TH Marine Underwater Marine Lights Sales, Revenue, Price and Gross Margin (2019-2024)
 - 13.4.4 TH Marine Main Business Overview
 - 13.4.5 TH Marine Latest Developments



- 13.5 West Marine
 - 13.5.1 West Marine Company Information
 - 13.5.2 West Marine Underwater Marine Lights Product Portfolios and Specifications
- 13.5.3 West Marine Underwater Marine Lights Sales, Revenue, Price and Gross Margin (2019-2024)
 - 13.5.4 West Marine Main Business Overview
 - 13.5.5 West Marine Latest Developments
- 13.6 Tidal Wake
 - 13.6.1 Tidal Wake Company Information
 - 13.6.2 Tidal Wake Underwater Marine Lights Product Portfolios and Specifications
- 13.6.3 Tidal Wake Underwater Marine Lights Sales, Revenue, Price and Gross Margin (2019-2024)
 - 13.6.4 Tidal Wake Main Business Overview
- 13.6.5 Tidal Wake Latest Developments
- 13.7 Aqualuma
 - 13.7.1 Aqualuma Company Information
 - 13.7.2 Aqualuma Underwater Marine Lights Product Portfolios and Specifications
- 13.7.3 Aqualuma Underwater Marine Lights Sales, Revenue, Price and Gross Margin (2019-2024)
 - 13.7.4 Aqualuma Main Business Overview
 - 13.7.5 Aqualuma Latest Developments
- 13.8 OceanLED
 - 13.8.1 OceanLED Company Information
- 13.8.2 OceanLED Underwater Marine Lights Product Portfolios and Specifications
- 13.8.3 OceanLED Underwater Marine Lights Sales, Revenue, Price and Gross Margin (2019-2024)
 - 13.8.4 OceanLED Main Business Overview
 - 13.8.5 OceanLED Latest Developments
- 13.9 Underwater Lights Limited
 - 13.9.1 Underwater Lights Limited Company Information
- 13.9.2 Underwater Lights Limited Underwater Marine Lights Product Portfolios and Specifications
- 13.9.3 Underwater Lights Limited Underwater Marine Lights Sales, Revenue, Price and Gross Margin (2019-2024)
 - 13.9.4 Underwater Lights Limited Main Business Overview
 - 13.9.5 Underwater Lights Limited Latest Developments
- 13.10 Shadow-Caster
 - 13.10.1 Shadow-Caster Company Information
 - 13.10.2 Shadow-Caster Underwater Marine Lights Product Portfolios and



Specifications

- 13.10.3 Shadow-Caster Underwater Marine Lights Sales, Revenue, Price and Gross Margin (2019-2024)
 - 13.10.4 Shadow-Caster Main Business Overview
 - 13.10.5 Shadow-Caster Latest Developments
- 13.11 Attwood
 - 13.11.1 Attwood Company Information
 - 13.11.2 Attwood Underwater Marine Lights Product Portfolios and Specifications
- 13.11.3 Attwood Underwater Marine Lights Sales, Revenue, Price and Gross Margin (2019-2024)
 - 13.11.4 Attwood Main Business Overview
 - 13.11.5 Attwood Latest Developments
- 13.12 Bluefin LED
 - 13.12.1 Bluefin LED Company Information
 - 13.12.2 Bluefin LED Underwater Marine Lights Product Portfolios and Specifications
- 13.12.3 Bluefin LED Underwater Marine Lights Sales, Revenue, Price and Gross Margin (2019-2024)
 - 13.12.4 Bluefin LED Main Business Overview
 - 13.12.5 Bluefin LED Latest Developments
- 13.13 Lumishore
 - 13.13.1 Lumishore Company Information
 - 13.13.2 Lumishore Underwater Marine Lights Product Portfolios and Specifications
- 13.13.3 Lumishore Underwater Marine Lights Sales, Revenue, Price and Gross Margin (2019-2024)
 - 13.13.4 Lumishore Main Business Overview
 - 13.13.5 Lumishore Latest Developments

14 RESEARCH FINDINGS AND CONCLUSION



List Of Tables

LIST OF TABLES

- Table 1. Underwater Marine Lights Annual Sales CAGR by Geographic Region (2019, 2023 & 2030) & (\$ millions)
- Table 2. Underwater Marine Lights Annual Sales CAGR by Country/Region (2019, 2023 & 2030) & (\$ millions)
- Table 3. Major Players of LED
- Table 4. Major Players of Others
- Table 5. Global Underwater Marine Lights Sales by Type (2019-2024) & (Units)
- Table 6. Global Underwater Marine Lights Sales Market Share by Type (2019-2024)
- Table 7. Global Underwater Marine Lights Revenue by Type (2019-2024) & (\$ million)
- Table 8. Global Underwater Marine Lights Revenue Market Share by Type (2019-2024)
- Table 9. Global Underwater Marine Lights Sale Price by Type (2019-2024) & (US\$/Unit)
- Table 10. Global Underwater Marine Lights Sales by Application (2019-2024) & (Units)
- Table 11. Global Underwater Marine Lights Sales Market Share by Application (2019-2024)
- Table 12. Global Underwater Marine Lights Revenue by Application (2019-2024)
- Table 13. Global Underwater Marine Lights Revenue Market Share by Application (2019-2024)
- Table 14. Global Underwater Marine Lights Sale Price by Application (2019-2024) & (US\$/Unit)
- Table 15. Global Underwater Marine Lights Sales by Company (2019-2024) & (Units)
- Table 16. Global Underwater Marine Lights Sales Market Share by Company (2019-2024)
- Table 17. Global Underwater Marine Lights Revenue by Company (2019-2024) (\$ Millions)
- Table 18. Global Underwater Marine Lights Revenue Market Share by Company (2019-2024)
- Table 19. Global Underwater Marine Lights Sale Price by Company (2019-2024) & (US\$/Unit)
- Table 20. Key Manufacturers Underwater Marine Lights Producing Area Distribution and Sales Area
- Table 21. Players Underwater Marine Lights Products Offered
- Table 22. Underwater Marine Lights Concentration Ratio (CR3, CR5 and CR10) & (2019-2024)
- Table 23. New Products and Potential Entrants
- Table 24. Mergers & Acquisitions, Expansion



- Table 25. Global Underwater Marine Lights Sales by Geographic Region (2019-2024) & (Units)
- Table 26. Global Underwater Marine Lights Sales Market Share Geographic Region (2019-2024)
- Table 27. Global Underwater Marine Lights Revenue by Geographic Region (2019-2024) & (\$ millions)
- Table 28. Global Underwater Marine Lights Revenue Market Share by Geographic Region (2019-2024)
- Table 29. Global Underwater Marine Lights Sales by Country/Region (2019-2024) & (Units)
- Table 30. Global Underwater Marine Lights Sales Market Share by Country/Region (2019-2024)
- Table 31. Global Underwater Marine Lights Revenue by Country/Region (2019-2024) & (\$ millions)
- Table 32. Global Underwater Marine Lights Revenue Market Share by Country/Region (2019-2024)
- Table 33. Americas Underwater Marine Lights Sales by Country (2019-2024) & (Units)
- Table 34. Americas Underwater Marine Lights Sales Market Share by Country (2019-2024)
- Table 35. Americas Underwater Marine Lights Revenue by Country (2019-2024) & (\$ Millions)
- Table 36. Americas Underwater Marine Lights Revenue Market Share by Country (2019-2024)
- Table 37. Americas Underwater Marine Lights Sales by Type (2019-2024) & (Units)
- Table 38. Americas Underwater Marine Lights Sales by Application (2019-2024) & (Units)
- Table 39. APAC Underwater Marine Lights Sales by Region (2019-2024) & (Units)
- Table 40. APAC Underwater Marine Lights Sales Market Share by Region (2019-2024)
- Table 41. APAC Underwater Marine Lights Revenue by Region (2019-2024) & (\$ Millions)
- Table 42. APAC Underwater Marine Lights Revenue Market Share by Region (2019-2024)
- Table 43. APAC Underwater Marine Lights Sales by Type (2019-2024) & (Units)
- Table 44. APAC Underwater Marine Lights Sales by Application (2019-2024) & (Units)
- Table 45. Europe Underwater Marine Lights Sales by Country (2019-2024) & (Units)
- Table 46. Europe Underwater Marine Lights Sales Market Share by Country (2019-2024)
- Table 47. Europe Underwater Marine Lights Revenue by Country (2019-2024) & (\$ Millions)



- Table 48. Europe Underwater Marine Lights Revenue Market Share by Country (2019-2024)
- Table 49. Europe Underwater Marine Lights Sales by Type (2019-2024) & (Units)
- Table 50. Europe Underwater Marine Lights Sales by Application (2019-2024) & (Units)
- Table 51. Middle East & Africa Underwater Marine Lights Sales by Country (2019-2024) & (Units)
- Table 52. Middle East & Africa Underwater Marine Lights Sales Market Share by Country (2019-2024)
- Table 53. Middle East & Africa Underwater Marine Lights Revenue by Country (2019-2024) & (\$ Millions)
- Table 54. Middle East & Africa Underwater Marine Lights Revenue Market Share by Country (2019-2024)
- Table 55. Middle East & Africa Underwater Marine Lights Sales by Type (2019-2024) & (Units)
- Table 56. Middle East & Africa Underwater Marine Lights Sales by Application (2019-2024) & (Units)
- Table 57. Key Market Drivers & Growth Opportunities of Underwater Marine Lights
- Table 58. Key Market Challenges & Risks of Underwater Marine Lights
- Table 59. Key Industry Trends of Underwater Marine Lights
- Table 60. Underwater Marine Lights Raw Material
- Table 61. Key Suppliers of Raw Materials
- Table 62. Underwater Marine Lights Distributors List
- Table 63. Underwater Marine Lights Customer List
- Table 64. Global Underwater Marine Lights Sales Forecast by Region (2025-2030) & (Units)
- Table 65. Global Underwater Marine Lights Revenue Forecast by Region (2025-2030) & (\$ millions)
- Table 66. Americas Underwater Marine Lights Sales Forecast by Country (2025-2030) & (Units)
- Table 67. Americas Underwater Marine Lights Revenue Forecast by Country (2025-2030) & (\$ millions)
- Table 68. APAC Underwater Marine Lights Sales Forecast by Region (2025-2030) & (Units)
- Table 69. APAC Underwater Marine Lights Revenue Forecast by Region (2025-2030) & (\$ millions)
- Table 70. Europe Underwater Marine Lights Sales Forecast by Country (2025-2030) & (Units)
- Table 71. Europe Underwater Marine Lights Revenue Forecast by Country (2025-2030) & (\$ millions)



Table 72. Middle East & Africa Underwater Marine Lights Sales Forecast by Country (2025-2030) & (Units)

Table 73. Middle East & Africa Underwater Marine Lights Revenue Forecast by Country (2025-2030) & (\$ millions)

Table 74. Global Underwater Marine Lights Sales Forecast by Type (2025-2030) & (Units)

Table 75. Global Underwater Marine Lights Revenue Forecast by Type (2025-2030) & (\$ Millions)

Table 76. Global Underwater Marine Lights Sales Forecast by Application (2025-2030) & (Units)

Table 77. Global Underwater Marine Lights Revenue Forecast by Application (2025-2030) & (\$ Millions)

Table 78. Lumitec Basic Information, Underwater Marine Lights Manufacturing Base, Sales Area and Its Competitors

Table 79. Lumitec Underwater Marine Lights Product Portfolios and Specifications

Table 80. Lumitec Underwater Marine Lights Sales (Units), Revenue (\$ Million), Price (US\$/Unit) and Gross Margin (2019-2024)

Table 81. Lumitec Main Business

Table 82. Lumitec Latest Developments

Table 83. Husukulight Basic Information, Underwater Marine Lights Manufacturing Base, Sales Area and Its Competitors

Table 84. Husukulight Underwater Marine Lights Product Portfolios and Specifications

Table 85. Husukulight Underwater Marine Lights Sales (Units), Revenue (\$ Million),

Price (US\$/Unit) and Gross Margin (2019-2024)

Table 86. Husukulight Main Business

Table 87. Husukulight Latest Developments

Table 88. Jiawill Basic Information, Underwater Marine Lights Manufacturing Base,

Sales Area and Its Competitors

Table 89. Jiawill Underwater Marine Lights Product Portfolios and Specifications

Table 90. Jiawill Underwater Marine Lights Sales (Units), Revenue (\$ Million), Price (US\$/Unit) and Gross Margin (2019-2024)

Table 91. Jiawill Main Business

Table 92. Jiawill Latest Developments

Table 93. TH Marine Basic Information, Underwater Marine Lights Manufacturing Base, Sales Area and Its Competitors

Table 94. TH Marine Underwater Marine Lights Product Portfolios and Specifications

Table 95. TH Marine Underwater Marine Lights Sales (Units), Revenue (\$ Million), Price (US\$/Unit) and Gross Margin (2019-2024)

Table 96. TH Marine Main Business



Table 97. TH Marine Latest Developments

Table 98. West Marine Basic Information, Underwater Marine Lights Manufacturing

Base, Sales Area and Its Competitors

Table 99. West Marine Underwater Marine Lights Product Portfolios and Specifications

Table 100. West Marine Underwater Marine Lights Sales (Units), Revenue (\$ Million),

Price (US\$/Unit) and Gross Margin (2019-2024)

Table 101. West Marine Main Business

Table 102. West Marine Latest Developments

Table 103. Tidal Wake Basic Information, Underwater Marine Lights Manufacturing

Base, Sales Area and Its Competitors

Table 104. Tidal Wake Underwater Marine Lights Product Portfolios and Specifications

Table 105. Tidal Wake Underwater Marine Lights Sales (Units), Revenue (\$ Million),

Price (US\$/Unit) and Gross Margin (2019-2024)

Table 106. Tidal Wake Main Business

Table 107. Tidal Wake Latest Developments

Table 108. Aqualuma Basic Information, Underwater Marine Lights Manufacturing Base,

Sales Area and Its Competitors

Table 109. Aqualuma Underwater Marine Lights Product Portfolios and Specifications

Table 110. Aqualuma Underwater Marine Lights Sales (Units), Revenue (\$ Million),

Price (US\$/Unit) and Gross Margin (2019-2024)

Table 111. Aqualuma Main Business

Table 112. Aqualuma Latest Developments

Table 113. OceanLED Basic Information, Underwater Marine Lights Manufacturing

Base, Sales Area and Its Competitors

Table 114. OceanLED Underwater Marine Lights Product Portfolios and Specifications

Table 115. OceanLED Underwater Marine Lights Sales (Units), Revenue (\$ Million),

Price (US\$/Unit) and Gross Margin (2019-2024)

Table 116. OceanLED Main Business

Table 117. OceanLED Latest Developments

Table 118. Underwater Lights Limited Basic Information, Underwater Marine Lights

Manufacturing Base, Sales Area and Its Competitors

Table 119. Underwater Lights Limited Underwater Marine Lights Product Portfolios and

Specifications

Table 120. Underwater Lights Limited Underwater Marine Lights Sales (Units), Revenue

(\$ Million), Price (US\$/Unit) and Gross Margin (2019-2024)

Table 121. Underwater Lights Limited Main Business

Table 122. Underwater Lights Limited Latest Developments

Table 123. Shadow-Caster Basic Information, Underwater Marine Lights Manufacturing

Base, Sales Area and Its Competitors



Table 124. Shadow-Caster Underwater Marine Lights Product Portfolios and Specifications

Table 125. Shadow-Caster Underwater Marine Lights Sales (Units), Revenue (\$

Million), Price (US\$/Unit) and Gross Margin (2019-2024)

Table 126. Shadow-Caster Main Business

Table 127. Shadow-Caster Latest Developments

Table 128. Attwood Basic Information, Underwater Marine Lights Manufacturing Base,

Sales Area and Its Competitors

Table 129. Attwood Underwater Marine Lights Product Portfolios and Specifications

Table 130. Attwood Underwater Marine Lights Sales (Units), Revenue (\$ Million), Price

(US\$/Unit) and Gross Margin (2019-2024)

Table 131. Attwood Main Business

Table 132. Attwood Latest Developments

Table 133. Bluefin LED Basic Information, Underwater Marine Lights Manufacturing

Base, Sales Area and Its Competitors

Table 134. Bluefin LED Underwater Marine Lights Product Portfolios and Specifications

Table 135. Bluefin LED Underwater Marine Lights Sales (Units), Revenue (\$ Million),

Price (US\$/Unit) and Gross Margin (2019-2024)

Table 136. Bluefin LED Main Business

Table 137. Bluefin LED Latest Developments

Table 138. Lumishore Basic Information, Underwater Marine Lights Manufacturing

Base, Sales Area and Its Competitors

Table 139. Lumishore Underwater Marine Lights Product Portfolios and Specifications

Table 140. Lumishore Underwater Marine Lights Sales (Units), Revenue (\$ Million),

Price (US\$/Unit) and Gross Margin (2019-2024)

Table 141. Lumishore Main Business

Table 142. Lumishore Latest Developments



List Of Figures

LIST OF FIGURES

- Figure 1. Picture of Underwater Marine Lights
- Figure 2. Underwater Marine Lights Report Years Considered
- Figure 3. Research Objectives
- Figure 4. Research Methodology
- Figure 5. Research Process and Data Source
- Figure 6. Global Underwater Marine Lights Sales Growth Rate 2019-2030 (Units)
- Figure 7. Global Underwater Marine Lights Revenue Growth Rate 2019-2030 (\$ Millions)
- Figure 8. Underwater Marine Lights Sales by Region (2019, 2023 & 2030) & (\$ Millions)
- Figure 9. Product Picture of LED
- Figure 10. Product Picture of Others
- Figure 11. Global Underwater Marine Lights Sales Market Share by Type in 2023
- Figure 12. Global Underwater Marine Lights Revenue Market Share by Type (2019-2024)
- Figure 13. Underwater Marine Lights Consumed in Boat Lighting
- Figure 14. Global Underwater Marine Lights Market: Boat Lighting (2019-2024) & (Units)
- Figure 15. Underwater Marine Lights Consumed in Yacht Lighting
- Figure 16. Global Underwater Marine Lights Market: Yacht Lighting (2019-2024) & (Units)
- Figure 17. Global Underwater Marine Lights Sales Market Share by Application (2023)
- Figure 18. Global Underwater Marine Lights Revenue Market Share by Application in 2023
- Figure 19. Underwater Marine Lights Sales Market by Company in 2023 (Units)
- Figure 20. Global Underwater Marine Lights Sales Market Share by Company in 2023
- Figure 21. Underwater Marine Lights Revenue Market by Company in 2023 (\$ Million)
- Figure 22. Global Underwater Marine Lights Revenue Market Share by Company in 2023
- Figure 23. Global Underwater Marine Lights Sales Market Share by Geographic Region (2019-2024)
- Figure 24. Global Underwater Marine Lights Revenue Market Share by Geographic Region in 2023
- Figure 25. Americas Underwater Marine Lights Sales 2019-2024 (Units)
- Figure 26. Americas Underwater Marine Lights Revenue 2019-2024 (\$ Millions)
- Figure 27. APAC Underwater Marine Lights Sales 2019-2024 (Units)



- Figure 28. APAC Underwater Marine Lights Revenue 2019-2024 (\$ Millions)
- Figure 29. Europe Underwater Marine Lights Sales 2019-2024 (Units)
- Figure 30. Europe Underwater Marine Lights Revenue 2019-2024 (\$ Millions)
- Figure 31. Middle East & Africa Underwater Marine Lights Sales 2019-2024 (Units)
- Figure 32. Middle East & Africa Underwater Marine Lights Revenue 2019-2024 (\$ Millions)
- Figure 33. Americas Underwater Marine Lights Sales Market Share by Country in 2023
- Figure 34. Americas Underwater Marine Lights Revenue Market Share by Country in 2023
- Figure 35. Americas Underwater Marine Lights Sales Market Share by Type (2019-2024)
- Figure 36. Americas Underwater Marine Lights Sales Market Share by Application (2019-2024)
- Figure 37. United States Underwater Marine Lights Revenue Growth 2019-2024 (\$ Millions)
- Figure 38. Canada Underwater Marine Lights Revenue Growth 2019-2024 (\$ Millions)
- Figure 39. Mexico Underwater Marine Lights Revenue Growth 2019-2024 (\$ Millions)
- Figure 40. Brazil Underwater Marine Lights Revenue Growth 2019-2024 (\$ Millions)
- Figure 41. APAC Underwater Marine Lights Sales Market Share by Region in 2023
- Figure 42. APAC Underwater Marine Lights Revenue Market Share by Regions in 2023
- Figure 43. APAC Underwater Marine Lights Sales Market Share by Type (2019-2024)
- Figure 44. APAC Underwater Marine Lights Sales Market Share by Application (2019-2024)
- Figure 45. China Underwater Marine Lights Revenue Growth 2019-2024 (\$ Millions)
- Figure 46. Japan Underwater Marine Lights Revenue Growth 2019-2024 (\$ Millions)
- Figure 47. South Korea Underwater Marine Lights Revenue Growth 2019-2024 (\$ Millions)
- Figure 48. Southeast Asia Underwater Marine Lights Revenue Growth 2019-2024 (\$ Millions)
- Figure 49. India Underwater Marine Lights Revenue Growth 2019-2024 (\$ Millions)
- Figure 50. Australia Underwater Marine Lights Revenue Growth 2019-2024 (\$ Millions)
- Figure 51. China Taiwan Underwater Marine Lights Revenue Growth 2019-2024 (\$ Millions)
- Figure 52. Europe Underwater Marine Lights Sales Market Share by Country in 2023
- Figure 53. Europe Underwater Marine Lights Revenue Market Share by Country in 2023
- Figure 54. Europe Underwater Marine Lights Sales Market Share by Type (2019-2024)
- Figure 55. Europe Underwater Marine Lights Sales Market Share by Application (2019-2024)
- Figure 56. Germany Underwater Marine Lights Revenue Growth 2019-2024 (\$ Millions)



- Figure 57. France Underwater Marine Lights Revenue Growth 2019-2024 (\$ Millions)
- Figure 58. UK Underwater Marine Lights Revenue Growth 2019-2024 (\$ Millions)
- Figure 59. Italy Underwater Marine Lights Revenue Growth 2019-2024 (\$ Millions)
- Figure 60. Russia Underwater Marine Lights Revenue Growth 2019-2024 (\$ Millions)
- Figure 61. Middle East & Africa Underwater Marine Lights Sales Market Share by Country in 2023
- Figure 62. Middle East & Africa Underwater Marine Lights Revenue Market Share by Country in 2023
- Figure 63. Middle East & Africa Underwater Marine Lights Sales Market Share by Type (2019-2024)
- Figure 64. Middle East & Africa Underwater Marine Lights Sales Market Share by Application (2019-2024)
- Figure 65. Egypt Underwater Marine Lights Revenue Growth 2019-2024 (\$ Millions)
- Figure 66. South Africa Underwater Marine Lights Revenue Growth 2019-2024 (\$ Millions)
- Figure 67. Israel Underwater Marine Lights Revenue Growth 2019-2024 (\$ Millions)
- Figure 68. Turkey Underwater Marine Lights Revenue Growth 2019-2024 (\$ Millions)
- Figure 69. GCC Country Underwater Marine Lights Revenue Growth 2019-2024 (\$ Millions)
- Figure 70. Manufacturing Cost Structure Analysis of Underwater Marine Lights in 2023
- Figure 71. Manufacturing Process Analysis of Underwater Marine Lights
- Figure 72. Industry Chain Structure of Underwater Marine Lights
- Figure 73. Channels of Distribution
- Figure 74. Global Underwater Marine Lights Sales Market Forecast by Region (2025-2030)
- Figure 75. Global Underwater Marine Lights Revenue Market Share Forecast by Region (2025-2030)
- Figure 76. Global Underwater Marine Lights Sales Market Share Forecast by Type (2025-2030)
- Figure 77. Global Underwater Marine Lights Revenue Market Share Forecast by Type (2025-2030)
- Figure 78. Global Underwater Marine Lights Sales Market Share Forecast by Application (2025-2030)
- Figure 79. Global Underwater Marine Lights Revenue Market Share Forecast by Application (2025-2030)



I would like to order

Product name: Global Underwater Marine Lights Market Growth 2024-2030

Product link: https://marketpublishers.com/r/G52539F424FEEN.html

Price: US\$ 3,660.00 (Single User License / Electronic Delivery)

If you want to order Corporate License or Hard Copy, please, contact our Customer

Service:

info@marketpublishers.com

Payment

To pay by Credit Card (Visa, MasterCard, American Express, PayPal), please, click button on product page https://marketpublishers.com/r/G52539F424FEEN.html

To pay by Wire Transfer, please, fill in your contact details in the form below:

First name:		
Last name:		
Email:		
Company:		
Address:		
City:		
Zip code:		
Country:		
Tel:		
Fax:		
Your message:		
	**All fields are required	
	Custumer signature	

To place an order via fax simply print this form, fill in the information below and fax the completed form to +44 20 7900 3970

& Conditions at https://marketpublishers.com/docs/terms.html

Please, note that by ordering from marketpublishers.com you are agreeing to our Terms