

Global Underwater Breathing Apparatus (UBA) Market Growth 2023-2029

https://marketpublishers.com/r/G1A9184EB639EN.html

Date: November 2023

Pages: 126

Price: US\$ 3,660.00 (Single User License)

ID: G1A9184EB639EN

Abstracts

The report requires updating with new data and is sent in 48 hours after order is placed.

According to our LPI (LP Information) latest study, the global Underwater Breathing Apparatus (UBA) market size was valued at US\$ million in 2022. With growing demand in downstream market, the Underwater Breathing Apparatus (UBA) is forecast to a readjusted size of US\$ million by 2029 with a CAGR of % during review period.

The research report highlights the growth potential of the global Underwater Breathing Apparatus (UBA) market. Underwater Breathing Apparatus (UBA) are expected to show stable growth in the future market. However, product differentiation, reducing costs, and supply chain optimization remain crucial for the widespread adoption of Underwater Breathing Apparatus (UBA). Market players need to invest in research and development, forge strategic partnerships, and align their offerings with evolving consumer preferences to capitalize on the immense opportunities presented by the Underwater Breathing Apparatus (UBA) market.

Underwater Breathing Apparatus (UBA) is a general term used to describe equipment that allows individuals to breathe underwater. These apparatuses are primarily used in diving and underwater exploration to provide a continuous supply of breathing gas, typically air or a specialized breathing mix.

Key Features:

The report on Underwater Breathing Apparatus (UBA) market reflects various aspects and provide valuable insights into the industry.



Market Size and Growth: The research report provide an overview of the current size and growth of the Underwater Breathing Apparatus (UBA) market. It may include historical data, market segmentation by Type (e.g., Open, Enclosed), and regional breakdowns.

Market Drivers and Challenges: The report can identify and analyse the factors driving the growth of the Underwater Breathing Apparatus (UBA) market, such as government regulations, environmental concerns, technological advancements, and changing consumer preferences. It can also highlight the challenges faced by the industry, including infrastructure limitations, range anxiety, and high upfront costs.

Competitive Landscape: The research report provides analysis of the competitive landscape within the Underwater Breathing Apparatus (UBA) market. It includes profiles of key players, their market share, strategies, and product offerings. The report can also highlight emerging players and their potential impact on the market.

Technological Developments: The research report can delve into the latest technological developments in the Underwater Breathing Apparatus (UBA) industry. This include advancements in Underwater Breathing Apparatus (UBA) technology, Underwater Breathing Apparatus (UBA) new entrants, Underwater Breathing Apparatus (UBA) new investment, and other innovations that are shaping the future of Underwater Breathing Apparatus (UBA).

Downstream Procumbent Preference: The report can shed light on customer procumbent behaviour and adoption trends in the Underwater Breathing Apparatus (UBA) market. It includes factors influencing customer 'purchasing decisions, preferences for Underwater Breathing Apparatus (UBA) product.

Government Policies and Incentives: The research report analyse the impact of government policies and incentives on the Underwater Breathing Apparatus (UBA) market. This may include an assessment of regulatory frameworks, subsidies, tax incentives, and other measures aimed at promoting Underwater Breathing Apparatus (UBA) market. The report also evaluates the effectiveness of these policies in driving market growth.

Environmental Impact and Sustainability: The research report assess the environmental impact and sustainability aspects of the Underwater Breathing Apparatus (UBA) market.

Market Forecasts and Future Outlook: Based on the analysis conducted, the research



report provide market forecasts and outlook for the Underwater Breathing Apparatus (UBA) industry. This includes projections of market size, growth rates, regional trends, and predictions on technological advancements and policy developments.

Recommendations and Opportunities: The report conclude with recommendations for industry stakeholders, policymakers, and investors. It highlights potential opportunities for market players to capitalize on emerging trends, overcome challenges, and contribute to the growth and development of the Underwater Breathing Apparatus (UBA) market.

Market Segmentation:

Underwater Breathing Apparatus (UBA) market is split by Type and by Application. For the period 2018-2029, the growth among segments provides accurate calculations and forecasts for consumption value by Type, and by Application in terms of volume and value.

value.		
Segmentation by type		
Open		
Enclosed		
Segmentation by application		
Recreational		
Commercial		
Military		
This report also splits the market by region:		

United States

Americas



	Canada		
	Mexico		
	Brazil		
APAC			
	China		
	Japan		
	Korea		
	Southeast Asia		
	India		
	Australia		
Europe			
	Germany		
	France		
	UK		
	Italy		
	Russia		
Middle East & Africa			
	Egypt		
	South Africa		
	Israel		



Turkey
GCC Countries

The below companies that are profiled have been selected based on inputs gathered from primary experts and analyzing the company's coverage, product portfolio, its market penetration.

Aqua Lung
Johnson Outdoors
Mares
Poseidon
Tusa
Seac
Sherwood Scuba
American Underwater Products
Saekodive
Cressi
Beuchat International
IST Sports
101 Oports
Dive Rite

Zeagles Systems



H2Odyssey

Atomic Aquatics

Key Questions Addressed in this Report

What is the 10-year outlook for the global Underwater Breathing Apparatus (UBA) market?

What factors are driving Underwater Breathing Apparatus (UBA) market growth, globally and by region?

Which technologies are poised for the fastest growth by market and region?

How do Underwater Breathing Apparatus (UBA) market opportunities vary by end market size?

How does Underwater Breathing Apparatus (UBA) break out type, application?



Contents

The report requires updating with new data and is sent in 48 hours after order is placed.

According to our LPI (LP Information) latest study, the global Underwater Breathing Apparatus (UBA) market size was valued at US\$ million in 2022. With growing demand in downstream market, the Underwater Breathing Apparatus (UBA) is forecast to a readjusted size of US\$ million by 2029 with a CAGR of % during review period.

The research report highlights the growth potential of the global Underwater Breathing Apparatus (UBA) market. Underwater Breathing Apparatus (UBA) are expected to show stable growth in the future market. However, product differentiation, reducing costs, and supply chain optimization remain crucial for the widespread adoption of Underwater Breathing Apparatus (UBA). Market players need to invest in research and development, forge strategic partnerships, and align their offerings with evolving consumer preferences to capitalize on the immense opportunities presented by the Underwater Breathing Apparatus (UBA) market.

Underwater Breathing Apparatus (UBA) is a general term used to describe equipment that allows individuals to breathe underwater. These apparatuses are primarily used in diving and underwater exploration to provide a continuous supply of breathing gas, typically air or a specialized breathing mix.

Key Features:

The report on Underwater Breathing Apparatus (UBA) market reflects various aspects and provide valuable insights into the industry.

Market Size and Growth: The research report provide an overview of the current size and growth of the Underwater Breathing Apparatus (UBA) market. It may include historical data, market segmentation by Type (e.g., Open, Enclosed), and regional breakdowns.

Market Drivers and Challenges: The report can identify and analyse the factors driving the growth of the Underwater Breathing Apparatus (UBA) market, such as government regulations, environmental concerns, technological advancements, and changing consumer preferences. It can also highlight the challenges faced by the industry, including infrastructure limitations, range anxiety, and high upfront costs.



Competitive Landscape: The research report provides analysis of the competitive landscape within the Underwater Breathing Apparatus (UBA) market. It includes profiles of key players, their market share, strategies, and product offerings. The report can also highlight emerging players and their potential impact on the market.

Technological Developments: The research report can delve into the latest technological developments in the Underwater Breathing Apparatus (UBA) industry. This include advancements in Underwater Breathing Apparatus (UBA) technology, Underwater Breathing Apparatus (UBA) new entrants, Underwater Breathing Apparatus (UBA) new investment, and other innovations that are shaping the future of Underwater Breathing Apparatus (UBA).

Downstream Procumbent Preference: The report can shed light on customer procumbent behaviour and adoption trends in the Underwater Breathing Apparatus (UBA) market. It includes factors influencing customer 'purchasing decisions, preferences for Underwater Breathing Apparatus (UBA) product.

Government Policies and Incentives: The research report analyse the impact of government policies and incentives on the Underwater Breathing Apparatus (UBA) market. This may include an assessment of regulatory frameworks, subsidies, tax incentives, and other measures aimed at promoting Underwater Breathing Apparatus (UBA) market. The report also evaluates the effectiveness of these policies in driving market growth.

Environmental Impact and Sustainability: The research report assess the environmental impact and sustainability aspects of the Underwater Breathing Apparatus (UBA) market.

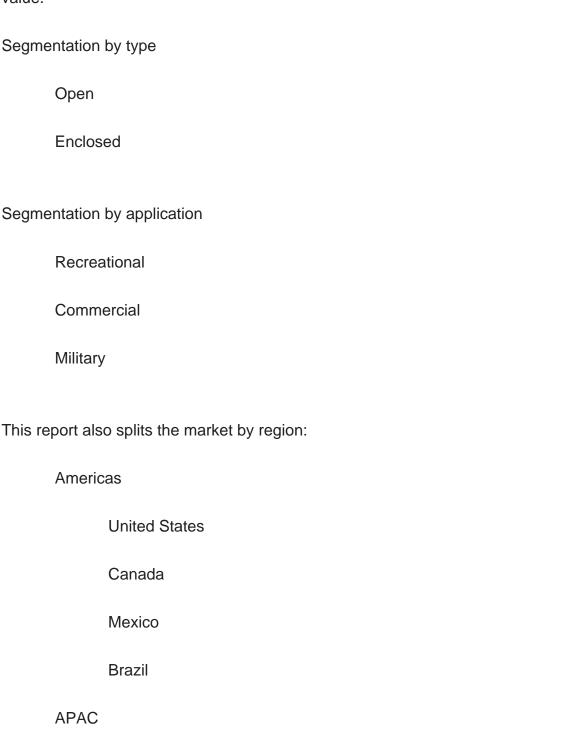
Market Forecasts and Future Outlook: Based on the analysis conducted, the research report provide market forecasts and outlook for the Underwater Breathing Apparatus (UBA) industry. This includes projections of market size, growth rates, regional trends, and predictions on technological advancements and policy developments.

Recommendations and Opportunities: The report conclude with recommendations for industry stakeholders, policymakers, and investors. It highlights potential opportunities for market players to capitalize on emerging trends, overcome challenges, and contribute to the growth and development of the Underwater Breathing Apparatus (UBA) market.



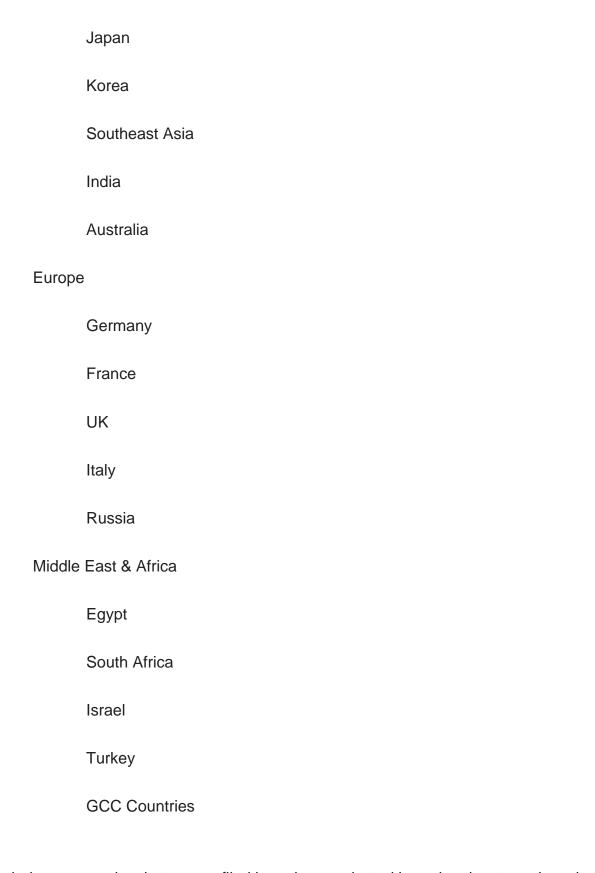
Market Segmentation:

Underwater Breathing Apparatus (UBA) market is split by Type and by Application. For the period 2018-2029, the growth among segments provides accurate calculations and forecasts for consumption value by Type, and by Application in terms of volume and value.



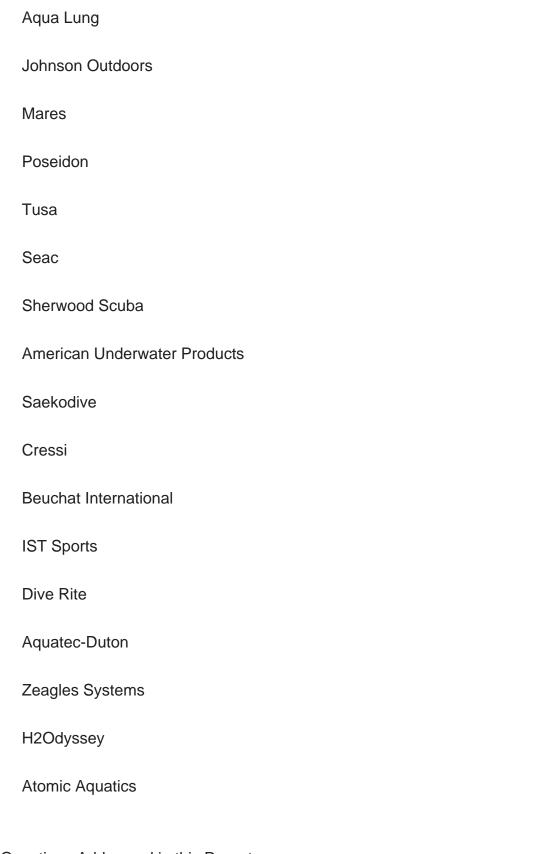
China





The below companies that are profiled have been selected based on inputs gathered from primary experts and analyzing the company's coverage, product portfolio, its market penetration.





Key Questions Addressed in this Report

What is the 10-year outlook for the global Underwater Breathing Apparatus (UBA) market?



What factors are driving Underwater Breathing Apparatus (UBA) market growth, globally and by region?

Which technologies are poised for the fastest growth by market and region?

How do Underwater Breathing Apparatus (UBA) market opportunities vary by end market size?

How does Underwater Breathing Apparatus (UBA) break out type, application?



List Of Tables

LIST OF TABLES

Table 1. Underwater Breathing Apparatus (UBA) Annual Sales CAGR by Geographic Region (2018, 2022 & 2029) & (\$ millions)

Table 2. Underwater Breathing Apparatus (UBA) Annual Sales CAGR by Country/Region (2018, 2022 & 2029) & (\$ millions)

Table 3. Major Players of Open

Table 4. Major Players of Enclosed

Table 5. Global Underwater Breathing Apparatus (UBA) Sales by Type (2018-2023) & (K Units)

Table 6. Global Underwater Breathing Apparatus (UBA) Sales Market Share by Type (2018-2023)

Table 7. Global Underwater Breathing Apparatus (UBA) Revenue by Type (2018-2023) & (\$ million)

Table 8. Global Underwater Breathing Apparatus (UBA) Revenue Market Share by Type (2018-2023)

Table 9. Global Underwater Breathing Apparatus (UBA) Sale Price by Type (2018-2023) & (US\$/Unit)

Table 10. Global Underwater Breathing Apparatus (UBA) Sales by Application (2018-2023) & (K Units)

Table 11. Global Underwater Breathing Apparatus (UBA) Sales Market Share by Application (2018-2023)

Table 12. Global Underwater Breathing Apparatus (UBA) Revenue by Application (2018-2023)

Table 13. Global Underwater Breathing Apparatus (UBA) Revenue Market Share by Application (2018-2023)

Table 14. Global Underwater Breathing Apparatus (UBA) Sale Price by Application (2018-2023) & (US\$/Unit)

Table 15. Global Underwater Breathing Apparatus (UBA) Sales by Company (2018-2023) & (K Units)

Table 16. Global Underwater Breathing Apparatus (UBA) Sales Market Share by Company (2018-2023)

Table 17. Global Underwater Breathing Apparatus (UBA) Revenue by Company (2018-2023) (\$ Millions)

Table 18. Global Underwater Breathing Apparatus (UBA) Revenue Market Share by Company (2018-2023)

Table 19. Global Underwater Breathing Apparatus (UBA) Sale Price by Company



(2018-2023) & (US\$/Unit)

Table 20. Key Manufacturers Underwater Breathing Apparatus (UBA) Producing Area Distribution and Sales Area

Table 21. Players Underwater Breathing Apparatus (UBA) Products Offered

Table 22. Underwater Breathing Apparatus (UBA) Concentration Ratio (CR3, CR5 and CR10) & (2018-2023)

Table 23. New Products and Potential Entrants

Table 24. Mergers & Acquisitions, Expansion

Table 25. Global Underwater Breathing Apparatus (UBA) Sales by Geographic Region (2018-2023) & (K Units)

Table 26. Global Underwater Breathing Apparatus (UBA) Sales Market Share Geographic Region (2018-2023)

Table 27. Global Underwater Breathing Apparatus (UBA) Revenue by Geographic Region (2018-2023) & (\$ millions)

Table 28. Global Underwater Breathing Apparatus (UBA) Revenue Market Share by Geographic Region (2018-2023)

Table 29. Global Underwater Breathing Apparatus (UBA) Sales by Country/Region (2018-2023) & (K Units)

Table 30. Global Underwater Breathing Apparatus (UBA) Sales Market Share by Country/Region (2018-2023)

Table 31. Global Underwater Breathing Apparatus (UBA) Revenue by Country/Region (2018-2023) & (\$ millions)

Table 32. Global Underwater Breathing Apparatus (UBA) Revenue Market Share by Country/Region (2018-2023)

Table 33. Americas Underwater Breathing Apparatus (UBA) Sales by Country (2018-2023) & (K Units)

Table 34. Americas Underwater Breathing Apparatus (UBA) Sales Market Share by Country (2018-2023)

Table 35. Americas Underwater Breathing Apparatus (UBA) Revenue by Country (2018-2023) & (\$ Millions)

Table 36. Americas Underwater Breathing Apparatus (UBA) Revenue Market Share by Country (2018-2023)

Table 37. Americas Underwater Breathing Apparatus (UBA) Sales by Type (2018-2023) & (K Units)

Table 38. Americas Underwater Breathing Apparatus (UBA) Sales by Application (2018-2023) & (K Units)

Table 39. APAC Underwater Breathing Apparatus (UBA) Sales by Region (2018-2023) & (K Units)

Table 40. APAC Underwater Breathing Apparatus (UBA) Sales Market Share by Region



(2018-2023)

Table 41. APAC Underwater Breathing Apparatus (UBA) Revenue by Region (2018-2023) & (\$ Millions)

Table 42. APAC Underwater Breathing Apparatus (UBA) Revenue Market Share by Region (2018-2023)

Table 43. APAC Underwater Breathing Apparatus (UBA) Sales by Type (2018-2023) & (K Units)

Table 44. APAC Underwater Breathing Apparatus (UBA) Sales by Application (2018-2023) & (K Units)

Table 45. Europe Underwater Breathing Apparatus (UBA) Sales by Country (2018-2023) & (K Units)

Table 46. Europe Underwater Breathing Apparatus (UBA) Sales Market Share by Country (2018-2023)

Table 47. Europe Underwater Breathing Apparatus (UBA) Revenue by Country (2018-2023) & (\$ Millions)

Table 48. Europe Underwater Breathing Apparatus (UBA) Revenue Market Share by Country (2018-2023)

Table 49. Europe Underwater Breathing Apparatus (UBA) Sales by Type (2018-2023) & (K Units)

Table 50. Europe Underwater Breathing Apparatus (UBA) Sales by Application (2018-2023) & (K Units)

Table 51. Middle East & Africa Underwater Breathing Apparatus (UBA) Sales by Country (2018-2023) & (K Units)

Table 52. Middle East & Africa Underwater Breathing Apparatus (UBA) Sales Market Share by Country (2018-2023)

Table 53. Middle East & Africa Underwater Breathing Apparatus (UBA) Revenue by Country (2018-2023) & (\$ Millions)

Table 54. Middle East & Africa Underwater Breathing Apparatus (UBA) Revenue Market Share by Country (2018-2023)

Table 55. Middle East & Africa Underwater Breathing Apparatus (UBA) Sales by Type (2018-2023) & (K Units)

Table 56. Middle East & Africa Underwater Breathing Apparatus (UBA) Sales by Application (2018-2023) & (K Units)

Table 57. Key Market Drivers & Growth Opportunities of Underwater Breathing Apparatus (UBA)

Table 58. Key Market Challenges & Risks of Underwater Breathing Apparatus (UBA)

Table 59. Key Industry Trends of Underwater Breathing Apparatus (UBA)

Table 60. Underwater Breathing Apparatus (UBA) Raw Material

Table 61. Key Suppliers of Raw Materials



- Table 62. Underwater Breathing Apparatus (UBA) Distributors List
- Table 63. Underwater Breathing Apparatus (UBA) Customer List
- Table 64. Global Underwater Breathing Apparatus (UBA) Sales Forecast by Region (2024-2029) & (K Units)
- Table 65. Global Underwater Breathing Apparatus (UBA) Revenue Forecast by Region (2024-2029) & (\$ millions)
- Table 66. Americas Underwater Breathing Apparatus (UBA) Sales Forecast by Country (2024-2029) & (K Units)
- Table 67. Americas Underwater Breathing Apparatus (UBA) Revenue Forecast by Country (2024-2029) & (\$ millions)
- Table 68. APAC Underwater Breathing Apparatus (UBA) Sales Forecast by Region (2024-2029) & (K Units)
- Table 69. APAC Underwater Breathing Apparatus (UBA) Revenue Forecast by Region (2024-2029) & (\$ millions)
- Table 70. Europe Underwater Breathing Apparatus (UBA) Sales Forecast by Country (2024-2029) & (K Units)
- Table 71. Europe Underwater Breathing Apparatus (UBA) Revenue Forecast by Country (2024-2029) & (\$ millions)
- Table 72. Middle East & Africa Underwater Breathing Apparatus (UBA) Sales Forecast by Country (2024-2029) & (K Units)
- Table 73. Middle East & Africa Underwater Breathing Apparatus (UBA) Revenue Forecast by Country (2024-2029) & (\$ millions)
- Table 74. Global Underwater Breathing Apparatus (UBA) Sales Forecast by Type (2024-2029) & (K Units)
- Table 75. Global Underwater Breathing Apparatus (UBA) Revenue Forecast by Type (2024-2029) & (\$ Millions)
- Table 76. Global Underwater Breathing Apparatus (UBA) Sales Forecast by Application (2024-2029) & (K Units)
- Table 77. Global Underwater Breathing Apparatus (UBA) Revenue Forecast by Application (2024-2029) & (\$ Millions)
- Table 78. Aqua Lung Basic Information, Underwater Breathing Apparatus (UBA) Manufacturing Base, Sales Area and Its Competitors
- Table 79. Aqua Lung Underwater Breathing Apparatus (UBA) Product Portfolios and Specifications
- Table 80. Aqua Lung Underwater Breathing Apparatus (UBA) Sales (K Units), Revenue (\$ Million), Price (US\$/Unit) and Gross Margin (2018-2023)
- Table 81. Aqua Lung Main Business
- Table 82. Aqua Lung Latest Developments
- Table 83. Johnson Outdoors Basic Information, Underwater Breathing Apparatus (UBA)



Manufacturing Base, Sales Area and Its Competitors

Table 84. Johnson Outdoors Underwater Breathing Apparatus (UBA) Product Portfolios and Specifications

Table 85. Johnson Outdoors Underwater Breathing Apparatus (UBA) Sales (K Units),

Revenue (\$ Million), Price (US\$/Unit) and Gross Margin (2018-2023)

Table 86. Johnson Outdoors Main Business

Table 87. Johnson Outdoors Latest Developments

Table 88. Mares Basic Information, Underwater Breathing Apparatus (UBA)

Manufacturing Base, Sales Area and Its Competitors

Table 89. Mares Underwater Breathing Apparatus (UBA) Product Portfolios and Specifications

Table 90. Mares Underwater Breathing Apparatus (UBA) Sales (K Units), Revenue (\$ Million), Price (US\$/Unit) and Gross Margin (2018-2023)

Table 91. Mares Main Business

Table 92. Mares Latest Developments

Table 93. Poseidon Basic Information, Underwater Breathing Apparatus (UBA)

Manufacturing Base, Sales Area and Its Competitors

Table 94. Poseidon Underwater Breathing Apparatus (UBA) Product Portfolios and Specifications

Table 95. Poseidon Underwater Breathing Apparatus (UBA) Sales (K Units), Revenue (\$ Million), Price (US\$/Unit) and Gross Margin (2018-2023)

Table 96. Poseidon Main Business

Table 97. Poseidon Latest Developments

Table 98. Tusa Basic Information, Underwater Breathing Apparatus (UBA)

Manufacturing Base, Sales Area and Its Competitors

Table 99. Tusa Underwater Breathing Apparatus (UBA) Product Portfolios and Specifications

Table 100. Tusa Underwater Breathing Apparatus (UBA) Sales (K Units), Revenue (\$ Million), Price (US\$/Unit) and Gross Margin (2018-2023)

Table 101. Tusa Main Business

Table 102. Tusa Latest Developments

Table 103. Seac Basic Information, Underwater Breathing Apparatus (UBA)

Manufacturing Base, Sales Area and Its Competitors

Table 104. Seac Underwater Breathing Apparatus (UBA) Product Portfolios and Specifications

Table 105. Seac Underwater Breathing Apparatus (UBA) Sales (K Units), Revenue (\$ Million), Price (US\$/Unit) and Gross Margin (2018-2023)

Table 106. Seac Main Business

Table 107. Seac Latest Developments



Table 108. Sherwood Scuba Basic Information, Underwater Breathing Apparatus (UBA) Manufacturing Base, Sales Area and Its Competitors

Table 109. Sherwood Scuba Underwater Breathing Apparatus (UBA) Product Portfolios and Specifications

Table 110. Sherwood Scuba Underwater Breathing Apparatus (UBA) Sales (K Units),

Revenue (\$ Million), Price (US\$/Unit) and Gross Margin (2018-2023)

Table 111. Sherwood Scuba Main Business

Table 112. Sherwood Scuba Latest Developments

Table 113. American Underwater Products Basic Information, Underwater Breathing

Apparatus (UBA) Manufacturing Base, Sales Area and Its Competitors

Table 114. American Underwater Products Underwater Breathing Apparatus (UBA)

Product Portfolios and Specifications

Table 115. American Underwater Products Underwater Breathing Apparatus (UBA)

Sales (K Units), Revenue (\$ Million), Price (US\$/Unit) and Gross Margin (2018-2023)

Table 116. American Underwater Products Main Business

Table 117. American Underwater Products Latest Developments

Table 118. Saekodive Basic Information, Underwater Breathing Apparatus (UBA)

Manufacturing Base, Sales Area and Its Competitors

Table 119. Saekodive Underwater Breathing Apparatus (UBA) Product Portfolios and Specifications

Table 120. Saekodive Underwater Breathing Apparatus (UBA) Sales (K Units),

Revenue (\$ Million), Price (US\$/Unit) and Gross Margin (2018-2023)

Table 121. Saekodive Main Business

Table 122. Saekodive Latest Developments

Table 123. Cressi Basic Information, Underwater Breathing Apparatus (UBA)

Manufacturing Base, Sales Area and Its Competitors

Table 124. Cressi Underwater Breathing Apparatus (UBA) Product Portfolios and Specifications

Table 125. Cressi Underwater Breathing Apparatus (UBA) Sales (K Units), Revenue (\$ Million), Price (US\$/Unit) and Gross Margin (2018-2023)

Table 126. Cressi Main Business

Table 127. Cressi Latest Developments

Table 128. Beuchat International Basic Information, Underwater Breathing Apparatus

(UBA) Manufacturing Base, Sales Area and Its Competitors

Table 129. Beuchat International Underwater Breathing Apparatus (UBA) Product Portfolios and Specifications

Table 130. Beuchat International Underwater Breathing Apparatus (UBA) Sales (K

Units), Revenue (\$ Million), Price (US\$/Unit) and Gross Margin (2018-2023)

Table 131. Beuchat International Main Business



Table 132. Beuchat International Latest Developments

Table 133. IST Sports Basic Information, Underwater Breathing Apparatus (UBA)

Manufacturing Base, Sales Area and Its Competitors

Table 134. IST Sports Underwater Breathing Apparatus (UBA) Product Portfolios and Specifications

Table 135. IST Sports Underwater Breathing Apparatus (UBA) Sales (K Units),

Revenue (\$ Million), Price (US\$/Unit) and Gross Margin (2018-2023)

Table 136. IST Sports Main Business

Table 137. IST Sports Latest Developments

Table 138. Dive Rite Basic Information, Underwater Breathing Apparatus (UBA)

Manufacturing Base, Sales Area and Its Competitors

Table 139. Dive Rite Underwater Breathing Apparatus (UBA) Product Portfolios and Specifications

Table 140. Dive Rite Underwater Breathing Apparatus (UBA) Sales (K Units), Revenue (\$ Million), Price (US\$/Unit) and Gross Margin (2018-2023)

Table 141. Dive Rite Main Business

Table 142. Dive Rite Latest Developments

Table 143. Aquatec-Duton Basic Information, Underwater Breathing Apparatus (UBA) Manufacturing Base, Sales Area and Its Competitors

Table 144. Aquatec-Duton Underwater Breathing Apparatus (UBA) Product Portfolios and Specifications

Table 145. Aquatec-Duton Underwater Breathing Apparatus (UBA) Sales (K Units),

Revenue (\$ Million), Price (US\$/Unit) and Gross Margin (2018-2023)

Table 146. Aquatec-Duton Main Business

Table 147. Aquatec-Duton Latest Developments

Table 148. Zeagles Systems Basic Information, Underwater Breathing Apparatus (UBA) Manufacturing Base, Sales Area and Its Competitors

Table 149. Zeagles Systems Underwater Breathing Apparatus (UBA) Product Portfolios and Specifications

Table 150. Zeagles Systems Underwater Breathing Apparatus (UBA) Sales (K Units),

Revenue (\$ Million), Price (US\$/Unit) and Gross Margin (2018-2023)

Table 151. Zeagles Systems Main Business

Table 152. Zeagles Systems Latest Developments

Table 153. H2Odyssey Basic Information, Underwater Breathing Apparatus (UBA)

Manufacturing Base, Sales Area and Its Competitors

Table 154. H2Odyssey Underwater Breathing Apparatus (UBA) Product Portfolios and Specifications

Table 155. H2Odyssey Underwater Breathing Apparatus (UBA) Sales (K Units),

Revenue (\$ Million), Price (US\$/Unit) and Gross Margin (2018-2023)



Table 156. H2Odyssey Main Business

Table 157. H2Odyssey Latest Developments

Table 158. Atomic Aquatics Basic Information, Underwater Breathing Apparatus (UBA)

Manufacturing Base, Sales Area and Its Competitors

Table 159. Atomic Aquatics Underwater Breathing Apparatus (UBA) Product Portfolios and Specifications

Table 160. Atomic Aquatics Underwater Breathing Apparatus (UBA) Sales (K Units),

Revenue (\$ Million), Price (US\$/Unit) and Gross Margin (2018-2023)

Table 161. Atomic Aquatics Main Business

Table 162. Atomic Aquatics Latest Developments



List Of Figures

LIST OF FIGURES

- Figure 1. Picture of Underwater Breathing Apparatus (UBA)
- Figure 2. Underwater Breathing Apparatus (UBA) Report Years Considered
- Figure 3. Research Objectives
- Figure 4. Research Methodology
- Figure 5. Research Process and Data Source
- Figure 6. Global Underwater Breathing Apparatus (UBA) Sales Growth Rate 2018-2029 (K Units)
- Figure 7. Global Underwater Breathing Apparatus (UBA) Revenue Growth Rate 2018-2029 (\$ Millions)
- Figure 8. Underwater Breathing Apparatus (UBA) Sales by Region (2018, 2022 & 2029) & (\$ Millions)
- Figure 9. Product Picture of Open
- Figure 10. Product Picture of Enclosed
- Figure 11. Global Underwater Breathing Apparatus (UBA) Sales Market Share by Type in 2022
- Figure 12. Global Underwater Breathing Apparatus (UBA) Revenue Market Share by Type (2018-2023)
- Figure 13. Underwater Breathing Apparatus (UBA) Consumed in Recreational
- Figure 14. Global Underwater Breathing Apparatus (UBA) Market: Recreational (2018-2023) & (K Units)
- Figure 15. Underwater Breathing Apparatus (UBA) Consumed in Commercial
- Figure 16. Global Underwater Breathing Apparatus (UBA) Market: Commercial (2018-2023) & (K Units)
- Figure 17. Underwater Breathing Apparatus (UBA) Consumed in Military
- Figure 18. Global Underwater Breathing Apparatus (UBA) Market: Military (2018-2023) & (K Units)
- Figure 19. Global Underwater Breathing Apparatus (UBA) Sales Market Share by Application (2022)
- Figure 20. Global Underwater Breathing Apparatus (UBA) Revenue Market Share by Application in 2022
- Figure 21. Underwater Breathing Apparatus (UBA) Sales Market by Company in 2022 (K Units)
- Figure 22. Global Underwater Breathing Apparatus (UBA) Sales Market Share by Company in 2022
- Figure 23. Underwater Breathing Apparatus (UBA) Revenue Market by Company in



2022 (\$ Million)

Figure 24. Global Underwater Breathing Apparatus (UBA) Revenue Market Share by Company in 2022

Figure 25. Global Underwater Breathing Apparatus (UBA) Sales Market Share by Geographic Region (2018-2023)

Figure 26. Global Underwater Breathing Apparatus (UBA) Revenue Market Share by Geographic Region in 2022

Figure 27. Americas Underwater Breathing Apparatus (UBA) Sales 2018-2023 (K Units)

Figure 28. Americas Underwater Breathing Apparatus (UBA) Revenue 2018-2023 (\$ Millions)

Figure 29. APAC Underwater Breathing Apparatus (UBA) Sales 2018-2023 (K Units)

Figure 30. APAC Underwater Breathing Apparatus (UBA) Revenue 2018-2023 (\$ Millions)

Figure 31. Europe Underwater Breathing Apparatus (UBA) Sales 2018-2023 (K Units)

Figure 32. Europe Underwater Breathing Apparatus (UBA) Revenue 2018-2023 (\$ Millions)

Figure 33. Middle East & Africa Underwater Breathing Apparatus (UBA) Sales 2018-2023 (K Units)

Figure 34. Middle East & Africa Underwater Breathing Apparatus (UBA) Revenue 2018-2023 (\$ Millions)

Figure 35. Americas Underwater Breathing Apparatus (UBA) Sales Market Share by Country in 2022

Figure 36. Americas Underwater Breathing Apparatus (UBA) Revenue Market Share by Country in 2022

Figure 37. Americas Underwater Breathing Apparatus (UBA) Sales Market Share by Type (2018-2023)

Figure 38. Americas Underwater Breathing Apparatus (UBA) Sales Market Share by Application (2018-2023)

Figure 39. United States Underwater Breathing Apparatus (UBA) Revenue Growth 2018-2023 (\$ Millions)

Figure 40. Canada Underwater Breathing Apparatus (UBA) Revenue Growth 2018-2023 (\$ Millions)

Figure 41. Mexico Underwater Breathing Apparatus (UBA) Revenue Growth 2018-2023 (\$ Millions)

Figure 42. Brazil Underwater Breathing Apparatus (UBA) Revenue Growth 2018-2023 (\$ Millions)

Figure 43. APAC Underwater Breathing Apparatus (UBA) Sales Market Share by Region in 2022

Figure 44. APAC Underwater Breathing Apparatus (UBA) Revenue Market Share by



Regions in 2022

Figure 45. APAC Underwater Breathing Apparatus (UBA) Sales Market Share by Type (2018-2023)

Figure 46. APAC Underwater Breathing Apparatus (UBA) Sales Market Share by Application (2018-2023)

Figure 47. China Underwater Breathing Apparatus (UBA) Revenue Growth 2018-2023 (\$ Millions)

Figure 48. Japan Underwater Breathing Apparatus (UBA) Revenue Growth 2018-2023 (\$ Millions)

Figure 49. South Korea Underwater Breathing Apparatus (UBA) Revenue Growth 2018-2023 (\$ Millions)

Figure 50. Southeast Asia Underwater Breathing Apparatus (UBA) Revenue Growth 2018-2023 (\$ Millions)

Figure 51. India Underwater Breathing Apparatus (UBA) Revenue Growth 2018-2023 (\$ Millions)

Figure 52. Australia Underwater Breathing Apparatus (UBA) Revenue Growth 2018-2023 (\$ Millions)

Figure 53. China Taiwan Underwater Breathing Apparatus (UBA) Revenue Growth 2018-2023 (\$ Millions)

Figure 54. Europe Underwater Breathing Apparatus (UBA) Sales Market Share by Country in 2022

Figure 55. Europe Underwater Breathing Apparatus (UBA) Revenue Market Share by Country in 2022

Figure 56. Europe Underwater Breathing Apparatus (UBA) Sales Market Share by Type (2018-2023)

Figure 57. Europe Underwater Breathing Apparatus (UBA) Sales Market Share by Application (2018-2023)

Figure 58. Germany Underwater Breathing Apparatus (UBA) Revenue Growth 2018-2023 (\$ Millions)

Figure 59. France Underwater Breathing Apparatus (UBA) Revenue Growth 2018-2023 (\$ Millions)

Figure 60. UK Underwater Breathing Apparatus (UBA) Revenue Growth 2018-2023 (\$ Millions)

Figure 61. Italy Underwater Breathing Apparatus (UBA) Revenue Growth 2018-2023 (\$ Millions)

Figure 62. Russia Underwater Breathing Apparatus (UBA) Revenue Growth 2018-2023 (\$ Millions)

Figure 63. Middle East & Africa Underwater Breathing Apparatus (UBA) Sales Market Share by Country in 2022



Figure 64. Middle East & Africa Underwater Breathing Apparatus (UBA) Revenue Market Share by Country in 2022

Figure 65. Middle East & Africa Underwater Breathing Apparatus (UBA) Sales Market Share by Type (2018-2023)

Figure 66. Middle East & Africa Underwater Breathing Apparatus (UBA) Sales Market Share by Application (2018-2023)

Figure 67. Egypt Underwater Breathing Apparatus (UBA) Revenue Growth 2018-2023 (\$ Millions)

Figure 68. South Africa Underwater Breathing Apparatus (UBA) Revenue Growth 2018-2023 (\$ Millions)

Figure 69. Israel Underwater Breathing Apparatus (UBA) Revenue Growth 2018-2023 (\$ Millions)

Figure 70. Turkey Underwater Breathing Apparatus (UBA) Revenue Growth 2018-2023 (\$ Millions)

Figure 71. GCC Country Underwater Breathing Apparatus (UBA) Revenue Growth 2018-2023 (\$ Millions)

Figure 72. Manufacturing Cost Structure Analysis of Underwater Breathing Apparatus (UBA) in 2022

Figure 73. Manufacturing Process Analysis of Underwater Breathing Apparatus (UBA)

Figure 74. Industry Chain Structure of Underwater Breathing Apparatus (UBA)

Figure 75. Channels of Distribution

Figure 76. Global Underwater Breathing Apparatus (UBA) Sales Market Forecast by Region (2024-2029)

Figure 77. Global Underwater Breathing Apparatus (UBA) Revenue Market Share Forecast by Region (2024-2029)

Figure 78. Global Underwater Breathing Apparatus (UBA) Sales Market Share Forecast by Type (2024-2029)

Figure 79. Global Underwater Breathing Apparatus (UBA) Revenue Market Share Forecast by Type (2024-2029)

Figure 80. Global Underwater Breathing Apparatus (UBA) Sales Market Share Forecast by Application (2024-2029)

Figure 81. Global Underwater Breathing Apparatus (UBA) Revenue Market Share Forecast by Application (2024-2029)



I would like to order

Product name: Global Underwater Breathing Apparatus (UBA) Market Growth 2023-2029

Product link: https://marketpublishers.com/r/G1A9184EB639EN.html

Price: US\$ 3,660.00 (Single User License / Electronic Delivery)

If you want to order Corporate License or Hard Copy, please, contact our Customer

Service:

info@marketpublishers.com

Payment

To pay by Credit Card (Visa, MasterCard, American Express, PayPal), please, click button on product page https://marketpublishers.com/r/G1A9184EB639EN.html

To pay by Wire Transfer, please, fill in your contact details in the form below:

First name:	
Last name:	
Email:	
Company:	
Address:	
City:	
Zip code:	
Country:	
Tel:	
Fax:	
Your message:	
	**All fields are required
	Custumer signature

Please, note that by ordering from marketpublishers.com you are agreeing to our Terms & Conditions at https://marketpublishers.com/docs/terms.html

To place an order via fax simply print this form, fill in the information below and fax the completed form to +44 20 7900 3970