

Global Underarm Sweat Pads Market Growth 2024-2030

https://marketpublishers.com/r/G4B3FBEA971CEN.html

Date: June 2024

Pages: 112

Price: US\$ 3,660.00 (Single User License)

ID: G4B3FBEA971CEN

Abstracts

The report requires updating with new data and is sent in 48 hours after order is placed.

According to our LPI (LP Information) latest study, the global Underarm Sweat Pads market size was valued at US\$ million in 2023. With growing demand in downstream market, the Underarm Sweat Pads is forecast to a readjusted size of US\$ million by 2030 with a CAGR of % during review period.

The research report highlights the growth potential of the global Underarm Sweat Pads market. Underarm Sweat Pads are expected to show stable growth in the future market. However, product differentiation, reducing costs, and supply chain optimization remain crucial for the widespread adoption of Underarm Sweat Pads. Market players need to invest in research and development, forge strategic partnerships, and align their offerings with evolving consumer preferences to capitalize on the immense opportunities presented by the Underarm Sweat Pads market.

Key Features:

The report on Underarm Sweat Pads market reflects various aspects and provide valuable insights into the industry.

Market Size and Growth: The research report provide an overview of the current size and growth of the Underarm Sweat Pads market. It may include historical data, market segmentation by Type (e.g., Disposable Product, Reusable Product), and regional breakdowns.

Market Drivers and Challenges: The report can identify and analyse the factors driving



the growth of the Underarm Sweat Pads market, such as government regulations, environmental concerns, technological advancements, and changing consumer preferences. It can also highlight the challenges faced by the industry, including infrastructure limitations, range anxiety, and high upfront costs.

Competitive Landscape: The research report provides analysis of the competitive landscape within the Underarm Sweat Pads market. It includes profiles of key players, their market share, strategies, and product offerings. The report can also highlight emerging players and their potential impact on the market.

Technological Developments: The research report can delve into the latest technological developments in the Underarm Sweat Pads industry. This include advancements in Underarm Sweat Pads technology, Underarm Sweat Pads new entrants, Underarm Sweat Pads new investment, and other innovations that are shaping the future of Underarm Sweat Pads.

Downstream Procumbent Preference: The report can shed light on customer procumbent behaviour and adoption trends in the Underarm Sweat Pads market. It includes factors influencing customer ' purchasing decisions, preferences for Underarm Sweat Pads product.

Government Policies and Incentives: The research report analyse the impact of government policies and incentives on the Underarm Sweat Pads market. This may include an assessment of regulatory frameworks, subsidies, tax incentives, and other measures aimed at promoting Underarm Sweat Pads market. The report also evaluates the effectiveness of these policies in driving market growth.

Environmental Impact and Sustainability: The research report assess the environmental impact and sustainability aspects of the Underarm Sweat Pads market.

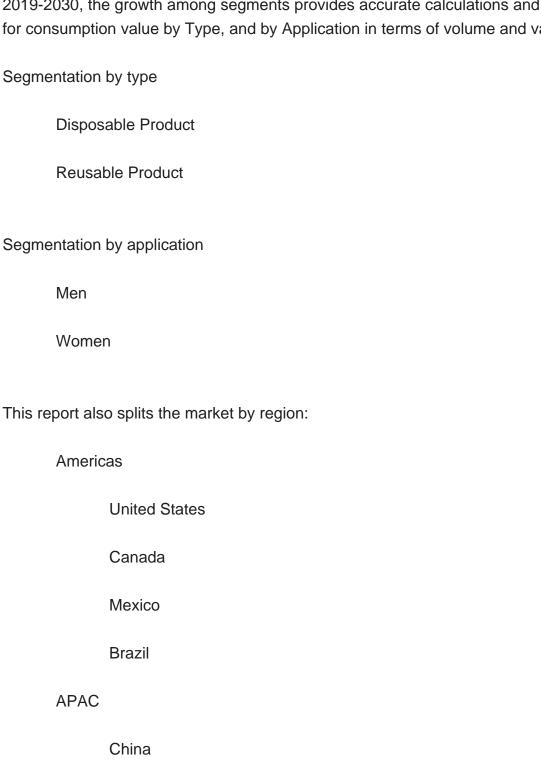
Market Forecasts and Future Outlook: Based on the analysis conducted, the research report provide market forecasts and outlook for the Underarm Sweat Pads industry. This includes projections of market size, growth rates, regional trends, and predictions on technological advancements and policy developments.

Recommendations and Opportunities: The report conclude with recommendations for industry stakeholders, policymakers, and investors. It highlights potential opportunities for market players to capitalize on emerging trends, overcome challenges, and contribute to the growth and development of the Underarm Sweat Pads market.



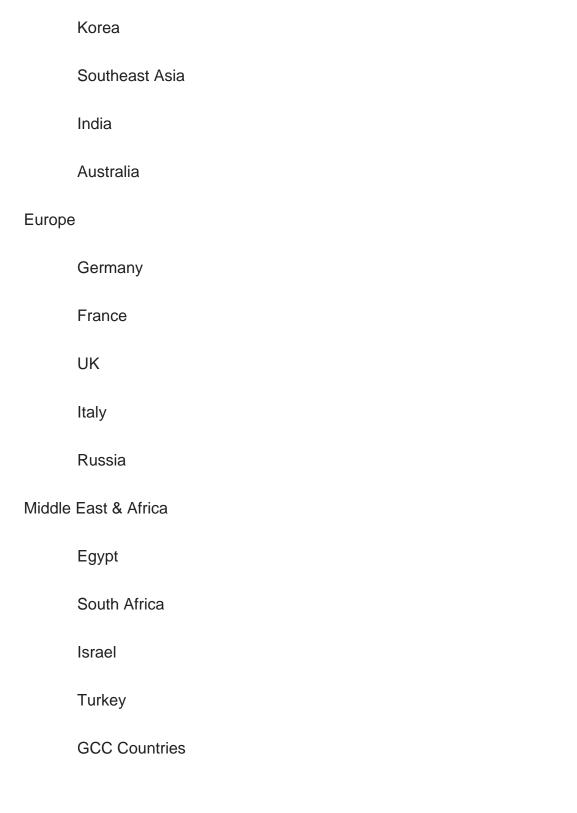
Market Segmentation:

Underarm Sweat Pads market is split by Type and by Application. For the period 2019-2030, the growth among segments provides accurate calculations and forecasts for consumption value by Type, and by Application in terms of volume and value.



Japan

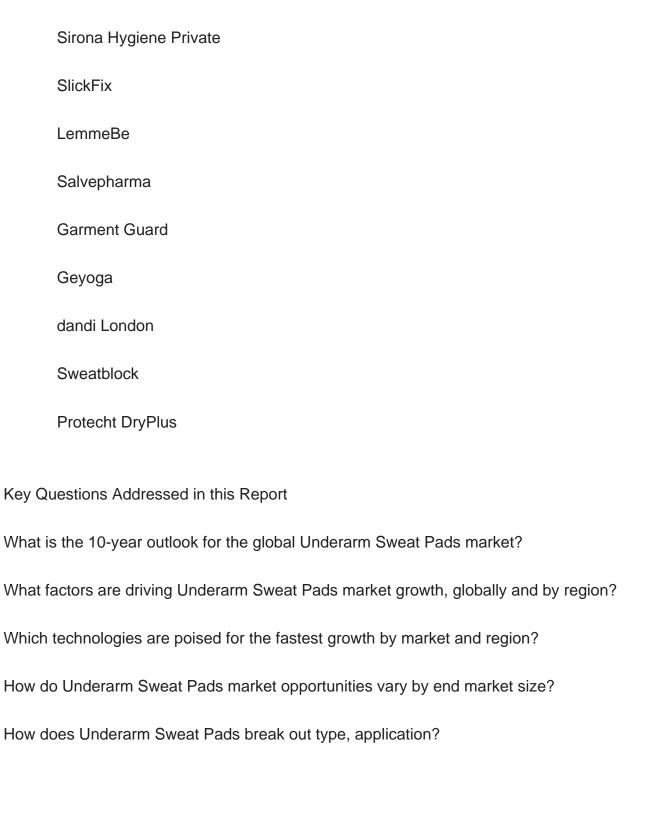




The below companies that are profiled have been selected based on inputs gathered from primary experts and analyzing the company's coverage, product portfolio, its market penetration.

Redcliffe Hygiene Privated







Contents

1 SCOPE OF THE REPORT

- 1.1 Market Introduction
- 1.2 Years Considered
- 1.3 Research Objectives
- 1.4 Market Research Methodology
- 1.5 Research Process and Data Source
- 1.6 Economic Indicators
- 1.7 Currency Considered
- 1.8 Market Estimation Caveats

2 EXECUTIVE SUMMARY

- 2.1 World Market Overview
 - 2.1.1 Global Underarm Sweat Pads Annual Sales 2019-2030
- 2.1.2 World Current & Future Analysis for Underarm Sweat Pads by Geographic Region, 2019, 2023 & 2030
- 2.1.3 World Current & Future Analysis for Underarm Sweat Pads by Country/Region, 2019, 2023 & 2030
- 2.2 Underarm Sweat Pads Segment by Type
 - 2.2.1 Disposable Product
 - 2.2.2 Reusable Product
- 2.3 Underarm Sweat Pads Sales by Type
 - 2.3.1 Global Underarm Sweat Pads Sales Market Share by Type (2019-2024)
 - 2.3.2 Global Underarm Sweat Pads Revenue and Market Share by Type (2019-2024)
 - 2.3.3 Global Underarm Sweat Pads Sale Price by Type (2019-2024)
- 2.4 Underarm Sweat Pads Segment by Application
 - 2.4.1 Men
 - 2.4.2 Women
- 2.5 Underarm Sweat Pads Sales by Application
 - 2.5.1 Global Underarm Sweat Pads Sale Market Share by Application (2019-2024)
- 2.5.2 Global Underarm Sweat Pads Revenue and Market Share by Application (2019-2024)
 - 2.5.3 Global Underarm Sweat Pads Sale Price by Application (2019-2024)

3 GLOBAL UNDERARM SWEAT PADS BY COMPANY



- 3.1 Global Underarm Sweat Pads Breakdown Data by Company
 - 3.1.1 Global Underarm Sweat Pads Annual Sales by Company (2019-2024)
 - 3.1.2 Global Underarm Sweat Pads Sales Market Share by Company (2019-2024)
- 3.2 Global Underarm Sweat Pads Annual Revenue by Company (2019-2024)
 - 3.2.1 Global Underarm Sweat Pads Revenue by Company (2019-2024)
- 3.2.2 Global Underarm Sweat Pads Revenue Market Share by Company (2019-2024)
- 3.3 Global Underarm Sweat Pads Sale Price by Company
- 3.4 Key Manufacturers Underarm Sweat Pads Producing Area Distribution, Sales Area, Product Type
 - 3.4.1 Key Manufacturers Underarm Sweat Pads Product Location Distribution
 - 3.4.2 Players Underarm Sweat Pads Products Offered
- 3.5 Market Concentration Rate Analysis
 - 3.5.1 Competition Landscape Analysis
 - 3.5.2 Concentration Ratio (CR3, CR5 and CR10) & (2019-2024)
- 3.6 New Products and Potential Entrants
- 3.7 Mergers & Acquisitions, Expansion

4 WORLD HISTORIC REVIEW FOR UNDERARM SWEAT PADS BY GEOGRAPHIC REGION

- 4.1 World Historic Underarm Sweat Pads Market Size by Geographic Region (2019-2024)
- 4.1.1 Global Underarm Sweat Pads Annual Sales by Geographic Region (2019-2024)
- 4.1.2 Global Underarm Sweat Pads Annual Revenue by Geographic Region (2019-2024)
- 4.2 World Historic Underarm Sweat Pads Market Size by Country/Region (2019-2024)
- 4.2.1 Global Underarm Sweat Pads Annual Sales by Country/Region (2019-2024)
- 4.2.2 Global Underarm Sweat Pads Annual Revenue by Country/Region (2019-2024)
- 4.3 Americas Underarm Sweat Pads Sales Growth
- 4.4 APAC Underarm Sweat Pads Sales Growth
- 4.5 Europe Underarm Sweat Pads Sales Growth
- 4.6 Middle East & Africa Underarm Sweat Pads Sales Growth

5 AMERICAS

- 5.1 Americas Underarm Sweat Pads Sales by Country
 - 5.1.1 Americas Underarm Sweat Pads Sales by Country (2019-2024)
 - 5.1.2 Americas Underarm Sweat Pads Revenue by Country (2019-2024)
- 5.2 Americas Underarm Sweat Pads Sales by Type



- 5.3 Americas Underarm Sweat Pads Sales by Application
- 5.4 United States
- 5.5 Canada
- 5.6 Mexico
- 5.7 Brazil

6 APAC

- 6.1 APAC Underarm Sweat Pads Sales by Region
 - 6.1.1 APAC Underarm Sweat Pads Sales by Region (2019-2024)
 - 6.1.2 APAC Underarm Sweat Pads Revenue by Region (2019-2024)
- 6.2 APAC Underarm Sweat Pads Sales by Type
- 6.3 APAC Underarm Sweat Pads Sales by Application
- 6.4 China
- 6.5 Japan
- 6.6 South Korea
- 6.7 Southeast Asia
- 6.8 India
- 6.9 Australia
- 6.10 China Taiwan

7 EUROPE

- 7.1 Europe Underarm Sweat Pads by Country
 - 7.1.1 Europe Underarm Sweat Pads Sales by Country (2019-2024)
 - 7.1.2 Europe Underarm Sweat Pads Revenue by Country (2019-2024)
- 7.2 Europe Underarm Sweat Pads Sales by Type
- 7.3 Europe Underarm Sweat Pads Sales by Application
- 7.4 Germany
- 7.5 France
- 7.6 UK
- 7.7 Italy
- 7.8 Russia

8 MIDDLE EAST & AFRICA

- 8.1 Middle East & Africa Underarm Sweat Pads by Country
- 8.1.1 Middle East & Africa Underarm Sweat Pads Sales by Country (2019-2024)
- 8.1.2 Middle East & Africa Underarm Sweat Pads Revenue by Country (2019-2024)



- 8.2 Middle East & Africa Underarm Sweat Pads Sales by Type
- 8.3 Middle East & Africa Underarm Sweat Pads Sales by Application
- 8.4 Egypt
- 8.5 South Africa
- 8.6 Israel
- 8.7 Turkey
- 8.8 GCC Countries

9 MARKET DRIVERS, CHALLENGES AND TRENDS

- 9.1 Market Drivers & Growth Opportunities
- 9.2 Market Challenges & Risks
- 9.3 Industry Trends

10 MANUFACTURING COST STRUCTURE ANALYSIS

- 10.1 Raw Material and Suppliers
- 10.2 Manufacturing Cost Structure Analysis of Underarm Sweat Pads
- 10.3 Manufacturing Process Analysis of Underarm Sweat Pads
- 10.4 Industry Chain Structure of Underarm Sweat Pads

11 MARKETING, DISTRIBUTORS AND CUSTOMER

- 11.1 Sales Channel
 - 11.1.1 Direct Channels
 - 11.1.2 Indirect Channels
- 11.2 Underarm Sweat Pads Distributors
- 11.3 Underarm Sweat Pads Customer

12 WORLD FORECAST REVIEW FOR UNDERARM SWEAT PADS BY GEOGRAPHIC REGION

- 12.1 Global Underarm Sweat Pads Market Size Forecast by Region
- 12.1.1 Global Underarm Sweat Pads Forecast by Region (2025-2030)
- 12.1.2 Global Underarm Sweat Pads Annual Revenue Forecast by Region (2025-2030)
- 12.2 Americas Forecast by Country
- 12.3 APAC Forecast by Region
- 12.4 Europe Forecast by Country



- 12.5 Middle East & Africa Forecast by Country
- 12.6 Global Underarm Sweat Pads Forecast by Type
- 12.7 Global Underarm Sweat Pads Forecast by Application

13 KEY PLAYERS ANALYSIS

- 13.1 Redcliffe Hygiene Privated
 - 13.1.1 Redcliffe Hygiene Privated Company Information
- 13.1.2 Redcliffe Hygiene Privated Underarm Sweat Pads Product Portfolios and Specifications
- 13.1.3 Redcliffe Hygiene Privated Underarm Sweat Pads Sales, Revenue, Price and Gross Margin (2019-2024)
 - 13.1.4 Redcliffe Hygiene Privated Main Business Overview
 - 13.1.5 Redcliffe Hygiene Privated Latest Developments
- 13.2 Sirona Hygiene Private
 - 13.2.1 Sirona Hygiene Private Company Information
- 13.2.2 Sirona Hygiene Private Underarm Sweat Pads Product Portfolios and Specifications
- 13.2.3 Sirona Hygiene Private Underarm Sweat Pads Sales, Revenue, Price and Gross Margin (2019-2024)
 - 13.2.4 Sirona Hygiene Private Main Business Overview
 - 13.2.5 Sirona Hygiene Private Latest Developments
- 13.3 SlickFix
 - 13.3.1 SlickFix Company Information
 - 13.3.2 SlickFix Underarm Sweat Pads Product Portfolios and Specifications
- 13.3.3 SlickFix Underarm Sweat Pads Sales, Revenue, Price and Gross Margin (2019-2024)
 - 13.3.4 SlickFix Main Business Overview
 - 13.3.5 SlickFix Latest Developments
- 13.4 LemmeBe
 - 13.4.1 LemmeBe Company Information
 - 13.4.2 LemmeBe Underarm Sweat Pads Product Portfolios and Specifications
- 13.4.3 LemmeBe Underarm Sweat Pads Sales, Revenue, Price and Gross Margin (2019-2024)
 - 13.4.4 LemmeBe Main Business Overview
 - 13.4.5 LemmeBe Latest Developments
- 13.5 Salvepharma
 - 13.5.1 Salvepharma Company Information
 - 13.5.2 Salvepharma Underarm Sweat Pads Product Portfolios and Specifications



- 13.5.3 Salvepharma Underarm Sweat Pads Sales, Revenue, Price and Gross Margin (2019-2024)
 - 13.5.4 Salvepharma Main Business Overview
 - 13.5.5 Salvepharma Latest Developments
- 13.6 Garment Guard
 - 13.6.1 Garment Guard Company Information
 - 13.6.2 Garment Guard Underarm Sweat Pads Product Portfolios and Specifications
- 13.6.3 Garment Guard Underarm Sweat Pads Sales, Revenue, Price and Gross Margin (2019-2024)
 - 13.6.4 Garment Guard Main Business Overview
 - 13.6.5 Garment Guard Latest Developments
- 13.7 Geyoga
 - 13.7.1 Geyoga Company Information
 - 13.7.2 Geyoga Underarm Sweat Pads Product Portfolios and Specifications
- 13.7.3 Geyoga Underarm Sweat Pads Sales, Revenue, Price and Gross Margin (2019-2024)
 - 13.7.4 Geyoga Main Business Overview
 - 13.7.5 Geyoga Latest Developments
- 13.8 dandi London
 - 13.8.1 dandi London Company Information
 - 13.8.2 dandi London Underarm Sweat Pads Product Portfolios and Specifications
- 13.8.3 dandi London Underarm Sweat Pads Sales, Revenue, Price and Gross Margin (2019-2024)
 - 13.8.4 dandi London Main Business Overview
 - 13.8.5 dandi London Latest Developments
- 13.9 Sweatblock
 - 13.9.1 Sweatblock Company Information
 - 13.9.2 Sweatblock Underarm Sweat Pads Product Portfolios and Specifications
- 13.9.3 Sweatblock Underarm Sweat Pads Sales, Revenue, Price and Gross Margin (2019-2024)
 - 13.9.4 Sweatblock Main Business Overview
 - 13.9.5 Sweatblock Latest Developments
- 13.10 Protecht DryPlus
 - 13.10.1 Protecht DryPlus Company Information
 - 13.10.2 Protecht DryPlus Underarm Sweat Pads Product Portfolios and Specifications
- 13.10.3 Protecht DryPlus Underarm Sweat Pads Sales, Revenue, Price and Gross Margin (2019-2024)
 - 13.10.4 Protecht DryPlus Main Business Overview
 - 13.10.5 Protecht DryPlus Latest Developments



14 RESEARCH FINDINGS AND CONCLUSION



List Of Tables

LIST OF TABLES

- Table 1. Underarm Sweat Pads Annual Sales CAGR by Geographic Region (2019,
- 2023 & 2030) & (\$ millions)
- Table 2. Underarm Sweat Pads Annual Sales CAGR by Country/Region (2019, 2023 &
- 2030) & (\$ millions)
- Table 3. Major Players of Disposable Product
- Table 4. Major Players of Reusable Product
- Table 5. Global Underarm Sweat Pads Sales by Type (2019-2024) & (K Units)
- Table 6. Global Underarm Sweat Pads Sales Market Share by Type (2019-2024)
- Table 7. Global Underarm Sweat Pads Revenue by Type (2019-2024) & (\$ million)
- Table 8. Global Underarm Sweat Pads Revenue Market Share by Type (2019-2024)
- Table 9. Global Underarm Sweat Pads Sale Price by Type (2019-2024) & (US\$/Unit)
- Table 10. Global Underarm Sweat Pads Sales by Application (2019-2024) & (K Units)
- Table 11. Global Underarm Sweat Pads Sales Market Share by Application (2019-2024)
- Table 12. Global Underarm Sweat Pads Revenue by Application (2019-2024)
- Table 13. Global Underarm Sweat Pads Revenue Market Share by Application (2019-2024)
- Table 14. Global Underarm Sweat Pads Sale Price by Application (2019-2024) & (US\$/Unit)
- Table 15. Global Underarm Sweat Pads Sales by Company (2019-2024) & (K Units)
- Table 16. Global Underarm Sweat Pads Sales Market Share by Company (2019-2024)
- Table 17. Global Underarm Sweat Pads Revenue by Company (2019-2024) (\$ Millions)
- Table 18. Global Underarm Sweat Pads Revenue Market Share by Company (2019-2024)
- Table 19. Global Underarm Sweat Pads Sale Price by Company (2019-2024) & (US\$/Unit)
- Table 20. Key Manufacturers Underarm Sweat Pads Producing Area Distribution and Sales Area
- Table 21. Players Underarm Sweat Pads Products Offered
- Table 22. Underarm Sweat Pads Concentration Ratio (CR3, CR5 and CR10) & (2019-2024)
- Table 23. New Products and Potential Entrants
- Table 24. Mergers & Acquisitions, Expansion
- Table 25. Global Underarm Sweat Pads Sales by Geographic Region (2019-2024) & (K Units)
- Table 26. Global Underarm Sweat Pads Sales Market Share Geographic Region



(2019-2024)

- Table 27. Global Underarm Sweat Pads Revenue by Geographic Region (2019-2024) & (\$ millions)
- Table 28. Global Underarm Sweat Pads Revenue Market Share by Geographic Region (2019-2024)
- Table 29. Global Underarm Sweat Pads Sales by Country/Region (2019-2024) & (K Units)
- Table 30. Global Underarm Sweat Pads Sales Market Share by Country/Region (2019-2024)
- Table 31. Global Underarm Sweat Pads Revenue by Country/Region (2019-2024) & (\$ millions)
- Table 32. Global Underarm Sweat Pads Revenue Market Share by Country/Region (2019-2024)
- Table 33. Americas Underarm Sweat Pads Sales by Country (2019-2024) & (K Units)
- Table 34. Americas Underarm Sweat Pads Sales Market Share by Country (2019-2024)
- Table 35. Americas Underarm Sweat Pads Revenue by Country (2019-2024) & (\$ Millions)
- Table 36. Americas Underarm Sweat Pads Revenue Market Share by Country (2019-2024)
- Table 37. Americas Underarm Sweat Pads Sales by Type (2019-2024) & (K Units)
- Table 38. Americas Underarm Sweat Pads Sales by Application (2019-2024) & (K Units)
- Table 39. APAC Underarm Sweat Pads Sales by Region (2019-2024) & (K Units)
- Table 40. APAC Underarm Sweat Pads Sales Market Share by Region (2019-2024)
- Table 41. APAC Underarm Sweat Pads Revenue by Region (2019-2024) & (\$ Millions)
- Table 42. APAC Underarm Sweat Pads Revenue Market Share by Region (2019-2024)
- Table 43. APAC Underarm Sweat Pads Sales by Type (2019-2024) & (K Units)
- Table 44. APAC Underarm Sweat Pads Sales by Application (2019-2024) & (K Units)
- Table 45. Europe Underarm Sweat Pads Sales by Country (2019-2024) & (K Units)
- Table 46. Europe Underarm Sweat Pads Sales Market Share by Country (2019-2024)
- Table 47. Europe Underarm Sweat Pads Revenue by Country (2019-2024) & (\$ Millions)
- Table 48. Europe Underarm Sweat Pads Revenue Market Share by Country (2019-2024)
- Table 49. Europe Underarm Sweat Pads Sales by Type (2019-2024) & (K Units)
- Table 50. Europe Underarm Sweat Pads Sales by Application (2019-2024) & (K Units)
- Table 51. Middle East & Africa Underarm Sweat Pads Sales by Country (2019-2024) & (K Units)
- Table 52. Middle East & Africa Underarm Sweat Pads Sales Market Share by Country



(2019-2024)

Table 53. Middle East & Africa Underarm Sweat Pads Revenue by Country (2019-2024) & (\$ Millions)

Table 54. Middle East & Africa Underarm Sweat Pads Revenue Market Share by Country (2019-2024)

Table 55. Middle East & Africa Underarm Sweat Pads Sales by Type (2019-2024) & (K Units)

Table 56. Middle East & Africa Underarm Sweat Pads Sales by Application (2019-2024) & (K Units)

Table 57. Key Market Drivers & Growth Opportunities of Underarm Sweat Pads

Table 58. Key Market Challenges & Risks of Underarm Sweat Pads

Table 59. Key Industry Trends of Underarm Sweat Pads

Table 60. Underarm Sweat Pads Raw Material

Table 61. Key Suppliers of Raw Materials

Table 62. Underarm Sweat Pads Distributors List

Table 63. Underarm Sweat Pads Customer List

Table 64. Global Underarm Sweat Pads Sales Forecast by Region (2025-2030) & (K Units)

Table 65. Global Underarm Sweat Pads Revenue Forecast by Region (2025-2030) & (\$ millions)

Table 66. Americas Underarm Sweat Pads Sales Forecast by Country (2025-2030) & (K Units)

Table 67. Americas Underarm Sweat Pads Revenue Forecast by Country (2025-2030) & (\$ millions)

Table 68. APAC Underarm Sweat Pads Sales Forecast by Region (2025-2030) & (K Units)

Table 69. APAC Underarm Sweat Pads Revenue Forecast by Region (2025-2030) & (\$ millions)

Table 70. Europe Underarm Sweat Pads Sales Forecast by Country (2025-2030) & (K Units)

Table 71. Europe Underarm Sweat Pads Revenue Forecast by Country (2025-2030) & (\$ millions)

Table 72. Middle East & Africa Underarm Sweat Pads Sales Forecast by Country (2025-2030) & (K Units)

Table 73. Middle East & Africa Underarm Sweat Pads Revenue Forecast by Country (2025-2030) & (\$ millions)

Table 74. Global Underarm Sweat Pads Sales Forecast by Type (2025-2030) & (K Units)

Table 75. Global Underarm Sweat Pads Revenue Forecast by Type (2025-2030) & (\$



Millions)

Table 76. Global Underarm Sweat Pads Sales Forecast by Application (2025-2030) & (K Units)

Table 77. Global Underarm Sweat Pads Revenue Forecast by Application (2025-2030) & (\$ Millions)

Table 78. Redcliffe Hygiene Privated Basic Information, Underarm Sweat Pads Manufacturing Base, Sales Area and Its Competitors

Table 79. Redcliffe Hygiene Privated Underarm Sweat Pads Product Portfolios and Specifications

Table 80. Redcliffe Hygiene Privated Underarm Sweat Pads Sales (K Units), Revenue (\$ Million), Price (US\$/Unit) and Gross Margin (2019-2024)

Table 81. Redcliffe Hygiene Privated Main Business

Table 82. Redcliffe Hygiene Privated Latest Developments

Table 83. Sirona Hygiene Private Basic Information, Underarm Sweat Pads

Manufacturing Base, Sales Area and Its Competitors

Table 84. Sirona Hygiene Private Underarm Sweat Pads Product Portfolios and Specifications

Table 85. Sirona Hygiene Private Underarm Sweat Pads Sales (K Units), Revenue (\$ Million), Price (US\$/Unit) and Gross Margin (2019-2024)

Table 86. Sirona Hygiene Private Main Business

Table 87. Sirona Hygiene Private Latest Developments

Table 88. SlickFix Basic Information, Underarm Sweat Pads Manufacturing Base, Sales Area and Its Competitors

Table 89. SlickFix Underarm Sweat Pads Product Portfolios and Specifications

Table 90. SlickFix Underarm Sweat Pads Sales (K Units), Revenue (\$ Million), Price (US\$/Unit) and Gross Margin (2019-2024)

Table 91. SlickFix Main Business

Table 92. SlickFix Latest Developments

Table 93. LemmeBe Basic Information, Underarm Sweat Pads Manufacturing Base, Sales Area and Its Competitors

Table 94. LemmeBe Underarm Sweat Pads Product Portfolios and Specifications

Table 95. LemmeBe Underarm Sweat Pads Sales (K Units), Revenue (\$ Million), Price (US\$/Unit) and Gross Margin (2019-2024)

Table 96. LemmeBe Main Business

Table 97. LemmeBe Latest Developments

Table 98. Salvepharma Basic Information, Underarm Sweat Pads Manufacturing Base, Sales Area and Its Competitors

Table 99. Salvepharma Underarm Sweat Pads Product Portfolios and Specifications

Table 100. Salvepharma Underarm Sweat Pads Sales (K Units), Revenue (\$ Million),



Price (US\$/Unit) and Gross Margin (2019-2024)

Table 101. Salvepharma Main Business

Table 102. Salvepharma Latest Developments

Table 103. Garment Guard Basic Information, Underarm Sweat Pads Manufacturing

Base, Sales Area and Its Competitors

Table 104. Garment Guard Underarm Sweat Pads Product Portfolios and Specifications

Table 105. Garment Guard Underarm Sweat Pads Sales (K Units), Revenue (\$ Million),

Price (US\$/Unit) and Gross Margin (2019-2024)

Table 106. Garment Guard Main Business

Table 107. Garment Guard Latest Developments

Table 108. Geyoga Basic Information, Underarm Sweat Pads Manufacturing Base,

Sales Area and Its Competitors

Table 109. Geyoga Underarm Sweat Pads Product Portfolios and Specifications

Table 110. Geyoga Underarm Sweat Pads Sales (K Units), Revenue (\$ Million), Price

(US\$/Unit) and Gross Margin (2019-2024)

Table 111. Geyoga Main Business

Table 112. Geyoga Latest Developments

Table 113. dandi London Basic Information, Underarm Sweat Pads Manufacturing

Base, Sales Area and Its Competitors

Table 114. dandi London Underarm Sweat Pads Product Portfolios and Specifications

Table 115. dandi London Underarm Sweat Pads Sales (K Units), Revenue (\$ Million),

Price (US\$/Unit) and Gross Margin (2019-2024)

Table 116. dandi London Main Business

Table 117. dandi London Latest Developments

Table 118. Sweatblock Basic Information, Underarm Sweat Pads Manufacturing Base,

Sales Area and Its Competitors

Table 119. Sweatblock Underarm Sweat Pads Product Portfolios and Specifications

Table 120. Sweatblock Underarm Sweat Pads Sales (K Units), Revenue (\$ Million),

Price (US\$/Unit) and Gross Margin (2019-2024)

Table 121. Sweatblock Main Business

Table 122. Sweatblock Latest Developments

Table 123. Protecht DryPlus Basic Information, Underarm Sweat Pads Manufacturing

Base, Sales Area and Its Competitors

Table 124. Protecht DryPlus Underarm Sweat Pads Product Portfolios and

Specifications

Table 125. Protecht DryPlus Underarm Sweat Pads Sales (K Units), Revenue (\$

Million), Price (US\$/Unit) and Gross Margin (2019-2024)

Table 126. Protecht DryPlus Main Business

Table 127. Protecht DryPlus Latest Developments







List Of Figures

LIST OF FIGURES

- Figure 1. Picture of Underarm Sweat Pads
- Figure 2. Underarm Sweat Pads Report Years Considered
- Figure 3. Research Objectives
- Figure 4. Research Methodology
- Figure 5. Research Process and Data Source
- Figure 6. Global Underarm Sweat Pads Sales Growth Rate 2019-2030 (K Units)
- Figure 7. Global Underarm Sweat Pads Revenue Growth Rate 2019-2030 (\$ Millions)
- Figure 8. Underarm Sweat Pads Sales by Region (2019, 2023 & 2030) & (\$ Millions)
- Figure 9. Product Picture of Disposable Product
- Figure 10. Product Picture of Reusable Product
- Figure 11. Global Underarm Sweat Pads Sales Market Share by Type in 2023
- Figure 12. Global Underarm Sweat Pads Revenue Market Share by Type (2019-2024)
- Figure 13. Underarm Sweat Pads Consumed in Men
- Figure 14. Global Underarm Sweat Pads Market: Men (2019-2024) & (K Units)
- Figure 15. Underarm Sweat Pads Consumed in Women
- Figure 16. Global Underarm Sweat Pads Market: Women (2019-2024) & (K Units)
- Figure 17. Global Underarm Sweat Pads Sales Market Share by Application (2023)
- Figure 18. Global Underarm Sweat Pads Revenue Market Share by Application in 2023
- Figure 19. Underarm Sweat Pads Sales Market by Company in 2023 (K Units)
- Figure 20. Global Underarm Sweat Pads Sales Market Share by Company in 2023
- Figure 21. Underarm Sweat Pads Revenue Market by Company in 2023 (\$ Million)
- Figure 22. Global Underarm Sweat Pads Revenue Market Share by Company in 2023
- Figure 23. Global Underarm Sweat Pads Sales Market Share by Geographic Region (2019-2024)
- Figure 24. Global Underarm Sweat Pads Revenue Market Share by Geographic Region in 2023
- Figure 25. Americas Underarm Sweat Pads Sales 2019-2024 (K Units)
- Figure 26. Americas Underarm Sweat Pads Revenue 2019-2024 (\$ Millions)
- Figure 27. APAC Underarm Sweat Pads Sales 2019-2024 (K Units)
- Figure 28. APAC Underarm Sweat Pads Revenue 2019-2024 (\$ Millions)
- Figure 29. Europe Underarm Sweat Pads Sales 2019-2024 (K Units)
- Figure 30. Europe Underarm Sweat Pads Revenue 2019-2024 (\$ Millions)
- Figure 31. Middle East & Africa Underarm Sweat Pads Sales 2019-2024 (K Units)
- Figure 32. Middle East & Africa Underarm Sweat Pads Revenue 2019-2024 (\$ Millions)
- Figure 33. Americas Underarm Sweat Pads Sales Market Share by Country in 2023



- Figure 34. Americas Underarm Sweat Pads Revenue Market Share by Country in 2023
- Figure 35. Americas Underarm Sweat Pads Sales Market Share by Type (2019-2024)
- Figure 36. Americas Underarm Sweat Pads Sales Market Share by Application (2019-2024)
- Figure 37. United States Underarm Sweat Pads Revenue Growth 2019-2024 (\$ Millions)
- Figure 38. Canada Underarm Sweat Pads Revenue Growth 2019-2024 (\$ Millions)
- Figure 39. Mexico Underarm Sweat Pads Revenue Growth 2019-2024 (\$ Millions)
- Figure 40. Brazil Underarm Sweat Pads Revenue Growth 2019-2024 (\$ Millions)
- Figure 41. APAC Underarm Sweat Pads Sales Market Share by Region in 2023
- Figure 42. APAC Underarm Sweat Pads Revenue Market Share by Regions in 2023
- Figure 43. APAC Underarm Sweat Pads Sales Market Share by Type (2019-2024)
- Figure 44. APAC Underarm Sweat Pads Sales Market Share by Application (2019-2024)
- Figure 45. China Underarm Sweat Pads Revenue Growth 2019-2024 (\$ Millions)
- Figure 46. Japan Underarm Sweat Pads Revenue Growth 2019-2024 (\$ Millions)
- Figure 47. South Korea Underarm Sweat Pads Revenue Growth 2019-2024 (\$ Millions)
- Figure 48. Southeast Asia Underarm Sweat Pads Revenue Growth 2019-2024 (\$ Millions)
- Figure 49. India Underarm Sweat Pads Revenue Growth 2019-2024 (\$ Millions)
- Figure 50. Australia Underarm Sweat Pads Revenue Growth 2019-2024 (\$ Millions)
- Figure 51. China Taiwan Underarm Sweat Pads Revenue Growth 2019-2024 (\$ Millions)
- Figure 52. Europe Underarm Sweat Pads Sales Market Share by Country in 2023
- Figure 53. Europe Underarm Sweat Pads Revenue Market Share by Country in 2023
- Figure 54. Europe Underarm Sweat Pads Sales Market Share by Type (2019-2024)
- Figure 55. Europe Underarm Sweat Pads Sales Market Share by Application (2019-2024)
- Figure 56. Germany Underarm Sweat Pads Revenue Growth 2019-2024 (\$ Millions)
- Figure 57. France Underarm Sweat Pads Revenue Growth 2019-2024 (\$ Millions)
- Figure 58. UK Underarm Sweat Pads Revenue Growth 2019-2024 (\$ Millions)
- Figure 59. Italy Underarm Sweat Pads Revenue Growth 2019-2024 (\$ Millions)
- Figure 60. Russia Underarm Sweat Pads Revenue Growth 2019-2024 (\$ Millions)
- Figure 61. Middle East & Africa Underarm Sweat Pads Sales Market Share by Country in 2023
- Figure 62. Middle East & Africa Underarm Sweat Pads Revenue Market Share by Country in 2023
- Figure 63. Middle East & Africa Underarm Sweat Pads Sales Market Share by Type (2019-2024)



- Figure 64. Middle East & Africa Underarm Sweat Pads Sales Market Share by Application (2019-2024)
- Figure 65. Egypt Underarm Sweat Pads Revenue Growth 2019-2024 (\$ Millions)
- Figure 66. South Africa Underarm Sweat Pads Revenue Growth 2019-2024 (\$ Millions)
- Figure 67. Israel Underarm Sweat Pads Revenue Growth 2019-2024 (\$ Millions)
- Figure 68. Turkey Underarm Sweat Pads Revenue Growth 2019-2024 (\$ Millions)
- Figure 69. GCC Country Underarm Sweat Pads Revenue Growth 2019-2024 (\$ Millions)
- Figure 70. Manufacturing Cost Structure Analysis of Underarm Sweat Pads in 2023
- Figure 71. Manufacturing Process Analysis of Underarm Sweat Pads
- Figure 72. Industry Chain Structure of Underarm Sweat Pads
- Figure 73. Channels of Distribution
- Figure 74. Global Underarm Sweat Pads Sales Market Forecast by Region (2025-2030)
- Figure 75. Global Underarm Sweat Pads Revenue Market Share Forecast by Region (2025-2030)
- Figure 76. Global Underarm Sweat Pads Sales Market Share Forecast by Type (2025-2030)
- Figure 77. Global Underarm Sweat Pads Revenue Market Share Forecast by Type (2025-2030)
- Figure 78. Global Underarm Sweat Pads Sales Market Share Forecast by Application (2025-2030)
- Figure 79. Global Underarm Sweat Pads Revenue Market Share Forecast by Application (2025-2030)



I would like to order

Product name: Global Underarm Sweat Pads Market Growth 2024-2030 Product link: https://marketpublishers.com/r/G4B3FBEA971CEN.html

Price: US\$ 3,660.00 (Single User License / Electronic Delivery)

If you want to order Corporate License or Hard Copy, please, contact our Customer

Service:

info@marketpublishers.com

Payment

To pay by Credit Card (Visa, MasterCard, American Express, PayPal), please, click button on product page https://marketpublishers.com/r/G4B3FBEA971CEN.html

To pay by Wire Transfer, please, fill in your contact details in the form below:

First name:	
Last name:	
Email:	
Company:	
Address:	
City:	
Zip code:	
Country:	
Tel:	
Fax:	
Your message:	
	**All fields are required
	Custumer signature

Please, note that by ordering from marketpublishers.com you are agreeing to our Terms & Conditions at https://marketpublishers.com/docs/terms.html

To place an order via fax simply print this form, fill in the information below and fax the completed form to +44 20 7900 3970