

Global Ultra-Wide Diaphragm Slitter Market Growth 2023-2029

https://marketpublishers.com/r/G2129773EED9EN.html

Date: August 2023

Pages: 114

Price: US\$ 3,660.00 (Single User License)

ID: G2129773EED9EN

Abstracts

The report requires updating with new data and is sent in 48 hours after order is placed.

According to our (LP Info Research) latest study, the global Ultra-Wide Diaphragm Slitter market size was valued at US\$ million in 2022. With growing demand in downstream market and recovery from influence of COVID-19 and the Russia-Ukraine War, the Ultra-Wide Diaphragm Slitter is forecast to a readjusted size of US\$ million by 2029 with a CAGR of % during review period.

The research report highlights the growth potential of the global Ultra-Wide Diaphragm Slitter market. With recovery from influence of COVID-19 and the Russia-Ukraine War, Ultra-Wide Diaphragm Slitter are expected to show stable growth in the future market. However, product differentiation, reducing costs, and supply chain optimization remain crucial for the widespread adoption of Ultra-Wide Diaphragm Slitter. Market players need to invest in research and development, forge strategic partnerships, and align their offerings with evolving consumer preferences to capitalize on the immense opportunities presented by the Ultra-Wide Diaphragm Slitter market.

Ultra-wide diaphragm slitting machine is a kind of mechanical equipment used for processing materials, especially suitable for the process of slitting ultra-wide materials such as wide-width film, paper, and textiles. It is a device that cuts wide-width materials through a series of automated processes to obtain slender strips or narrow-width coils of required size. The ultra-wide diaphragm slitting machine is usually composed of the following main parts: Unwinding part: It is used to unwind the original wide-width material from the roll and keep the tension of the material stable during the whole cutting process. Guide system: used to guide the material into the slitting section to ensure the accurate position of the material. Slitting section: This is the core part of the



whole equipment, which includes knives or cutterheads, which are used to cut wide-width materials into narrow strips or rolls. Tension control system: It is used to adjust the tension of the material during the cutting process to avoid excessive stretching or relaxation of the material and ensure the cutting quality. Coiling section: Collect the slit narrow coils and coil them for subsequent use or sales. The ultra-wide diaphragm slitting machine has a wide range of applications and is commonly used in the production of tapes, packaging materials, industrial films and other products. It has a high degree of automation and high production efficiency, which can meet the production needs of large quantities and high quality.

Key Features:

The report on Ultra-Wide Diaphragm Slitter market reflects various aspects and provide valuable insights into the industry.

Market Size and Growth: The research report provide an overview of the current size and growth of the Ultra-Wide Diaphragm Slitter market. It may include historical data, market segmentation by Type (e.g., Fully Automatic Ultra-Wide Diaphragm Slitting Machine, Semi-Automatic Ultra-Wide Diaphragm Slitting Machine), and regional breakdowns.

Market Drivers and Challenges: The report can identify and analyse the factors driving the growth of the Ultra-Wide Diaphragm Slitter market, such as government regulations, environmental concerns, technological advancements, and changing consumer preferences. It can also highlight the challenges faced by the industry, including infrastructure limitations, range anxiety, and high upfront costs.

Competitive Landscape: The research report provides analysis of the competitive landscape within the Ultra-Wide Diaphragm Slitter market. It includes profiles of key players, their market share, strategies, and product offerings. The report can also highlight emerging players and their potential impact on the market.

Technological Developments: The research report can delve into the latest technological developments in the Ultra-Wide Diaphragm Slitter industry. This include advancements in Ultra-Wide Diaphragm Slitter technology, Ultra-Wide Diaphragm Slitter new entrants, Ultra-Wide Diaphragm Slitter new investment, and other innovations that are shaping the future of Ultra-Wide Diaphragm Slitter.

Downstream Procumbent Preference: The report can shed light on customer



procumbent behaviour and adoption trends in the Ultra-Wide Diaphragm Slitter market. It includes factors influencing customer 'purchasing decisions, preferences for Ultra-Wide Diaphragm Slitter product.

Government Policies and Incentives: The research report analyse the impact of government policies and incentives on the Ultra-Wide Diaphragm Slitter market. This may include an assessment of regulatory frameworks, subsidies, tax incentives, and other measures aimed at promoting Ultra-Wide Diaphragm Slitter market. The report also evaluates the effectiveness of these policies in driving market growth.

Environmental Impact and Sustainability: The research report assess the environmental impact and sustainability aspects of the Ultra-Wide Diaphragm Slitter market.

Market Forecasts and Future Outlook: Based on the analysis conducted, the research report provide market forecasts and outlook for the Ultra-Wide Diaphragm Slitter industry. This includes projections of market size, growth rates, regional trends, and predictions on technological advancements and policy developments.

Recommendations and Opportunities: The report conclude with recommendations for industry stakeholders, policymakers, and investors. It highlights potential opportunities for market players to capitalize on emerging trends, overcome challenges, and contribute to the growth and development of the Ultra-Wide Diaphragm Slitter market.

Market Segmentation:

Ultra-Wide Diaphragm Slitter market is split by Type and by Application. For the period 2018-2029, the growth among segments provides accurate calculations and forecasts for consumption value by Type, and by Application in terms of volume and value.

Segmentation by type

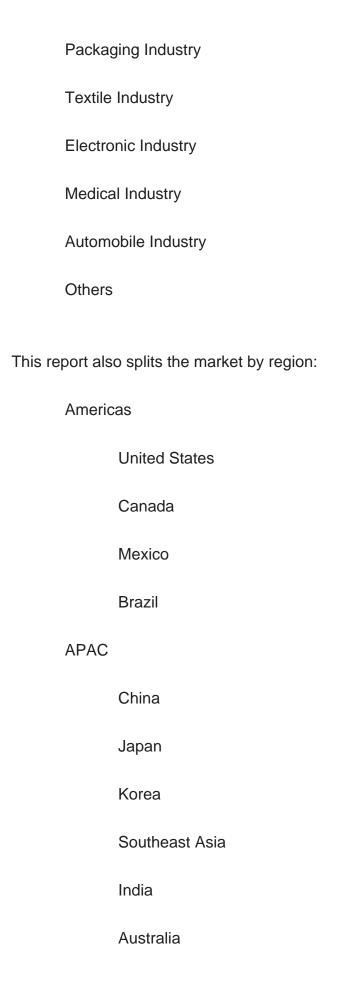
Fully Automatic Ultra-Wide Diaphragm Slitting Machine

Semi-Automatic Ultra-Wide Diaphragm Slitting Machine

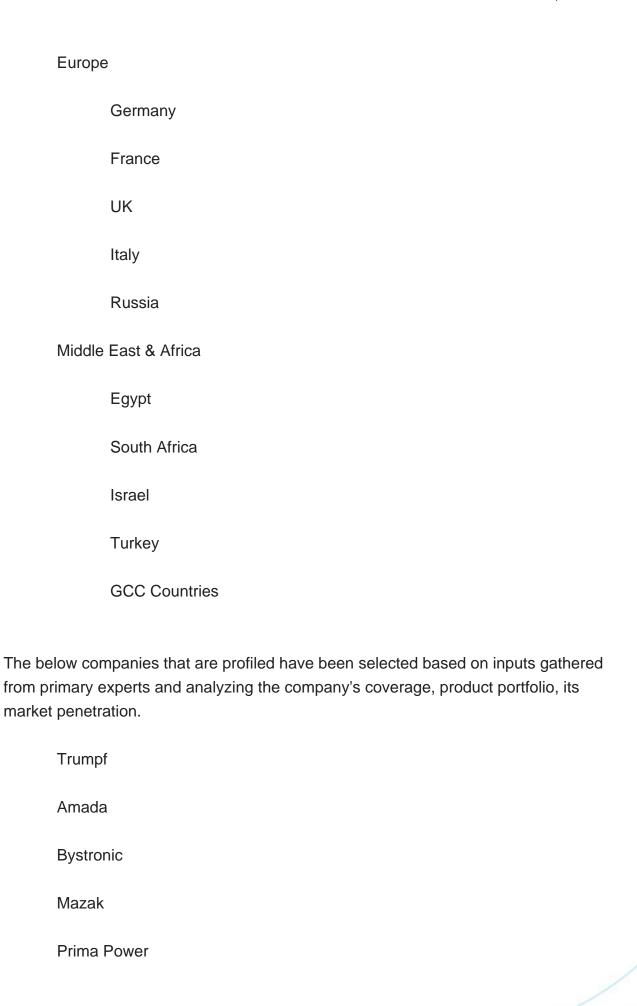
Manual Ultra-Wide Diaphragm Slitter

Segmentation by application

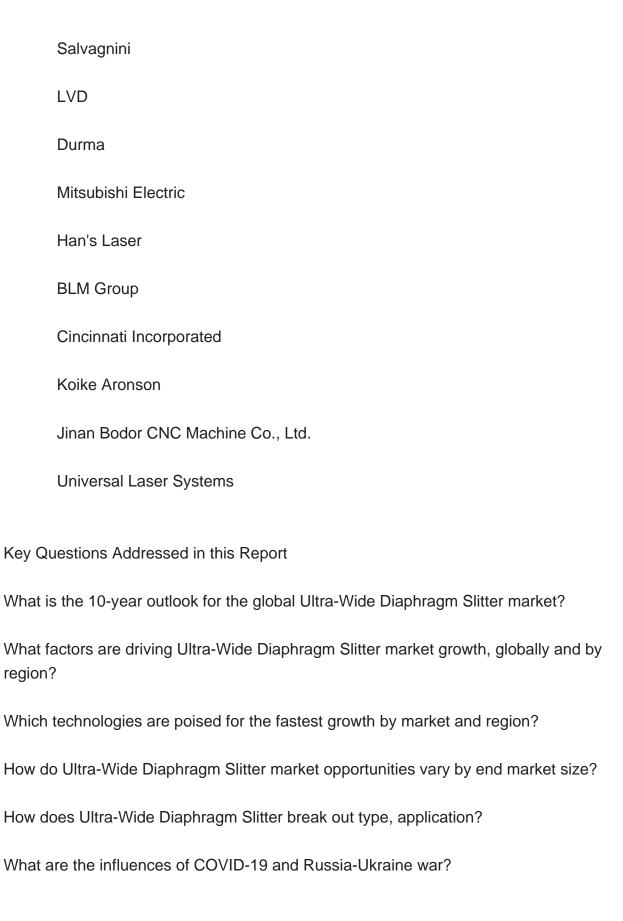














Contents

1 SCOPE OF THE REPORT

- 1.1 Market Introduction
- 1.2 Years Considered
- 1.3 Research Objectives
- 1.4 Market Research Methodology
- 1.5 Research Process and Data Source
- 1.6 Economic Indicators
- 1.7 Currency Considered
- 1.8 Market Estimation Caveats

2 EXECUTIVE SUMMARY

- 2.1 World Market Overview
 - 2.1.1 Global Ultra-Wide Diaphragm Slitter Annual Sales 2018-2029
- 2.1.2 World Current & Future Analysis for Ultra-Wide Diaphragm Slitter by Geographic Region, 2018, 2022 & 2029
- 2.1.3 World Current & Future Analysis for Ultra-Wide Diaphragm Slitter by Country/Region, 2018, 2022 & 2029
- 2.2 Ultra-Wide Diaphragm Slitter Segment by Type
 - 2.2.1 Fully Automatic Ultra-Wide Diaphragm Slitting Machine
 - 2.2.2 Semi-Automatic Ultra-Wide Diaphragm Slitting Machine
 - 2.2.3 Manual Ultra-Wide Diaphragm Slitter
- 2.3 Ultra-Wide Diaphragm Slitter Sales by Type
 - 2.3.1 Global Ultra-Wide Diaphragm Slitter Sales Market Share by Type (2018-2023)
- 2.3.2 Global Ultra-Wide Diaphragm Slitter Revenue and Market Share by Type (2018-2023)
 - 2.3.3 Global Ultra-Wide Diaphragm Slitter Sale Price by Type (2018-2023)
- 2.4 Ultra-Wide Diaphragm Slitter Segment by Application
 - 2.4.1 Packaging Industry
 - 2.4.2 Textile Industry
 - 2.4.3 Electronic Industry
 - 2.4.4 Medical Industry
 - 2.4.5 Automobile Industry
 - 2.4.6 Others
- 2.5 Ultra-Wide Diaphragm Slitter Sales by Application
 - 2.5.1 Global Ultra-Wide Diaphragm Slitter Sale Market Share by Application



(2018-2023)

- 2.5.2 Global Ultra-Wide Diaphragm Slitter Revenue and Market Share by Application (2018-2023)
 - 2.5.3 Global Ultra-Wide Diaphragm Slitter Sale Price by Application (2018-2023)

3 GLOBAL ULTRA-WIDE DIAPHRAGM SLITTER BY COMPANY

- 3.1 Global Ultra-Wide Diaphragm Slitter Breakdown Data by Company
 - 3.1.1 Global Ultra-Wide Diaphragm Slitter Annual Sales by Company (2018-2023)
- 3.1.2 Global Ultra-Wide Diaphragm Slitter Sales Market Share by Company (2018-2023)
- 3.2 Global Ultra-Wide Diaphragm Slitter Annual Revenue by Company (2018-2023)
 - 3.2.1 Global Ultra-Wide Diaphragm Slitter Revenue by Company (2018-2023)
- 3.2.2 Global Ultra-Wide Diaphragm Slitter Revenue Market Share by Company (2018-2023)
- 3.3 Global Ultra-Wide Diaphragm Slitter Sale Price by Company
- 3.4 Key Manufacturers Ultra-Wide Diaphragm Slitter Producing Area Distribution, Sales Area, Product Type
 - 3.4.1 Key Manufacturers Ultra-Wide Diaphragm Slitter Product Location Distribution
 - 3.4.2 Players Ultra-Wide Diaphragm Slitter Products Offered
- 3.5 Market Concentration Rate Analysis
 - 3.5.1 Competition Landscape Analysis
 - 3.5.2 Concentration Ratio (CR3, CR5 and CR10) & (2018-2023)
- 3.6 New Products and Potential Entrants
- 3.7 Mergers & Acquisitions, Expansion

4 WORLD HISTORIC REVIEW FOR ULTRA-WIDE DIAPHRAGM SLITTER BY GEOGRAPHIC REGION

- 4.1 World Historic Ultra-Wide Diaphragm Slitter Market Size by Geographic Region (2018-2023)
- 4.1.1 Global Ultra-Wide Diaphragm Slitter Annual Sales by Geographic Region (2018-2023)
- 4.1.2 Global Ultra-Wide Diaphragm Slitter Annual Revenue by Geographic Region (2018-2023)
- 4.2 World Historic Ultra-Wide Diaphragm Slitter Market Size by Country/Region (2018-2023)
- 4.2.1 Global Ultra-Wide Diaphragm Slitter Annual Sales by Country/Region (2018-2023)



- 4.2.2 Global Ultra-Wide Diaphragm Slitter Annual Revenue by Country/Region (2018-2023)
- 4.3 Americas Ultra-Wide Diaphragm Slitter Sales Growth
- 4.4 APAC Ultra-Wide Diaphragm Slitter Sales Growth
- 4.5 Europe Ultra-Wide Diaphragm Slitter Sales Growth
- 4.6 Middle East & Africa Ultra-Wide Diaphragm Slitter Sales Growth

5 AMERICAS

- 5.1 Americas Ultra-Wide Diaphragm Slitter Sales by Country
 - 5.1.1 Americas Ultra-Wide Diaphragm Slitter Sales by Country (2018-2023)
 - 5.1.2 Americas Ultra-Wide Diaphragm Slitter Revenue by Country (2018-2023)
- 5.2 Americas Ultra-Wide Diaphragm Slitter Sales by Type
- 5.3 Americas Ultra-Wide Diaphragm Slitter Sales by Application
- 5.4 United States
- 5.5 Canada
- 5.6 Mexico
- 5.7 Brazil

6 APAC

- 6.1 APAC Ultra-Wide Diaphragm Slitter Sales by Region
 - 6.1.1 APAC Ultra-Wide Diaphragm Slitter Sales by Region (2018-2023)
- 6.1.2 APAC Ultra-Wide Diaphragm Slitter Revenue by Region (2018-2023)
- 6.2 APAC Ultra-Wide Diaphragm Slitter Sales by Type
- 6.3 APAC Ultra-Wide Diaphragm Slitter Sales by Application
- 6.4 China
- 6.5 Japan
- 6.6 South Korea
- 6.7 Southeast Asia
- 6.8 India
- 6.9 Australia
- 6.10 China Taiwan

7 EUROPE

- 7.1 Europe Ultra-Wide Diaphragm Slitter by Country
- 7.1.1 Europe Ultra-Wide Diaphragm Slitter Sales by Country (2018-2023)
- 7.1.2 Europe Ultra-Wide Diaphragm Slitter Revenue by Country (2018-2023)



- 7.2 Europe Ultra-Wide Diaphragm Slitter Sales by Type
- 7.3 Europe Ultra-Wide Diaphragm Slitter Sales by Application
- 7.4 Germany
- 7.5 France
- 7.6 UK
- 7.7 Italy
- 7.8 Russia

8 MIDDLE EAST & AFRICA

- 8.1 Middle East & Africa Ultra-Wide Diaphragm Slitter by Country
 - 8.1.1 Middle East & Africa Ultra-Wide Diaphragm Slitter Sales by Country (2018-2023)
- 8.1.2 Middle East & Africa Ultra-Wide Diaphragm Slitter Revenue by Country (2018-2023)
- 8.2 Middle East & Africa Ultra-Wide Diaphragm Slitter Sales by Type
- 8.3 Middle East & Africa Ultra-Wide Diaphragm Slitter Sales by Application
- 8.4 Egypt
- 8.5 South Africa
- 8.6 Israel
- 8.7 Turkey
- 8.8 GCC Countries

9 MARKET DRIVERS, CHALLENGES AND TRENDS

- 9.1 Market Drivers & Growth Opportunities
- 9.2 Market Challenges & Risks
- 9.3 Industry Trends

10 MANUFACTURING COST STRUCTURE ANALYSIS

- 10.1 Raw Material and Suppliers
- 10.2 Manufacturing Cost Structure Analysis of Ultra-Wide Diaphragm Slitter
- 10.3 Manufacturing Process Analysis of Ultra-Wide Diaphragm Slitter
- 10.4 Industry Chain Structure of Ultra-Wide Diaphragm Slitter

11 MARKETING, DISTRIBUTORS AND CUSTOMER

- 11.1 Sales Channel
 - 11.1.1 Direct Channels



- 11.1.2 Indirect Channels
- 11.2 Ultra-Wide Diaphragm Slitter Distributors
- 11.3 Ultra-Wide Diaphragm Slitter Customer

12 WORLD FORECAST REVIEW FOR ULTRA-WIDE DIAPHRAGM SLITTER BY GEOGRAPHIC REGION

- 12.1 Global Ultra-Wide Diaphragm Slitter Market Size Forecast by Region
 - 12.1.1 Global Ultra-Wide Diaphragm Slitter Forecast by Region (2024-2029)
- 12.1.2 Global Ultra-Wide Diaphragm Slitter Annual Revenue Forecast by Region (2024-2029)
- 12.2 Americas Forecast by Country
- 12.3 APAC Forecast by Region
- 12.4 Europe Forecast by Country
- 12.5 Middle East & Africa Forecast by Country
- 12.6 Global Ultra-Wide Diaphragm Slitter Forecast by Type
- 12.7 Global Ultra-Wide Diaphragm Slitter Forecast by Application

13 KEY PLAYERS ANALYSIS

- 13.1 Trumpf
 - 13.1.1 Trumpf Company Information
 - 13.1.2 Trumpf Ultra-Wide Diaphragm Slitter Product Portfolios and Specifications
- 13.1.3 Trumpf Ultra-Wide Diaphragm Slitter Sales, Revenue, Price and Gross Margin (2018-2023)
 - 13.1.4 Trumpf Main Business Overview
 - 13.1.5 Trumpf Latest Developments
- 13.2 Amada
 - 13.2.1 Amada Company Information
 - 13.2.2 Amada Ultra-Wide Diaphragm Slitter Product Portfolios and Specifications
- 13.2.3 Amada Ultra-Wide Diaphragm Slitter Sales, Revenue, Price and Gross Margin (2018-2023)
 - 13.2.4 Amada Main Business Overview
 - 13.2.5 Amada Latest Developments
- 13.3 Bystronic
 - 13.3.1 Bystronic Company Information
 - 13.3.2 Bystronic Ultra-Wide Diaphragm Slitter Product Portfolios and Specifications
- 13.3.3 Bystronic Ultra-Wide Diaphragm Slitter Sales, Revenue, Price and Gross Margin (2018-2023)



- 13.3.4 Bystronic Main Business Overview
- 13.3.5 Bystronic Latest Developments
- 13.4 Mazak
- 13.4.1 Mazak Company Information
- 13.4.2 Mazak Ultra-Wide Diaphragm Slitter Product Portfolios and Specifications
- 13.4.3 Mazak Ultra-Wide Diaphragm Slitter Sales, Revenue, Price and Gross Margin (2018-2023)
 - 13.4.4 Mazak Main Business Overview
 - 13.4.5 Mazak Latest Developments
- 13.5 Prima Power
 - 13.5.1 Prima Power Company Information
 - 13.5.2 Prima Power Ultra-Wide Diaphragm Slitter Product Portfolios and Specifications
- 13.5.3 Prima Power Ultra-Wide Diaphragm Slitter Sales, Revenue, Price and Gross Margin (2018-2023)
 - 13.5.4 Prima Power Main Business Overview
 - 13.5.5 Prima Power Latest Developments
- 13.6 Salvagnini
 - 13.6.1 Salvagnini Company Information
 - 13.6.2 Salvagnini Ultra-Wide Diaphragm Slitter Product Portfolios and Specifications
- 13.6.3 Salvagnini Ultra-Wide Diaphragm Slitter Sales, Revenue, Price and Gross Margin (2018-2023)
 - 13.6.4 Salvagnini Main Business Overview
 - 13.6.5 Salvagnini Latest Developments
- 13.7 LVD
 - 13.7.1 LVD Company Information
 - 13.7.2 LVD Ultra-Wide Diaphragm Slitter Product Portfolios and Specifications
- 13.7.3 LVD Ultra-Wide Diaphragm Slitter Sales, Revenue, Price and Gross Margin (2018-2023)
 - 13.7.4 LVD Main Business Overview
 - 13.7.5 LVD Latest Developments
- 13.8 Durma
 - 13.8.1 Durma Company Information
 - 13.8.2 Durma Ultra-Wide Diaphragm Slitter Product Portfolios and Specifications
- 13.8.3 Durma Ultra-Wide Diaphragm Slitter Sales, Revenue, Price and Gross Margin (2018-2023)
 - 13.8.4 Durma Main Business Overview
 - 13.8.5 Durma Latest Developments
- 13.9 Mitsubishi Electric
 - 13.9.1 Mitsubishi Electric Company Information



- 13.9.2 Mitsubishi Electric Ultra-Wide Diaphragm Slitter Product Portfolios and Specifications
- 13.9.3 Mitsubishi Electric Ultra-Wide Diaphragm Slitter Sales, Revenue, Price and Gross Margin (2018-2023)
 - 13.9.4 Mitsubishi Electric Main Business Overview
 - 13.9.5 Mitsubishi Electric Latest Developments
- 13.10 Han's Laser
 - 13.10.1 Han's Laser Company Information
- 13.10.2 Han's Laser Ultra-Wide Diaphragm Slitter Product Portfolios and Specifications
- 13.10.3 Han's Laser Ultra-Wide Diaphragm Slitter Sales, Revenue, Price and Gross Margin (2018-2023)
 - 13.10.4 Han's Laser Main Business Overview
 - 13.10.5 Han's Laser Latest Developments
- 13.11 BLM Group
 - 13.11.1 BLM Group Company Information
 - 13.11.2 BLM Group Ultra-Wide Diaphragm Slitter Product Portfolios and Specifications
- 13.11.3 BLM Group Ultra-Wide Diaphragm Slitter Sales, Revenue, Price and Gross Margin (2018-2023)
 - 13.11.4 BLM Group Main Business Overview
 - 13.11.5 BLM Group Latest Developments
- 13.12 Cincinnati Incorporated
 - 13.12.1 Cincinnati Incorporated Company Information
- 13.12.2 Cincinnati Incorporated Ultra-Wide Diaphragm Slitter Product Portfolios and Specifications
- 13.12.3 Cincinnati Incorporated Ultra-Wide Diaphragm Slitter Sales, Revenue, Price and Gross Margin (2018-2023)
 - 13.12.4 Cincinnati Incorporated Main Business Overview
 - 13.12.5 Cincinnati Incorporated Latest Developments
- 13.13 Koike Aronson
 - 13.13.1 Koike Aronson Company Information
- 13.13.2 Koike Aronson Ultra-Wide Diaphragm Slitter Product Portfolios and Specifications
- 13.13.3 Koike Aronson Ultra-Wide Diaphragm Slitter Sales, Revenue, Price and Gross Margin (2018-2023)
 - 13.13.4 Koike Aronson Main Business Overview
 - 13.13.5 Koike Aronson Latest Developments
- 13.14 Jinan Bodor CNC Machine Co., Ltd.
- 13.14.1 Jinan Bodor CNC Machine Co., Ltd. Company Information



- 13.14.2 Jinan Bodor CNC Machine Co., Ltd. Ultra-Wide Diaphragm Slitter Product Portfolios and Specifications
- 13.14.3 Jinan Bodor CNC Machine Co., Ltd. Ultra-Wide Diaphragm Slitter Sales, Revenue, Price and Gross Margin (2018-2023)
- 13.14.4 Jinan Bodor CNC Machine Co., Ltd. Main Business Overview
- 13.14.5 Jinan Bodor CNC Machine Co., Ltd. Latest Developments
- 13.15 Universal Laser Systems
 - 13.15.1 Universal Laser Systems Company Information
- 13.15.2 Universal Laser Systems Ultra-Wide Diaphragm Slitter Product Portfolios and Specifications
- 13.15.3 Universal Laser Systems Ultra-Wide Diaphragm Slitter Sales, Revenue, Price and Gross Margin (2018-2023)
 - 13.15.4 Universal Laser Systems Main Business Overview
 - 13.15.5 Universal Laser Systems Latest Developments

14 RESEARCH FINDINGS AND CONCLUSION



List Of Tables

LIST OF TABLES

- Table 1. Ultra-Wide Diaphragm Slitter Annual Sales CAGR by Geographic Region (2018, 2022 & 2029) & (\$ millions)
- Table 2. Ultra-Wide Diaphragm Slitter Annual Sales CAGR by Country/Region (2018, 2022 & 2029) & (\$ millions)
- Table 3. Major Players of Fully Automatic Ultra-Wide Diaphragm Slitting Machine
- Table 4. Major Players of Semi-Automatic Ultra-Wide Diaphragm Slitting Machine
- Table 5. Major Players of Manual Ultra-Wide Diaphragm Slitter
- Table 6. Global Ultra-Wide Diaphragm Slitter Sales by Type (2018-2023) & (Units)
- Table 7. Global Ultra-Wide Diaphragm Slitter Sales Market Share by Type (2018-2023)
- Table 8. Global Ultra-Wide Diaphragm Slitter Revenue by Type (2018-2023) & (\$ million)
- Table 9. Global Ultra-Wide Diaphragm Slitter Revenue Market Share by Type (2018-2023)
- Table 10. Global Ultra-Wide Diaphragm Slitter Sale Price by Type (2018-2023) & (US\$/Unit)
- Table 11. Global Ultra-Wide Diaphragm Slitter Sales by Application (2018-2023) & (Units)
- Table 12. Global Ultra-Wide Diaphragm Slitter Sales Market Share by Application (2018-2023)
- Table 13. Global Ultra-Wide Diaphragm Slitter Revenue by Application (2018-2023)
- Table 14. Global Ultra-Wide Diaphragm Slitter Revenue Market Share by Application (2018-2023)
- Table 15. Global Ultra-Wide Diaphragm Slitter Sale Price by Application (2018-2023) & (US\$/Unit)
- Table 16. Global Ultra-Wide Diaphragm Slitter Sales by Company (2018-2023) & (Units)
- Table 17. Global Ultra-Wide Diaphragm Slitter Sales Market Share by Company (2018-2023)
- Table 18. Global Ultra-Wide Diaphragm Slitter Revenue by Company (2018-2023) (\$ Millions)
- Table 19. Global Ultra-Wide Diaphragm Slitter Revenue Market Share by Company (2018-2023)
- Table 20. Global Ultra-Wide Diaphragm Slitter Sale Price by Company (2018-2023) & (US\$/Unit)
- Table 21. Key Manufacturers Ultra-Wide Diaphragm Slitter Producing Area Distribution and Sales Area



- Table 22. Players Ultra-Wide Diaphragm Slitter Products Offered
- Table 23. Ultra-Wide Diaphragm Slitter Concentration Ratio (CR3, CR5 and CR10) & (2018-2023)
- Table 24. New Products and Potential Entrants
- Table 25. Mergers & Acquisitions, Expansion
- Table 26. Global Ultra-Wide Diaphragm Slitter Sales by Geographic Region (2018-2023) & (Units)
- Table 27. Global Ultra-Wide Diaphragm Slitter Sales Market Share Geographic Region (2018-2023)
- Table 28. Global Ultra-Wide Diaphragm Slitter Revenue by Geographic Region (2018-2023) & (\$ millions)
- Table 29. Global Ultra-Wide Diaphragm Slitter Revenue Market Share by Geographic Region (2018-2023)
- Table 30. Global Ultra-Wide Diaphragm Slitter Sales by Country/Region (2018-2023) & (Units)
- Table 31. Global Ultra-Wide Diaphragm Slitter Sales Market Share by Country/Region (2018-2023)
- Table 32. Global Ultra-Wide Diaphragm Slitter Revenue by Country/Region (2018-2023) & (\$ millions)
- Table 33. Global Ultra-Wide Diaphragm Slitter Revenue Market Share by Country/Region (2018-2023)
- Table 34. Americas Ultra-Wide Diaphragm Slitter Sales by Country (2018-2023) & (Units)
- Table 35. Americas Ultra-Wide Diaphragm Slitter Sales Market Share by Country (2018-2023)
- Table 36. Americas Ultra-Wide Diaphragm Slitter Revenue by Country (2018-2023) & (\$ Millions)
- Table 37. Americas Ultra-Wide Diaphragm Slitter Revenue Market Share by Country (2018-2023)
- Table 38. Americas Ultra-Wide Diaphragm Slitter Sales by Type (2018-2023) & (Units)
- Table 39. Americas Ultra-Wide Diaphragm Slitter Sales by Application (2018-2023) & (Units)
- Table 40. APAC Ultra-Wide Diaphragm Slitter Sales by Region (2018-2023) & (Units)
- Table 41. APAC Ultra-Wide Diaphragm Slitter Sales Market Share by Region (2018-2023)
- Table 42. APAC Ultra-Wide Diaphragm Slitter Revenue by Region (2018-2023) & (\$ Millions)
- Table 43. APAC Ultra-Wide Diaphragm Slitter Revenue Market Share by Region (2018-2023)



- Table 44. APAC Ultra-Wide Diaphragm Slitter Sales by Type (2018-2023) & (Units)
- Table 45. APAC Ultra-Wide Diaphragm Slitter Sales by Application (2018-2023) & (Units)
- Table 46. Europe Ultra-Wide Diaphragm Slitter Sales by Country (2018-2023) & (Units)
- Table 47. Europe Ultra-Wide Diaphragm Slitter Sales Market Share by Country (2018-2023)
- Table 48. Europe Ultra-Wide Diaphragm Slitter Revenue by Country (2018-2023) & (\$ Millions)
- Table 49. Europe Ultra-Wide Diaphragm Slitter Revenue Market Share by Country (2018-2023)
- Table 50. Europe Ultra-Wide Diaphragm Slitter Sales by Type (2018-2023) & (Units)
- Table 51. Europe Ultra-Wide Diaphragm Slitter Sales by Application (2018-2023) & (Units)
- Table 52. Middle East & Africa Ultra-Wide Diaphragm Slitter Sales by Country (2018-2023) & (Units)
- Table 53. Middle East & Africa Ultra-Wide Diaphragm Slitter Sales Market Share by Country (2018-2023)
- Table 54. Middle East & Africa Ultra-Wide Diaphragm Slitter Revenue by Country (2018-2023) & (\$ Millions)
- Table 55. Middle East & Africa Ultra-Wide Diaphragm Slitter Revenue Market Share by Country (2018-2023)
- Table 56. Middle East & Africa Ultra-Wide Diaphragm Slitter Sales by Type (2018-2023) & (Units)
- Table 57. Middle East & Africa Ultra-Wide Diaphragm Slitter Sales by Application (2018-2023) & (Units)
- Table 58. Key Market Drivers & Growth Opportunities of Ultra-Wide Diaphragm Slitter
- Table 59. Key Market Challenges & Risks of Ultra-Wide Diaphragm Slitter
- Table 60. Key Industry Trends of Ultra-Wide Diaphragm Slitter
- Table 61. Ultra-Wide Diaphragm Slitter Raw Material
- Table 62. Key Suppliers of Raw Materials
- Table 63. Ultra-Wide Diaphragm Slitter Distributors List
- Table 64. Ultra-Wide Diaphragm Slitter Customer List
- Table 65. Global Ultra-Wide Diaphragm Slitter Sales Forecast by Region (2024-2029) & (Units)
- Table 66. Global Ultra-Wide Diaphragm Slitter Revenue Forecast by Region (2024-2029) & (\$ millions)
- Table 67. Americas Ultra-Wide Diaphragm Slitter Sales Forecast by Country (2024-2029) & (Units)
- Table 68. Americas Ultra-Wide Diaphragm Slitter Revenue Forecast by Country



(2024-2029) & (\$ millions)

Table 69. APAC Ultra-Wide Diaphragm Slitter Sales Forecast by Region (2024-2029) & (Units)

Table 70. APAC Ultra-Wide Diaphragm Slitter Revenue Forecast by Region (2024-2029) & (\$ millions)

Table 71. Europe Ultra-Wide Diaphragm Slitter Sales Forecast by Country (2024-2029) & (Units)

Table 72. Europe Ultra-Wide Diaphragm Slitter Revenue Forecast by Country (2024-2029) & (\$ millions)

Table 73. Middle East & Africa Ultra-Wide Diaphragm Slitter Sales Forecast by Country (2024-2029) & (Units)

Table 74. Middle East & Africa Ultra-Wide Diaphragm Slitter Revenue Forecast by Country (2024-2029) & (\$ millions)

Table 75. Global Ultra-Wide Diaphragm Slitter Sales Forecast by Type (2024-2029) & (Units)

Table 76. Global Ultra-Wide Diaphragm Slitter Revenue Forecast by Type (2024-2029) & (\$ Millions)

Table 77. Global Ultra-Wide Diaphragm Slitter Sales Forecast by Application (2024-2029) & (Units)

Table 78. Global Ultra-Wide Diaphragm Slitter Revenue Forecast by Application (2024-2029) & (\$ Millions)

Table 79. Trumpf Basic Information, Ultra-Wide Diaphragm Slitter Manufacturing Base, Sales Area and Its Competitors

Table 80. Trumpf Ultra-Wide Diaphragm Slitter Product Portfolios and Specifications

Table 81. Trumpf Ultra-Wide Diaphragm Slitter Sales (Units), Revenue (\$ Million), Price (US\$/Unit) and Gross Margin (2018-2023)

Table 82. Trumpf Main Business

Table 83. Trumpf Latest Developments

Table 84. Amada Basic Information, Ultra-Wide Diaphragm Slitter Manufacturing Base, Sales Area and Its Competitors

Table 85. Amada Ultra-Wide Diaphragm Slitter Product Portfolios and Specifications

Table 86. Amada Ultra-Wide Diaphragm Slitter Sales (Units), Revenue (\$ Million), Price (US\$/Unit) and Gross Margin (2018-2023)

Table 87. Amada Main Business

Table 88. Amada Latest Developments

Table 89. Bystronic Basic Information, Ultra-Wide Diaphragm Slitter Manufacturing Base, Sales Area and Its Competitors

Table 90. Bystronic Ultra-Wide Diaphragm Slitter Product Portfolios and Specifications

Table 91. Bystronic Ultra-Wide Diaphragm Slitter Sales (Units), Revenue (\$ Million),



Price (US\$/Unit) and Gross Margin (2018-2023)

Table 92. Bystronic Main Business

Table 93. Bystronic Latest Developments

Table 94. Mazak Basic Information, Ultra-Wide Diaphragm Slitter Manufacturing Base,

Sales Area and Its Competitors

Table 95. Mazak Ultra-Wide Diaphragm Slitter Product Portfolios and Specifications

Table 96. Mazak Ultra-Wide Diaphragm Slitter Sales (Units), Revenue (\$ Million), Price (US\$/Unit) and Gross Margin (2018-2023)

Table 97. Mazak Main Business

Table 98. Mazak Latest Developments

Table 99. Prima Power Basic Information, Ultra-Wide Diaphragm Slitter Manufacturing

Base, Sales Area and Its Competitors

Table 100. Prima Power Ultra-Wide Diaphragm Slitter Product Portfolios and Specifications

Table 101. Prima Power Ultra-Wide Diaphragm Slitter Sales (Units), Revenue (\$

Million), Price (US\$/Unit) and Gross Margin (2018-2023)

Table 102. Prima Power Main Business

Table 103. Prima Power Latest Developments

Table 104. Salvagnini Basic Information, Ultra-Wide Diaphragm Slitter Manufacturing

Base, Sales Area and Its Competitors

Table 105. Salvagnini Ultra-Wide Diaphragm Slitter Product Portfolios and

Specifications

Table 106. Salvagnini Ultra-Wide Diaphragm Slitter Sales (Units), Revenue (\$ Million),

Price (US\$/Unit) and Gross Margin (2018-2023)

Table 107. Salvagnini Main Business

Table 108. Salvagnini Latest Developments

Table 109. LVD Basic Information, Ultra-Wide Diaphragm Slitter Manufacturing Base,

Sales Area and Its Competitors

Table 110. LVD Ultra-Wide Diaphragm Slitter Product Portfolios and Specifications

Table 111. LVD Ultra-Wide Diaphragm Slitter Sales (Units), Revenue (\$ Million), Price

(US\$/Unit) and Gross Margin (2018-2023)

Table 112. LVD Main Business

Table 113. LVD Latest Developments

Table 114. Durma Basic Information, Ultra-Wide Diaphragm Slitter Manufacturing Base,

Sales Area and Its Competitors

Table 115. Durma Ultra-Wide Diaphragm Slitter Product Portfolios and Specifications

Table 116. Durma Ultra-Wide Diaphragm Slitter Sales (Units), Revenue (\$ Million),

Price (US\$/Unit) and Gross Margin (2018-2023)

Table 117. Durma Main Business



Table 118. Durma Latest Developments

Table 119. Mitsubishi Electric Basic Information, Ultra-Wide Diaphragm Slitter

Manufacturing Base, Sales Area and Its Competitors

Table 120. Mitsubishi Electric Ultra-Wide Diaphragm Slitter Product Portfolios and Specifications

Table 121. Mitsubishi Electric Ultra-Wide Diaphragm Slitter Sales (Units), Revenue (\$

Million), Price (US\$/Unit) and Gross Margin (2018-2023)

Table 122. Mitsubishi Electric Main Business

Table 123. Mitsubishi Electric Latest Developments

Table 124. Han's Laser Basic Information, Ultra-Wide Diaphragm Slitter Manufacturing

Base, Sales Area and Its Competitors

Table 125. Han's Laser Ultra-Wide Diaphragm Slitter Product Portfolios and

Specifications

Table 126. Han's Laser Ultra-Wide Diaphragm Slitter Sales (Units), Revenue (\$ Million),

Price (US\$/Unit) and Gross Margin (2018-2023)

Table 127. Han's Laser Main Business

Table 128. Han's Laser Latest Developments

Table 129. BLM Group Basic Information, Ultra-Wide Diaphragm Slitter Manufacturing

Base, Sales Area and Its Competitors

Table 130. BLM Group Ultra-Wide Diaphragm Slitter Product Portfolios and

Specifications

Table 131. BLM Group Ultra-Wide Diaphragm Slitter Sales (Units), Revenue (\$ Million),

Price (US\$/Unit) and Gross Margin (2018-2023)

Table 132. BLM Group Main Business

Table 133. BLM Group Latest Developments

Table 134. Cincinnati Incorporated Basic Information, Ultra-Wide Diaphragm Slitter

Manufacturing Base, Sales Area and Its Competitors

Table 135. Cincinnati Incorporated Ultra-Wide Diaphragm Slitter Product Portfolios and

Specifications

Table 136. Cincinnati Incorporated Ultra-Wide Diaphragm Slitter Sales (Units), Revenue

(\$ Million), Price (US\$/Unit) and Gross Margin (2018-2023)

Table 137. Cincinnati Incorporated Main Business

Table 138. Cincinnati Incorporated Latest Developments

Table 139. Koike Aronson Basic Information, Ultra-Wide Diaphragm Slitter

Manufacturing Base, Sales Area and Its Competitors

Table 140. Koike Aronson Ultra-Wide Diaphragm Slitter Product Portfolios and

Specifications

Table 141. Koike Aronson Ultra-Wide Diaphragm Slitter Sales (Units), Revenue (\$

Million), Price (US\$/Unit) and Gross Margin (2018-2023)



Table 142. Koike Aronson Main Business

Table 143. Koike Aronson Latest Developments

Table 144. Jinan Bodor CNC Machine Co., Ltd. Basic Information, Ultra-Wide

Diaphragm Slitter Manufacturing Base, Sales Area and Its Competitors

Table 145. Jinan Bodor CNC Machine Co., Ltd. Ultra-Wide Diaphragm Slitter Product Portfolios and Specifications

Table 146. Jinan Bodor CNC Machine Co., Ltd. Ultra-Wide Diaphragm Slitter Sales (Units), Revenue (\$ Million), Price (US\$/Unit) and Gross Margin (2018-2023)

Table 147. Jinan Bodor CNC Machine Co., Ltd. Main Business

Table 148. Jinan Bodor CNC Machine Co., Ltd. Latest Developments

Table 149. Universal Laser Systems Basic Information, Ultra-Wide Diaphragm Slitter Manufacturing Base, Sales Area and Its Competitors

Table 150. Universal Laser Systems Ultra-Wide Diaphragm Slitter Product Portfolios and Specifications

Table 151. Universal Laser Systems Ultra-Wide Diaphragm Slitter Sales (Units),

Revenue (\$ Million), Price (US\$/Unit) and Gross Margin (2018-2023)

Table 152. Universal Laser Systems Main Business

Table 153. Universal Laser Systems Latest Developments



List Of Figures

LIST OF FIGURES

- Figure 1. Picture of Ultra-Wide Diaphragm Slitter
- Figure 2. Ultra-Wide Diaphragm Slitter Report Years Considered
- Figure 3. Research Objectives
- Figure 4. Research Methodology
- Figure 5. Research Process and Data Source
- Figure 6. Global Ultra-Wide Diaphragm Slitter Sales Growth Rate 2018-2029 (Units)
- Figure 7. Global Ultra-Wide Diaphragm Slitter Revenue Growth Rate 2018-2029 (\$ Millions)
- Figure 8. Ultra-Wide Diaphragm Slitter Sales by Region (2018, 2022 & 2029) & (\$ Millions)
- Figure 9. Product Picture of Fully Automatic Ultra-Wide Diaphragm Slitting Machine
- Figure 10. Product Picture of Semi-Automatic Ultra-Wide Diaphragm Slitting Machine
- Figure 11. Product Picture of Manual Ultra-Wide Diaphragm Slitter
- Figure 12. Global Ultra-Wide Diaphragm Slitter Sales Market Share by Type in 2022
- Figure 13. Global Ultra-Wide Diaphragm Slitter Revenue Market Share by Type (2018-2023)
- Figure 14. Ultra-Wide Diaphragm Slitter Consumed in Packaging Industry
- Figure 15. Global Ultra-Wide Diaphragm Slitter Market: Packaging Industry (2018-2023) & (Units)
- Figure 16. Ultra-Wide Diaphragm Slitter Consumed in Textile Industry
- Figure 17. Global Ultra-Wide Diaphragm Slitter Market: Textile Industry (2018-2023) & (Units)
- Figure 18. Ultra-Wide Diaphragm Slitter Consumed in Electronic Industry
- Figure 19. Global Ultra-Wide Diaphragm Slitter Market: Electronic Industry (2018-2023) & (Units)
- Figure 20. Ultra-Wide Diaphragm Slitter Consumed in Medical Industry
- Figure 21. Global Ultra-Wide Diaphragm Slitter Market: Medical Industry (2018-2023) & (Units)
- Figure 22. Ultra-Wide Diaphragm Slitter Consumed in Automobile Industry
- Figure 23. Global Ultra-Wide Diaphragm Slitter Market: Automobile Industry (2018-2023) & (Units)
- Figure 24. Ultra-Wide Diaphragm Slitter Consumed in Others
- Figure 25. Global Ultra-Wide Diaphragm Slitter Market: Others (2018-2023) & (Units)
- Figure 26. Global Ultra-Wide Diaphragm Slitter Sales Market Share by Application (2022)



- Figure 27. Global Ultra-Wide Diaphragm Slitter Revenue Market Share by Application in 2022
- Figure 28. Ultra-Wide Diaphragm Slitter Sales Market by Company in 2022 (Units)
- Figure 29. Global Ultra-Wide Diaphragm Slitter Sales Market Share by Company in 2022
- Figure 30. Ultra-Wide Diaphragm Slitter Revenue Market by Company in 2022 (\$ Million)
- Figure 31. Global Ultra-Wide Diaphragm Slitter Revenue Market Share by Company in 2022
- Figure 32. Global Ultra-Wide Diaphragm Slitter Sales Market Share by Geographic Region (2018-2023)
- Figure 33. Global Ultra-Wide Diaphragm Slitter Revenue Market Share by Geographic Region in 2022
- Figure 34. Americas Ultra-Wide Diaphragm Slitter Sales 2018-2023 (Units)
- Figure 35. Americas Ultra-Wide Diaphragm Slitter Revenue 2018-2023 (\$ Millions)
- Figure 36. APAC Ultra-Wide Diaphragm Slitter Sales 2018-2023 (Units)
- Figure 37. APAC Ultra-Wide Diaphragm Slitter Revenue 2018-2023 (\$ Millions)
- Figure 38. Europe Ultra-Wide Diaphragm Slitter Sales 2018-2023 (Units)
- Figure 39. Europe Ultra-Wide Diaphragm Slitter Revenue 2018-2023 (\$ Millions)
- Figure 40. Middle East & Africa Ultra-Wide Diaphragm Slitter Sales 2018-2023 (Units)
- Figure 41. Middle East & Africa Ultra-Wide Diaphragm Slitter Revenue 2018-2023 (\$ Millions)
- Figure 42. Americas Ultra-Wide Diaphragm Slitter Sales Market Share by Country in 2022
- Figure 43. Americas Ultra-Wide Diaphragm Slitter Revenue Market Share by Country in 2022
- Figure 44. Americas Ultra-Wide Diaphragm Slitter Sales Market Share by Type (2018-2023)
- Figure 45. Americas Ultra-Wide Diaphragm Slitter Sales Market Share by Application (2018-2023)
- Figure 46. United States Ultra-Wide Diaphragm Slitter Revenue Growth 2018-2023 (\$ Millions)
- Figure 47. Canada Ultra-Wide Diaphragm Slitter Revenue Growth 2018-2023 (\$ Millions)
- Figure 48. Mexico Ultra-Wide Diaphragm Slitter Revenue Growth 2018-2023 (\$ Millions)
- Figure 49. Brazil Ultra-Wide Diaphragm Slitter Revenue Growth 2018-2023 (\$ Millions)
- Figure 50. APAC Ultra-Wide Diaphragm Slitter Sales Market Share by Region in 2022
- Figure 51. APAC Ultra-Wide Diaphragm Slitter Revenue Market Share by Regions in 2022



- Figure 52. APAC Ultra-Wide Diaphragm Slitter Sales Market Share by Type (2018-2023)
- Figure 53. APAC Ultra-Wide Diaphragm Slitter Sales Market Share by Application (2018-2023)
- Figure 54. China Ultra-Wide Diaphragm Slitter Revenue Growth 2018-2023 (\$ Millions)
- Figure 55. Japan Ultra-Wide Diaphragm Slitter Revenue Growth 2018-2023 (\$ Millions)
- Figure 56. South Korea Ultra-Wide Diaphragm Slitter Revenue Growth 2018-2023 (\$ Millions)
- Figure 57. Southeast Asia Ultra-Wide Diaphragm Slitter Revenue Growth 2018-2023 (\$ Millions)
- Figure 58. India Ultra-Wide Diaphragm Slitter Revenue Growth 2018-2023 (\$ Millions)
- Figure 59. Australia Ultra-Wide Diaphragm Slitter Revenue Growth 2018-2023 (\$ Millions)
- Figure 60. China Taiwan Ultra-Wide Diaphragm Slitter Revenue Growth 2018-2023 (\$ Millions)
- Figure 61. Europe Ultra-Wide Diaphragm Slitter Sales Market Share by Country in 2022
- Figure 62. Europe Ultra-Wide Diaphragm Slitter Revenue Market Share by Country in 2022
- Figure 63. Europe Ultra-Wide Diaphragm Slitter Sales Market Share by Type (2018-2023)
- Figure 64. Europe Ultra-Wide Diaphragm Slitter Sales Market Share by Application (2018-2023)
- Figure 65. Germany Ultra-Wide Diaphragm Slitter Revenue Growth 2018-2023 (\$ Millions)
- Figure 66. France Ultra-Wide Diaphragm Slitter Revenue Growth 2018-2023 (\$ Millions)
- Figure 67. UK Ultra-Wide Diaphragm Slitter Revenue Growth 2018-2023 (\$ Millions)
- Figure 68. Italy Ultra-Wide Diaphragm Slitter Revenue Growth 2018-2023 (\$ Millions)
- Figure 69. Russia Ultra-Wide Diaphragm Slitter Revenue Growth 2018-2023 (\$ Millions)
- Figure 70. Middle East & Africa Ultra-Wide Diaphragm Slitter Sales Market Share by Country in 2022
- Figure 71. Middle East & Africa Ultra-Wide Diaphragm Slitter Revenue Market Share by Country in 2022
- Figure 72. Middle East & Africa Ultra-Wide Diaphragm Slitter Sales Market Share by Type (2018-2023)
- Figure 73. Middle East & Africa Ultra-Wide Diaphragm Slitter Sales Market Share by Application (2018-2023)
- Figure 74. Egypt Ultra-Wide Diaphragm Slitter Revenue Growth 2018-2023 (\$ Millions)
- Figure 75. South Africa Ultra-Wide Diaphragm Slitter Revenue Growth 2018-2023 (\$ Millions)



- Figure 76. Israel Ultra-Wide Diaphragm Slitter Revenue Growth 2018-2023 (\$ Millions)
- Figure 77. Turkey Ultra-Wide Diaphragm Slitter Revenue Growth 2018-2023 (\$ Millions)
- Figure 78. GCC Country Ultra-Wide Diaphragm Slitter Revenue Growth 2018-2023 (\$ Millions)
- Figure 79. Manufacturing Cost Structure Analysis of Ultra-Wide Diaphragm Slitter in 2022
- Figure 80. Manufacturing Process Analysis of Ultra-Wide Diaphragm Slitter
- Figure 81. Industry Chain Structure of Ultra-Wide Diaphragm Slitter
- Figure 82. Channels of Distribution
- Figure 83. Global Ultra-Wide Diaphragm Slitter Sales Market Forecast by Region (2024-2029)
- Figure 84. Global Ultra-Wide Diaphragm Slitter Revenue Market Share Forecast by Region (2024-2029)
- Figure 85. Global Ultra-Wide Diaphragm Slitter Sales Market Share Forecast by Type (2024-2029)
- Figure 86. Global Ultra-Wide Diaphragm Slitter Revenue Market Share Forecast by Type (2024-2029)
- Figure 87. Global Ultra-Wide Diaphragm Slitter Sales Market Share Forecast by Application (2024-2029)
- Figure 88. Global Ultra-Wide Diaphragm Slitter Revenue Market Share Forecast by Application (2024-2029)



I would like to order

Product name: Global Ultra-Wide Diaphragm Slitter Market Growth 2023-2029

Product link: https://marketpublishers.com/r/G2129773EED9EN.html

Price: US\$ 3,660.00 (Single User License / Electronic Delivery)

If you want to order Corporate License or Hard Copy, please, contact our Customer

Service:

info@marketpublishers.com

Payment

To pay by Credit Card (Visa, MasterCard, American Express, PayPal), please, click button on product page https://marketpublishers.com/r/G2129773EED9EN.html

To pay by Wire Transfer, please, fill in your contact details in the form below:

First name:	
Last name:	
Email:	
Company:	
Address:	
City:	
Zip code:	
Country:	
Tel:	
Fax:	
Your message:	
	**All fields are required
	Custumer signature

Please, note that by ordering from marketpublishers.com you are agreeing to our Terms & Conditions at https://marketpublishers.com/docs/terms.html

To place an order via fax simply print this form, fill in the information below and fax the completed form to +44 20 7900 3970