

Global Ultra High Pressure Extinguishing System Market Growth 2023-2029

https://marketpublishers.com/r/G203B846F5F3EN.html

Date: June 2023

Pages: 112

Price: US\$ 3,660.00 (Single User License)

ID: G203B846F5F3EN

Abstracts

The report requires updating with new data and is sent in 48 hours after order is placed.

The global Ultra High Pressure Extinguishing System market size is projected to grow from US\$ million in 2022 to US\$ million in 2029; it is expected to grow at a CAGR of % from 2023 to 2029.

United States market for Ultra High Pressure Extinguishing System is estimated to increase from US\$ million in 2022 to US\$ million by 2029, at a CAGR of % from 2023 through 2029.

China market for Ultra High Pressure Extinguishing System is estimated to increase from US\$ million in 2022 to US\$ million by 2029, at a CAGR of % from 2023 through 2029.

Europe market for Ultra High Pressure Extinguishing System is estimated to increase from US\$ million in 2022 to US\$ million by 2029, at a CAGR of % from 2023 through 2029.

Global key Ultra High Pressure Extinguishing System players cover Master Fire Prevention Systems, Inc., Siemens AG, Robert Bosch LLC, Jorgensen Co., Johnson Controls, SC Fastening Systems, Tyco, Kinequip, Inc. and Clean Air Company, etc. In terms of revenue, the global two largest companies occupied for a share nearly % in 2022.

Ultra high pressure extinguishing system refers to system with pump pressures above 1100 psi.



LPI (LP Information)' newest research report, the "Ultra High Pressure Extinguishing System Industry Forecast" looks at past sales and reviews total world Ultra High Pressure Extinguishing System sales in 2022, providing a comprehensive analysis by region and market sector of projected Ultra High Pressure Extinguishing System sales for 2023 through 2029. With Ultra High Pressure Extinguishing System sales broken down by region, market sector and sub-sector, this report provides a detailed analysis in US\$ millions of the world Ultra High Pressure Extinguishing System industry.

This Insight Report provides a comprehensive analysis of the global Ultra High Pressure Extinguishing System landscape and highlights key trends related to product segmentation, company formation, revenue, and market share, latest development, and M&A activity. This report also analyzes the strategies of leading global companies with a focus on Ultra High Pressure Extinguishing System portfolios and capabilities, market entry strategies, market positions, and geographic footprints, to better understand these firms' unique position in an accelerating global Ultra High Pressure Extinguishing System market.

This Insight Report evaluates the key market trends, drivers, and affecting factors shaping the global outlook for Ultra High Pressure Extinguishing System and breaks down the forecast by type, by application, geography, and market size to highlight emerging pockets of opportunity. With a transparent methodology based on hundreds of bottom-up qualitative and quantitative market inputs, this study forecast offers a highly nuanced view of the current state and future trajectory in the global Ultra High Pressure Extinguishing System.

This report presents a comprehensive overview, market shares, and growth opportunities of Ultra High Pressure Extinguishing System market by product type, application, key manufacturers and key regions and countries.

Market Segmentation:

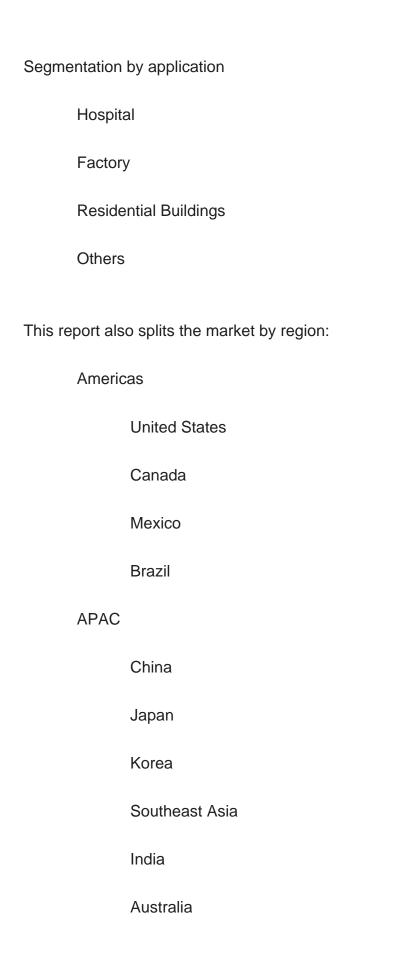
Segmentation by type

Pipe Extinguishing System

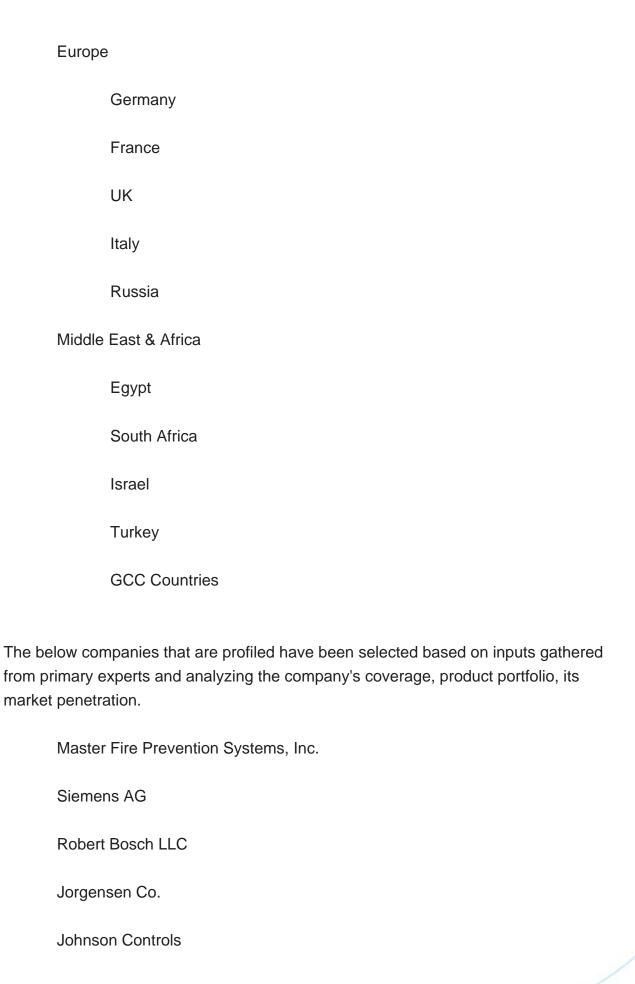
Prefabricated Extinguishing System

Others

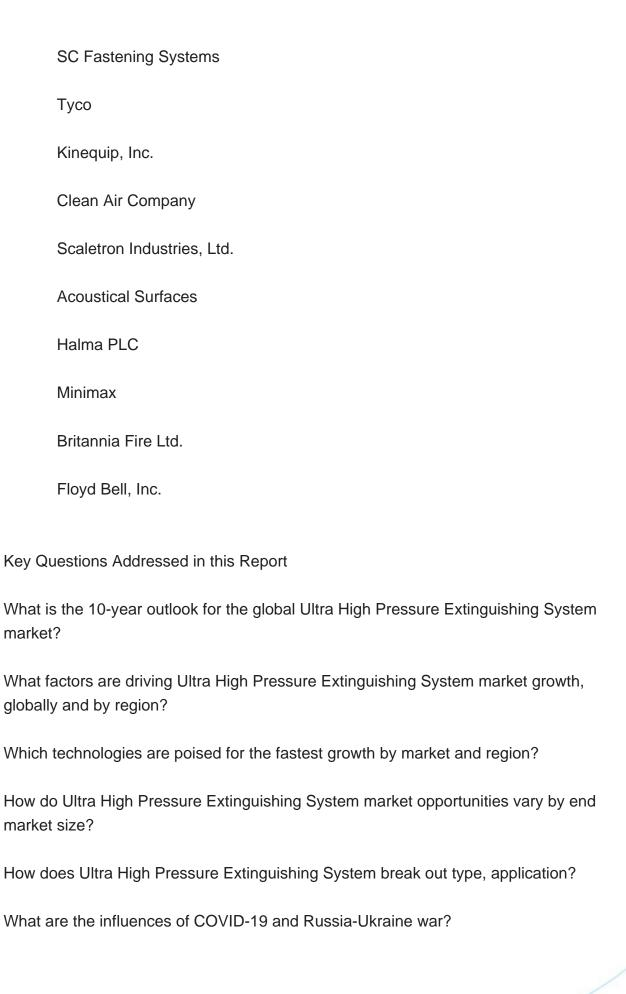














Contents

1 SCOPE OF THE REPORT

- 1.1 Market Introduction
- 1.2 Years Considered
- 1.3 Research Objectives
- 1.4 Market Research Methodology
- 1.5 Research Process and Data Source
- 1.6 Economic Indicators
- 1.7 Currency Considered
- 1.8 Market Estimation Caveats

2 EXECUTIVE SUMMARY

- 2.1 World Market Overview
 - 2.1.1 Global Ultra High Pressure Extinguishing System Annual Sales 2018-2029
- 2.1.2 World Current & Future Analysis for Ultra High Pressure Extinguishing System by Geographic Region, 2018, 2022 & 2029
- 2.1.3 World Current & Future Analysis for Ultra High Pressure Extinguishing System by Country/Region, 2018, 2022 & 2029
- 2.2 Ultra High Pressure Extinguishing System Segment by Type
 - 2.2.1 Pipe Extinguishing System
 - 2.2.2 Prefabricated Extinguishing System
 - 2.2.3 Others
- 2.3 Ultra High Pressure Extinguishing System Sales by Type
- 2.3.1 Global Ultra High Pressure Extinguishing System Sales Market Share by Type (2018-2023)
- 2.3.2 Global Ultra High Pressure Extinguishing System Revenue and Market Share by Type (2018-2023)
- 2.3.3 Global Ultra High Pressure Extinguishing System Sale Price by Type (2018-2023)
- 2.4 Ultra High Pressure Extinguishing System Segment by Application
 - 2.4.1 Hospital
 - 2.4.2 Factory
- 2.4.3 Residential Buildings
- 2.4.4 Others
- 2.5 Ultra High Pressure Extinguishing System Sales by Application
- 2.5.1 Global Ultra High Pressure Extinguishing System Sale Market Share by



Application (2018-2023)

- 2.5.2 Global Ultra High Pressure Extinguishing System Revenue and Market Share by Application (2018-2023)
- 2.5.3 Global Ultra High Pressure Extinguishing System Sale Price by Application (2018-2023)

3 GLOBAL ULTRA HIGH PRESSURE EXTINGUISHING SYSTEM BY COMPANY

- 3.1 Global Ultra High Pressure Extinguishing System Breakdown Data by Company
- 3.1.1 Global Ultra High Pressure Extinguishing System Annual Sales by Company (2018-2023)
- 3.1.2 Global Ultra High Pressure Extinguishing System Sales Market Share by Company (2018-2023)
- 3.2 Global Ultra High Pressure Extinguishing System Annual Revenue by Company (2018-2023)
- 3.2.1 Global Ultra High Pressure Extinguishing System Revenue by Company (2018-2023)
- 3.2.2 Global Ultra High Pressure Extinguishing System Revenue Market Share by Company (2018-2023)
- 3.3 Global Ultra High Pressure Extinguishing System Sale Price by Company
- 3.4 Key Manufacturers Ultra High Pressure Extinguishing System Producing Area Distribution, Sales Area, Product Type
- 3.4.1 Key Manufacturers Ultra High Pressure Extinguishing System Product Location Distribution
- 3.4.2 Players Ultra High Pressure Extinguishing System Products Offered
- 3.5 Market Concentration Rate Analysis
 - 3.5.1 Competition Landscape Analysis
 - 3.5.2 Concentration Ratio (CR3, CR5 and CR10) & (2018-2023)
- 3.6 New Products and Potential Entrants
- 3.7 Mergers & Acquisitions, Expansion

4 WORLD HISTORIC REVIEW FOR ULTRA HIGH PRESSURE EXTINGUISHING SYSTEM BY GEOGRAPHIC REGION

- 4.1 World Historic Ultra High Pressure Extinguishing System Market Size by Geographic Region (2018-2023)
- 4.1.1 Global Ultra High Pressure Extinguishing System Annual Sales by Geographic Region (2018-2023)
- 4.1.2 Global Ultra High Pressure Extinguishing System Annual Revenue by



Geographic Region (2018-2023)

- 4.2 World Historic Ultra High Pressure Extinguishing System Market Size by Country/Region (2018-2023)
- 4.2.1 Global Ultra High Pressure Extinguishing System Annual Sales by Country/Region (2018-2023)
- 4.2.2 Global Ultra High Pressure Extinguishing System Annual Revenue by Country/Region (2018-2023)
- 4.3 Americas Ultra High Pressure Extinguishing System Sales Growth
- 4.4 APAC Ultra High Pressure Extinguishing System Sales Growth
- 4.5 Europe Ultra High Pressure Extinguishing System Sales Growth
- 4.6 Middle East & Africa Ultra High Pressure Extinguishing System Sales Growth

5 AMERICAS

- 5.1 Americas Ultra High Pressure Extinguishing System Sales by Country
- 5.1.1 Americas Ultra High Pressure Extinguishing System Sales by Country (2018-2023)
- 5.1.2 Americas Ultra High Pressure Extinguishing System Revenue by Country (2018-2023)
- 5.2 Americas Ultra High Pressure Extinguishing System Sales by Type
- 5.3 Americas Ultra High Pressure Extinguishing System Sales by Application
- 5.4 United States
- 5.5 Canada
- 5.6 Mexico
- 5.7 Brazil

6 APAC

- 6.1 APAC Ultra High Pressure Extinguishing System Sales by Region
 - 6.1.1 APAC Ultra High Pressure Extinguishing System Sales by Region (2018-2023)
- 6.1.2 APAC Ultra High Pressure Extinguishing System Revenue by Region (2018-2023)
- 6.2 APAC Ultra High Pressure Extinguishing System Sales by Type
- 6.3 APAC Ultra High Pressure Extinguishing System Sales by Application
- 6.4 China
- 6.5 Japan
- 6.6 South Korea
- 6.7 Southeast Asia
- 6.8 India



- 6.9 Australia
- 6.10 China Taiwan

7 EUROPE

- 7.1 Europe Ultra High Pressure Extinguishing System by Country
- 7.1.1 Europe Ultra High Pressure Extinguishing System Sales by Country (2018-2023)
- 7.1.2 Europe Ultra High Pressure Extinguishing System Revenue by Country (2018-2023)
- 7.2 Europe Ultra High Pressure Extinguishing System Sales by Type
- 7.3 Europe Ultra High Pressure Extinguishing System Sales by Application
- 7.4 Germany
- 7.5 France
- 7.6 UK
- 7.7 Italy
- 7.8 Russia

8 MIDDLE EAST & AFRICA

- 8.1 Middle East & Africa Ultra High Pressure Extinguishing System by Country
- 8.1.1 Middle East & Africa Ultra High Pressure Extinguishing System Sales by Country (2018-2023)
- 8.1.2 Middle East & Africa Ultra High Pressure Extinguishing System Revenue by Country (2018-2023)
- 8.2 Middle East & Africa Ultra High Pressure Extinguishing System Sales by Type
- 8.3 Middle East & Africa Ultra High Pressure Extinguishing System Sales by Application
- 8.4 Egypt
- 8.5 South Africa
- 8.6 Israel
- 8.7 Turkey
- 8.8 GCC Countries

9 MARKET DRIVERS, CHALLENGES AND TRENDS

- 9.1 Market Drivers & Growth Opportunities
- 9.2 Market Challenges & Risks
- 9.3 Industry Trends

10 MANUFACTURING COST STRUCTURE ANALYSIS



- 10.1 Raw Material and Suppliers
- 10.2 Manufacturing Cost Structure Analysis of Ultra High Pressure Extinguishing System
- 10.3 Manufacturing Process Analysis of Ultra High Pressure Extinguishing System
- 10.4 Industry Chain Structure of Ultra High Pressure Extinguishing System

11 MARKETING, DISTRIBUTORS AND CUSTOMER

- 11.1 Sales Channel
 - 11.1.1 Direct Channels
 - 11.1.2 Indirect Channels
- 11.2 Ultra High Pressure Extinguishing System Distributors
- 11.3 Ultra High Pressure Extinguishing System Customer

12 WORLD FORECAST REVIEW FOR ULTRA HIGH PRESSURE EXTINGUISHING SYSTEM BY GEOGRAPHIC REGION

- 12.1 Global Ultra High Pressure Extinguishing System Market Size Forecast by Region
- 12.1.1 Global Ultra High Pressure Extinguishing System Forecast by Region (2024-2029)
- 12.1.2 Global Ultra High Pressure Extinguishing System Annual Revenue Forecast by Region (2024-2029)
- 12.2 Americas Forecast by Country
- 12.3 APAC Forecast by Region
- 12.4 Europe Forecast by Country
- 12.5 Middle East & Africa Forecast by Country
- 12.6 Global Ultra High Pressure Extinguishing System Forecast by Type
- 12.7 Global Ultra High Pressure Extinguishing System Forecast by Application

13 KEY PLAYERS ANALYSIS

- 13.1 Master Fire Prevention Systems, Inc.
- 13.1.1 Master Fire Prevention Systems, Inc. Company Information
- 13.1.2 Master Fire Prevention Systems, Inc. Ultra High Pressure Extinguishing System Product Portfolios and Specifications
- 13.1.3 Master Fire Prevention Systems, Inc. Ultra High Pressure Extinguishing System Sales, Revenue, Price and Gross Margin (2018-2023)
 - 13.1.4 Master Fire Prevention Systems, Inc. Main Business Overview



- 13.1.5 Master Fire Prevention Systems, Inc. Latest Developments
- 13.2 Siemens AG
- 13.2.1 Siemens AG Company Information
- 13.2.2 Siemens AG Ultra High Pressure Extinguishing System Product Portfolios and Specifications
- 13.2.3 Siemens AG Ultra High Pressure Extinguishing System Sales, Revenue, Price and Gross Margin (2018-2023)
 - 13.2.4 Siemens AG Main Business Overview
 - 13.2.5 Siemens AG Latest Developments
- 13.3 Robert Bosch LLC
- 13.3.1 Robert Bosch LLC Company Information
- 13.3.2 Robert Bosch LLC Ultra High Pressure Extinguishing System Product Portfolios and Specifications
- 13.3.3 Robert Bosch LLC Ultra High Pressure Extinguishing System Sales, Revenue, Price and Gross Margin (2018-2023)
 - 13.3.4 Robert Bosch LLC Main Business Overview
 - 13.3.5 Robert Bosch LLC Latest Developments
- 13.4 Jorgensen Co.
 - 13.4.1 Jorgensen Co. Company Information
- 13.4.2 Jorgensen Co. Ultra High Pressure Extinguishing System Product Portfolios and Specifications
- 13.4.3 Jorgensen Co. Ultra High Pressure Extinguishing System Sales, Revenue, Price and Gross Margin (2018-2023)
 - 13.4.4 Jorgensen Co. Main Business Overview
 - 13.4.5 Jorgensen Co. Latest Developments
- 13.5 Johnson Controls
 - 13.5.1 Johnson Controls Company Information
- 13.5.2 Johnson Controls Ultra High Pressure Extinguishing System Product Portfolios and Specifications
- 13.5.3 Johnson Controls Ultra High Pressure Extinguishing System Sales, Revenue, Price and Gross Margin (2018-2023)
 - 13.5.4 Johnson Controls Main Business Overview
 - 13.5.5 Johnson Controls Latest Developments
- 13.6 SC Fastening Systems
 - 13.6.1 SC Fastening Systems Company Information
- 13.6.2 SC Fastening Systems Ultra High Pressure Extinguishing System Product Portfolios and Specifications
- 13.6.3 SC Fastening Systems Ultra High Pressure Extinguishing System Sales, Revenue, Price and Gross Margin (2018-2023)



- 13.6.4 SC Fastening Systems Main Business Overview
- 13.6.5 SC Fastening Systems Latest Developments
- 13.7 Tyco
 - 13.7.1 Tyco Company Information
- 13.7.2 Tyco Ultra High Pressure Extinguishing System Product Portfolios and Specifications
- 13.7.3 Tyco Ultra High Pressure Extinguishing System Sales, Revenue, Price and Gross Margin (2018-2023)
 - 13.7.4 Tyco Main Business Overview
 - 13.7.5 Tyco Latest Developments
- 13.8 Kinequip, Inc.
 - 13.8.1 Kinequip, Inc. Company Information
- 13.8.2 Kinequip, Inc. Ultra High Pressure Extinguishing System Product Portfolios and Specifications
- 13.8.3 Kinequip, Inc. Ultra High Pressure Extinguishing System Sales, Revenue, Price and Gross Margin (2018-2023)
 - 13.8.4 Kinequip, Inc. Main Business Overview
 - 13.8.5 Kinequip, Inc. Latest Developments
- 13.9 Clean Air Company
 - 13.9.1 Clean Air Company Company Information
- 13.9.2 Clean Air Company Ultra High Pressure Extinguishing System Product Portfolios and Specifications
- 13.9.3 Clean Air Company Ultra High Pressure Extinguishing System Sales, Revenue, Price and Gross Margin (2018-2023)
 - 13.9.4 Clean Air Company Main Business Overview
 - 13.9.5 Clean Air Company Latest Developments
- 13.10 Scaletron Industries, Ltd.
 - 13.10.1 Scaletron Industries, Ltd. Company Information
- 13.10.2 Scaletron Industries, Ltd. Ultra High Pressure Extinguishing System Product Portfolios and Specifications
- 13.10.3 Scaletron Industries, Ltd. Ultra High Pressure Extinguishing System Sales, Revenue, Price and Gross Margin (2018-2023)
 - 13.10.4 Scaletron Industries, Ltd. Main Business Overview
 - 13.10.5 Scaletron Industries, Ltd. Latest Developments
- 13.11 Acoustical Surfaces
 - 13.11.1 Acoustical Surfaces Company Information
- 13.11.2 Acoustical Surfaces Ultra High Pressure Extinguishing System Product Portfolios and Specifications
 - 13.11.3 Acoustical Surfaces Ultra High Pressure Extinguishing System Sales,



- Revenue, Price and Gross Margin (2018-2023)
 - 13.11.4 Acoustical Surfaces Main Business Overview
 - 13.11.5 Acoustical Surfaces Latest Developments
- 13.12 Halma PLC
- 13.12.1 Halma PLC Company Information
- 13.12.2 Halma PLC Ultra High Pressure Extinguishing System Product Portfolios and Specifications
- 13.12.3 Halma PLC Ultra High Pressure Extinguishing System Sales, Revenue, Price and Gross Margin (2018-2023)
 - 13.12.4 Halma PLC Main Business Overview
 - 13.12.5 Halma PLC Latest Developments
- 13.13 Minimax
- 13.13.1 Minimax Company Information
- 13.13.2 Minimax Ultra High Pressure Extinguishing System Product Portfolios and Specifications
- 13.13.3 Minimax Ultra High Pressure Extinguishing System Sales, Revenue, Price and Gross Margin (2018-2023)
 - 13.13.4 Minimax Main Business Overview
 - 13.13.5 Minimax Latest Developments
- 13.14 Britannia Fire Ltd.
 - 13.14.1 Britannia Fire Ltd. Company Information
- 13.14.2 Britannia Fire Ltd. Ultra High Pressure Extinguishing System Product
- Portfolios and Specifications
- 13.14.3 Britannia Fire Ltd. Ultra High Pressure Extinguishing System Sales, Revenue, Price and Gross Margin (2018-2023)
 - 13.14.4 Britannia Fire Ltd. Main Business Overview
 - 13.14.5 Britannia Fire Ltd. Latest Developments
- 13.15 Floyd Bell, Inc.
 - 13.15.1 Floyd Bell, Inc. Company Information
- 13.15.2 Floyd Bell, Inc. Ultra High Pressure Extinguishing System Product Portfolios and Specifications
- 13.15.3 Floyd Bell, Inc. Ultra High Pressure Extinguishing System Sales, Revenue, Price and Gross Margin (2018-2023)
 - 13.15.4 Floyd Bell, Inc. Main Business Overview
 - 13.15.5 Floyd Bell, Inc. Latest Developments

14 RESEARCH FINDINGS AND CONCLUSION



List Of Tables

LIST OF TABLES

Table 1. Ultra High Pressure Extinguishing System Annual Sales CAGR by Geographic Region (2018, 2022 & 2029) & (\$ millions)

Table 2. Ultra High Pressure Extinguishing System Annual Sales CAGR by

Country/Region (2018, 2022 & 2029) & (\$ millions)

Table 3. Major Players of Pipe Extinguishing System

Table 4. Major Players of Prefabricated Extinguishing System

Table 5. Major Players of Others

Table 6. Global Ultra High Pressure Extinguishing System Sales by Type (2018-2023) & (Units)

Table 7. Global Ultra High Pressure Extinguishing System Sales Market Share by Type (2018-2023)

Table 8. Global Ultra High Pressure Extinguishing System Revenue by Type (2018-2023) & (\$ million)

Table 9. Global Ultra High Pressure Extinguishing System Revenue Market Share by Type (2018-2023)

Table 10. Global Ultra High Pressure Extinguishing System Sale Price by Type (2018-2023) & (US\$/Unit)

Table 11. Global Ultra High Pressure Extinguishing System Sales by Application (2018-2023) & (Units)

Table 12. Global Ultra High Pressure Extinguishing System Sales Market Share by Application (2018-2023)

Table 13. Global Ultra High Pressure Extinguishing System Revenue by Application (2018-2023)

Table 14. Global Ultra High Pressure Extinguishing System Revenue Market Share by Application (2018-2023)

Table 15. Global Ultra High Pressure Extinguishing System Sale Price by Application (2018-2023) & (US\$/Unit)

Table 16. Global Ultra High Pressure Extinguishing System Sales by Company (2018-2023) & (Units)

Table 17. Global Ultra High Pressure Extinguishing System Sales Market Share by Company (2018-2023)

Table 18. Global Ultra High Pressure Extinguishing System Revenue by Company (2018-2023) (\$ Millions)

Table 19. Global Ultra High Pressure Extinguishing System Revenue Market Share by Company (2018-2023)



Table 20. Global Ultra High Pressure Extinguishing System Sale Price by Company (2018-2023) & (US\$/Unit)

Table 21. Key Manufacturers Ultra High Pressure Extinguishing System Producing Area Distribution and Sales Area

Table 22. Players Ultra High Pressure Extinguishing System Products Offered

Table 23. Ultra High Pressure Extinguishing System Concentration Ratio (CR3, CR5 and CR10) & (2018-2023)

Table 24. New Products and Potential Entrants

Table 25. Mergers & Acquisitions, Expansion

Table 26. Global Ultra High Pressure Extinguishing System Sales by Geographic Region (2018-2023) & (Units)

Table 27. Global Ultra High Pressure Extinguishing System Sales Market Share Geographic Region (2018-2023)

Table 28. Global Ultra High Pressure Extinguishing System Revenue by Geographic Region (2018-2023) & (\$ millions)

Table 29. Global Ultra High Pressure Extinguishing System Revenue Market Share by Geographic Region (2018-2023)

Table 30. Global Ultra High Pressure Extinguishing System Sales by Country/Region (2018-2023) & (Units)

Table 31. Global Ultra High Pressure Extinguishing System Sales Market Share by Country/Region (2018-2023)

Table 32. Global Ultra High Pressure Extinguishing System Revenue by Country/Region (2018-2023) & (\$ millions)

Table 33. Global Ultra High Pressure Extinguishing System Revenue Market Share by Country/Region (2018-2023)

Table 34. Americas Ultra High Pressure Extinguishing System Sales by Country (2018-2023) & (Units)

Table 35. Americas Ultra High Pressure Extinguishing System Sales Market Share by Country (2018-2023)

Table 36. Americas Ultra High Pressure Extinguishing System Revenue by Country (2018-2023) & (\$ Millions)

Table 37. Americas Ultra High Pressure Extinguishing System Revenue Market Share by Country (2018-2023)

Table 38. Americas Ultra High Pressure Extinguishing System Sales by Type (2018-2023) & (Units)

Table 39. Americas Ultra High Pressure Extinguishing System Sales by Application (2018-2023) & (Units)

Table 40. APAC Ultra High Pressure Extinguishing System Sales by Region (2018-2023) & (Units)



- Table 41. APAC Ultra High Pressure Extinguishing System Sales Market Share by Region (2018-2023)
- Table 42. APAC Ultra High Pressure Extinguishing System Revenue by Region (2018-2023) & (\$ Millions)
- Table 43. APAC Ultra High Pressure Extinguishing System Revenue Market Share by Region (2018-2023)
- Table 44. APAC Ultra High Pressure Extinguishing System Sales by Type (2018-2023) & (Units)
- Table 45. APAC Ultra High Pressure Extinguishing System Sales by Application (2018-2023) & (Units)
- Table 46. Europe Ultra High Pressure Extinguishing System Sales by Country (2018-2023) & (Units)
- Table 47. Europe Ultra High Pressure Extinguishing System Sales Market Share by Country (2018-2023)
- Table 48. Europe Ultra High Pressure Extinguishing System Revenue by Country (2018-2023) & (\$ Millions)
- Table 49. Europe Ultra High Pressure Extinguishing System Revenue Market Share by Country (2018-2023)
- Table 50. Europe Ultra High Pressure Extinguishing System Sales by Type (2018-2023) & (Units)
- Table 51. Europe Ultra High Pressure Extinguishing System Sales by Application (2018-2023) & (Units)
- Table 52. Middle East & Africa Ultra High Pressure Extinguishing System Sales by Country (2018-2023) & (Units)
- Table 53. Middle East & Africa Ultra High Pressure Extinguishing System Sales Market Share by Country (2018-2023)
- Table 54. Middle East & Africa Ultra High Pressure Extinguishing System Revenue by Country (2018-2023) & (\$ Millions)
- Table 55. Middle East & Africa Ultra High Pressure Extinguishing System Revenue Market Share by Country (2018-2023)
- Table 56. Middle East & Africa Ultra High Pressure Extinguishing System Sales by Type (2018-2023) & (Units)
- Table 57. Middle East & Africa Ultra High Pressure Extinguishing System Sales by Application (2018-2023) & (Units)
- Table 58. Key Market Drivers & Growth Opportunities of Ultra High Pressure Extinguishing System
- Table 59. Key Market Challenges & Risks of Ultra High Pressure Extinguishing System
- Table 60. Key Industry Trends of Ultra High Pressure Extinguishing System
- Table 61. Ultra High Pressure Extinguishing System Raw Material



- Table 62. Key Suppliers of Raw Materials
- Table 63. Ultra High Pressure Extinguishing System Distributors List
- Table 64. Ultra High Pressure Extinguishing System Customer List
- Table 65. Global Ultra High Pressure Extinguishing System Sales Forecast by Region (2024-2029) & (Units)
- Table 66. Global Ultra High Pressure Extinguishing System Revenue Forecast by Region (2024-2029) & (\$ millions)
- Table 67. Americas Ultra High Pressure Extinguishing System Sales Forecast by Country (2024-2029) & (Units)
- Table 68. Americas Ultra High Pressure Extinguishing System Revenue Forecast by Country (2024-2029) & (\$ millions)
- Table 69. APAC Ultra High Pressure Extinguishing System Sales Forecast by Region (2024-2029) & (Units)
- Table 70. APAC Ultra High Pressure Extinguishing System Revenue Forecast by Region (2024-2029) & (\$ millions)
- Table 71. Europe Ultra High Pressure Extinguishing System Sales Forecast by Country (2024-2029) & (Units)
- Table 72. Europe Ultra High Pressure Extinguishing System Revenue Forecast by Country (2024-2029) & (\$ millions)
- Table 73. Middle East & Africa Ultra High Pressure Extinguishing System Sales Forecast by Country (2024-2029) & (Units)
- Table 74. Middle East & Africa Ultra High Pressure Extinguishing System Revenue Forecast by Country (2024-2029) & (\$ millions)
- Table 75. Global Ultra High Pressure Extinguishing System Sales Forecast by Type (2024-2029) & (Units)
- Table 76. Global Ultra High Pressure Extinguishing System Revenue Forecast by Type (2024-2029) & (\$ Millions)
- Table 77. Global Ultra High Pressure Extinguishing System Sales Forecast by Application (2024-2029) & (Units)
- Table 78. Global Ultra High Pressure Extinguishing System Revenue Forecast by Application (2024-2029) & (\$ Millions)
- Table 79. Master Fire Prevention Systems, Inc. Basic Information, Ultra High Pressure Extinguishing System Manufacturing Base, Sales Area and Its Competitors
- Table 80. Master Fire Prevention Systems, Inc. Ultra High Pressure Extinguishing System Product Portfolios and Specifications
- Table 81. Master Fire Prevention Systems, Inc. Ultra High Pressure Extinguishing System Sales (Units), Revenue (\$ Million), Price (US\$/Unit) and Gross Margin (2018-2023)
- Table 82. Master Fire Prevention Systems, Inc. Main Business



Table 83. Master Fire Prevention Systems, Inc. Latest Developments

Table 84. Siemens AG Basic Information, Ultra High Pressure Extinguishing System Manufacturing Base, Sales Area and Its Competitors

Table 85. Siemens AG Ultra High Pressure Extinguishing System Product Portfolios and Specifications

Table 86. Siemens AG Ultra High Pressure Extinguishing System Sales (Units),

Revenue (\$ Million), Price (US\$/Unit) and Gross Margin (2018-2023)

Table 87. Siemens AG Main Business

Table 88. Siemens AG Latest Developments

Table 89. Robert Bosch LLC Basic Information, Ultra High Pressure Extinguishing

System Manufacturing Base, Sales Area and Its Competitors

Table 90. Robert Bosch LLC Ultra High Pressure Extinguishing System Product Portfolios and Specifications

Table 91. Robert Bosch LLC Ultra High Pressure Extinguishing System Sales (Units),

Revenue (\$ Million), Price (US\$/Unit) and Gross Margin (2018-2023)

Table 92. Robert Bosch LLC Main Business

Table 93. Robert Bosch LLC Latest Developments

Table 94. Jorgensen Co. Basic Information, Ultra High Pressure Extinguishing System Manufacturing Base, Sales Area and Its Competitors

Table 95. Jorgensen Co. Ultra High Pressure Extinguishing System Product Portfolios and Specifications

Table 96. Jorgensen Co. Ultra High Pressure Extinguishing System Sales (Units),

Revenue (\$ Million), Price (US\$/Unit) and Gross Margin (2018-2023)

Table 97. Jorgensen Co. Main Business

Table 98. Jorgensen Co. Latest Developments

Table 99. Johnson Controls Basic Information, Ultra High Pressure Extinguishing

System Manufacturing Base, Sales Area and Its Competitors

Table 100. Johnson Controls Ultra High Pressure Extinguishing System Product Portfolios and Specifications

Table 101. Johnson Controls Ultra High Pressure Extinguishing System Sales (Units),

Revenue (\$ Million), Price (US\$/Unit) and Gross Margin (2018-2023)

Table 102. Johnson Controls Main Business

Table 103. Johnson Controls Latest Developments

Table 104. SC Fastening Systems Basic Information, Ultra High Pressure Extinguishing System Manufacturing Base, Sales Area and Its Competitors

Table 105. SC Fastening Systems Ultra High Pressure Extinguishing System Product Portfolios and Specifications

Table 106. SC Fastening Systems Ultra High Pressure Extinguishing System Sales (Units), Revenue (\$ Million), Price (US\$/Unit) and Gross Margin (2018-2023)



Table 107. SC Fastening Systems Main Business

Table 108. SC Fastening Systems Latest Developments

Table 109. Tyco Basic Information, Ultra High Pressure Extinguishing System

Manufacturing Base, Sales Area and Its Competitors

Table 110. Tyco Ultra High Pressure Extinguishing System Product Portfolios and Specifications

Table 111. Tyco Ultra High Pressure Extinguishing System Sales (Units), Revenue (\$ Million), Price (US\$/Unit) and Gross Margin (2018-2023)

Table 112. Tyco Main Business

Table 113. Tyco Latest Developments

Table 114. Kinequip, Inc. Basic Information, Ultra High Pressure Extinguishing System Manufacturing Base, Sales Area and Its Competitors

Table 115. Kinequip, Inc. Ultra High Pressure Extinguishing System Product Portfolios and Specifications

Table 116. Kinequip, Inc. Ultra High Pressure Extinguishing System Sales (Units),

Revenue (\$ Million), Price (US\$/Unit) and Gross Margin (2018-2023)

Table 117. Kinequip, Inc. Main Business

Table 118. Kinequip, Inc. Latest Developments

Table 119. Clean Air Company Basic Information, Ultra High Pressure Extinguishing

System Manufacturing Base, Sales Area and Its Competitors

Table 120. Clean Air Company Ultra High Pressure Extinguishing System Product Portfolios and Specifications

Table 121. Clean Air Company Ultra High Pressure Extinguishing System Sales (Units),

Revenue (\$ Million), Price (US\$/Unit) and Gross Margin (2018-2023)

Table 122. Clean Air Company Main Business

Table 123. Clean Air Company Latest Developments

Table 124. Scaletron Industries, Ltd. Basic Information, Ultra High Pressure

Extinguishing System Manufacturing Base, Sales Area and Its Competitors

Table 125. Scaletron Industries, Ltd. Ultra High Pressure Extinguishing System Product Portfolios and Specifications

Table 126. Scaletron Industries, Ltd. Ultra High Pressure Extinguishing System Sales

(Units), Revenue (\$ Million), Price (US\$/Unit) and Gross Margin (2018-2023)

Table 127. Scaletron Industries, Ltd. Main Business

Table 128. Scaletron Industries, Ltd. Latest Developments

Table 129. Acoustical Surfaces Basic Information, Ultra High Pressure Extinguishing

System Manufacturing Base, Sales Area and Its Competitors

Table 130. Acoustical Surfaces Ultra High Pressure Extinguishing System Product Portfolios and Specifications

Table 131. Acoustical Surfaces Ultra High Pressure Extinguishing System Sales (Units),



Revenue (\$ Million), Price (US\$/Unit) and Gross Margin (2018-2023)

Table 132. Acoustical Surfaces Main Business

Table 133. Acoustical Surfaces Latest Developments

Table 134. Halma PLC Basic Information, Ultra High Pressure Extinguishing System Manufacturing Base, Sales Area and Its Competitors

Table 135. Halma PLC Ultra High Pressure Extinguishing System Product Portfolios and Specifications

Table 136. Halma PLC Ultra High Pressure Extinguishing System Sales (Units),

Revenue (\$ Million), Price (US\$/Unit) and Gross Margin (2018-2023)

Table 137. Halma PLC Main Business

Table 138. Halma PLC Latest Developments

Table 139. Minimax Basic Information, Ultra High Pressure Extinguishing System Manufacturing Base, Sales Area and Its Competitors

Table 140. Minimax Ultra High Pressure Extinguishing System Product Portfolios and Specifications

Table 141. Minimax Ultra High Pressure Extinguishing System Sales (Units), Revenue (\$ Million), Price (US\$/Unit) and Gross Margin (2018-2023)

Table 142. Minimax Main Business

Table 143. Minimax Latest Developments

Table 144. Britannia Fire Ltd. Basic Information, Ultra High Pressure Extinguishing

System Manufacturing Base, Sales Area and Its Competitors

Table 145. Britannia Fire Ltd. Ultra High Pressure Extinguishing System Product Portfolios and Specifications

Table 146. Britannia Fire Ltd. Ultra High Pressure Extinguishing System Sales (Units),

Revenue (\$ Million), Price (US\$/Unit) and Gross Margin (2018-2023)

Table 147. Britannia Fire Ltd. Main Business

Table 148. Britannia Fire Ltd. Latest Developments

Table 149. Floyd Bell, Inc. Basic Information, Ultra High Pressure Extinguishing System Manufacturing Base, Sales Area and Its Competitors

Table 150. Floyd Bell, Inc. Ultra High Pressure Extinguishing System Product Portfolios and Specifications

Table 151. Floyd Bell, Inc. Ultra High Pressure Extinguishing System Sales (Units),

Revenue (\$ Million), Price (US\$/Unit) and Gross Margin (2018-2023)

Table 152. Floyd Bell, Inc. Main Business

Table 153. Floyd Bell, Inc. Latest Developments



List Of Figures

LIST OF FIGURES

- Figure 1. Picture of Ultra High Pressure Extinguishing System
- Figure 2. Ultra High Pressure Extinguishing System Report Years Considered
- Figure 3. Research Objectives
- Figure 4. Research Methodology
- Figure 5. Research Process and Data Source
- Figure 6. Global Ultra High Pressure Extinguishing System Sales Growth Rate 2018-2029 (Units)
- Figure 7. Global Ultra High Pressure Extinguishing System Revenue Growth Rate 2018-2029 (\$ Millions)
- Figure 8. Ultra High Pressure Extinguishing System Sales by Region (2018, 2022 & 2029) & (\$ Millions)
- Figure 9. Product Picture of Pipe Extinguishing System
- Figure 10. Product Picture of Prefabricated Extinguishing System
- Figure 11. Product Picture of Others
- Figure 12. Global Ultra High Pressure Extinguishing System Sales Market Share by Type in 2022
- Figure 13. Global Ultra High Pressure Extinguishing System Revenue Market Share by Type (2018-2023)
- Figure 14. Ultra High Pressure Extinguishing System Consumed in Hospital
- Figure 15. Global Ultra High Pressure Extinguishing System Market: Hospital (2018-2023) & (Units)
- Figure 16. Ultra High Pressure Extinguishing System Consumed in Factory
- Figure 17. Global Ultra High Pressure Extinguishing System Market: Factory (2018-2023) & (Units)
- Figure 18. Ultra High Pressure Extinguishing System Consumed in Residential Buildings
- Figure 19. Global Ultra High Pressure Extinguishing System Market: Residential Buildings (2018-2023) & (Units)
- Figure 20. Ultra High Pressure Extinguishing System Consumed in Others
- Figure 21. Global Ultra High Pressure Extinguishing System Market: Others (2018-2023) & (Units)
- Figure 22. Global Ultra High Pressure Extinguishing System Sales Market Share by Application (2022)
- Figure 23. Global Ultra High Pressure Extinguishing System Revenue Market Share by Application in 2022



- Figure 24. Ultra High Pressure Extinguishing System Sales Market by Company in 2022 (Units)
- Figure 25. Global Ultra High Pressure Extinguishing System Sales Market Share by Company in 2022
- Figure 26. Ultra High Pressure Extinguishing System Revenue Market by Company in 2022 (\$ Million)
- Figure 27. Global Ultra High Pressure Extinguishing System Revenue Market Share by Company in 2022
- Figure 28. Global Ultra High Pressure Extinguishing System Sales Market Share by Geographic Region (2018-2023)
- Figure 29. Global Ultra High Pressure Extinguishing System Revenue Market Share by Geographic Region in 2022
- Figure 30. Americas Ultra High Pressure Extinguishing System Sales 2018-2023 (Units)
- Figure 31. Americas Ultra High Pressure Extinguishing System Revenue 2018-2023 (\$ Millions)
- Figure 32. APAC Ultra High Pressure Extinguishing System Sales 2018-2023 (Units)
- Figure 33. APAC Ultra High Pressure Extinguishing System Revenue 2018-2023 (\$ Millions)
- Figure 34. Europe Ultra High Pressure Extinguishing System Sales 2018-2023 (Units)
- Figure 35. Europe Ultra High Pressure Extinguishing System Revenue 2018-2023 (\$ Millions)
- Figure 36. Middle East & Africa Ultra High Pressure Extinguishing System Sales 2018-2023 (Units)
- Figure 37. Middle East & Africa Ultra High Pressure Extinguishing System Revenue 2018-2023 (\$ Millions)
- Figure 38. Americas Ultra High Pressure Extinguishing System Sales Market Share by Country in 2022
- Figure 39. Americas Ultra High Pressure Extinguishing System Revenue Market Share by Country in 2022
- Figure 40. Americas Ultra High Pressure Extinguishing System Sales Market Share by Type (2018-2023)
- Figure 41. Americas Ultra High Pressure Extinguishing System Sales Market Share by Application (2018-2023)
- Figure 42. United States Ultra High Pressure Extinguishing System Revenue Growth 2018-2023 (\$ Millions)
- Figure 43. Canada Ultra High Pressure Extinguishing System Revenue Growth 2018-2023 (\$ Millions)
- Figure 44. Mexico Ultra High Pressure Extinguishing System Revenue Growth 2018-2023 (\$ Millions)



Figure 45. Brazil Ultra High Pressure Extinguishing System Revenue Growth 2018-2023 (\$ Millions)

Figure 46. APAC Ultra High Pressure Extinguishing System Sales Market Share by Region in 2022

Figure 47. APAC Ultra High Pressure Extinguishing System Revenue Market Share by Regions in 2022

Figure 48. APAC Ultra High Pressure Extinguishing System Sales Market Share by Type (2018-2023)

Figure 49. APAC Ultra High Pressure Extinguishing System Sales Market Share by Application (2018-2023)

Figure 50. China Ultra High Pressure Extinguishing System Revenue Growth 2018-2023 (\$ Millions)

Figure 51. Japan Ultra High Pressure Extinguishing System Revenue Growth 2018-2023 (\$ Millions)

Figure 52. South Korea Ultra High Pressure Extinguishing System Revenue Growth 2018-2023 (\$ Millions)

Figure 53. Southeast Asia Ultra High Pressure Extinguishing System Revenue Growth 2018-2023 (\$ Millions)

Figure 54. India Ultra High Pressure Extinguishing System Revenue Growth 2018-2023 (\$ Millions)

Figure 55. Australia Ultra High Pressure Extinguishing System Revenue Growth 2018-2023 (\$ Millions)

Figure 56. China Taiwan Ultra High Pressure Extinguishing System Revenue Growth 2018-2023 (\$ Millions)

Figure 57. Europe Ultra High Pressure Extinguishing System Sales Market Share by Country in 2022

Figure 58. Europe Ultra High Pressure Extinguishing System Revenue Market Share by Country in 2022

Figure 59. Europe Ultra High Pressure Extinguishing System Sales Market Share by Type (2018-2023)

Figure 60. Europe Ultra High Pressure Extinguishing System Sales Market Share by Application (2018-2023)

Figure 61. Germany Ultra High Pressure Extinguishing System Revenue Growth 2018-2023 (\$ Millions)

Figure 62. France Ultra High Pressure Extinguishing System Revenue Growth 2018-2023 (\$ Millions)

Figure 63. UK Ultra High Pressure Extinguishing System Revenue Growth 2018-2023 (\$ Millions)

Figure 64. Italy Ultra High Pressure Extinguishing System Revenue Growth 2018-2023



(\$ Millions)

Figure 65. Russia Ultra High Pressure Extinguishing System Revenue Growth 2018-2023 (\$ Millions)

Figure 66. Middle East & Africa Ultra High Pressure Extinguishing System Sales Market Share by Country in 2022

Figure 67. Middle East & Africa Ultra High Pressure Extinguishing System Revenue Market Share by Country in 2022

Figure 68. Middle East & Africa Ultra High Pressure Extinguishing System Sales Market Share by Type (2018-2023)

Figure 69. Middle East & Africa Ultra High Pressure Extinguishing System Sales Market Share by Application (2018-2023)

Figure 70. Egypt Ultra High Pressure Extinguishing System Revenue Growth 2018-2023 (\$ Millions)

Figure 71. South Africa Ultra High Pressure Extinguishing System Revenue Growth 2018-2023 (\$ Millions)

Figure 72. Israel Ultra High Pressure Extinguishing System Revenue Growth 2018-2023 (\$ Millions)

Figure 73. Turkey Ultra High Pressure Extinguishing System Revenue Growth 2018-2023 (\$ Millions)

Figure 74. GCC Country Ultra High Pressure Extinguishing System Revenue Growth 2018-2023 (\$ Millions)

Figure 75. Manufacturing Cost Structure Analysis of Ultra High Pressure Extinguishing System in 2022

Figure 76. Manufacturing Process Analysis of Ultra High Pressure Extinguishing System

Figure 77. Industry Chain Structure of Ultra High Pressure Extinguishing System

Figure 78. Channels of Distribution

Figure 79. Global Ultra High Pressure Extinguishing System Sales Market Forecast by Region (2024-2029)

Figure 80. Global Ultra High Pressure Extinguishing System Revenue Market Share Forecast by Region (2024-2029)

Figure 81. Global Ultra High Pressure Extinguishing System Sales Market Share Forecast by Type (2024-2029)

Figure 82. Global Ultra High Pressure Extinguishing System Revenue Market Share Forecast by Type (2024-2029)

Figure 83. Global Ultra High Pressure Extinguishing System Sales Market Share Forecast by Application (2024-2029)

Figure 84. Global Ultra High Pressure Extinguishing System Revenue Market Share Forecast by Application (2024-2029)



I would like to order

Product name: Global Ultra High Pressure Extinguishing System Market Growth 2023-2029

Product link: https://marketpublishers.com/r/G203B846F5F3EN.html

Price: US\$ 3,660.00 (Single User License / Electronic Delivery)

If you want to order Corporate License or Hard Copy, please, contact our Customer

Service:

info@marketpublishers.com

Payment

To pay by Credit Card (Visa, MasterCard, American Express, PayPal), please, click button on product page https://marketpublishers.com/r/G203B846F5F3EN.html

To pay by Wire Transfer, please, fill in your contact details in the form below:

First name:	
Last name:	
Email:	
Company:	
Address:	
City:	
Zip code:	
Country:	
Tel:	
Fax:	
Your message:	
	**All fields are required
	Custumer signature

Please, note that by ordering from marketpublishers.com you are agreeing to our Terms & Conditions at https://marketpublishers.com/docs/terms.html

To place an order via fax simply print this form, fill in the information below and fax the completed form to +44 20 7900 3970