

Global Two-Wheel Motorcycle Engine Market Growth 2023-2029

https://marketpublishers.com/r/G12346E85EE0EN.html

Date: October 2023

Pages: 106

Price: US\$ 3,660.00 (Single User License)

ID: G12346E85EE0EN

Abstracts

The report requires updating with new data and is sent in 48 hours after order is placed.

According to our LPI (LP Information) latest study, the global Two-Wheel Motorcycle Engine market size was valued at US\$ million in 2022. With growing demand in downstream market, the Two-Wheel Motorcycle Engine is forecast to a readjusted size of US\$ million by 2029 with a CAGR of % during review period.

The research report highlights the growth potential of the global Two-Wheel Motorcycle Engine market. Two-Wheel Motorcycle Engine are expected to show stable growth in the future market. However, product differentiation, reducing costs, and supply chain optimization remain crucial for the widespread adoption of Two-Wheel Motorcycle Engine. Market players need to invest in research and development, forge strategic partnerships, and align their offerings with evolving consumer preferences to capitalize on the immense opportunities presented by the Two-Wheel Motorcycle Engine market.

Key Features:

The report on Two-Wheel Motorcycle Engine market reflects various aspects and provide valuable insights into the industry.

Market Size and Growth: The research report provide an overview of the current size and growth of the Two-Wheel Motorcycle Engine market. It may include historical data, market segmentation by Type (e.g., Petrol Engine, Electric Engine), and regional breakdowns.

Market Drivers and Challenges: The report can identify and analyse the factors driving



the growth of the Two-Wheel Motorcycle Engine market, such as government regulations, environmental concerns, technological advancements, and changing consumer preferences. It can also highlight the challenges faced by the industry, including infrastructure limitations, range anxiety, and high upfront costs.

Competitive Landscape: The research report provides analysis of the competitive landscape within the Two-Wheel Motorcycle Engine market. It includes profiles of key players, their market share, strategies, and product offerings. The report can also highlight emerging players and their potential impact on the market.

Technological Developments: The research report can delve into the latest technological developments in the Two-Wheel Motorcycle Engine industry. This include advancements in Two-Wheel Motorcycle Engine technology, Two-Wheel Motorcycle Engine new entrants, Two-Wheel Motorcycle Engine new investment, and other innovations that are shaping the future of Two-Wheel Motorcycle Engine.

Downstream Procumbent Preference: The report can shed light on customer procumbent behaviour and adoption trends in the Two-Wheel Motorcycle Engine market. It includes factors influencing customer ' purchasing decisions, preferences for Two-Wheel Motorcycle Engine product.

Government Policies and Incentives: The research report analyse the impact of government policies and incentives on the Two-Wheel Motorcycle Engine market. This may include an assessment of regulatory frameworks, subsidies, tax incentives, and other measures aimed at promoting Two-Wheel Motorcycle Engine market. The report also evaluates the effectiveness of these policies in driving market growth.

Environmental Impact and Sustainability: The research report assess the environmental impact and sustainability aspects of the Two-Wheel Motorcycle Engine market.

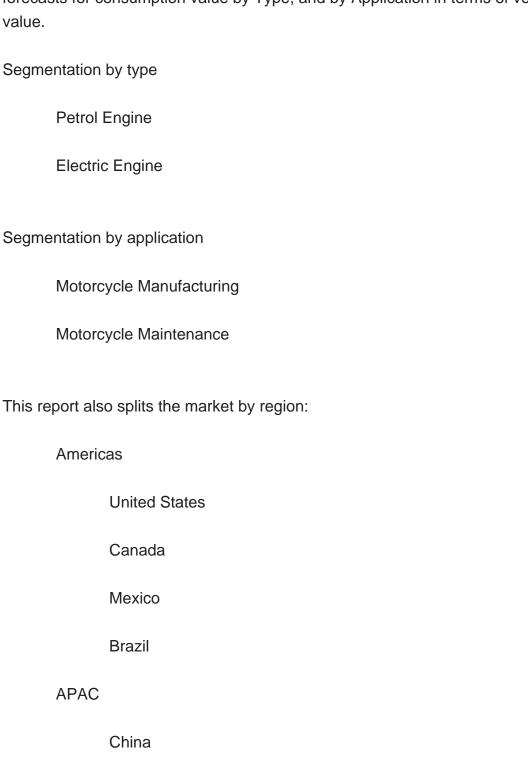
Market Forecasts and Future Outlook: Based on the analysis conducted, the research report provide market forecasts and outlook for the Two-Wheel Motorcycle Engine industry. This includes projections of market size, growth rates, regional trends, and predictions on technological advancements and policy developments.

Recommendations and Opportunities: The report conclude with recommendations for industry stakeholders, policymakers, and investors. It highlights potential opportunities for market players to capitalize on emerging trends, overcome challenges, and contribute to the growth and development of the Two-Wheel Motorcycle Engine market.



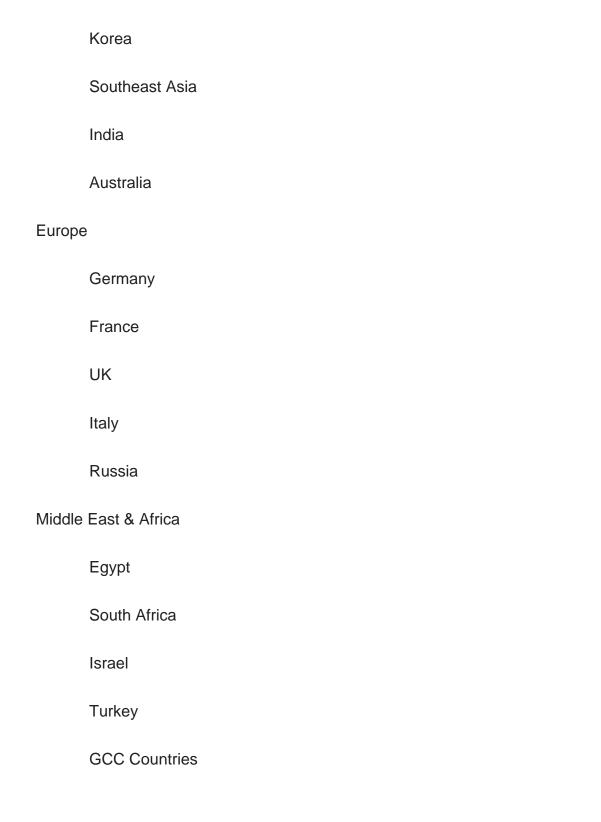
Market Segmentation:

Two-Wheel Motorcycle Engine market is split by Type and by Application. For the period 2018-2029, the growth among segments provides accurate calculations and forecasts for consumption value by Type, and by Application in terms of volume and value



Japan

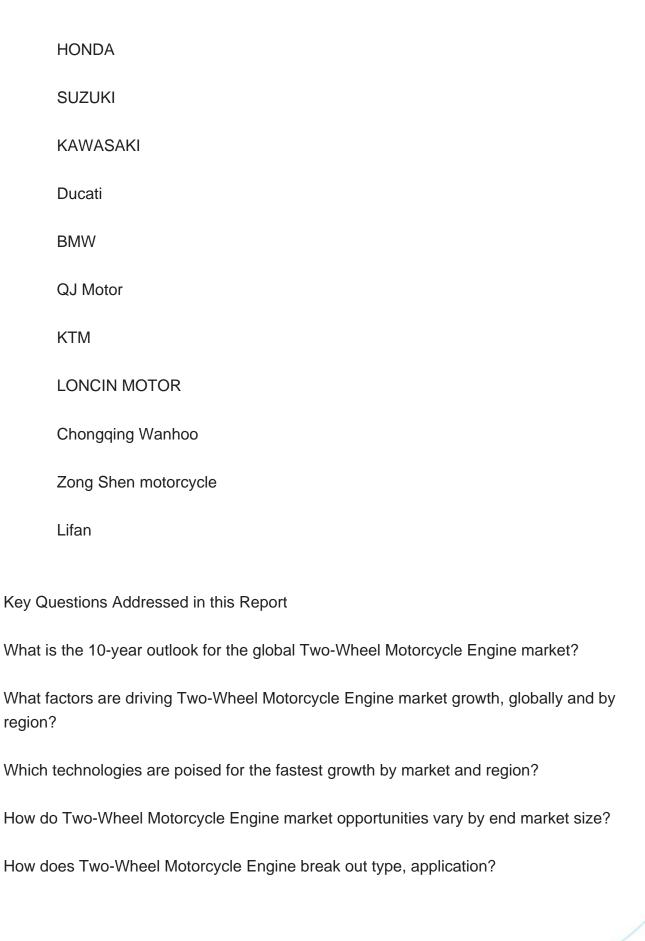




The below companies that are profiled have been selected based on inputs gathered from primary experts and analyzing the company's coverage, product portfolio, its market penetration.

Yamaha Motor







Contents

1 SCOPE OF THE REPORT

- 1.1 Market Introduction
- 1.2 Years Considered
- 1.3 Research Objectives
- 1.4 Market Research Methodology
- 1.5 Research Process and Data Source
- 1.6 Economic Indicators
- 1.7 Currency Considered
- 1.8 Market Estimation Caveats

2 EXECUTIVE SUMMARY

- 2.1 World Market Overview
 - 2.1.1 Global Two-Wheel Motorcycle Engine Annual Sales 2018-2029
- 2.1.2 World Current & Future Analysis for Two-Wheel Motorcycle Engine by Geographic Region, 2018, 2022 & 2029
- 2.1.3 World Current & Future Analysis for Two-Wheel Motorcycle Engine by Country/Region, 2018, 2022 & 2029
- 2.2 Two-Wheel Motorcycle Engine Segment by Type
 - 2.2.1 Petrol Engine
 - 2.2.2 Electric Engine
- 2.3 Two-Wheel Motorcycle Engine Sales by Type
 - 2.3.1 Global Two-Wheel Motorcycle Engine Sales Market Share by Type (2018-2023)
- 2.3.2 Global Two-Wheel Motorcycle Engine Revenue and Market Share by Type (2018-2023)
- 2.3.3 Global Two-Wheel Motorcycle Engine Sale Price by Type (2018-2023)
- 2.4 Two-Wheel Motorcycle Engine Segment by Application
 - 2.4.1 Motorcycle Manufacturing
 - 2.4.2 Motorcycle Maintenance
- 2.5 Two-Wheel Motorcycle Engine Sales by Application
- 2.5.1 Global Two-Wheel Motorcycle Engine Sale Market Share by Application (2018-2023)
- 2.5.2 Global Two-Wheel Motorcycle Engine Revenue and Market Share by Application (2018-2023)
- 2.5.3 Global Two-Wheel Motorcycle Engine Sale Price by Application (2018-2023)



3 GLOBAL TWO-WHEEL MOTORCYCLE ENGINE BY COMPANY

- 3.1 Global Two-Wheel Motorcycle Engine Breakdown Data by Company
 - 3.1.1 Global Two-Wheel Motorcycle Engine Annual Sales by Company (2018-2023)
- 3.1.2 Global Two-Wheel Motorcycle Engine Sales Market Share by Company (2018-2023)
- 3.2 Global Two-Wheel Motorcycle Engine Annual Revenue by Company (2018-2023)
- 3.2.1 Global Two-Wheel Motorcycle Engine Revenue by Company (2018-2023)
- 3.2.2 Global Two-Wheel Motorcycle Engine Revenue Market Share by Company (2018-2023)
- 3.3 Global Two-Wheel Motorcycle Engine Sale Price by Company
- 3.4 Key Manufacturers Two-Wheel Motorcycle Engine Producing Area Distribution, Sales Area, Product Type
 - 3.4.1 Key Manufacturers Two-Wheel Motorcycle Engine Product Location Distribution
 - 3.4.2 Players Two-Wheel Motorcycle Engine Products Offered
- 3.5 Market Concentration Rate Analysis
 - 3.5.1 Competition Landscape Analysis
 - 3.5.2 Concentration Ratio (CR3, CR5 and CR10) & (2018-2023)
- 3.6 New Products and Potential Entrants
- 3.7 Mergers & Acquisitions, Expansion

4 WORLD HISTORIC REVIEW FOR TWO-WHEEL MOTORCYCLE ENGINE BY GEOGRAPHIC REGION

- 4.1 World Historic Two-Wheel Motorcycle Engine Market Size by Geographic Region (2018-2023)
- 4.1.1 Global Two-Wheel Motorcycle Engine Annual Sales by Geographic Region (2018-2023)
- 4.1.2 Global Two-Wheel Motorcycle Engine Annual Revenue by Geographic Region (2018-2023)
- 4.2 World Historic Two-Wheel Motorcycle Engine Market Size by Country/Region (2018-2023)
- 4.2.1 Global Two-Wheel Motorcycle Engine Annual Sales by Country/Region (2018-2023)
- 4.2.2 Global Two-Wheel Motorcycle Engine Annual Revenue by Country/Region (2018-2023)
- 4.3 Americas Two-Wheel Motorcycle Engine Sales Growth
- 4.4 APAC Two-Wheel Motorcycle Engine Sales Growth
- 4.5 Europe Two-Wheel Motorcycle Engine Sales Growth



4.6 Middle East & Africa Two-Wheel Motorcycle Engine Sales Growth

5 AMERICAS

- 5.1 Americas Two-Wheel Motorcycle Engine Sales by Country
- 5.1.1 Americas Two-Wheel Motorcycle Engine Sales by Country (2018-2023)
- 5.1.2 Americas Two-Wheel Motorcycle Engine Revenue by Country (2018-2023)
- 5.2 Americas Two-Wheel Motorcycle Engine Sales by Type
- 5.3 Americas Two-Wheel Motorcycle Engine Sales by Application
- 5.4 United States
- 5.5 Canada
- 5.6 Mexico
- 5.7 Brazil

6 APAC

- 6.1 APAC Two-Wheel Motorcycle Engine Sales by Region
 - 6.1.1 APAC Two-Wheel Motorcycle Engine Sales by Region (2018-2023)
 - 6.1.2 APAC Two-Wheel Motorcycle Engine Revenue by Region (2018-2023)
- 6.2 APAC Two-Wheel Motorcycle Engine Sales by Type
- 6.3 APAC Two-Wheel Motorcycle Engine Sales by Application
- 6.4 China
- 6.5 Japan
- 6.6 South Korea
- 6.7 Southeast Asia
- 6.8 India
- 6.9 Australia
- 6.10 China Taiwan

7 EUROPE

- 7.1 Europe Two-Wheel Motorcycle Engine by Country
 - 7.1.1 Europe Two-Wheel Motorcycle Engine Sales by Country (2018-2023)
- 7.1.2 Europe Two-Wheel Motorcycle Engine Revenue by Country (2018-2023)
- 7.2 Europe Two-Wheel Motorcycle Engine Sales by Type
- 7.3 Europe Two-Wheel Motorcycle Engine Sales by Application
- 7.4 Germany
- 7.5 France
- 7.6 UK



- 7.7 Italy
- 7.8 Russia

8 MIDDLE EAST & AFRICA

- 8.1 Middle East & Africa Two-Wheel Motorcycle Engine by Country
- 8.1.1 Middle East & Africa Two-Wheel Motorcycle Engine Sales by Country (2018-2023)
- 8.1.2 Middle East & Africa Two-Wheel Motorcycle Engine Revenue by Country (2018-2023)
- 8.2 Middle East & Africa Two-Wheel Motorcycle Engine Sales by Type
- 8.3 Middle East & Africa Two-Wheel Motorcycle Engine Sales by Application
- 8.4 Egypt
- 8.5 South Africa
- 8.6 Israel
- 8.7 Turkey
- 8.8 GCC Countries

9 MARKET DRIVERS, CHALLENGES AND TRENDS

- 9.1 Market Drivers & Growth Opportunities
- 9.2 Market Challenges & Risks
- 9.3 Industry Trends

10 MANUFACTURING COST STRUCTURE ANALYSIS

- 10.1 Raw Material and Suppliers
- 10.2 Manufacturing Cost Structure Analysis of Two-Wheel Motorcycle Engine
- 10.3 Manufacturing Process Analysis of Two-Wheel Motorcycle Engine
- 10.4 Industry Chain Structure of Two-Wheel Motorcycle Engine

11 MARKETING, DISTRIBUTORS AND CUSTOMER

- 11.1 Sales Channel
 - 11.1.1 Direct Channels
 - 11.1.2 Indirect Channels
- 11.2 Two-Wheel Motorcycle Engine Distributors
- 11.3 Two-Wheel Motorcycle Engine Customer



12 WORLD FORECAST REVIEW FOR TWO-WHEEL MOTORCYCLE ENGINE BY GEOGRAPHIC REGION

- 12.1 Global Two-Wheel Motorcycle Engine Market Size Forecast by Region
 - 12.1.1 Global Two-Wheel Motorcycle Engine Forecast by Region (2024-2029)
- 12.1.2 Global Two-Wheel Motorcycle Engine Annual Revenue Forecast by Region (2024-2029)
- 12.2 Americas Forecast by Country
- 12.3 APAC Forecast by Region
- 12.4 Europe Forecast by Country
- 12.5 Middle East & Africa Forecast by Country
- 12.6 Global Two-Wheel Motorcycle Engine Forecast by Type
- 12.7 Global Two-Wheel Motorcycle Engine Forecast by Application

13 KEY PLAYERS ANALYSIS

- 13.1 Yamaha Motor
- 13.1.1 Yamaha Motor Company Information
- 13.1.2 Yamaha Motor Two-Wheel Motorcycle Engine Product Portfolios and Specifications
- 13.1.3 Yamaha Motor Two-Wheel Motorcycle Engine Sales, Revenue, Price and Gross Margin (2018-2023)
 - 13.1.4 Yamaha Motor Main Business Overview
 - 13.1.5 Yamaha Motor Latest Developments
- **13.2 HONDA**
 - 13.2.1 HONDA Company Information
 - 13.2.2 HONDA Two-Wheel Motorcycle Engine Product Portfolios and Specifications
- 13.2.3 HONDA Two-Wheel Motorcycle Engine Sales, Revenue, Price and Gross Margin (2018-2023)
 - 13.2.4 HONDA Main Business Overview
 - 13.2.5 HONDA Latest Developments
- **13.3 SUZUKI**
 - 13.3.1 SUZUKI Company Information
 - 13.3.2 SUZUKI Two-Wheel Motorcycle Engine Product Portfolios and Specifications
- 13.3.3 SUZUKI Two-Wheel Motorcycle Engine Sales, Revenue, Price and Gross
- Margin (2018-2023)
 - 13.3.4 SUZUKI Main Business Overview
 - 13.3.5 SUZUKI Latest Developments
- 13.4 KAWASAKI



- 13.4.1 KAWASAKI Company Information
- 13.4.2 KAWASAKI Two-Wheel Motorcycle Engine Product Portfolios and

Specifications

- 13.4.3 KAWASAKI Two-Wheel Motorcycle Engine Sales, Revenue, Price and Gross Margin (2018-2023)
 - 13.4.4 KAWASAKI Main Business Overview
 - 13.4.5 KAWASAKI Latest Developments
- 13.5 Ducati
 - 13.5.1 Ducati Company Information
 - 13.5.2 Ducati Two-Wheel Motorcycle Engine Product Portfolios and Specifications
- 13.5.3 Ducati Two-Wheel Motorcycle Engine Sales, Revenue, Price and Gross Margin (2018-2023)
 - 13.5.4 Ducati Main Business Overview
 - 13.5.5 Ducati Latest Developments
- 13.6 BMW
- 13.6.1 BMW Company Information
- 13.6.2 BMW Two-Wheel Motorcycle Engine Product Portfolios and Specifications
- 13.6.3 BMW Two-Wheel Motorcycle Engine Sales, Revenue, Price and Gross Margin (2018-2023)
 - 13.6.4 BMW Main Business Overview
- 13.6.5 BMW Latest Developments
- 13.7 QJ Motor
 - 13.7.1 QJ Motor Company Information
 - 13.7.2 QJ Motor Two-Wheel Motorcycle Engine Product Portfolios and Specifications
- 13.7.3 QJ Motor Two-Wheel Motorcycle Engine Sales, Revenue, Price and Gross Margin (2018-2023)
 - 13.7.4 QJ Motor Main Business Overview
 - 13.7.5 QJ Motor Latest Developments
- 13.8 KTM
 - 13.8.1 KTM Company Information
 - 13.8.2 KTM Two-Wheel Motorcycle Engine Product Portfolios and Specifications
- 13.8.3 KTM Two-Wheel Motorcycle Engine Sales, Revenue, Price and Gross Margin (2018-2023)
 - 13.8.4 KTM Main Business Overview
 - 13.8.5 KTM Latest Developments
- 13.9 LONCIN MOTOR
 - 13.9.1 LONCIN MOTOR Company Information
- 13.9.2 LONCIN MOTOR Two-Wheel Motorcycle Engine Product Portfolios and Specifications



- 13.9.3 LONCIN MOTOR Two-Wheel Motorcycle Engine Sales, Revenue, Price and Gross Margin (2018-2023)
 - 13.9.4 LONCIN MOTOR Main Business Overview
 - 13.9.5 LONCIN MOTOR Latest Developments
- 13.10 Chongqing Wanhoo
 - 13.10.1 Chongqing Wanhoo Company Information
- 13.10.2 Chongqing Wanhoo Two-Wheel Motorcycle Engine Product Portfolios and Specifications
- 13.10.3 Chongqing Wanhoo Two-Wheel Motorcycle Engine Sales, Revenue, Price and Gross Margin (2018-2023)
 - 13.10.4 Chongqing Wanhoo Main Business Overview
 - 13.10.5 Chongqing Wanhoo Latest Developments
- 13.11 Zong Shen motorcycle
 - 13.11.1 Zong Shen motorcycle Company Information
- 13.11.2 Zong Shen motorcycle Two-Wheel Motorcycle Engine Product Portfolios and Specifications
- 13.11.3 Zong Shen motorcycle Two-Wheel Motorcycle Engine Sales, Revenue, Price and Gross Margin (2018-2023)
 - 13.11.4 Zong Shen motorcycle Main Business Overview
 - 13.11.5 Zong Shen motorcycle Latest Developments
- 13.12 Lifan
 - 13.12.1 Lifan Company Information
 - 13.12.2 Lifan Two-Wheel Motorcycle Engine Product Portfolios and Specifications
- 13.12.3 Lifan Two-Wheel Motorcycle Engine Sales, Revenue, Price and Gross Margin (2018-2023)
 - 13.12.4 Lifan Main Business Overview
 - 13.12.5 Lifan Latest Developments

14 RESEARCH FINDINGS AND CONCLUSION



List Of Tables

LIST OF TABLES

- Table 1. Two-Wheel Motorcycle Engine Annual Sales CAGR by Geographic Region (2018, 2022 & 2029) & (\$ millions)
- Table 2. Two-Wheel Motorcycle Engine Annual Sales CAGR by Country/Region (2018, 2022 & 2029) & (\$ millions)
- Table 3. Major Players of Petrol Engine
- Table 4. Major Players of Electric Engine
- Table 5. Global Two-Wheel Motorcycle Engine Sales by Type (2018-2023) & (K Units)
- Table 6. Global Two-Wheel Motorcycle Engine Sales Market Share by Type (2018-2023)
- Table 7. Global Two-Wheel Motorcycle Engine Revenue by Type (2018-2023) & (\$ million)
- Table 8. Global Two-Wheel Motorcycle Engine Revenue Market Share by Type (2018-2023)
- Table 9. Global Two-Wheel Motorcycle Engine Sale Price by Type (2018-2023) & (US\$/Unit)
- Table 10. Global Two-Wheel Motorcycle Engine Sales by Application (2018-2023) & (K Units)
- Table 11. Global Two-Wheel Motorcycle Engine Sales Market Share by Application (2018-2023)
- Table 12. Global Two-Wheel Motorcycle Engine Revenue by Application (2018-2023)
- Table 13. Global Two-Wheel Motorcycle Engine Revenue Market Share by Application (2018-2023)
- Table 14. Global Two-Wheel Motorcycle Engine Sale Price by Application (2018-2023) & (US\$/Unit)
- Table 15. Global Two-Wheel Motorcycle Engine Sales by Company (2018-2023) & (K Units)
- Table 16. Global Two-Wheel Motorcycle Engine Sales Market Share by Company (2018-2023)
- Table 17. Global Two-Wheel Motorcycle Engine Revenue by Company (2018-2023) (\$ Millions)
- Table 18. Global Two-Wheel Motorcycle Engine Revenue Market Share by Company (2018-2023)
- Table 19. Global Two-Wheel Motorcycle Engine Sale Price by Company (2018-2023) & (US\$/Unit)
- Table 20. Key Manufacturers Two-Wheel Motorcycle Engine Producing Area



Distribution and Sales Area

Table 21. Players Two-Wheel Motorcycle Engine Products Offered

Table 22. Two-Wheel Motorcycle Engine Concentration Ratio (CR3, CR5 and CR10) & (2018-2023)

Table 23. New Products and Potential Entrants

Table 24. Mergers & Acquisitions, Expansion

Table 25. Global Two-Wheel Motorcycle Engine Sales by Geographic Region (2018-2023) & (K Units)

Table 26. Global Two-Wheel Motorcycle Engine Sales Market Share Geographic Region (2018-2023)

Table 27. Global Two-Wheel Motorcycle Engine Revenue by Geographic Region (2018-2023) & (\$ millions)

Table 28. Global Two-Wheel Motorcycle Engine Revenue Market Share by Geographic Region (2018-2023)

Table 29. Global Two-Wheel Motorcycle Engine Sales by Country/Region (2018-2023) & (K Units)

Table 30. Global Two-Wheel Motorcycle Engine Sales Market Share by Country/Region (2018-2023)

Table 31. Global Two-Wheel Motorcycle Engine Revenue by Country/Region (2018-2023) & (\$ millions)

Table 32. Global Two-Wheel Motorcycle Engine Revenue Market Share by Country/Region (2018-2023)

Table 33. Americas Two-Wheel Motorcycle Engine Sales by Country (2018-2023) & (K Units)

Table 34. Americas Two-Wheel Motorcycle Engine Sales Market Share by Country (2018-2023)

Table 35. Americas Two-Wheel Motorcycle Engine Revenue by Country (2018-2023) & (\$ Millions)

Table 36. Americas Two-Wheel Motorcycle Engine Revenue Market Share by Country (2018-2023)

Table 37. Americas Two-Wheel Motorcycle Engine Sales by Type (2018-2023) & (K Units)

Table 38. Americas Two-Wheel Motorcycle Engine Sales by Application (2018-2023) & (K Units)

Table 39. APAC Two-Wheel Motorcycle Engine Sales by Region (2018-2023) & (K Units)

Table 40. APAC Two-Wheel Motorcycle Engine Sales Market Share by Region (2018-2023)

Table 41. APAC Two-Wheel Motorcycle Engine Revenue by Region (2018-2023) & (\$



Millions)

- Table 42. APAC Two-Wheel Motorcycle Engine Revenue Market Share by Region (2018-2023)
- Table 43. APAC Two-Wheel Motorcycle Engine Sales by Type (2018-2023) & (K Units)
- Table 44. APAC Two-Wheel Motorcycle Engine Sales by Application (2018-2023) & (K Units)
- Table 45. Europe Two-Wheel Motorcycle Engine Sales by Country (2018-2023) & (K Units)
- Table 46. Europe Two-Wheel Motorcycle Engine Sales Market Share by Country (2018-2023)
- Table 47. Europe Two-Wheel Motorcycle Engine Revenue by Country (2018-2023) & (\$ Millions)
- Table 48. Europe Two-Wheel Motorcycle Engine Revenue Market Share by Country (2018-2023)
- Table 49. Europe Two-Wheel Motorcycle Engine Sales by Type (2018-2023) & (K Units)
- Table 50. Europe Two-Wheel Motorcycle Engine Sales by Application (2018-2023) & (K Units)
- Table 51. Middle East & Africa Two-Wheel Motorcycle Engine Sales by Country (2018-2023) & (K Units)
- Table 52. Middle East & Africa Two-Wheel Motorcycle Engine Sales Market Share by Country (2018-2023)
- Table 53. Middle East & Africa Two-Wheel Motorcycle Engine Revenue by Country (2018-2023) & (\$ Millions)
- Table 54. Middle East & Africa Two-Wheel Motorcycle Engine Revenue Market Share by Country (2018-2023)
- Table 55. Middle East & Africa Two-Wheel Motorcycle Engine Sales by Type (2018-2023) & (K Units)
- Table 56. Middle East & Africa Two-Wheel Motorcycle Engine Sales by Application (2018-2023) & (K Units)
- Table 57. Key Market Drivers & Growth Opportunities of Two-Wheel Motorcycle Engine
- Table 58. Key Market Challenges & Risks of Two-Wheel Motorcycle Engine
- Table 59. Key Industry Trends of Two-Wheel Motorcycle Engine
- Table 60. Two-Wheel Motorcycle Engine Raw Material
- Table 61. Key Suppliers of Raw Materials
- Table 62. Two-Wheel Motorcycle Engine Distributors List
- Table 63. Two-Wheel Motorcycle Engine Customer List
- Table 64. Global Two-Wheel Motorcycle Engine Sales Forecast by Region (2024-2029) & (K Units)
- Table 65. Global Two-Wheel Motorcycle Engine Revenue Forecast by Region



(2024-2029) & (\$ millions)

Table 66. Americas Two-Wheel Motorcycle Engine Sales Forecast by Country (2024-2029) & (K Units)

Table 67. Americas Two-Wheel Motorcycle Engine Revenue Forecast by Country (2024-2029) & (\$ millions)

Table 68. APAC Two-Wheel Motorcycle Engine Sales Forecast by Region (2024-2029) & (K Units)

Table 69. APAC Two-Wheel Motorcycle Engine Revenue Forecast by Region (2024-2029) & (\$ millions)

Table 70. Europe Two-Wheel Motorcycle Engine Sales Forecast by Country (2024-2029) & (K Units)

Table 71. Europe Two-Wheel Motorcycle Engine Revenue Forecast by Country (2024-2029) & (\$ millions)

Table 72. Middle East & Africa Two-Wheel Motorcycle Engine Sales Forecast by Country (2024-2029) & (K Units)

Table 73. Middle East & Africa Two-Wheel Motorcycle Engine Revenue Forecast by Country (2024-2029) & (\$ millions)

Table 74. Global Two-Wheel Motorcycle Engine Sales Forecast by Type (2024-2029) & (K Units)

Table 75. Global Two-Wheel Motorcycle Engine Revenue Forecast by Type (2024-2029) & (\$ Millions)

Table 76. Global Two-Wheel Motorcycle Engine Sales Forecast by Application (2024-2029) & (K Units)

Table 77. Global Two-Wheel Motorcycle Engine Revenue Forecast by Application (2024-2029) & (\$ Millions)

Table 78. Yamaha Motor Basic Information, Two-Wheel Motorcycle Engine Manufacturing Base, Sales Area and Its Competitors

Table 79. Yamaha Motor Two-Wheel Motorcycle Engine Product Portfolios and Specifications

Table 80. Yamaha Motor Two-Wheel Motorcycle Engine Sales (K Units), Revenue (\$ Million), Price (US\$/Unit) and Gross Margin (2018-2023)

Table 81. Yamaha Motor Main Business

Table 82. Yamaha Motor Latest Developments

Table 83. HONDA Basic Information, Two-Wheel Motorcycle Engine Manufacturing Base, Sales Area and Its Competitors

Table 84. HONDA Two-Wheel Motorcycle Engine Product Portfolios and Specifications

Table 85. HONDA Two-Wheel Motorcycle Engine Sales (K Units), Revenue (\$ Million),

Price (US\$/Unit) and Gross Margin (2018-2023)

Table 86. HONDA Main Business



Table 87. HONDA Latest Developments

Table 88. SUZUKI Basic Information, Two-Wheel Motorcycle Engine Manufacturing

Base, Sales Area and Its Competitors

Table 89. SUZUKI Two-Wheel Motorcycle Engine Product Portfolios and Specifications

Table 90. SUZUKI Two-Wheel Motorcycle Engine Sales (K Units), Revenue (\$ Million),

Price (US\$/Unit) and Gross Margin (2018-2023)

Table 91. SUZUKI Main Business

Table 92. SUZUKI Latest Developments

Table 93. KAWASAKI Basic Information, Two-Wheel Motorcycle Engine Manufacturing

Base, Sales Area and Its Competitors

Table 94. KAWASAKI Two-Wheel Motorcycle Engine Product Portfolios and

Specifications

Table 95. KAWASAKI Two-Wheel Motorcycle Engine Sales (K Units), Revenue (\$

Million), Price (US\$/Unit) and Gross Margin (2018-2023)

Table 96. KAWASAKI Main Business

Table 97. KAWASAKI Latest Developments

Table 98. Ducati Basic Information, Two-Wheel Motorcycle Engine Manufacturing Base,

Sales Area and Its Competitors

Table 99. Ducati Two-Wheel Motorcycle Engine Product Portfolios and Specifications

Table 100. Ducati Two-Wheel Motorcycle Engine Sales (K Units), Revenue (\$ Million),

Price (US\$/Unit) and Gross Margin (2018-2023)

Table 101. Ducati Main Business

Table 102. Ducati Latest Developments

Table 103. BMW Basic Information, Two-Wheel Motorcycle Engine Manufacturing

Base, Sales Area and Its Competitors

Table 104. BMW Two-Wheel Motorcycle Engine Product Portfolios and Specifications

Table 105. BMW Two-Wheel Motorcycle Engine Sales (K Units), Revenue (\$ Million),

Price (US\$/Unit) and Gross Margin (2018-2023)

Table 106. BMW Main Business

Table 107. BMW Latest Developments

Table 108. QJ Motor Basic Information, Two-Wheel Motorcycle Engine Manufacturing

Base, Sales Area and Its Competitors

Table 109. QJ Motor Two-Wheel Motorcycle Engine Product Portfolios and

Specifications

Table 110. QJ Motor Two-Wheel Motorcycle Engine Sales (K Units), Revenue (\$

Million), Price (US\$/Unit) and Gross Margin (2018-2023)

Table 111. QJ Motor Main Business

Table 112. QJ Motor Latest Developments

Table 113. KTM Basic Information, Two-Wheel Motorcycle Engine Manufacturing Base,



Sales Area and Its Competitors

Table 114. KTM Two-Wheel Motorcycle Engine Product Portfolios and Specifications

Table 115. KTM Two-Wheel Motorcycle Engine Sales (K Units), Revenue (\$ Million),

Price (US\$/Unit) and Gross Margin (2018-2023)

Table 116. KTM Main Business

Table 117. KTM Latest Developments

Table 118. LONCIN MOTOR Basic Information, Two-Wheel Motorcycle Engine

Manufacturing Base, Sales Area and Its Competitors

Table 119. LONCIN MOTOR Two-Wheel Motorcycle Engine Product Portfolios and Specifications

Table 120. LONCIN MOTOR Two-Wheel Motorcycle Engine Sales (K Units), Revenue

(\$ Million), Price (US\$/Unit) and Gross Margin (2018-2023)

Table 121. LONCIN MOTOR Main Business

Table 122. LONCIN MOTOR Latest Developments

Table 123. Chongqing Wanhoo Basic Information, Two-Wheel Motorcycle Engine

Manufacturing Base, Sales Area and Its Competitors

Table 124. Chongqing Wanhoo Two-Wheel Motorcycle Engine Product Portfolios and Specifications

Table 125. Chongqing Wanhoo Two-Wheel Motorcycle Engine Sales (K Units),

Revenue (\$ Million), Price (US\$/Unit) and Gross Margin (2018-2023)

Table 126. Chongging Wanhoo Main Business

Table 127. Chongqing Wanhoo Latest Developments

Table 128. Zong Shen motorcycle Basic Information, Two-Wheel Motorcycle Engine

Manufacturing Base, Sales Area and Its Competitors

Table 129. Zong Shen motorcycle Two-Wheel Motorcycle Engine Product Portfolios and Specifications

Table 130. Zong Shen motorcycle Two-Wheel Motorcycle Engine Sales (K Units),

Revenue (\$ Million), Price (US\$/Unit) and Gross Margin (2018-2023)

Table 131. Zong Shen motorcycle Main Business

Table 132. Zong Shen motorcycle Latest Developments

Table 133. Lifan Basic Information, Two-Wheel Motorcycle Engine Manufacturing Base,

Sales Area and Its Competitors

Table 134. Lifan Two-Wheel Motorcycle Engine Product Portfolios and Specifications

Table 135. Lifan Two-Wheel Motorcycle Engine Sales (K Units), Revenue (\$ Million),

Price (US\$/Unit) and Gross Margin (2018-2023)

Table 136. Lifan Main Business

Table 137. Lifan Latest Developments



List Of Figures

LIST OF FIGURES

- Figure 1. Picture of Two-Wheel Motorcycle Engine
- Figure 2. Two-Wheel Motorcycle Engine Report Years Considered
- Figure 3. Research Objectives
- Figure 4. Research Methodology
- Figure 5. Research Process and Data Source
- Figure 6. Global Two-Wheel Motorcycle Engine Sales Growth Rate 2018-2029 (K Units)
- Figure 7. Global Two-Wheel Motorcycle Engine Revenue Growth Rate 2018-2029 (\$ Millions)
- Figure 8. Two-Wheel Motorcycle Engine Sales by Region (2018, 2022 & 2029) & (\$ Millions)
- Figure 9. Product Picture of Petrol Engine
- Figure 10. Product Picture of Electric Engine
- Figure 11. Global Two-Wheel Motorcycle Engine Sales Market Share by Type in 2022
- Figure 12. Global Two-Wheel Motorcycle Engine Revenue Market Share by Type (2018-2023)
- Figure 13. Two-Wheel Motorcycle Engine Consumed in Motorcycle Manufacturing
- Figure 14. Global Two-Wheel Motorcycle Engine Market: Motorcycle Manufacturing (2018-2023) & (K Units)
- Figure 15. Two-Wheel Motorcycle Engine Consumed in Motorcycle Maintenance
- Figure 16. Global Two-Wheel Motorcycle Engine Market: Motorcycle Maintenance (2018-2023) & (K Units)
- Figure 17. Global Two-Wheel Motorcycle Engine Sales Market Share by Application (2022)
- Figure 18. Global Two-Wheel Motorcycle Engine Revenue Market Share by Application in 2022
- Figure 19. Two-Wheel Motorcycle Engine Sales Market by Company in 2022 (K Units)
- Figure 20. Global Two-Wheel Motorcycle Engine Sales Market Share by Company in 2022
- Figure 21. Two-Wheel Motorcycle Engine Revenue Market by Company in 2022 (\$ Million)
- Figure 22. Global Two-Wheel Motorcycle Engine Revenue Market Share by Company in 2022
- Figure 23. Global Two-Wheel Motorcycle Engine Sales Market Share by Geographic Region (2018-2023)
- Figure 24. Global Two-Wheel Motorcycle Engine Revenue Market Share by Geographic



- Region in 2022
- Figure 25. Americas Two-Wheel Motorcycle Engine Sales 2018-2023 (K Units)
- Figure 26. Americas Two-Wheel Motorcycle Engine Revenue 2018-2023 (\$ Millions)
- Figure 27. APAC Two-Wheel Motorcycle Engine Sales 2018-2023 (K Units)
- Figure 28. APAC Two-Wheel Motorcycle Engine Revenue 2018-2023 (\$ Millions)
- Figure 29. Europe Two-Wheel Motorcycle Engine Sales 2018-2023 (K Units)
- Figure 30. Europe Two-Wheel Motorcycle Engine Revenue 2018-2023 (\$ Millions)
- Figure 31. Middle East & Africa Two-Wheel Motorcycle Engine Sales 2018-2023 (K Units)
- Figure 32. Middle East & Africa Two-Wheel Motorcycle Engine Revenue 2018-2023 (\$ Millions)
- Figure 33. Americas Two-Wheel Motorcycle Engine Sales Market Share by Country in 2022
- Figure 34. Americas Two-Wheel Motorcycle Engine Revenue Market Share by Country in 2022
- Figure 35. Americas Two-Wheel Motorcycle Engine Sales Market Share by Type (2018-2023)
- Figure 36. Americas Two-Wheel Motorcycle Engine Sales Market Share by Application (2018-2023)
- Figure 37. United States Two-Wheel Motorcycle Engine Revenue Growth 2018-2023 (\$ Millions)
- Figure 38. Canada Two-Wheel Motorcycle Engine Revenue Growth 2018-2023 (\$ Millions)
- Figure 39. Mexico Two-Wheel Motorcycle Engine Revenue Growth 2018-2023 (\$ Millions)
- Figure 40. Brazil Two-Wheel Motorcycle Engine Revenue Growth 2018-2023 (\$ Millions)
- Figure 41. APAC Two-Wheel Motorcycle Engine Sales Market Share by Region in 2022
- Figure 42. APAC Two-Wheel Motorcycle Engine Revenue Market Share by Regions in 2022
- Figure 43. APAC Two-Wheel Motorcycle Engine Sales Market Share by Type (2018-2023)
- Figure 44. APAC Two-Wheel Motorcycle Engine Sales Market Share by Application (2018-2023)
- Figure 45. China Two-Wheel Motorcycle Engine Revenue Growth 2018-2023 (\$ Millions)
- Figure 46. Japan Two-Wheel Motorcycle Engine Revenue Growth 2018-2023 (\$ Millions)
- Figure 47. South Korea Two-Wheel Motorcycle Engine Revenue Growth 2018-2023 (\$



Millions)

- Figure 48. Southeast Asia Two-Wheel Motorcycle Engine Revenue Growth 2018-2023 (\$ Millions)
- Figure 49. India Two-Wheel Motorcycle Engine Revenue Growth 2018-2023 (\$ Millions)
- Figure 50. Australia Two-Wheel Motorcycle Engine Revenue Growth 2018-2023 (\$ Millions)
- Figure 51. China Taiwan Two-Wheel Motorcycle Engine Revenue Growth 2018-2023 (\$ Millions)
- Figure 52. Europe Two-Wheel Motorcycle Engine Sales Market Share by Country in 2022
- Figure 53. Europe Two-Wheel Motorcycle Engine Revenue Market Share by Country in 2022
- Figure 54. Europe Two-Wheel Motorcycle Engine Sales Market Share by Type (2018-2023)
- Figure 55. Europe Two-Wheel Motorcycle Engine Sales Market Share by Application (2018-2023)
- Figure 56. Germany Two-Wheel Motorcycle Engine Revenue Growth 2018-2023 (\$ Millions)
- Figure 57. France Two-Wheel Motorcycle Engine Revenue Growth 2018-2023 (\$ Millions)
- Figure 58. UK Two-Wheel Motorcycle Engine Revenue Growth 2018-2023 (\$ Millions)
- Figure 59. Italy Two-Wheel Motorcycle Engine Revenue Growth 2018-2023 (\$ Millions)
- Figure 60. Russia Two-Wheel Motorcycle Engine Revenue Growth 2018-2023 (\$ Millions)
- Figure 61. Middle East & Africa Two-Wheel Motorcycle Engine Sales Market Share by Country in 2022
- Figure 62. Middle East & Africa Two-Wheel Motorcycle Engine Revenue Market Share by Country in 2022
- Figure 63. Middle East & Africa Two-Wheel Motorcycle Engine Sales Market Share by Type (2018-2023)
- Figure 64. Middle East & Africa Two-Wheel Motorcycle Engine Sales Market Share by Application (2018-2023)
- Figure 65. Egypt Two-Wheel Motorcycle Engine Revenue Growth 2018-2023 (\$ Millions)
- Figure 66. South Africa Two-Wheel Motorcycle Engine Revenue Growth 2018-2023 (\$ Millions)
- Figure 67. Israel Two-Wheel Motorcycle Engine Revenue Growth 2018-2023 (\$ Millions)
- Figure 68. Turkey Two-Wheel Motorcycle Engine Revenue Growth 2018-2023 (\$



Millions)

Figure 69. GCC Country Two-Wheel Motorcycle Engine Revenue Growth 2018-2023 (\$ Millions)

Figure 70. Manufacturing Cost Structure Analysis of Two-Wheel Motorcycle Engine in 2022

Figure 71. Manufacturing Process Analysis of Two-Wheel Motorcycle Engine

Figure 72. Industry Chain Structure of Two-Wheel Motorcycle Engine

Figure 73. Channels of Distribution

Figure 74. Global Two-Wheel Motorcycle Engine Sales Market Forecast by Region (2024-2029)

Figure 75. Global Two-Wheel Motorcycle Engine Revenue Market Share Forecast by Region (2024-2029)

Figure 76. Global Two-Wheel Motorcycle Engine Sales Market Share Forecast by Type (2024-2029)

Figure 77. Global Two-Wheel Motorcycle Engine Revenue Market Share Forecast by Type (2024-2029)

Figure 78. Global Two-Wheel Motorcycle Engine Sales Market Share Forecast by Application (2024-2029)

Figure 79. Global Two-Wheel Motorcycle Engine Revenue Market Share Forecast by Application (2024-2029)



I would like to order

Product name: Global Two-Wheel Motorcycle Engine Market Growth 2023-2029

Product link: https://marketpublishers.com/r/G12346E85EE0EN.html

Price: US\$ 3,660.00 (Single User License / Electronic Delivery)

If you want to order Corporate License or Hard Copy, please, contact our Customer

Service:

info@marketpublishers.com

Payment

First name:

To pay by Credit Card (Visa, MasterCard, American Express, PayPal), please, click button on product page https://marketpublishers.com/r/G12346E85EE0EN.html

To pay by Wire Transfer, please, fill in your contact details in the form below:

Last name:	
Email:	
Company:	
Address:	
City:	
Zip code:	
Country:	
Tel:	
Fax:	
Your message:	
	**All fields are required
	Custumer signature

Please, note that by ordering from marketpublishers.com you are agreeing to our Terms & Conditions at https://marketpublishers.com/docs/terms.html

To place an order via fax simply print this form, fill in the information below and fax the completed form to +44 20 7900 3970