

Global Turbine Engined Helicopter Market Growth 2024-2030

https://marketpublishers.com/r/GE5BF4648434EN.html

Date: June 2024

Pages: 117

Price: US\$ 3,660.00 (Single User License)

ID: GE5BF4648434EN

Abstracts

The report requires updating with new data and is sent in 48 hours after order is placed.

According to our LPI (LP Information) latest study, the global Turbine Engined Helicopter market size was valued at US\$ million in 2023. With growing demand in downstream market, the Turbine Engined Helicopter is forecast to a readjusted size of US\$ million by 2030 with a CAGR of % during review period.

The research report highlights the growth potential of the global Turbine Engined Helicopter market. Turbine Engined Helicopter are expected to show stable growth in the future market. However, product differentiation, reducing costs, and supply chain optimization remain crucial for the widespread adoption of Turbine Engined Helicopter. Market players need to invest in research and development, forge strategic partnerships, and align their offerings with evolving consumer preferences to capitalize on the immense opportunities presented by the Turbine Engined Helicopter market.

Key Features:

The report on Turbine Engined Helicopter market reflects various aspects and provide valuable insights into the industry.

Market Size and Growth: The research report provide an overview of the current size and growth of the Turbine Engined Helicopter market. It may include historical data, market segmentation by Type (e.g., Light Helicopters, Medium Helicopters), and regional breakdowns.

Market Drivers and Challenges: The report can identify and analyse the factors driving



the growth of the Turbine Engined Helicopter market, such as government regulations, environmental concerns, technological advancements, and changing consumer preferences. It can also highlight the challenges faced by the industry, including infrastructure limitations, range anxiety, and high upfront costs.

Competitive Landscape: The research report provides analysis of the competitive landscape within the Turbine Engined Helicopter market. It includes profiles of key players, their market share, strategies, and product offerings. The report can also highlight emerging players and their potential impact on the market.

Technological Developments: The research report can delve into the latest technological developments in the Turbine Engined Helicopter industry. This include advancements in Turbine Engined Helicopter technology, Turbine Engined Helicopter new entrants, Turbine Engined Helicopter new investment, and other innovations that are shaping the future of Turbine Engined Helicopter.

Downstream Procumbent Preference: The report can shed light on customer procumbent behaviour and adoption trends in the Turbine Engined Helicopter market. It includes factors influencing customer 'purchasing decisions, preferences for Turbine Engined Helicopter product.

Government Policies and Incentives: The research report analyse the impact of government policies and incentives on the Turbine Engined Helicopter market. This may include an assessment of regulatory frameworks, subsidies, tax incentives, and other measures aimed at promoting Turbine Engined Helicopter market. The report also evaluates the effectiveness of these policies in driving market growth.

Environmental Impact and Sustainability: The research report assess the environmental impact and sustainability aspects of the Turbine Engined Helicopter market.

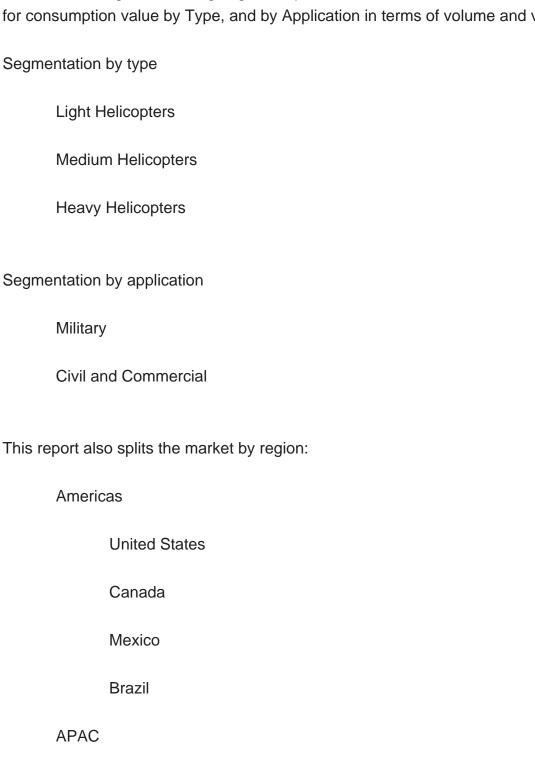
Market Forecasts and Future Outlook: Based on the analysis conducted, the research report provide market forecasts and outlook for the Turbine Engined Helicopter industry. This includes projections of market size, growth rates, regional trends, and predictions on technological advancements and policy developments.

Recommendations and Opportunities: The report conclude with recommendations for industry stakeholders, policymakers, and investors. It highlights potential opportunities for market players to capitalize on emerging trends, overcome challenges, and contribute to the growth and development of the Turbine Engined Helicopter market.



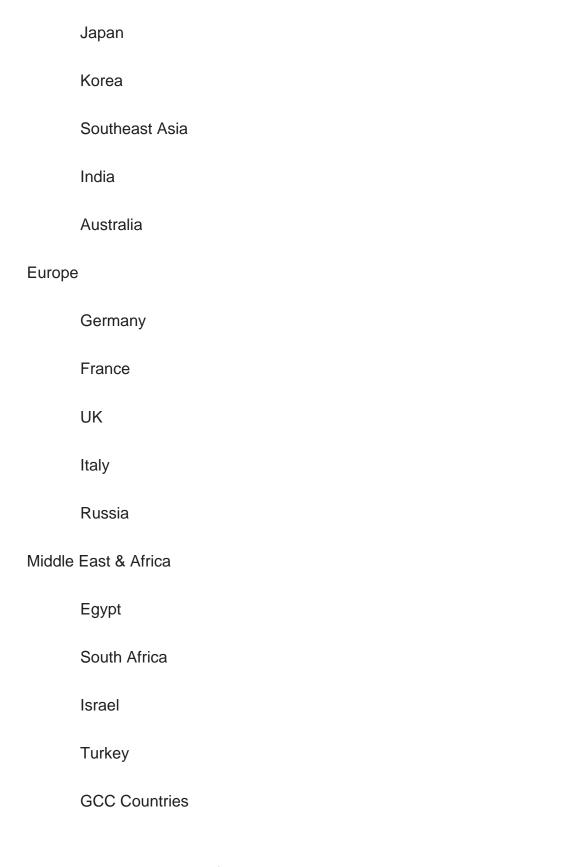
Market Segmentation:

Turbine Engined Helicopter market is split by Type and by Application. For the period 2019-2030, the growth among segments provides accurate calculations and forecasts for consumption value by Type, and by Application in terms of volume and value.



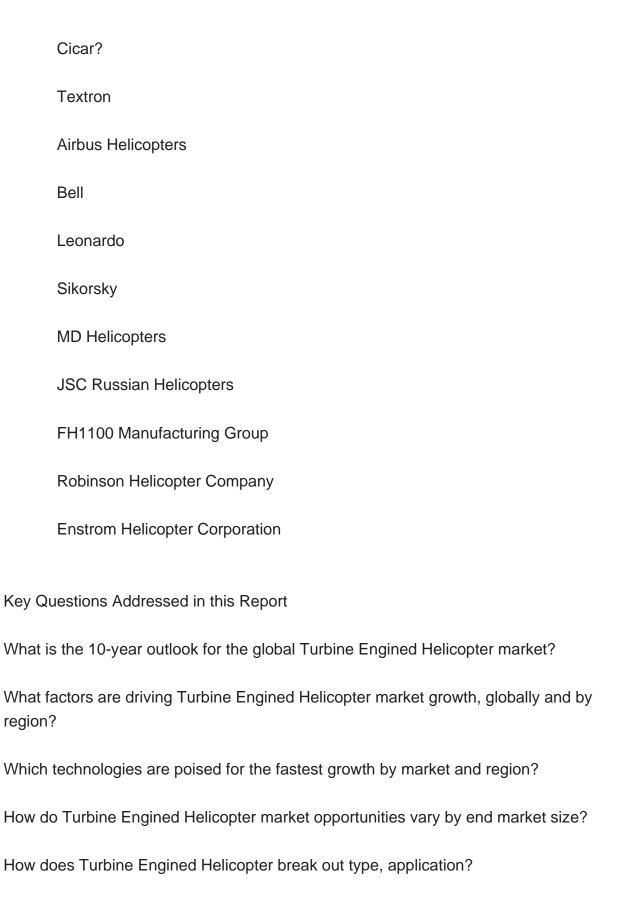
China





The below companies that are profiled have been selected based on inputs gathered from primary experts and analyzing the company's coverage, product portfolio, its market penetration.







Contents

1 SCOPE OF THE REPORT

- 1.1 Market Introduction
- 1.2 Years Considered
- 1.3 Research Objectives
- 1.4 Market Research Methodology
- 1.5 Research Process and Data Source
- 1.6 Economic Indicators
- 1.7 Currency Considered
- 1.8 Market Estimation Caveats

2 EXECUTIVE SUMMARY

- 2.1 World Market Overview
 - 2.1.1 Global Turbine Engined Helicopter Annual Sales 2019-2030
- 2.1.2 World Current & Future Analysis for Turbine Engined Helicopter by Geographic Region, 2019, 2023 & 2030
- 2.1.3 World Current & Future Analysis for Turbine Engined Helicopter by Country/Region, 2019, 2023 & 2030
- 2.2 Turbine Engined Helicopter Segment by Type
 - 2.2.1 Light Helicopters
 - 2.2.2 Medium Helicopters
 - 2.2.3 Heavy Helicopters
- 2.3 Turbine Engined Helicopter Sales by Type
 - 2.3.1 Global Turbine Engined Helicopter Sales Market Share by Type (2019-2024)
- 2.3.2 Global Turbine Engined Helicopter Revenue and Market Share by Type (2019-2024)
- 2.3.3 Global Turbine Engined Helicopter Sale Price by Type (2019-2024)
- 2.4 Turbine Engined Helicopter Segment by Application
 - 2.4.1 Military
 - 2.4.2 Civil and Commercial
- 2.5 Turbine Engined Helicopter Sales by Application
- 2.5.1 Global Turbine Engined Helicopter Sale Market Share by Application (2019-2024)
- 2.5.2 Global Turbine Engined Helicopter Revenue and Market Share by Application (2019-2024)
- 2.5.3 Global Turbine Engined Helicopter Sale Price by Application (2019-2024)



3 GLOBAL TURBINE ENGINED HELICOPTER BY COMPANY

- 3.1 Global Turbine Engined Helicopter Breakdown Data by Company
 - 3.1.1 Global Turbine Engined Helicopter Annual Sales by Company (2019-2024)
- 3.1.2 Global Turbine Engined Helicopter Sales Market Share by Company (2019-2024)
- 3.2 Global Turbine Engined Helicopter Annual Revenue by Company (2019-2024)
 - 3.2.1 Global Turbine Engined Helicopter Revenue by Company (2019-2024)
- 3.2.2 Global Turbine Engined Helicopter Revenue Market Share by Company (2019-2024)
- 3.3 Global Turbine Engined Helicopter Sale Price by Company
- 3.4 Key Manufacturers Turbine Engined Helicopter Producing Area Distribution, Sales Area, Product Type
 - 3.4.1 Key Manufacturers Turbine Engined Helicopter Product Location Distribution
 - 3.4.2 Players Turbine Engined Helicopter Products Offered
- 3.5 Market Concentration Rate Analysis
 - 3.5.1 Competition Landscape Analysis
 - 3.5.2 Concentration Ratio (CR3, CR5 and CR10) & (2019-2024)
- 3.6 New Products and Potential Entrants
- 3.7 Mergers & Acquisitions, Expansion

4 WORLD HISTORIC REVIEW FOR TURBINE ENGINED HELICOPTER BY GEOGRAPHIC REGION

- 4.1 World Historic Turbine Engined Helicopter Market Size by Geographic Region (2019-2024)
- 4.1.1 Global Turbine Engined Helicopter Annual Sales by Geographic Region (2019-2024)
- 4.1.2 Global Turbine Engined Helicopter Annual Revenue by Geographic Region (2019-2024)
- 4.2 World Historic Turbine Engined Helicopter Market Size by Country/Region (2019-2024)
- 4.2.1 Global Turbine Engined Helicopter Annual Sales by Country/Region (2019-2024)
- 4.2.2 Global Turbine Engined Helicopter Annual Revenue by Country/Region (2019-2024)
- 4.3 Americas Turbine Engined Helicopter Sales Growth
- 4.4 APAC Turbine Engined Helicopter Sales Growth
- 4.5 Europe Turbine Engined Helicopter Sales Growth



4.6 Middle East & Africa Turbine Engined Helicopter Sales Growth

5 AMERICAS

- 5.1 Americas Turbine Engined Helicopter Sales by Country
 - 5.1.1 Americas Turbine Engined Helicopter Sales by Country (2019-2024)
 - 5.1.2 Americas Turbine Engined Helicopter Revenue by Country (2019-2024)
- 5.2 Americas Turbine Engined Helicopter Sales by Type
- 5.3 Americas Turbine Engined Helicopter Sales by Application
- 5.4 United States
- 5.5 Canada
- 5.6 Mexico
- 5.7 Brazil

6 APAC

- 6.1 APAC Turbine Engined Helicopter Sales by Region
 - 6.1.1 APAC Turbine Engined Helicopter Sales by Region (2019-2024)
 - 6.1.2 APAC Turbine Engined Helicopter Revenue by Region (2019-2024)
- 6.2 APAC Turbine Engined Helicopter Sales by Type
- 6.3 APAC Turbine Engined Helicopter Sales by Application
- 6.4 China
- 6.5 Japan
- 6.6 South Korea
- 6.7 Southeast Asia
- 6.8 India
- 6.9 Australia
- 6.10 China Taiwan

7 EUROPE

- 7.1 Europe Turbine Engined Helicopter by Country
 - 7.1.1 Europe Turbine Engined Helicopter Sales by Country (2019-2024)
 - 7.1.2 Europe Turbine Engined Helicopter Revenue by Country (2019-2024)
- 7.2 Europe Turbine Engined Helicopter Sales by Type
- 7.3 Europe Turbine Engined Helicopter Sales by Application
- 7.4 Germany
- 7.5 France
- 7.6 UK



- 7.7 Italy
- 7.8 Russia

8 MIDDLE EAST & AFRICA

- 8.1 Middle East & Africa Turbine Engined Helicopter by Country
 - 8.1.1 Middle East & Africa Turbine Engined Helicopter Sales by Country (2019-2024)
- 8.1.2 Middle East & Africa Turbine Engined Helicopter Revenue by Country (2019-2024)
- 8.2 Middle East & Africa Turbine Engined Helicopter Sales by Type
- 8.3 Middle East & Africa Turbine Engined Helicopter Sales by Application
- 8.4 Egypt
- 8.5 South Africa
- 8.6 Israel
- 8.7 Turkey
- 8.8 GCC Countries

9 MARKET DRIVERS, CHALLENGES AND TRENDS

- 9.1 Market Drivers & Growth Opportunities
- 9.2 Market Challenges & Risks
- 9.3 Industry Trends

10 MANUFACTURING COST STRUCTURE ANALYSIS

- 10.1 Raw Material and Suppliers
- 10.2 Manufacturing Cost Structure Analysis of Turbine Engined Helicopter
- 10.3 Manufacturing Process Analysis of Turbine Engined Helicopter
- 10.4 Industry Chain Structure of Turbine Engined Helicopter

11 MARKETING, DISTRIBUTORS AND CUSTOMER

- 11.1 Sales Channel
 - 11.1.1 Direct Channels
 - 11.1.2 Indirect Channels
- 11.2 Turbine Engined Helicopter Distributors
- 11.3 Turbine Engined Helicopter Customer

12 WORLD FORECAST REVIEW FOR TURBINE ENGINED HELICOPTER BY



GEOGRAPHIC REGION

- 12.1 Global Turbine Engined Helicopter Market Size Forecast by Region
 - 12.1.1 Global Turbine Engined Helicopter Forecast by Region (2025-2030)
- 12.1.2 Global Turbine Engined Helicopter Annual Revenue Forecast by Region (2025-2030)
- 12.2 Americas Forecast by Country
- 12.3 APAC Forecast by Region
- 12.4 Europe Forecast by Country
- 12.5 Middle East & Africa Forecast by Country
- 12.6 Global Turbine Engined Helicopter Forecast by Type
- 12.7 Global Turbine Engined Helicopter Forecast by Application

13 KEY PLAYERS ANALYSIS

- 13.1 Cicar?
 - 13.1.1 Cicar? Company Information
 - 13.1.2 Cicar? Turbine Engined Helicopter Product Portfolios and Specifications
- 13.1.3 Cicar? Turbine Engined Helicopter Sales, Revenue, Price and Gross Margin (2019-2024)
 - 13.1.4 Cicar? Main Business Overview
 - 13.1.5 Cicar? Latest Developments
- 13.2 Textron
 - 13.2.1 Textron Company Information
 - 13.2.2 Textron Turbine Engined Helicopter Product Portfolios and Specifications
- 13.2.3 Textron Turbine Engined Helicopter Sales, Revenue, Price and Gross Margin (2019-2024)
 - 13.2.4 Textron Main Business Overview
 - 13.2.5 Textron Latest Developments
- 13.3 Airbus Helicopters
 - 13.3.1 Airbus Helicopters Company Information
- 13.3.2 Airbus Helicopters Turbine Engined Helicopter Product Portfolios and Specifications
- 13.3.3 Airbus Helicopters Turbine Engined Helicopter Sales, Revenue, Price and Gross Margin (2019-2024)
 - 13.3.4 Airbus Helicopters Main Business Overview
 - 13.3.5 Airbus Helicopters Latest Developments
- 13.4 Bell
- 13.4.1 Bell Company Information



- 13.4.2 Bell Turbine Engined Helicopter Product Portfolios and Specifications
- 13.4.3 Bell Turbine Engined Helicopter Sales, Revenue, Price and Gross Margin (2019-2024)
 - 13.4.4 Bell Main Business Overview
 - 13.4.5 Bell Latest Developments
- 13.5 Leonardo
 - 13.5.1 Leonardo Company Information
 - 13.5.2 Leonardo Turbine Engined Helicopter Product Portfolios and Specifications
- 13.5.3 Leonardo Turbine Engined Helicopter Sales, Revenue, Price and Gross Margin (2019-2024)
 - 13.5.4 Leonardo Main Business Overview
 - 13.5.5 Leonardo Latest Developments
- 13.6 Sikorsky
 - 13.6.1 Sikorsky Company Information
 - 13.6.2 Sikorsky Turbine Engined Helicopter Product Portfolios and Specifications
- 13.6.3 Sikorsky Turbine Engined Helicopter Sales, Revenue, Price and Gross Margin (2019-2024)
 - 13.6.4 Sikorsky Main Business Overview
 - 13.6.5 Sikorsky Latest Developments
- 13.7 MD Helicopters
 - 13.7.1 MD Helicopters Company Information
- 13.7.2 MD Helicopters Turbine Engined Helicopter Product Portfolios and Specifications
- 13.7.3 MD Helicopters Turbine Engined Helicopter Sales, Revenue, Price and Gross Margin (2019-2024)
 - 13.7.4 MD Helicopters Main Business Overview
 - 13.7.5 MD Helicopters Latest Developments
- 13.8 JSC Russian Helicopters
 - 13.8.1 JSC Russian Helicopters Company Information
- 13.8.2 JSC Russian Helicopters Turbine Engined Helicopter Product Portfolios and Specifications
- 13.8.3 JSC Russian Helicopters Turbine Engined Helicopter Sales, Revenue, Price and Gross Margin (2019-2024)
 - 13.8.4 JSC Russian Helicopters Main Business Overview
 - 13.8.5 JSC Russian Helicopters Latest Developments
- 13.9 FH1100 Manufacturing Group
 - 13.9.1 FH1100 Manufacturing Group Company Information
- 13.9.2 FH1100 Manufacturing Group Turbine Engined Helicopter Product Portfolios and Specifications



- 13.9.3 FH1100 Manufacturing Group Turbine Engined Helicopter Sales, Revenue, Price and Gross Margin (2019-2024)
 - 13.9.4 FH1100 Manufacturing Group Main Business Overview
 - 13.9.5 FH1100 Manufacturing Group Latest Developments
- 13.10 Robinson Helicopter Company
- 13.10.1 Robinson Helicopter Company Company Information
- 13.10.2 Robinson Helicopter Company Turbine Engined Helicopter Product Portfolios and Specifications
- 13.10.3 Robinson Helicopter Company Turbine Engined Helicopter Sales, Revenue, Price and Gross Margin (2019-2024)
 - 13.10.4 Robinson Helicopter Company Main Business Overview
 - 13.10.5 Robinson Helicopter Company Latest Developments
- 13.11 Enstrom Helicopter Corporation
- 13.11.1 Enstrom Helicopter Corporation Company Information
- 13.11.2 Enstrom Helicopter Corporation Turbine Engined Helicopter Product Portfolios and Specifications
- 13.11.3 Enstrom Helicopter Corporation Turbine Engined Helicopter Sales, Revenue, Price and Gross Margin (2019-2024)
 - 13.11.4 Enstrom Helicopter Corporation Main Business Overview
 - 13.11.5 Enstrom Helicopter Corporation Latest Developments

14 RESEARCH FINDINGS AND CONCLUSION



List Of Tables

LIST OF TABLES

- Table 1. Turbine Engined Helicopter Annual Sales CAGR by Geographic Region (2019, 2023 & 2030) & (\$ millions)
- Table 2. Turbine Engined Helicopter Annual Sales CAGR by Country/Region (2019, 2023 & 2030) & (\$ millions)
- Table 3. Major Players of Light Helicopters
- Table 4. Major Players of Medium Helicopters
- Table 5. Major Players of Heavy Helicopters
- Table 6. Global Turbine Engined Helicopter Sales by Type (2019-2024) & (K Units)
- Table 7. Global Turbine Engined Helicopter Sales Market Share by Type (2019-2024)
- Table 8. Global Turbine Engined Helicopter Revenue by Type (2019-2024) & (\$ million)
- Table 9. Global Turbine Engined Helicopter Revenue Market Share by Type (2019-2024)
- Table 10. Global Turbine Engined Helicopter Sale Price by Type (2019-2024) & (US\$/Unit)
- Table 11. Global Turbine Engined Helicopter Sales by Application (2019-2024) & (K Units)
- Table 12. Global Turbine Engined Helicopter Sales Market Share by Application (2019-2024)
- Table 13. Global Turbine Engined Helicopter Revenue by Application (2019-2024)
- Table 14. Global Turbine Engined Helicopter Revenue Market Share by Application (2019-2024)
- Table 15. Global Turbine Engined Helicopter Sale Price by Application (2019-2024) & (US\$/Unit)
- Table 16. Global Turbine Engined Helicopter Sales by Company (2019-2024) & (K Units)
- Table 17. Global Turbine Engined Helicopter Sales Market Share by Company (2019-2024)
- Table 18. Global Turbine Engined Helicopter Revenue by Company (2019-2024) (\$ Millions)
- Table 19. Global Turbine Engined Helicopter Revenue Market Share by Company (2019-2024)
- Table 20. Global Turbine Engined Helicopter Sale Price by Company (2019-2024) & (US\$/Unit)
- Table 21. Key Manufacturers Turbine Engined Helicopter Producing Area Distribution and Sales Area



- Table 22. Players Turbine Engined Helicopter Products Offered
- Table 23. Turbine Engined Helicopter Concentration Ratio (CR3, CR5 and CR10) & (2019-2024)
- Table 24. New Products and Potential Entrants
- Table 25. Mergers & Acquisitions, Expansion
- Table 26. Global Turbine Engined Helicopter Sales by Geographic Region (2019-2024) & (K Units)
- Table 27. Global Turbine Engined Helicopter Sales Market Share Geographic Region (2019-2024)
- Table 28. Global Turbine Engined Helicopter Revenue by Geographic Region (2019-2024) & (\$ millions)
- Table 29. Global Turbine Engined Helicopter Revenue Market Share by Geographic Region (2019-2024)
- Table 30. Global Turbine Engined Helicopter Sales by Country/Region (2019-2024) & (K Units)
- Table 31. Global Turbine Engined Helicopter Sales Market Share by Country/Region (2019-2024)
- Table 32. Global Turbine Engined Helicopter Revenue by Country/Region (2019-2024) & (\$ millions)
- Table 33. Global Turbine Engined Helicopter Revenue Market Share by Country/Region (2019-2024)
- Table 34. Americas Turbine Engined Helicopter Sales by Country (2019-2024) & (K Units)
- Table 35. Americas Turbine Engined Helicopter Sales Market Share by Country (2019-2024)
- Table 36. Americas Turbine Engined Helicopter Revenue by Country (2019-2024) & (\$ Millions)
- Table 37. Americas Turbine Engined Helicopter Revenue Market Share by Country (2019-2024)
- Table 38. Americas Turbine Engined Helicopter Sales by Type (2019-2024) & (K Units)
- Table 39. Americas Turbine Engined Helicopter Sales by Application (2019-2024) & (K Units)
- Table 40. APAC Turbine Engined Helicopter Sales by Region (2019-2024) & (K Units)
- Table 41. APAC Turbine Engined Helicopter Sales Market Share by Region (2019-2024)
- Table 42. APAC Turbine Engined Helicopter Revenue by Region (2019-2024) & (\$ Millions)
- Table 43. APAC Turbine Engined Helicopter Revenue Market Share by Region (2019-2024)



- Table 44. APAC Turbine Engined Helicopter Sales by Type (2019-2024) & (K Units)
- Table 45. APAC Turbine Engined Helicopter Sales by Application (2019-2024) & (K Units)
- Table 46. Europe Turbine Engined Helicopter Sales by Country (2019-2024) & (K Units)
- Table 47. Europe Turbine Engined Helicopter Sales Market Share by Country (2019-2024)
- Table 48. Europe Turbine Engined Helicopter Revenue by Country (2019-2024) & (\$ Millions)
- Table 49. Europe Turbine Engined Helicopter Revenue Market Share by Country (2019-2024)
- Table 50. Europe Turbine Engined Helicopter Sales by Type (2019-2024) & (K Units)
- Table 51. Europe Turbine Engined Helicopter Sales by Application (2019-2024) & (K Units)
- Table 52. Middle East & Africa Turbine Engined Helicopter Sales by Country (2019-2024) & (K Units)
- Table 53. Middle East & Africa Turbine Engined Helicopter Sales Market Share by Country (2019-2024)
- Table 54. Middle East & Africa Turbine Engined Helicopter Revenue by Country (2019-2024) & (\$ Millions)
- Table 55. Middle East & Africa Turbine Engined Helicopter Revenue Market Share by Country (2019-2024)
- Table 56. Middle East & Africa Turbine Engined Helicopter Sales by Type (2019-2024) & (K Units)
- Table 57. Middle East & Africa Turbine Engined Helicopter Sales by Application (2019-2024) & (K Units)
- Table 58. Key Market Drivers & Growth Opportunities of Turbine Engined Helicopter
- Table 59. Key Market Challenges & Risks of Turbine Engined Helicopter
- Table 60. Key Industry Trends of Turbine Engined Helicopter
- Table 61. Turbine Engined Helicopter Raw Material
- Table 62. Key Suppliers of Raw Materials
- Table 63. Turbine Engined Helicopter Distributors List
- Table 64. Turbine Engined Helicopter Customer List
- Table 65. Global Turbine Engined Helicopter Sales Forecast by Region (2025-2030) & (K Units)
- Table 66. Global Turbine Engined Helicopter Revenue Forecast by Region (2025-2030) & (\$ millions)
- Table 67. Americas Turbine Engined Helicopter Sales Forecast by Country (2025-2030) & (K Units)
- Table 68. Americas Turbine Engined Helicopter Revenue Forecast by Country



(2025-2030) & (\$ millions)

Table 69. APAC Turbine Engined Helicopter Sales Forecast by Region (2025-2030) & (K Units)

Table 70. APAC Turbine Engined Helicopter Revenue Forecast by Region (2025-2030) & (\$ millions)

Table 71. Europe Turbine Engined Helicopter Sales Forecast by Country (2025-2030) & (K Units)

Table 72. Europe Turbine Engined Helicopter Revenue Forecast by Country (2025-2030) & (\$ millions)

Table 73. Middle East & Africa Turbine Engined Helicopter Sales Forecast by Country (2025-2030) & (K Units)

Table 74. Middle East & Africa Turbine Engined Helicopter Revenue Forecast by Country (2025-2030) & (\$ millions)

Table 75. Global Turbine Engined Helicopter Sales Forecast by Type (2025-2030) & (K Units)

Table 76. Global Turbine Engined Helicopter Revenue Forecast by Type (2025-2030) & (\$ Millions)

Table 77. Global Turbine Engined Helicopter Sales Forecast by Application (2025-2030) & (K Units)

Table 78. Global Turbine Engined Helicopter Revenue Forecast by Application (2025-2030) & (\$ Millions)

Table 79. Cicar? Basic Information, Turbine Engined Helicopter Manufacturing Base, Sales Area and Its Competitors

Table 80. Cicar? Turbine Engined Helicopter Product Portfolios and Specifications

Table 81. Cicar? Turbine Engined Helicopter Sales (K Units), Revenue (\$ Million), Price (US\$/Unit) and Gross Margin (2019-2024)

Table 82. Cicar? Main Business

Table 83. Cicar? Latest Developments

Table 84. Textron Basic Information, Turbine Engined Helicopter Manufacturing Base, Sales Area and Its Competitors

Table 85. Textron Turbine Engined Helicopter Product Portfolios and Specifications

Table 86. Textron Turbine Engined Helicopter Sales (K Units), Revenue (\$ Million),

Price (US\$/Unit) and Gross Margin (2019-2024)

Table 87. Textron Main Business

Table 88. Textron Latest Developments

Table 89. Airbus Helicopters Basic Information, Turbine Engined Helicopter

Manufacturing Base, Sales Area and Its Competitors

Table 90. Airbus Helicopters Turbine Engined Helicopter Product Portfolios and Specifications



Table 91. Airbus Helicopters Turbine Engined Helicopter Sales (K Units), Revenue (\$ Million), Price (US\$/Unit) and Gross Margin (2019-2024)

Table 92. Airbus Helicopters Main Business

Table 93. Airbus Helicopters Latest Developments

Table 94. Bell Basic Information, Turbine Engined Helicopter Manufacturing Base,

Sales Area and Its Competitors

Table 95. Bell Turbine Engined Helicopter Product Portfolios and Specifications

Table 96. Bell Turbine Engined Helicopter Sales (K Units), Revenue (\$ Million), Price (US\$/Unit) and Gross Margin (2019-2024)

Table 97. Bell Main Business

Table 98. Bell Latest Developments

Table 99. Leonardo Basic Information, Turbine Engined Helicopter Manufacturing Base,

Sales Area and Its Competitors

Table 100. Leonardo Turbine Engined Helicopter Product Portfolios and Specifications

Table 101. Leonardo Turbine Engined Helicopter Sales (K Units), Revenue (\$ Million),

Price (US\$/Unit) and Gross Margin (2019-2024)

Table 102. Leonardo Main Business

Table 103. Leonardo Latest Developments

Table 104. Sikorsky Basic Information, Turbine Engined Helicopter Manufacturing Base,

Sales Area and Its Competitors

Table 105. Sikorsky Turbine Engined Helicopter Product Portfolios and Specifications

Table 106. Sikorsky Turbine Engined Helicopter Sales (K Units), Revenue (\$ Million),

Price (US\$/Unit) and Gross Margin (2019-2024)

Table 107. Sikorsky Main Business

Table 108. Sikorsky Latest Developments

Table 109. MD Helicopters Basic Information, Turbine Engined Helicopter

Manufacturing Base, Sales Area and Its Competitors

Table 110. MD Helicopters Turbine Engined Helicopter Product Portfolios and Specifications

Table 111. MD Helicopters Turbine Engined Helicopter Sales (K Units), Revenue (\$

Million), Price (US\$/Unit) and Gross Margin (2019-2024)

Table 112. MD Helicopters Main Business

Table 113. MD Helicopters Latest Developments

Table 114. JSC Russian Helicopters Basic Information, Turbine Engined Helicopter

Manufacturing Base, Sales Area and Its Competitors

Table 115. JSC Russian Helicopters Turbine Engined Helicopter Product Portfolios and Specifications

Table 116. JSC Russian Helicopters Turbine Engined Helicopter Sales (K Units),

Revenue (\$ Million), Price (US\$/Unit) and Gross Margin (2019-2024)



Table 117. JSC Russian Helicopters Main Business

Table 118. JSC Russian Helicopters Latest Developments

Table 119. FH1100 Manufacturing Group Basic Information, Turbine Engined Helicopter Manufacturing Base, Sales Area and Its Competitors

Table 120. FH1100 Manufacturing Group Turbine Engined Helicopter Product Portfolios and Specifications

Table 121. FH1100 Manufacturing Group Turbine Engined Helicopter Sales (K Units),

Revenue (\$ Million), Price (US\$/Unit) and Gross Margin (2019-2024)

Table 122. FH1100 Manufacturing Group Main Business

Table 123. FH1100 Manufacturing Group Latest Developments

Table 124. Robinson Helicopter Company Basic Information, Turbine Engined

Helicopter Manufacturing Base, Sales Area and Its Competitors

Table 125. Robinson Helicopter Company Turbine Engined Helicopter Product Portfolios and Specifications

Table 126. Robinson Helicopter Company Turbine Engined Helicopter Sales (K Units),

Revenue (\$ Million), Price (US\$/Unit) and Gross Margin (2019-2024)

Table 127. Robinson Helicopter Company Main Business

Table 128. Robinson Helicopter Company Latest Developments

Table 129. Enstrom Helicopter Corporation Basic Information, Turbine Engined

Helicopter Manufacturing Base, Sales Area and Its Competitors

Table 130. Enstrom Helicopter Corporation Turbine Engined Helicopter Product Portfolios and Specifications

Table 131. Enstrom Helicopter Corporation Turbine Engined Helicopter Sales (K Units),

Revenue (\$ Million), Price (US\$/Unit) and Gross Margin (2019-2024)

Table 132. Enstrom Helicopter Corporation Main Business

Table 133. Enstrom Helicopter Corporation Latest Developments



List Of Figures

LIST OF FIGURES

- Figure 1. Picture of Turbine Engined Helicopter
- Figure 2. Turbine Engined Helicopter Report Years Considered
- Figure 3. Research Objectives
- Figure 4. Research Methodology
- Figure 5. Research Process and Data Source
- Figure 6. Global Turbine Engined Helicopter Sales Growth Rate 2019-2030 (K Units)
- Figure 7. Global Turbine Engined Helicopter Revenue Growth Rate 2019-2030 (\$ Millions)
- Figure 8. Turbine Engined Helicopter Sales by Region (2019, 2023 & 2030) & (\$ Millions)
- Figure 9. Product Picture of Light Helicopters
- Figure 10. Product Picture of Medium Helicopters
- Figure 11. Product Picture of Heavy Helicopters
- Figure 12. Global Turbine Engined Helicopter Sales Market Share by Type in 2023
- Figure 13. Global Turbine Engined Helicopter Revenue Market Share by Type (2019-2024)
- Figure 14. Turbine Engined Helicopter Consumed in Military
- Figure 15. Global Turbine Engined Helicopter Market: Military (2019-2024) & (K Units)
- Figure 16. Turbine Engined Helicopter Consumed in Civil and Commercial
- Figure 17. Global Turbine Engined Helicopter Market: Civil and Commercial (2019-2024) & (K Units)
- Figure 18. Global Turbine Engined Helicopter Sales Market Share by Application (2023)
- Figure 19. Global Turbine Engined Helicopter Revenue Market Share by Application in 2023
- Figure 20. Turbine Engined Helicopter Sales Market by Company in 2023 (K Units)
- Figure 21. Global Turbine Engined Helicopter Sales Market Share by Company in 2023
- Figure 22. Turbine Engined Helicopter Revenue Market by Company in 2023 (\$ Million)
- Figure 23. Global Turbine Engined Helicopter Revenue Market Share by Company in 2023
- Figure 24. Global Turbine Engined Helicopter Sales Market Share by Geographic Region (2019-2024)
- Figure 25. Global Turbine Engined Helicopter Revenue Market Share by Geographic Region in 2023
- Figure 26. Americas Turbine Engined Helicopter Sales 2019-2024 (K Units)
- Figure 27. Americas Turbine Engined Helicopter Revenue 2019-2024 (\$ Millions)



- Figure 28. APAC Turbine Engined Helicopter Sales 2019-2024 (K Units)
- Figure 29. APAC Turbine Engined Helicopter Revenue 2019-2024 (\$ Millions)
- Figure 30. Europe Turbine Engined Helicopter Sales 2019-2024 (K Units)
- Figure 31. Europe Turbine Engined Helicopter Revenue 2019-2024 (\$ Millions)
- Figure 32. Middle East & Africa Turbine Engined Helicopter Sales 2019-2024 (K Units)
- Figure 33. Middle East & Africa Turbine Engined Helicopter Revenue 2019-2024 (\$ Millions)
- Figure 34. Americas Turbine Engined Helicopter Sales Market Share by Country in 2023
- Figure 35. Americas Turbine Engined Helicopter Revenue Market Share by Country in 2023
- Figure 36. Americas Turbine Engined Helicopter Sales Market Share by Type (2019-2024)
- Figure 37. Americas Turbine Engined Helicopter Sales Market Share by Application (2019-2024)
- Figure 38. United States Turbine Engined Helicopter Revenue Growth 2019-2024 (\$ Millions)
- Figure 39. Canada Turbine Engined Helicopter Revenue Growth 2019-2024 (\$ Millions)
- Figure 40. Mexico Turbine Engined Helicopter Revenue Growth 2019-2024 (\$ Millions)
- Figure 41. Brazil Turbine Engined Helicopter Revenue Growth 2019-2024 (\$ Millions)
- Figure 42. APAC Turbine Engined Helicopter Sales Market Share by Region in 2023
- Figure 43. APAC Turbine Engined Helicopter Revenue Market Share by Regions in 2023
- Figure 44. APAC Turbine Engined Helicopter Sales Market Share by Type (2019-2024)
- Figure 45. APAC Turbine Engined Helicopter Sales Market Share by Application (2019-2024)
- Figure 46. China Turbine Engined Helicopter Revenue Growth 2019-2024 (\$ Millions)
- Figure 47. Japan Turbine Engined Helicopter Revenue Growth 2019-2024 (\$ Millions)
- Figure 48. South Korea Turbine Engined Helicopter Revenue Growth 2019-2024 (\$ Millions)
- Figure 49. Southeast Asia Turbine Engined Helicopter Revenue Growth 2019-2024 (\$ Millions)
- Figure 50. India Turbine Engined Helicopter Revenue Growth 2019-2024 (\$ Millions)
- Figure 51. Australia Turbine Engined Helicopter Revenue Growth 2019-2024 (\$ Millions)
- Figure 52. China Taiwan Turbine Engined Helicopter Revenue Growth 2019-2024 (\$ Millions)
- Figure 53. Europe Turbine Engined Helicopter Sales Market Share by Country in 2023
- Figure 54. Europe Turbine Engined Helicopter Revenue Market Share by Country in



2023

- Figure 55. Europe Turbine Engined Helicopter Sales Market Share by Type (2019-2024)
- Figure 56. Europe Turbine Engined Helicopter Sales Market Share by Application (2019-2024)
- Figure 57. Germany Turbine Engined Helicopter Revenue Growth 2019-2024 (\$ Millions)
- Figure 58. France Turbine Engined Helicopter Revenue Growth 2019-2024 (\$ Millions)
- Figure 59. UK Turbine Engined Helicopter Revenue Growth 2019-2024 (\$ Millions)
- Figure 60. Italy Turbine Engined Helicopter Revenue Growth 2019-2024 (\$ Millions)
- Figure 61. Russia Turbine Engined Helicopter Revenue Growth 2019-2024 (\$ Millions)
- Figure 62. Middle East & Africa Turbine Engined Helicopter Sales Market Share by Country in 2023
- Figure 63. Middle East & Africa Turbine Engined Helicopter Revenue Market Share by Country in 2023
- Figure 64. Middle East & Africa Turbine Engined Helicopter Sales Market Share by Type (2019-2024)
- Figure 65. Middle East & Africa Turbine Engined Helicopter Sales Market Share by Application (2019-2024)
- Figure 66. Egypt Turbine Engined Helicopter Revenue Growth 2019-2024 (\$ Millions)
- Figure 67. South Africa Turbine Engined Helicopter Revenue Growth 2019-2024 (\$ Millions)
- Figure 68. Israel Turbine Engined Helicopter Revenue Growth 2019-2024 (\$ Millions)
- Figure 69. Turkey Turbine Engined Helicopter Revenue Growth 2019-2024 (\$ Millions)
- Figure 70. GCC Country Turbine Engined Helicopter Revenue Growth 2019-2024 (\$ Millions)
- Figure 71. Manufacturing Cost Structure Analysis of Turbine Engined Helicopter in 2023
- Figure 72. Manufacturing Process Analysis of Turbine Engined Helicopter
- Figure 73. Industry Chain Structure of Turbine Engined Helicopter
- Figure 74. Channels of Distribution
- Figure 75. Global Turbine Engined Helicopter Sales Market Forecast by Region (2025-2030)
- Figure 76. Global Turbine Engined Helicopter Revenue Market Share Forecast by Region (2025-2030)
- Figure 77. Global Turbine Engined Helicopter Sales Market Share Forecast by Type (2025-2030)
- Figure 78. Global Turbine Engined Helicopter Revenue Market Share Forecast by Type (2025-2030)
- Figure 79. Global Turbine Engined Helicopter Sales Market Share Forecast by



Application (2025-2030)

Figure 80. Global Turbine Engined Helicopter Revenue Market Share Forecast by Application (2025-2030)



I would like to order

Product name: Global Turbine Engined Helicopter Market Growth 2024-2030

Product link: https://marketpublishers.com/r/GE5BF4648434EN.html

Price: US\$ 3,660.00 (Single User License / Electronic Delivery)

If you want to order Corporate License or Hard Copy, please, contact our Customer

Service:

info@marketpublishers.com

Payment

To pay by Credit Card (Visa, MasterCard, American Express, PayPal), please, click button on product page https://marketpublishers.com/r/GE5BF4648434EN.html

To pay by Wire Transfer, please, fill in your contact details in the form below:

First name:	
Last name:	
Email:	
Company:	
Address:	
City:	
Zip code:	
Country:	
Tel:	
Fax:	
Your message:	
	**All fields are required
	Custumer signature

Please, note that by ordering from marketpublishers.com you are agreeing to our Terms & Conditions at https://marketpublishers.com/docs/terms.html

To place an order via fax simply print this form, fill in the information below and fax the completed form to +44 20 7900 3970