

# Global Tube Style Red Dot Sight Market Growth 2023-2029

https://marketpublishers.com/r/GBC0595AEFAEEN.html

Date: November 2023

Pages: 152

Price: US\$ 3,660.00 (Single User License)

ID: GBC0595AEFAEEN

## **Abstracts**

The report requires updating with new data and is sent in 48 hours after order is placed.

According to our LPI (LP Information) latest study, the global Tube Style Red Dot Sight market size was valued at US\$ million in 2022. With growing demand in downstream market, the Tube Style Red Dot Sight is forecast to a readjusted size of US\$ million by 2029 with a CAGR of % during review period.

The research report highlights the growth potential of the global Tube Style Red Dot Sight market. Tube Style Red Dot Sight are expected to show stable growth in the future market. However, product differentiation, reducing costs, and supply chain optimization remain crucial for the widespread adoption of Tube Style Red Dot Sight. Market players need to invest in research and development, forge strategic partnerships, and align their offerings with evolving consumer preferences to capitalize on the immense opportunities presented by the Tube Style Red Dot Sight market.

A tube style red dot sight is a common classification for a type of non-magnifying reflector sight for firearms, and other devices that require aiming, that gives the user a point of aim in the form of an illuminated red dot.

#### Key Features:

The report on Tube Style Red Dot Sight market reflects various aspects and provide valuable insights into the industry.

Market Size and Growth: The research report provide an overview of the current size and growth of the Tube Style Red Dot Sight market. It may include historical data,



market segmentation by Type (e.g., SFP, FFP), and regional breakdowns.

Market Drivers and Challenges: The report can identify and analyse the factors driving the growth of the Tube Style Red Dot Sight market, such as government regulations, environmental concerns, technological advancements, and changing consumer preferences. It can also highlight the challenges faced by the industry, including infrastructure limitations, range anxiety, and high upfront costs.

Competitive Landscape: The research report provides analysis of the competitive landscape within the Tube Style Red Dot Sight market. It includes profiles of key players, their market share, strategies, and product offerings. The report can also highlight emerging players and their potential impact on the market.

Technological Developments: The research report can delve into the latest technological developments in the Tube Style Red Dot Sight industry. This include advancements in Tube Style Red Dot Sight technology, Tube Style Red Dot Sight new entrants, Tube Style Red Dot Sight new investment, and other innovations that are shaping the future of Tube Style Red Dot Sight.

Downstream Procumbent Preference: The report can shed light on customer procumbent behaviour and adoption trends in the Tube Style Red Dot Sight market. It includes factors influencing customer 'purchasing decisions, preferences for Tube Style Red Dot Sight product.

Government Policies and Incentives: The research report analyse the impact of government policies and incentives on the Tube Style Red Dot Sight market. This may include an assessment of regulatory frameworks, subsidies, tax incentives, and other measures aimed at promoting Tube Style Red Dot Sight market. The report also evaluates the effectiveness of these policies in driving market growth.

Environmental Impact and Sustainability: The research report assess the environmental impact and sustainability aspects of the Tube Style Red Dot Sight market.

Market Forecasts and Future Outlook: Based on the analysis conducted, the research report provide market forecasts and outlook for the Tube Style Red Dot Sight industry. This includes projections of market size, growth rates, regional trends, and predictions on technological advancements and policy developments.

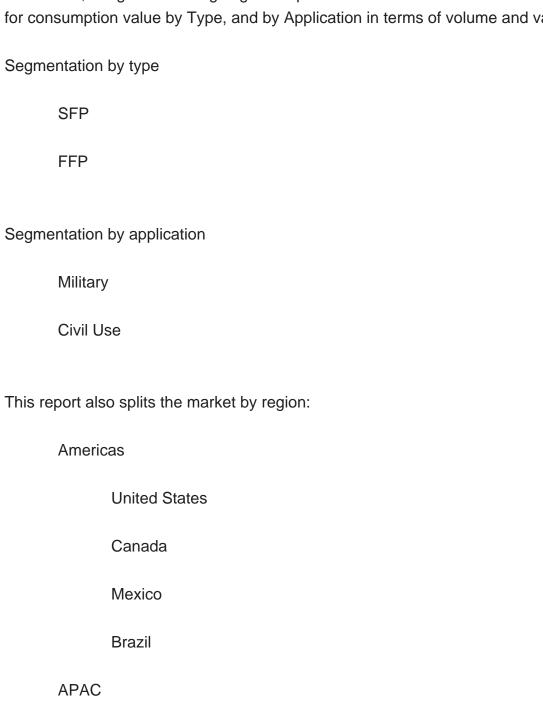
Recommendations and Opportunities: The report conclude with recommendations for



industry stakeholders, policymakers, and investors. It highlights potential opportunities for market players to capitalize on emerging trends, overcome challenges, and contribute to the growth and development of the Tube Style Red Dot Sight market.

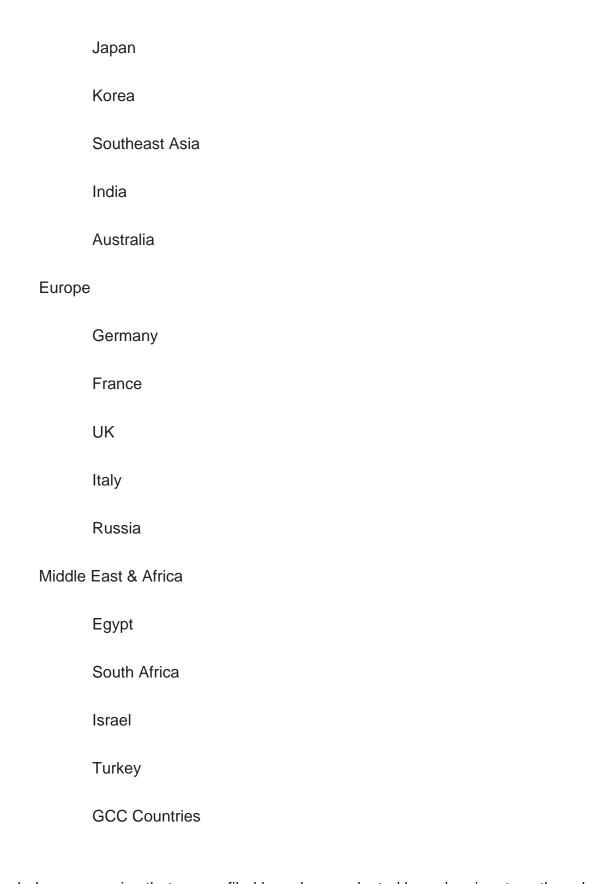
#### Market Segmentation:

Tube Style Red Dot Sight market is split by Type and by Application. For the period 2018-2029, the growth among segments provides accurate calculations and forecasts for consumption value by Type, and by Application in terms of volume and value.



China





The below companies that are profiled have been selected based on inputs gathered from primary experts and analyzing the company's coverage, product portfolio, its market penetration.



Aimpoint
Ade Advanced Optics
Hawke
Vortex
Crimson Trace
Delta Optical
DI Optical
DD Optics
Holosun
Sig Sauer
Sightmark
Leupold
Meopta
Burris
Meprolight
Noblex
Riton
Shield Sights
Swampfox
—

Trijicon



## **Vector Optics**

Key Questions Addressed in this Report

What is the 10-year outlook for the global Tube Style Red Dot Sight market?

What factors are driving Tube Style Red Dot Sight market growth, globally and by region?

Which technologies are poised for the fastest growth by market and region?

How do Tube Style Red Dot Sight market opportunities vary by end market size?

How does Tube Style Red Dot Sight break out type, application?



### **Contents**

The report requires updating with new data and is sent in 48 hours after order is placed.

According to our LPI (LP Information) latest study, the global Tube Style Red Dot Sight market size was valued at US\$ million in 2022. With growing demand in downstream market, the Tube Style Red Dot Sight is forecast to a readjusted size of US\$ million by 2029 with a CAGR of % during review period.

The research report highlights the growth potential of the global Tube Style Red Dot Sight market. Tube Style Red Dot Sight are expected to show stable growth in the future market. However, product differentiation, reducing costs, and supply chain optimization remain crucial for the widespread adoption of Tube Style Red Dot Sight. Market players need to invest in research and development, forge strategic partnerships, and align their offerings with evolving consumer preferences to capitalize on the immense opportunities presented by the Tube Style Red Dot Sight market.

A tube style red dot sight is a common classification for a type of non-magnifying reflector sight for firearms, and other devices that require aiming, that gives the user a point of aim in the form of an illuminated red dot.

#### Key Features:

The report on Tube Style Red Dot Sight market reflects various aspects and provide valuable insights into the industry.

Market Size and Growth: The research report provide an overview of the current size and growth of the Tube Style Red Dot Sight market. It may include historical data, market segmentation by Type (e.g., SFP, FFP), and regional breakdowns.

Market Drivers and Challenges: The report can identify and analyse the factors driving the growth of the Tube Style Red Dot Sight market, such as government regulations, environmental concerns, technological advancements, and changing consumer preferences. It can also highlight the challenges faced by the industry, including infrastructure limitations, range anxiety, and high upfront costs.

Competitive Landscape: The research report provides analysis of the competitive landscape within the Tube Style Red Dot Sight market. It includes profiles of key



players, their market share, strategies, and product offerings. The report can also highlight emerging players and their potential impact on the market.

Technological Developments: The research report can delve into the latest technological developments in the Tube Style Red Dot Sight industry. This include advancements in Tube Style Red Dot Sight technology, Tube Style Red Dot Sight new entrants, Tube Style Red Dot Sight new investment, and other innovations that are shaping the future of Tube Style Red Dot Sight.

Downstream Procumbent Preference: The report can shed light on customer procumbent behaviour and adoption trends in the Tube Style Red Dot Sight market. It includes factors influencing customer 'purchasing decisions, preferences for Tube Style Red Dot Sight product.

Government Policies and Incentives: The research report analyse the impact of government policies and incentives on the Tube Style Red Dot Sight market. This may include an assessment of regulatory frameworks, subsidies, tax incentives, and other measures aimed at promoting Tube Style Red Dot Sight market. The report also evaluates the effectiveness of these policies in driving market growth.

Environmental Impact and Sustainability: The research report assess the environmental impact and sustainability aspects of the Tube Style Red Dot Sight market.

Market Forecasts and Future Outlook: Based on the analysis conducted, the research report provide market forecasts and outlook for the Tube Style Red Dot Sight industry. This includes projections of market size, growth rates, regional trends, and predictions on technological advancements and policy developments.

Recommendations and Opportunities: The report conclude with recommendations for industry stakeholders, policymakers, and investors. It highlights potential opportunities for market players to capitalize on emerging trends, overcome challenges, and contribute to the growth and development of the Tube Style Red Dot Sight market.

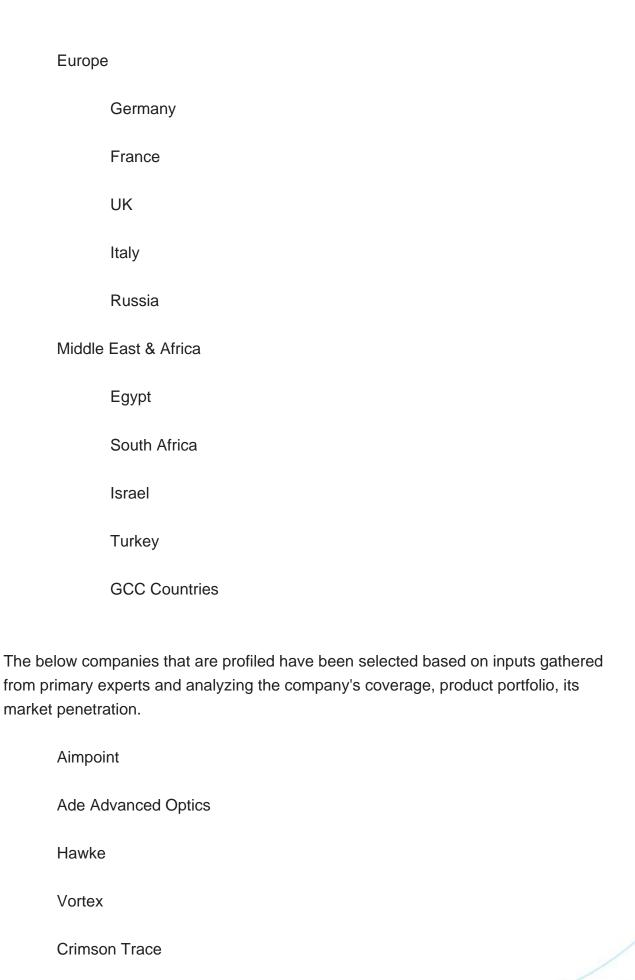
#### Market Segmentation:

Tube Style Red Dot Sight market is split by Type and by Application. For the period 2018-2029, the growth among segments provides accurate calculations and forecasts for consumption value by Type, and by Application in terms of volume and value.



Segmentation by type		
SFP		
FFP		
Segmentation	n by application	
Militar	ry	
Civil L	Use	
This report als	Iso splits the market by region:	
Ameri	icas	
	United States	
	Canada	
	Mexico	
	Brazil	
APAC		
	China	
	Japan	
	Korea	
	Southeast Asia	
	India	
	Australia	







Delta Optical	
DI Optical	
DD Optics	
Holosun	
Sig Sauer	
Sightmark	
Leupold	
Meopta	
Burris	
Meprolight	
Noblex	
Riton	
Shield Sights	
Swampfox	
Trijicon	
Vector Optics	

Key Questions Addressed in this Report

What is the 10-year outlook for the global Tube Style Red Dot Sight market?

What factors are driving Tube Style Red Dot Sight market growth, globally and by



region?

Which technologies are poised for the fastest growth by market and region?

How do Tube Style Red Dot Sight market opportunities vary by end market size?

How does Tube Style Red Dot Sight break out type, application?



## **List Of Tables**

#### LIST OF TABLES

- Table 1. Tube Style Red Dot Sight Annual Sales CAGR by Geographic Region (2018, 2022 & 2029) & (\$ millions)
- Table 2. Tube Style Red Dot Sight Annual Sales CAGR by Country/Region (2018, 2022 & 2029) & (\$ millions)
- Table 3. Major Players of SFP
- Table 4. Major Players of FFP
- Table 5. Global Tube Style Red Dot Sight Sales by Type (2018-2023) & (K Units)
- Table 6. Global Tube Style Red Dot Sight Sales Market Share by Type (2018-2023)
- Table 7. Global Tube Style Red Dot Sight Revenue by Type (2018-2023) & (\$ million)
- Table 8. Global Tube Style Red Dot Sight Revenue Market Share by Type (2018-2023)
- Table 9. Global Tube Style Red Dot Sight Sale Price by Type (2018-2023) & (US\$/Unit)
- Table 10. Global Tube Style Red Dot Sight Sales by Application (2018-2023) & (K Units)
- Table 11. Global Tube Style Red Dot Sight Sales Market Share by Application (2018-2023)
- Table 12. Global Tube Style Red Dot Sight Revenue by Application (2018-2023)
- Table 13. Global Tube Style Red Dot Sight Revenue Market Share by Application (2018-2023)
- Table 14. Global Tube Style Red Dot Sight Sale Price by Application (2018-2023) & (US\$/Unit)
- Table 15. Global Tube Style Red Dot Sight Sales by Company (2018-2023) & (K Units)
- Table 16. Global Tube Style Red Dot Sight Sales Market Share by Company (2018-2023)
- Table 17. Global Tube Style Red Dot Sight Revenue by Company (2018-2023) (\$ Millions)
- Table 18. Global Tube Style Red Dot Sight Revenue Market Share by Company (2018-2023)
- Table 19. Global Tube Style Red Dot Sight Sale Price by Company (2018-2023) & (US\$/Unit)
- Table 20. Key Manufacturers Tube Style Red Dot Sight Producing Area Distribution and Sales Area
- Table 21. Players Tube Style Red Dot Sight Products Offered
- Table 22. Tube Style Red Dot Sight Concentration Ratio (CR3, CR5 and CR10) & (2018-2023)
- Table 23. New Products and Potential Entrants



- Table 24. Mergers & Acquisitions, Expansion
- Table 25. Global Tube Style Red Dot Sight Sales by Geographic Region (2018-2023) & (K Units)
- Table 26. Global Tube Style Red Dot Sight Sales Market Share Geographic Region (2018-2023)
- Table 27. Global Tube Style Red Dot Sight Revenue by Geographic Region (2018-2023) & (\$ millions)
- Table 28. Global Tube Style Red Dot Sight Revenue Market Share by Geographic Region (2018-2023)
- Table 29. Global Tube Style Red Dot Sight Sales by Country/Region (2018-2023) & (K Units)
- Table 30. Global Tube Style Red Dot Sight Sales Market Share by Country/Region (2018-2023)
- Table 31. Global Tube Style Red Dot Sight Revenue by Country/Region (2018-2023) & (\$ millions)
- Table 32. Global Tube Style Red Dot Sight Revenue Market Share by Country/Region (2018-2023)
- Table 33. Americas Tube Style Red Dot Sight Sales by Country (2018-2023) & (K Units)
- Table 34. Americas Tube Style Red Dot Sight Sales Market Share by Country (2018-2023)
- Table 35. Americas Tube Style Red Dot Sight Revenue by Country (2018-2023) & (\$ Millions)
- Table 36. Americas Tube Style Red Dot Sight Revenue Market Share by Country (2018-2023)
- Table 37. Americas Tube Style Red Dot Sight Sales by Type (2018-2023) & (K Units)
- Table 38. Americas Tube Style Red Dot Sight Sales by Application (2018-2023) & (K Units)
- Table 39. APAC Tube Style Red Dot Sight Sales by Region (2018-2023) & (K Units)
- Table 40. APAC Tube Style Red Dot Sight Sales Market Share by Region (2018-2023)
- Table 41. APAC Tube Style Red Dot Sight Revenue by Region (2018-2023) & (\$ Millions)
- Table 42. APAC Tube Style Red Dot Sight Revenue Market Share by Region (2018-2023)
- Table 43. APAC Tube Style Red Dot Sight Sales by Type (2018-2023) & (K Units)
- Table 44. APAC Tube Style Red Dot Sight Sales by Application (2018-2023) & (K Units)
- Table 45. Europe Tube Style Red Dot Sight Sales by Country (2018-2023) & (K Units)
- Table 46. Europe Tube Style Red Dot Sight Sales Market Share by Country (2018-2023)
- Table 47. Europe Tube Style Red Dot Sight Revenue by Country (2018-2023) & (\$



Millions)

Table 48. Europe Tube Style Red Dot Sight Revenue Market Share by Country (2018-2023)

Table 49. Europe Tube Style Red Dot Sight Sales by Type (2018-2023) & (K Units)

Table 50. Europe Tube Style Red Dot Sight Sales by Application (2018-2023) & (K Units)

Table 51. Middle East & Africa Tube Style Red Dot Sight Sales by Country (2018-2023) & (K Units)

Table 52. Middle East & Africa Tube Style Red Dot Sight Sales Market Share by Country (2018-2023)

Table 53. Middle East & Africa Tube Style Red Dot Sight Revenue by Country (2018-2023) & (\$ Millions)

Table 54. Middle East & Africa Tube Style Red Dot Sight Revenue Market Share by Country (2018-2023)

Table 55. Middle East & Africa Tube Style Red Dot Sight Sales by Type (2018-2023) & (K Units)

Table 56. Middle East & Africa Tube Style Red Dot Sight Sales by Application (2018-2023) & (K Units)

Table 57. Key Market Drivers & Growth Opportunities of Tube Style Red Dot Sight

Table 58. Key Market Challenges & Risks of Tube Style Red Dot Sight

Table 59. Key Industry Trends of Tube Style Red Dot Sight

Table 60. Tube Style Red Dot Sight Raw Material

Table 61. Key Suppliers of Raw Materials

Table 62. Tube Style Red Dot Sight Distributors List

Table 63. Tube Style Red Dot Sight Customer List

Table 64. Global Tube Style Red Dot Sight Sales Forecast by Region (2024-2029) & (K Units)

Table 65. Global Tube Style Red Dot Sight Revenue Forecast by Region (2024-2029) & (\$ millions)

Table 66. Americas Tube Style Red Dot Sight Sales Forecast by Country (2024-2029) & (K Units)

Table 67. Americas Tube Style Red Dot Sight Revenue Forecast by Country (2024-2029) & (\$ millions)

Table 68. APAC Tube Style Red Dot Sight Sales Forecast by Region (2024-2029) & (K Units)

Table 69. APAC Tube Style Red Dot Sight Revenue Forecast by Region (2024-2029) & (\$ millions)

Table 70. Europe Tube Style Red Dot Sight Sales Forecast by Country (2024-2029) & (K Units)



Table 71. Europe Tube Style Red Dot Sight Revenue Forecast by Country (2024-2029) & (\$ millions)

Table 72. Middle East & Africa Tube Style Red Dot Sight Sales Forecast by Country (2024-2029) & (K Units)

Table 73. Middle East & Africa Tube Style Red Dot Sight Revenue Forecast by Country (2024-2029) & (\$ millions)

Table 74. Global Tube Style Red Dot Sight Sales Forecast by Type (2024-2029) & (K Units)

Table 75. Global Tube Style Red Dot Sight Revenue Forecast by Type (2024-2029) & (\$ Millions)

Table 76. Global Tube Style Red Dot Sight Sales Forecast by Application (2024-2029) & (K Units)

Table 77. Global Tube Style Red Dot Sight Revenue Forecast by Application (2024-2029) & (\$ Millions)

Table 78. Aimpoint Basic Information, Tube Style Red Dot Sight Manufacturing Base, Sales Area and Its Competitors

Table 79. Aimpoint Tube Style Red Dot Sight Product Portfolios and Specifications

Table 80. Aimpoint Tube Style Red Dot Sight Sales (K Units), Revenue (\$ Million), Price (US\$/Unit) and Gross Margin (2018-2023)

Table 81. Aimpoint Main Business

Table 82. Aimpoint Latest Developments

Table 83. Ade Advanced Optics Basic Information, Tube Style Red Dot Sight Manufacturing Base, Sales Area and Its Competitors

Table 84. Ade Advanced Optics Tube Style Red Dot Sight Product Portfolios and Specifications

Table 85. Ade Advanced Optics Tube Style Red Dot Sight Sales (K Units), Revenue (\$ Million), Price (US\$/Unit) and Gross Margin (2018-2023)

Table 86. Ade Advanced Optics Main Business

Table 87. Ade Advanced Optics Latest Developments

Table 88. Hawke Basic Information, Tube Style Red Dot Sight Manufacturing Base, Sales Area and Its Competitors

Table 89. Hawke Tube Style Red Dot Sight Product Portfolios and Specifications

Table 90. Hawke Tube Style Red Dot Sight Sales (K Units), Revenue (\$ Million), Price (US\$/Unit) and Gross Margin (2018-2023)

Table 91. Hawke Main Business

Table 92. Hawke Latest Developments

Table 93. Vortex Basic Information, Tube Style Red Dot Sight Manufacturing Base, Sales Area and Its Competitors

Table 94. Vortex Tube Style Red Dot Sight Product Portfolios and Specifications



Table 95. Vortex Tube Style Red Dot Sight Sales (K Units), Revenue (\$ Million), Price (US\$/Unit) and Gross Margin (2018-2023)

Table 96. Vortex Main Business

Table 97. Vortex Latest Developments

Table 98. Crimson Trace Basic Information, Tube Style Red Dot Sight Manufacturing

Base, Sales Area and Its Competitors

Table 99. Crimson Trace Tube Style Red Dot Sight Product Portfolios and

Specifications

Table 100. Crimson Trace Tube Style Red Dot Sight Sales (K Units), Revenue (\$

Million), Price (US\$/Unit) and Gross Margin (2018-2023)

Table 101. Crimson Trace Main Business

Table 102. Crimson Trace Latest Developments

Table 103. Delta Optical Basic Information, Tube Style Red Dot Sight Manufacturing

Base, Sales Area and Its Competitors

Table 104. Delta Optical Tube Style Red Dot Sight Product Portfolios and Specifications

Table 105. Delta Optical Tube Style Red Dot Sight Sales (K Units), Revenue (\$ Million),

Price (US\$/Unit) and Gross Margin (2018-2023)

Table 106. Delta Optical Main Business

Table 107. Delta Optical Latest Developments

Table 108. DI Optical Basic Information, Tube Style Red Dot Sight Manufacturing Base,

Sales Area and Its Competitors

Table 109. DI Optical Tube Style Red Dot Sight Product Portfolios and Specifications

Table 110. DI Optical Tube Style Red Dot Sight Sales (K Units), Revenue (\$ Million),

Price (US\$/Unit) and Gross Margin (2018-2023)

Table 111. DI Optical Main Business

Table 112. DI Optical Latest Developments

Table 113. DD Optics Basic Information, Tube Style Red Dot Sight Manufacturing Base,

Sales Area and Its Competitors

Table 114. DD Optics Tube Style Red Dot Sight Product Portfolios and Specifications

Table 115. DD Optics Tube Style Red Dot Sight Sales (K Units), Revenue (\$ Million),

Price (US\$/Unit) and Gross Margin (2018-2023)

Table 116. DD Optics Main Business

Table 117. DD Optics Latest Developments

Table 118. Holosun Basic Information, Tube Style Red Dot Sight Manufacturing Base,

Sales Area and Its Competitors

Table 119. Holosun Tube Style Red Dot Sight Product Portfolios and Specifications

Table 120. Holosun Tube Style Red Dot Sight Sales (K Units), Revenue (\$ Million),

Price (US\$/Unit) and Gross Margin (2018-2023)

Table 121. Holosun Main Business



Table 122. Holosun Latest Developments

Table 123. Sig Sauer Basic Information, Tube Style Red Dot Sight Manufacturing Base,

Sales Area and Its Competitors

Table 124. Sig Sauer Tube Style Red Dot Sight Product Portfolios and Specifications

Table 125. Sig Sauer Tube Style Red Dot Sight Sales (K Units), Revenue (\$ Million),

Price (US\$/Unit) and Gross Margin (2018-2023)

Table 126. Sig Sauer Main Business

Table 127. Sig Sauer Latest Developments

Table 128. Sightmark Basic Information, Tube Style Red Dot Sight Manufacturing Base,

Sales Area and Its Competitors

Table 129. Sightmark Tube Style Red Dot Sight Product Portfolios and Specifications

Table 130. Sightmark Tube Style Red Dot Sight Sales (K Units), Revenue (\$ Million),

Price (US\$/Unit) and Gross Margin (2018-2023)

Table 131. Sightmark Main Business

Table 132. Sightmark Latest Developments

Table 133. Leupold Basic Information, Tube Style Red Dot Sight Manufacturing Base,

Sales Area and Its Competitors

Table 134. Leupold Tube Style Red Dot Sight Product Portfolios and Specifications

Table 135. Leupold Tube Style Red Dot Sight Sales (K Units), Revenue (\$ Million),

Price (US\$/Unit) and Gross Margin (2018-2023)

Table 136. Leupold Main Business

Table 137. Leupold Latest Developments

Table 138. Meopta Basic Information, Tube Style Red Dot Sight Manufacturing Base,

Sales Area and Its Competitors

Table 139. Meopta Tube Style Red Dot Sight Product Portfolios and Specifications

Table 140. Meopta Tube Style Red Dot Sight Sales (K Units), Revenue (\$ Million), Price

(US\$/Unit) and Gross Margin (2018-2023)

Table 141. Meopta Main Business

Table 142. Meopta Latest Developments

Table 143. Burris Basic Information, Tube Style Red Dot Sight Manufacturing Base,

Sales Area and Its Competitors

Table 144. Burris Tube Style Red Dot Sight Product Portfolios and Specifications

Table 145. Burris Tube Style Red Dot Sight Sales (K Units), Revenue (\$ Million), Price

(US\$/Unit) and Gross Margin (2018-2023)

Table 146. Burris Main Business

Table 147. Burris Latest Developments

Table 148. Meprolight Basic Information, Tube Style Red Dot Sight Manufacturing Base,

Sales Area and Its Competitors

Table 149. Meprolight Tube Style Red Dot Sight Product Portfolios and Specifications



Table 150. Meprolight Tube Style Red Dot Sight Sales (K Units), Revenue (\$ Million),

Price (US\$/Unit) and Gross Margin (2018-2023)

Table 151. Meprolight Main Business

Table 152. Meprolight Latest Developments

Table 153. Noblex Basic Information, Tube Style Red Dot Sight Manufacturing Base,

Sales Area and Its Competitors

Table 154. Noblex Tube Style Red Dot Sight Product Portfolios and Specifications

Table 155. Noblex Tube Style Red Dot Sight Sales (K Units), Revenue (\$ Million), Price

(US\$/Unit) and Gross Margin (2018-2023)

Table 156. Noblex Main Business

Table 157. Noblex Latest Developments

Table 158. Riton Basic Information, Tube Style Red Dot Sight Manufacturing Base,

Sales Area and Its Competitors

Table 159. Riton Tube Style Red Dot Sight Product Portfolios and Specifications

Table 160. Riton Tube Style Red Dot Sight Sales (K Units), Revenue (\$ Million), Price

(US\$/Unit) and Gross Margin (2018-2023)

Table 161. Riton Main Business

Table 162. Riton Latest Developments

Table 163. Shield Sights Basic Information, Tube Style Red Dot Sight Manufacturing

Base, Sales Area and Its Competitors

Table 164. Shield Sights Tube Style Red Dot Sight Product Portfolios and Specifications

Table 165. Shield Sights Tube Style Red Dot Sight Sales (K Units), Revenue (\$ Million),

Price (US\$/Unit) and Gross Margin (2018-2023)

Table 166. Shield Sights Main Business

Table 167. Shield Sights Latest Developments

Table 168. Swampfox Basic Information, Tube Style Red Dot Sight Manufacturing Base,

Sales Area and Its Competitors

Table 169. Swampfox Tube Style Red Dot Sight Product Portfolios and Specifications

Table 170. Swampfox Tube Style Red Dot Sight Sales (K Units), Revenue (\$ Million),

Price (US\$/Unit) and Gross Margin (2018-2023)

Table 171. Swampfox Main Business

Table 172. Swampfox Latest Developments

Table 173. Trijicon Basic Information, Tube Style Red Dot Sight Manufacturing Base,

Sales Area and Its Competitors

Table 174. Trijicon Tube Style Red Dot Sight Product Portfolios and Specifications

Table 175. Trijicon Tube Style Red Dot Sight Sales (K Units), Revenue (\$ Million), Price

(US\$/Unit) and Gross Margin (2018-2023)

Table 176. Trijicon Main Business

Table 177. Trijicon Latest Developments



Table 178. Vector Optics Basic Information, Tube Style Red Dot Sight Manufacturing Base, Sales Area and Its Competitors

Table 179. Vector Optics Tube Style Red Dot Sight Product Portfolios and Specifications

Table 180. Vector Optics Tube Style Red Dot Sight Sales (K Units), Revenue (\$ Million), Price (US\$/Unit) and Gross Margin (2018-2023)

Table 181. Vector Optics Main Business

Table 182. Vector Optics Latest Developments



# **List Of Figures**

#### **LIST OF FIGURES**

- Figure 1. Picture of Tube Style Red Dot Sight
- Figure 2. Tube Style Red Dot Sight Report Years Considered
- Figure 3. Research Objectives
- Figure 4. Research Methodology
- Figure 5. Research Process and Data Source
- Figure 6. Global Tube Style Red Dot Sight Sales Growth Rate 2018-2029 (K Units)
- Figure 7. Global Tube Style Red Dot Sight Revenue Growth Rate 2018-2029 (\$ Millions)
- Figure 8. Tube Style Red Dot Sight Sales by Region (2018, 2022 & 2029) & (\$ Millions)
- Figure 9. Product Picture of SFP
- Figure 10. Product Picture of FFP
- Figure 11. Global Tube Style Red Dot Sight Sales Market Share by Type in 2022
- Figure 12. Global Tube Style Red Dot Sight Revenue Market Share by Type (2018-2023)
- Figure 13. Tube Style Red Dot Sight Consumed in Military
- Figure 14. Global Tube Style Red Dot Sight Market: Military (2018-2023) & (K Units)
- Figure 15. Tube Style Red Dot Sight Consumed in Civil Use
- Figure 16. Global Tube Style Red Dot Sight Market: Civil Use (2018-2023) & (K Units)
- Figure 17. Global Tube Style Red Dot Sight Sales Market Share by Application (2022)
- Figure 18. Global Tube Style Red Dot Sight Revenue Market Share by Application in 2022
- Figure 19. Tube Style Red Dot Sight Sales Market by Company in 2022 (K Units)
- Figure 20. Global Tube Style Red Dot Sight Sales Market Share by Company in 2022
- Figure 21. Tube Style Red Dot Sight Revenue Market by Company in 2022 (\$ Million)
- Figure 22. Global Tube Style Red Dot Sight Revenue Market Share by Company in 2022
- Figure 23. Global Tube Style Red Dot Sight Sales Market Share by Geographic Region (2018-2023)
- Figure 24. Global Tube Style Red Dot Sight Revenue Market Share by Geographic Region in 2022
- Figure 25. Americas Tube Style Red Dot Sight Sales 2018-2023 (K Units)
- Figure 26. Americas Tube Style Red Dot Sight Revenue 2018-2023 (\$ Millions)
- Figure 27. APAC Tube Style Red Dot Sight Sales 2018-2023 (K Units)
- Figure 28. APAC Tube Style Red Dot Sight Revenue 2018-2023 (\$ Millions)
- Figure 29. Europe Tube Style Red Dot Sight Sales 2018-2023 (K Units)



- Figure 30. Europe Tube Style Red Dot Sight Revenue 2018-2023 (\$ Millions)
- Figure 31. Middle East & Africa Tube Style Red Dot Sight Sales 2018-2023 (K Units)
- Figure 32. Middle East & Africa Tube Style Red Dot Sight Revenue 2018-2023 (\$ Millions)
- Figure 33. Americas Tube Style Red Dot Sight Sales Market Share by Country in 2022
- Figure 34. Americas Tube Style Red Dot Sight Revenue Market Share by Country in 2022
- Figure 35. Americas Tube Style Red Dot Sight Sales Market Share by Type (2018-2023)
- Figure 36. Americas Tube Style Red Dot Sight Sales Market Share by Application (2018-2023)
- Figure 37. United States Tube Style Red Dot Sight Revenue Growth 2018-2023 (\$ Millions)
- Figure 38. Canada Tube Style Red Dot Sight Revenue Growth 2018-2023 (\$ Millions)
- Figure 39. Mexico Tube Style Red Dot Sight Revenue Growth 2018-2023 (\$ Millions)
- Figure 40. Brazil Tube Style Red Dot Sight Revenue Growth 2018-2023 (\$ Millions)
- Figure 41. APAC Tube Style Red Dot Sight Sales Market Share by Region in 2022
- Figure 42. APAC Tube Style Red Dot Sight Revenue Market Share by Regions in 2022
- Figure 43. APAC Tube Style Red Dot Sight Sales Market Share by Type (2018-2023)
- Figure 44. APAC Tube Style Red Dot Sight Sales Market Share by Application (2018-2023)
- Figure 45. China Tube Style Red Dot Sight Revenue Growth 2018-2023 (\$ Millions)
- Figure 46. Japan Tube Style Red Dot Sight Revenue Growth 2018-2023 (\$ Millions)
- Figure 47. South Korea Tube Style Red Dot Sight Revenue Growth 2018-2023 (\$ Millions)
- Figure 48. Southeast Asia Tube Style Red Dot Sight Revenue Growth 2018-2023 (\$ Millions)
- Figure 49. India Tube Style Red Dot Sight Revenue Growth 2018-2023 (\$ Millions)
- Figure 50. Australia Tube Style Red Dot Sight Revenue Growth 2018-2023 (\$ Millions)
- Figure 51. China Taiwan Tube Style Red Dot Sight Revenue Growth 2018-2023 (\$ Millions)
- Figure 52. Europe Tube Style Red Dot Sight Sales Market Share by Country in 2022
- Figure 53. Europe Tube Style Red Dot Sight Revenue Market Share by Country in 2022.
- Figure 54. Europe Tube Style Red Dot Sight Sales Market Share by Type (2018-2023)
- Figure 55. Europe Tube Style Red Dot Sight Sales Market Share by Application (2018-2023)
- Figure 56. Germany Tube Style Red Dot Sight Revenue Growth 2018-2023 (\$ Millions)
- Figure 57. France Tube Style Red Dot Sight Revenue Growth 2018-2023 (\$ Millions)
- Figure 58. UK Tube Style Red Dot Sight Revenue Growth 2018-2023 (\$ Millions)



- Figure 59. Italy Tube Style Red Dot Sight Revenue Growth 2018-2023 (\$ Millions)
- Figure 60. Russia Tube Style Red Dot Sight Revenue Growth 2018-2023 (\$ Millions)
- Figure 61. Middle East & Africa Tube Style Red Dot Sight Sales Market Share by Country in 2022
- Figure 62. Middle East & Africa Tube Style Red Dot Sight Revenue Market Share by Country in 2022
- Figure 63. Middle East & Africa Tube Style Red Dot Sight Sales Market Share by Type (2018-2023)
- Figure 64. Middle East & Africa Tube Style Red Dot Sight Sales Market Share by Application (2018-2023)
- Figure 65. Egypt Tube Style Red Dot Sight Revenue Growth 2018-2023 (\$ Millions)
- Figure 66. South Africa Tube Style Red Dot Sight Revenue Growth 2018-2023 (\$ Millions)
- Figure 67. Israel Tube Style Red Dot Sight Revenue Growth 2018-2023 (\$ Millions)
- Figure 68. Turkey Tube Style Red Dot Sight Revenue Growth 2018-2023 (\$ Millions)
- Figure 69. GCC Country Tube Style Red Dot Sight Revenue Growth 2018-2023 (\$ Millions)
- Figure 70. Manufacturing Cost Structure Analysis of Tube Style Red Dot Sight in 2022
- Figure 71. Manufacturing Process Analysis of Tube Style Red Dot Sight
- Figure 72. Industry Chain Structure of Tube Style Red Dot Sight
- Figure 73. Channels of Distribution
- Figure 74. Global Tube Style Red Dot Sight Sales Market Forecast by Region (2024-2029)
- Figure 75. Global Tube Style Red Dot Sight Revenue Market Share Forecast by Region (2024-2029)
- Figure 76. Global Tube Style Red Dot Sight Sales Market Share Forecast by Type (2024-2029)
- Figure 77. Global Tube Style Red Dot Sight Revenue Market Share Forecast by Type (2024-2029)
- Figure 78. Global Tube Style Red Dot Sight Sales Market Share Forecast by Application (2024-2029)
- Figure 79. Global Tube Style Red Dot Sight Revenue Market Share Forecast by Application (2024-2029)



#### I would like to order

Product name: Global Tube Style Red Dot Sight Market Growth 2023-2029

Product link: <a href="https://marketpublishers.com/r/GBC0595AEFAEEN.html">https://marketpublishers.com/r/GBC0595AEFAEEN.html</a>

Price: US\$ 3,660.00 (Single User License / Electronic Delivery)

If you want to order Corporate License or Hard Copy, please, contact our Customer

Service:

info@marketpublishers.com

# **Payment**

To pay by Credit Card (Visa, MasterCard, American Express, PayPal), please, click button on product page <a href="https://marketpublishers.com/r/GBC0595AEFAEEN.html">https://marketpublishers.com/r/GBC0595AEFAEEN.html</a>

To pay by Wire Transfer, please, fill in your contact details in the form below:

First name:	
Last name:	
Email:	
Company:	
Address:	
City:	
Zip code:	
Country:	
Tel:	
Fax:	
Your message:	
	**All fields are required
	Custumer signature

Please, note that by ordering from marketpublishers.com you are agreeing to our Terms & Conditions at <a href="https://marketpublishers.com/docs/terms.html">https://marketpublishers.com/docs/terms.html</a>

To place an order via fax simply print this form, fill in the information below and fax the completed form to +44 20 7900 3970