

Global Trolley Luggage Bag Market Growth 2024-2030

https://marketpublishers.com/r/G5F7B5881D61EN.html

Date: June 2024

Pages: 151

Price: US\$ 3,660.00 (Single User License)

ID: G5F7B5881D61EN

Abstracts

The report requires updating with new data and is sent in 48 hours after order is placed.

According to our LPI (LP Information) latest study, the global Trolley Luggage Bag market size was valued at US\$ 18490 million in 2023. With growing demand in downstream market, the Trolley Luggage Bag is forecast to a readjusted size of US\$ 27640 million by 2030 with a CAGR of 5.9% during review period.

The research report highlights the growth potential of the global Trolley Luggage Bag market. Trolley Luggage Bag are expected to show stable growth in the future market. However, product differentiation, reducing costs, and supply chain optimization remain crucial for the widespread adoption of Trolley Luggage Bag. Market players need to invest in research and development, forge strategic partnerships, and align their offerings with evolving consumer preferences to capitalize on the immense opportunities presented by the Trolley Luggage Bag market.

Trolley luggage bags, also known as rolling luggage or wheeled suitcases, are a type of luggage that features an extendable handle and wheels, allowing for easy transportation by rolling rather than carrying. They are designed to make it convenient for travelers to transport their belongings, particularly in airports or other transportation hubs.

The trolley luggage bag market is expected to continue growing, driven by increasing consumer demand for travel accessories that are convenient, durable, and eco-friendly. Smart luggage and sustainable luggage options are likely to become increasingly popular as consumers become more aware of their benefits, and new technological innovations in the space are likely to emerge in the coming years.

Key Features:



The report on Trolley Luggage Bag market reflects various aspects and provide valuable insights into the industry.

Market Size and Growth: The research report provide an overview of the current size and growth of the Trolley Luggage Bag market. It may include historical data, market segmentation by Type (e.g., Hardside, Softside), and regional breakdowns.

Market Drivers and Challenges: The report can identify and analyse the factors driving the growth of the Trolley Luggage Bag market, such as government regulations, environmental concerns, technological advancements, and changing consumer preferences. It can also highlight the challenges faced by the industry, including infrastructure limitations, range anxiety, and high upfront costs.

Competitive Landscape: The research report provides analysis of the competitive landscape within the Trolley Luggage Bag market. It includes profiles of key players, their market share, strategies, and product offerings. The report can also highlight emerging players and their potential impact on the market.

Technological Developments: The research report can delve into the latest technological developments in the Trolley Luggage Bag industry. This include advancements in Trolley Luggage Bag technology, Trolley Luggage Bag new entrants, Trolley Luggage Bag new investment, and other innovations that are shaping the future of Trolley Luggage Bag.

Downstream Procumbent Preference: The report can shed light on customer procumbent behaviour and adoption trends in the Trolley Luggage Bag market. It includes factors influencing customer 'purchasing decisions, preferences for Trolley Luggage Bag product.

Government Policies and Incentives: The research report analyse the impact of government policies and incentives on the Trolley Luggage Bag market. This may include an assessment of regulatory frameworks, subsidies, tax incentives, and other measures aimed at promoting Trolley Luggage Bag market. The report also evaluates the effectiveness of these policies in driving market growth.

Environmental Impact and Sustainability: The research report assess the environmental impact and sustainability aspects of the Trolley Luggage Bag market.

Market Forecasts and Future Outlook: Based on the analysis conducted, the research

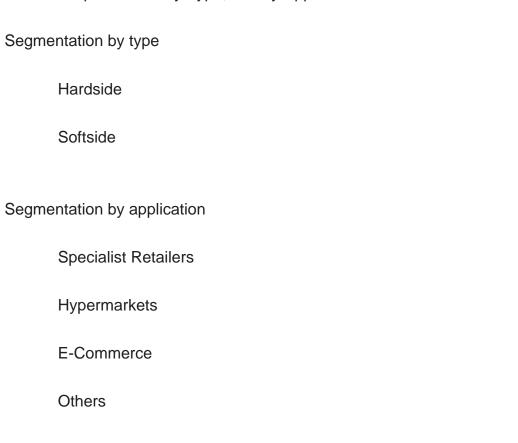


report provide market forecasts and outlook for the Trolley Luggage Bag industry. This includes projections of market size, growth rates, regional trends, and predictions on technological advancements and policy developments.

Recommendations and Opportunities: The report conclude with recommendations for industry stakeholders, policymakers, and investors. It highlights potential opportunities for market players to capitalize on emerging trends, overcome challenges, and contribute to the growth and development of the Trolley Luggage Bag market.

Market Segmentation:

Trolley Luggage Bag market is split by Type and by Application. For the period 2019-2030, the growth among segments provides accurate calculations and forecasts for consumption value by Type, and by Application in terms of volume and value.



This report also splits the market by region:

Americas

United States



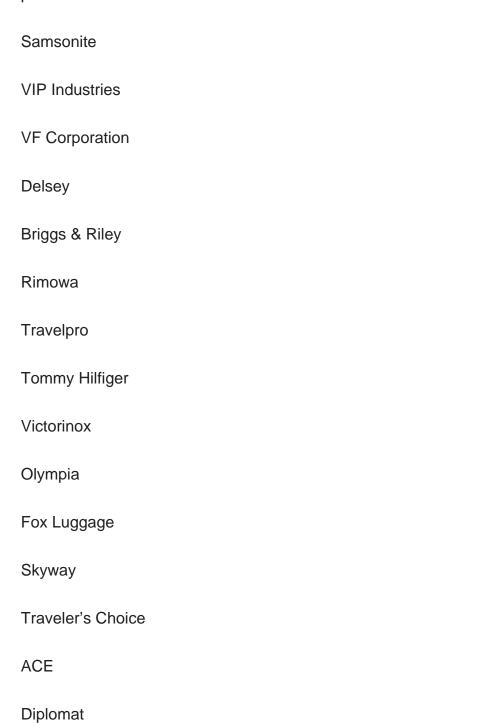
	Canada	
	Mexico	
	Brazil	
APAC		
	China	
	Japan	
	Korea	
	Southeast Asia	
	India	
	Australia	
Europe		
	Germany	
	France	
	UK	
	Italy	
	Russia	
Middle East & Africa		
	Egypt	
	South Africa	

Israel

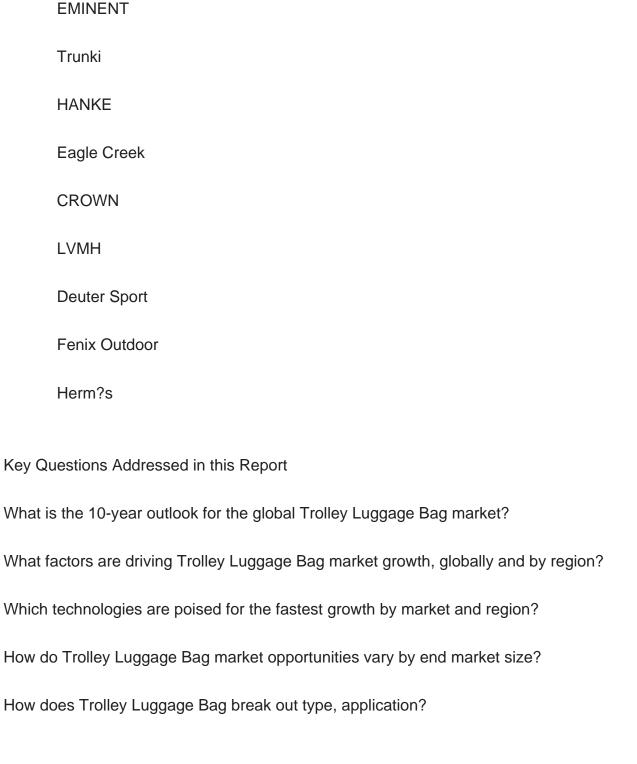


Turkey		
GCC Countries		

The below companies that are profiled have been selected based on inputs gathered from primary experts and analyzing the company's coverage, product portfolio, its market penetration.









Contents

1 SCOPE OF THE REPORT

- 1.1 Market Introduction
- 1.2 Years Considered
- 1.3 Research Objectives
- 1.4 Market Research Methodology
- 1.5 Research Process and Data Source
- 1.6 Economic Indicators
- 1.7 Currency Considered
- 1.8 Market Estimation Caveats

2 EXECUTIVE SUMMARY

- 2.1 World Market Overview
 - 2.1.1 Global Trolley Luggage Bag Annual Sales 2019-2030
- 2.1.2 World Current & Future Analysis for Trolley Luggage Bag by Geographic Region, 2019, 2023 & 2030
- 2.1.3 World Current & Future Analysis for Trolley Luggage Bag by Country/Region, 2019, 2023 & 2030
- 2.2 Trolley Luggage Bag Segment by Type
 - 2.2.1 Hardside
 - 2.2.2 Softside
- 2.3 Trolley Luggage Bag Sales by Type
 - 2.3.1 Global Trolley Luggage Bag Sales Market Share by Type (2019-2024)
 - 2.3.2 Global Trolley Luggage Bag Revenue and Market Share by Type (2019-2024)
 - 2.3.3 Global Trolley Luggage Bag Sale Price by Type (2019-2024)
- 2.4 Trolley Luggage Bag Segment by Application
 - 2.4.1 Specialist Retailers
 - 2.4.2 Hypermarkets
 - 2.4.3 E-Commerce
 - 2.4.4 Others
- 2.5 Trolley Luggage Bag Sales by Application
 - 2.5.1 Global Trolley Luggage Bag Sale Market Share by Application (2019-2024)
- 2.5.2 Global Trolley Luggage Bag Revenue and Market Share by Application (2019-2024)
 - 2.5.3 Global Trolley Luggage Bag Sale Price by Application (2019-2024)



3 GLOBAL TROLLEY LUGGAGE BAG BY COMPANY

- 3.1 Global Trolley Luggage Bag Breakdown Data by Company
 - 3.1.1 Global Trolley Luggage Bag Annual Sales by Company (2019-2024)
 - 3.1.2 Global Trolley Luggage Bag Sales Market Share by Company (2019-2024)
- 3.2 Global Trolley Luggage Bag Annual Revenue by Company (2019-2024)
 - 3.2.1 Global Trolley Luggage Bag Revenue by Company (2019-2024)
 - 3.2.2 Global Trolley Luggage Bag Revenue Market Share by Company (2019-2024)
- 3.3 Global Trolley Luggage Bag Sale Price by Company
- 3.4 Key Manufacturers Trolley Luggage Bag Producing Area Distribution, Sales Area, Product Type
 - 3.4.1 Key Manufacturers Trolley Luggage Bag Product Location Distribution
 - 3.4.2 Players Trolley Luggage Bag Products Offered
- 3.5 Market Concentration Rate Analysis
 - 3.5.1 Competition Landscape Analysis
 - 3.5.2 Concentration Ratio (CR3, CR5 and CR10) & (2019-2024)
- 3.6 New Products and Potential Entrants
- 3.7 Mergers & Acquisitions, Expansion

4 WORLD HISTORIC REVIEW FOR TROLLEY LUGGAGE BAG BY GEOGRAPHIC REGION

- 4.1 World Historic Trolley Luggage Bag Market Size by Geographic Region (2019-2024)
- 4.1.1 Global Trolley Luggage Bag Annual Sales by Geographic Region (2019-2024)
- 4.1.2 Global Trolley Luggage Bag Annual Revenue by Geographic Region (2019-2024)
- 4.2 World Historic Trolley Luggage Bag Market Size by Country/Region (2019-2024)
- 4.2.1 Global Trolley Luggage Bag Annual Sales by Country/Region (2019-2024)
- 4.2.2 Global Trolley Luggage Bag Annual Revenue by Country/Region (2019-2024)
- 4.3 Americas Trolley Luggage Bag Sales Growth
- 4.4 APAC Trolley Luggage Bag Sales Growth
- 4.5 Europe Trolley Luggage Bag Sales Growth
- 4.6 Middle East & Africa Trolley Luggage Bag Sales Growth

5 AMERICAS

- 5.1 Americas Trolley Luggage Bag Sales by Country
- 5.1.1 Americas Trolley Luggage Bag Sales by Country (2019-2024)
- 5.1.2 Americas Trolley Luggage Bag Revenue by Country (2019-2024)



- 5.2 Americas Trolley Luggage Bag Sales by Type
- 5.3 Americas Trolley Luggage Bag Sales by Application
- 5.4 United States
- 5.5 Canada
- 5.6 Mexico
- 5.7 Brazil

6 APAC

- 6.1 APAC Trolley Luggage Bag Sales by Region
 - 6.1.1 APAC Trolley Luggage Bag Sales by Region (2019-2024)
 - 6.1.2 APAC Trolley Luggage Bag Revenue by Region (2019-2024)
- 6.2 APAC Trolley Luggage Bag Sales by Type
- 6.3 APAC Trolley Luggage Bag Sales by Application
- 6.4 China
- 6.5 Japan
- 6.6 South Korea
- 6.7 Southeast Asia
- 6.8 India
- 6.9 Australia
- 6.10 China Taiwan

7 EUROPE

- 7.1 Europe Trolley Luggage Bag by Country
 - 7.1.1 Europe Trolley Luggage Bag Sales by Country (2019-2024)
 - 7.1.2 Europe Trolley Luggage Bag Revenue by Country (2019-2024)
- 7.2 Europe Trolley Luggage Bag Sales by Type
- 7.3 Europe Trolley Luggage Bag Sales by Application
- 7.4 Germany
- 7.5 France
- 7.6 UK
- 7.7 Italy
- 7.8 Russia

8 MIDDLE EAST & AFRICA

- 8.1 Middle East & Africa Trolley Luggage Bag by Country
 - 8.1.1 Middle East & Africa Trolley Luggage Bag Sales by Country (2019-2024)



- 8.1.2 Middle East & Africa Trolley Luggage Bag Revenue by Country (2019-2024)
- 8.2 Middle East & Africa Trolley Luggage Bag Sales by Type
- 8.3 Middle East & Africa Trolley Luggage Bag Sales by Application
- 8.4 Egypt
- 8.5 South Africa
- 8.6 Israel
- 8.7 Turkey
- 8.8 GCC Countries

9 MARKET DRIVERS, CHALLENGES AND TRENDS

- 9.1 Market Drivers & Growth Opportunities
- 9.2 Market Challenges & Risks
- 9.3 Industry Trends

10 MANUFACTURING COST STRUCTURE ANALYSIS

- 10.1 Raw Material and Suppliers
- 10.2 Manufacturing Cost Structure Analysis of Trolley Luggage Bag
- 10.3 Manufacturing Process Analysis of Trolley Luggage Bag
- 10.4 Industry Chain Structure of Trolley Luggage Bag

11 MARKETING, DISTRIBUTORS AND CUSTOMER

- 11.1 Sales Channel
 - 11.1.1 Direct Channels
 - 11.1.2 Indirect Channels
- 11.2 Trolley Luggage Bag Distributors
- 11.3 Trolley Luggage Bag Customer

12 WORLD FORECAST REVIEW FOR TROLLEY LUGGAGE BAG BY GEOGRAPHIC REGION

- 12.1 Global Trolley Luggage Bag Market Size Forecast by Region
 - 12.1.1 Global Trolley Luggage Bag Forecast by Region (2025-2030)
 - 12.1.2 Global Trolley Luggage Bag Annual Revenue Forecast by Region (2025-2030)
- 12.2 Americas Forecast by Country
- 12.3 APAC Forecast by Region
- 12.4 Europe Forecast by Country



- 12.5 Middle East & Africa Forecast by Country
- 12.6 Global Trolley Luggage Bag Forecast by Type
- 12.7 Global Trolley Luggage Bag Forecast by Application

13 KEY PLAYERS ANALYSIS

- 13.1 Samsonite
 - 13.1.1 Samsonite Company Information
 - 13.1.2 Samsonite Trolley Luggage Bag Product Portfolios and Specifications
- 13.1.3 Samsonite Trolley Luggage Bag Sales, Revenue, Price and Gross Margin (2019-2024)
 - 13.1.4 Samsonite Main Business Overview
 - 13.1.5 Samsonite Latest Developments
- 13.2 VIP Industries
 - 13.2.1 VIP Industries Company Information
- 13.2.2 VIP Industries Trolley Luggage Bag Product Portfolios and Specifications
- 13.2.3 VIP Industries Trolley Luggage Bag Sales, Revenue, Price and Gross Margin (2019-2024)
 - 13.2.4 VIP Industries Main Business Overview
 - 13.2.5 VIP Industries Latest Developments
- 13.3 VF Corporation
 - 13.3.1 VF Corporation Company Information
 - 13.3.2 VF Corporation Trolley Luggage Bag Product Portfolios and Specifications
- 13.3.3 VF Corporation Trolley Luggage Bag Sales, Revenue, Price and Gross Margin (2019-2024)
 - 13.3.4 VF Corporation Main Business Overview
 - 13.3.5 VF Corporation Latest Developments
- 13.4 Delsey
 - 13.4.1 Delsey Company Information
 - 13.4.2 Delsey Trolley Luggage Bag Product Portfolios and Specifications
- 13.4.3 Delsey Trolley Luggage Bag Sales, Revenue, Price and Gross Margin (2019-2024)
 - 13.4.4 Delsey Main Business Overview
 - 13.4.5 Delsey Latest Developments
- 13.5 Briggs & Riley
 - 13.5.1 Briggs & Riley Company Information
 - 13.5.2 Briggs & Riley Trolley Luggage Bag Product Portfolios and Specifications
- 13.5.3 Briggs & Riley Trolley Luggage Bag Sales, Revenue, Price and Gross Margin (2019-2024)



- 13.5.4 Briggs & Riley Main Business Overview
- 13.5.5 Briggs & Riley Latest Developments
- 13.6 Rimowa
 - 13.6.1 Rimowa Company Information
 - 13.6.2 Rimowa Trolley Luggage Bag Product Portfolios and Specifications
- 13.6.3 Rimowa Trolley Luggage Bag Sales, Revenue, Price and Gross Margin (2019-2024)
 - 13.6.4 Rimowa Main Business Overview
 - 13.6.5 Rimowa Latest Developments
- 13.7 Travelpro
- 13.7.1 Travelpro Company Information
- 13.7.2 Travelpro Trolley Luggage Bag Product Portfolios and Specifications
- 13.7.3 Travelpro Trolley Luggage Bag Sales, Revenue, Price and Gross Margin (2019-2024)
 - 13.7.4 Travelpro Main Business Overview
 - 13.7.5 Travelpro Latest Developments
- 13.8 Tommy Hilfiger
 - 13.8.1 Tommy Hilfiger Company Information
 - 13.8.2 Tommy Hilfiger Trolley Luggage Bag Product Portfolios and Specifications
- 13.8.3 Tommy Hilfiger Trolley Luggage Bag Sales, Revenue, Price and Gross Margin (2019-2024)
 - 13.8.4 Tommy Hilfiger Main Business Overview
 - 13.8.5 Tommy Hilfiger Latest Developments
- 13.9 Victorinox
 - 13.9.1 Victorinox Company Information
 - 13.9.2 Victorinox Trolley Luggage Bag Product Portfolios and Specifications
- 13.9.3 Victorinox Trolley Luggage Bag Sales, Revenue, Price and Gross Margin (2019-2024)
 - 13.9.4 Victorinox Main Business Overview
 - 13.9.5 Victorinox Latest Developments
- 13.10 Olympia
 - 13.10.1 Olympia Company Information
 - 13.10.2 Olympia Trolley Luggage Bag Product Portfolios and Specifications
- 13.10.3 Olympia Trolley Luggage Bag Sales, Revenue, Price and Gross Margin (2019-2024)
 - 13.10.4 Olympia Main Business Overview
 - 13.10.5 Olympia Latest Developments
- 13.11 Fox Luggage
 - 13.11.1 Fox Luggage Company Information



- 13.11.2 Fox Luggage Trolley Luggage Bag Product Portfolios and Specifications
- 13.11.3 Fox Luggage Trolley Luggage Bag Sales, Revenue, Price and Gross Margin (2019-2024)
 - 13.11.4 Fox Luggage Main Business Overview
 - 13.11.5 Fox Luggage Latest Developments
- 13.12 Skyway
 - 13.12.1 Skyway Company Information
 - 13.12.2 Skyway Trolley Luggage Bag Product Portfolios and Specifications
- 13.12.3 Skyway Trolley Luggage Bag Sales, Revenue, Price and Gross Margin (2019-2024)
 - 13.12.4 Skyway Main Business Overview
 - 13.12.5 Skyway Latest Developments
- 13.13 Traveler's Choice
 - 13.13.1 Traveler's Choice Company Information
 - 13.13.2 Traveler's Choice Trolley Luggage Bag Product Portfolios and Specifications
- 13.13.3 Traveler's Choice Trolley Luggage Bag Sales, Revenue, Price and Gross Margin (2019-2024)
 - 13.13.4 Traveler's Choice Main Business Overview
 - 13.13.5 Traveler's Choice Latest Developments
- 13.14 ACE
 - 13.14.1 ACE Company Information
 - 13.14.2 ACE Trolley Luggage Bag Product Portfolios and Specifications
- 13.14.3 ACE Trolley Luggage Bag Sales, Revenue, Price and Gross Margin (2019-2024)
 - 13.14.4 ACE Main Business Overview
 - 13.14.5 ACE Latest Developments
- 13.15 Diplomat
 - 13.15.1 Diplomat Company Information
 - 13.15.2 Diplomat Trolley Luggage Bag Product Portfolios and Specifications
- 13.15.3 Diplomat Trolley Luggage Bag Sales, Revenue, Price and Gross Margin (2019-2024)
 - 13.15.4 Diplomat Main Business Overview
 - 13.15.5 Diplomat Latest Developments
- **13.16 EMINENT**
 - 13.16.1 EMINENT Company Information
 - 13.16.2 EMINENT Trolley Luggage Bag Product Portfolios and Specifications
- 13.16.3 EMINENT Trolley Luggage Bag Sales, Revenue, Price and Gross Margin (2019-2024)
 - 13.16.4 EMINENT Main Business Overview



13.16.5 EMINENT Latest Developments

13.17 Trunki

- 13.17.1 Trunki Company Information
- 13.17.2 Trunki Trolley Luggage Bag Product Portfolios and Specifications
- 13.17.3 Trunki Trolley Luggage Bag Sales, Revenue, Price and Gross Margin (2019-2024)
 - 13.17.4 Trunki Main Business Overview
 - 13.17.5 Trunki Latest Developments
- **13.18 HANKE**
 - 13.18.1 HANKE Company Information
 - 13.18.2 HANKE Trolley Luggage Bag Product Portfolios and Specifications
- 13.18.3 HANKE Trolley Luggage Bag Sales, Revenue, Price and Gross Margin (2019-2024)
 - 13.18.4 HANKE Main Business Overview
 - 13.18.5 HANKE Latest Developments
- 13.19 Eagle Creek
 - 13.19.1 Eagle Creek Company Information
 - 13.19.2 Eagle Creek Trolley Luggage Bag Product Portfolios and Specifications
- 13.19.3 Eagle Creek Trolley Luggage Bag Sales, Revenue, Price and Gross Margin (2019-2024)
 - 13.19.4 Eagle Creek Main Business Overview
 - 13.19.5 Eagle Creek Latest Developments
- 13.20 CROWN
 - 13.20.1 CROWN Company Information
 - 13.20.2 CROWN Trolley Luggage Bag Product Portfolios and Specifications
- 13.20.3 CROWN Trolley Luggage Bag Sales, Revenue, Price and Gross Margin (2019-2024)
 - 13.20.4 CROWN Main Business Overview
 - 13.20.5 CROWN Latest Developments
- 13.21 LVMH
 - 13.21.1 LVMH Company Information
 - 13.21.2 LVMH Trolley Luggage Bag Product Portfolios and Specifications
- 13.21.3 LVMH Trolley Luggage Bag Sales, Revenue, Price and Gross Margin (2019-2024)
 - 13.21.4 LVMH Main Business Overview
 - 13.21.5 LVMH Latest Developments
- 13.22 Deuter Sport
 - 13.22.1 Deuter Sport Company Information
 - 13.22.2 Deuter Sport Trolley Luggage Bag Product Portfolios and Specifications



- 13.22.3 Deuter Sport Trolley Luggage Bag Sales, Revenue, Price and Gross Margin (2019-2024)
 - 13.22.4 Deuter Sport Main Business Overview
 - 13.22.5 Deuter Sport Latest Developments
- 13.23 Fenix Outdoor
 - 13.23.1 Fenix Outdoor Company Information
 - 13.23.2 Fenix Outdoor Trolley Luggage Bag Product Portfolios and Specifications
- 13.23.3 Fenix Outdoor Trolley Luggage Bag Sales, Revenue, Price and Gross Margin (2019-2024)
 - 13.23.4 Fenix Outdoor Main Business Overview
 - 13.23.5 Fenix Outdoor Latest Developments
- 13.24 Herm?s
 - 13.24.1 Herm?s Company Information
 - 13.24.2 Herm?s Trolley Luggage Bag Product Portfolios and Specifications
- 13.24.3 Herm?s Trolley Luggage Bag Sales, Revenue, Price and Gross Margin (2019-2024)
 - 13.24.4 Herm?s Main Business Overview
 - 13.24.5 Herm?s Latest Developments

14 RESEARCH FINDINGS AND CONCLUSION



List Of Tables

LIST OF TABLES

- Table 1. Trolley Luggage Bag Annual Sales CAGR by Geographic Region (2019, 2023 & 2030) & (\$ millions)
- Table 2. Trolley Luggage Bag Annual Sales CAGR by Country/Region (2019, 2023 & 2030) & (\$ millions)
- Table 3. Major Players of Hardside
- Table 4. Major Players of Softside
- Table 5. Global Trolley Luggage Bag Sales by Type (2019-2024) & (K Units)
- Table 6. Global Trolley Luggage Bag Sales Market Share by Type (2019-2024)
- Table 7. Global Trolley Luggage Bag Revenue by Type (2019-2024) & (\$ million)
- Table 8. Global Trolley Luggage Bag Revenue Market Share by Type (2019-2024)
- Table 9. Global Trolley Luggage Bag Sale Price by Type (2019-2024) & (US\$/Unit)
- Table 10. Global Trolley Luggage Bag Sales by Application (2019-2024) & (K Units)
- Table 11. Global Trolley Luggage Bag Sales Market Share by Application (2019-2024)
- Table 12. Global Trolley Luggage Bag Revenue by Application (2019-2024)
- Table 13. Global Trolley Luggage Bag Revenue Market Share by Application (2019-2024)
- Table 14. Global Trolley Luggage Bag Sale Price by Application (2019-2024) & (US\$/Unit)
- Table 15. Global Trolley Luggage Bag Sales by Company (2019-2024) & (K Units)
- Table 16. Global Trolley Luggage Bag Sales Market Share by Company (2019-2024)
- Table 17. Global Trolley Luggage Bag Revenue by Company (2019-2024) (\$ Millions)
- Table 18. Global Trolley Luggage Bag Revenue Market Share by Company (2019-2024)
- Table 19. Global Trolley Luggage Bag Sale Price by Company (2019-2024) & (US\$/Unit)
- Table 20. Key Manufacturers Trolley Luggage Bag Producing Area Distribution and Sales Area
- Table 21. Players Trolley Luggage Bag Products Offered
- Table 22. Trolley Luggage Bag Concentration Ratio (CR3, CR5 and CR10) & (2019-2024)
- Table 23. New Products and Potential Entrants
- Table 24. Mergers & Acquisitions, Expansion
- Table 25. Global Trolley Luggage Bag Sales by Geographic Region (2019-2024) & (K Units)
- Table 26. Global Trolley Luggage Bag Sales Market Share Geographic Region



(2019-2024)

Table 27. Global Trolley Luggage Bag Revenue by Geographic Region (2019-2024) & (\$ millions)

Table 28. Global Trolley Luggage Bag Revenue Market Share by Geographic Region (2019-2024)

Table 29. Global Trolley Luggage Bag Sales by Country/Region (2019-2024) & (K Units)

Table 30. Global Trolley Luggage Bag Sales Market Share by Country/Region (2019-2024)

Table 31. Global Trolley Luggage Bag Revenue by Country/Region (2019-2024) & (\$ millions)

Table 32. Global Trolley Luggage Bag Revenue Market Share by Country/Region (2019-2024)

Table 33. Americas Trolley Luggage Bag Sales by Country (2019-2024) & (K Units)

Table 34. Americas Trolley Luggage Bag Sales Market Share by Country (2019-2024)

Table 35. Americas Trolley Luggage Bag Revenue by Country (2019-2024) & (\$ Millions)

Table 36. Americas Trolley Luggage Bag Revenue Market Share by Country (2019-2024)

Table 37. Americas Trolley Luggage Bag Sales by Type (2019-2024) & (K Units)

Table 38. Americas Trolley Luggage Bag Sales by Application (2019-2024) & (K Units)

Table 39. APAC Trolley Luggage Bag Sales by Region (2019-2024) & (K Units)

Table 40. APAC Trolley Luggage Bag Sales Market Share by Region (2019-2024)

Table 41. APAC Trolley Luggage Bag Revenue by Region (2019-2024) & (\$ Millions)

Table 42. APAC Trolley Luggage Bag Revenue Market Share by Region (2019-2024)

Table 43. APAC Trolley Luggage Bag Sales by Type (2019-2024) & (K Units)

Table 44. APAC Trolley Luggage Bag Sales by Application (2019-2024) & (K Units)

Table 45. Europe Trolley Luggage Bag Sales by Country (2019-2024) & (K Units)

Table 46. Europe Trolley Luggage Bag Sales Market Share by Country (2019-2024)

Table 47. Europe Trolley Luggage Bag Revenue by Country (2019-2024) & (\$ Millions)

Table 48. Europe Trolley Luggage Bag Revenue Market Share by Country (2019-2024)

Table 49. Europe Trolley Luggage Bag Sales by Type (2019-2024) & (K Units)

Table 50. Europe Trolley Luggage Bag Sales by Application (2019-2024) & (K Units)

Table 51. Middle East & Africa Trolley Luggage Bag Sales by Country (2019-2024) & (K Units)

Table 52. Middle East & Africa Trolley Luggage Bag Sales Market Share by Country (2019-2024)

Table 53. Middle East & Africa Trolley Luggage Bag Revenue by Country (2019-2024) & (\$ Millions)



- Table 54. Middle East & Africa Trolley Luggage Bag Revenue Market Share by Country (2019-2024)
- Table 55. Middle East & Africa Trolley Luggage Bag Sales by Type (2019-2024) & (K Units)
- Table 56. Middle East & Africa Trolley Luggage Bag Sales by Application (2019-2024) & (K Units)
- Table 57. Key Market Drivers & Growth Opportunities of Trolley Luggage Bag
- Table 58. Key Market Challenges & Risks of Trolley Luggage Bag
- Table 59. Key Industry Trends of Trolley Luggage Bag
- Table 60. Trolley Luggage Bag Raw Material
- Table 61. Key Suppliers of Raw Materials
- Table 62. Trolley Luggage Bag Distributors List
- Table 63. Trolley Luggage Bag Customer List
- Table 64. Global Trolley Luggage Bag Sales Forecast by Region (2025-2030) & (K Units)
- Table 65. Global Trolley Luggage Bag Revenue Forecast by Region (2025-2030) & (\$ millions)
- Table 66. Americas Trolley Luggage Bag Sales Forecast by Country (2025-2030) & (K Units)
- Table 67. Americas Trolley Luggage Bag Revenue Forecast by Country (2025-2030) & (\$ millions)
- Table 68. APAC Trolley Luggage Bag Sales Forecast by Region (2025-2030) & (K Units)
- Table 69. APAC Trolley Luggage Bag Revenue Forecast by Region (2025-2030) & (\$ millions)
- Table 70. Europe Trolley Luggage Bag Sales Forecast by Country (2025-2030) & (K Units)
- Table 71. Europe Trolley Luggage Bag Revenue Forecast by Country (2025-2030) & (\$ millions)
- Table 72. Middle East & Africa Trolley Luggage Bag Sales Forecast by Country (2025-2030) & (K Units)
- Table 73. Middle East & Africa Trolley Luggage Bag Revenue Forecast by Country (2025-2030) & (\$ millions)
- Table 74. Global Trolley Luggage Bag Sales Forecast by Type (2025-2030) & (K Units)
- Table 75. Global Trolley Luggage Bag Revenue Forecast by Type (2025-2030) & (\$ Millions)
- Table 76. Global Trolley Luggage Bag Sales Forecast by Application (2025-2030) & (K Units)
- Table 77. Global Trolley Luggage Bag Revenue Forecast by Application (2025-2030) &



(\$ Millions)

Table 78. Samsonite Basic Information, Trolley Luggage Bag Manufacturing Base, Sales Area and Its Competitors

Table 79. Samsonite Trolley Luggage Bag Product Portfolios and Specifications

Table 80. Samsonite Trolley Luggage Bag Sales (K Units), Revenue (\$ Million), Price (US\$/Unit) and Gross Margin (2019-2024)

Table 81. Samsonite Main Business

Table 82. Samsonite Latest Developments

Table 83. VIP Industries Basic Information, Trolley Luggage Bag Manufacturing Base, Sales Area and Its Competitors

Table 84. VIP Industries Trolley Luggage Bag Product Portfolios and Specifications

Table 85. VIP Industries Trolley Luggage Bag Sales (K Units), Revenue (\$ Million),

Price (US\$/Unit) and Gross Margin (2019-2024)

Table 86. VIP Industries Main Business

Table 87. VIP Industries Latest Developments

Table 88. VF Corporation Basic Information, Trolley Luggage Bag Manufacturing Base,

Sales Area and Its Competitors

Table 89. VF Corporation Trolley Luggage Bag Product Portfolios and Specifications

Table 90. VF Corporation Trolley Luggage Bag Sales (K Units), Revenue (\$ Million),

Price (US\$/Unit) and Gross Margin (2019-2024)

Table 91. VF Corporation Main Business

Table 92. VF Corporation Latest Developments

Table 93. Delsey Basic Information, Trolley Luggage Bag Manufacturing Base, Sales Area and Its Competitors

Table 94. Delsey Trolley Luggage Bag Product Portfolios and Specifications

Table 95. Delsey Trolley Luggage Bag Sales (K Units), Revenue (\$ Million), Price (US\$/Unit) and Gross Margin (2019-2024)

Table 96. Delsey Main Business

Table 97. Delsey Latest Developments

Table 98. Briggs & Riley Basic Information, Trolley Luggage Bag Manufacturing Base,

Sales Area and Its Competitors

Table 99. Briggs & Riley Trolley Luggage Bag Product Portfolios and Specifications

Table 100. Briggs & Riley Trolley Luggage Bag Sales (K Units), Revenue (\$ Million),

Price (US\$/Unit) and Gross Margin (2019-2024)

Table 101. Briggs & Riley Main Business

Table 102. Briggs & Riley Latest Developments

Table 103. Rimowa Basic Information, Trolley Luggage Bag Manufacturing Base, Sales Area and Its Competitors

Table 104. Rimowa Trolley Luggage Bag Product Portfolios and Specifications



Table 105. Rimowa Trolley Luggage Bag Sales (K Units), Revenue (\$ Million), Price (US\$/Unit) and Gross Margin (2019-2024)

Table 106. Rimowa Main Business

Table 107. Rimowa Latest Developments

Table 108. Travelpro Basic Information, Trolley Luggage Bag Manufacturing Base,

Sales Area and Its Competitors

Table 109. Travelpro Trolley Luggage Bag Product Portfolios and Specifications

Table 110. Travelpro Trolley Luggage Bag Sales (K Units), Revenue (\$ Million), Price (US\$/Unit) and Gross Margin (2019-2024)

Table 111. Travelpro Main Business

Table 112. Travelpro Latest Developments

Table 113. Tommy Hilfiger Basic Information, Trolley Luggage Bag Manufacturing Base,

Sales Area and Its Competitors

Table 114. Tommy Hilfiger Trolley Luggage Bag Product Portfolios and Specifications

Table 115. Tommy Hilfiger Trolley Luggage Bag Sales (K Units), Revenue (\$ Million),

Price (US\$/Unit) and Gross Margin (2019-2024)

Table 116. Tommy Hilfiger Main Business

Table 117. Tommy Hilfiger Latest Developments

Table 118. Victorinox Basic Information, Trolley Luggage Bag Manufacturing Base,

Sales Area and Its Competitors

Table 119. Victorinox Trolley Luggage Bag Product Portfolios and Specifications

Table 120. Victorinox Trolley Luggage Bag Sales (K Units), Revenue (\$ Million), Price

(US\$/Unit) and Gross Margin (2019-2024)

Table 121. Victorinox Main Business

Table 122. Victorinox Latest Developments

Table 123. Olympia Basic Information, Trolley Luggage Bag Manufacturing Base, Sales

Area and Its Competitors

Table 124. Olympia Trolley Luggage Bag Product Portfolios and Specifications

Table 125. Olympia Trolley Luggage Bag Sales (K Units), Revenue (\$ Million), Price

(US\$/Unit) and Gross Margin (2019-2024)

Table 126. Olympia Main Business

Table 127. Olympia Latest Developments

Table 128. Fox Luggage Basic Information, Trolley Luggage Bag Manufacturing Base,

Sales Area and Its Competitors

Table 129. Fox Luggage Trolley Luggage Bag Product Portfolios and Specifications

Table 130. Fox Luggage Trolley Luggage Bag Sales (K Units), Revenue (\$ Million),

Price (US\$/Unit) and Gross Margin (2019-2024)

Table 131. Fox Luggage Main Business

Table 132. Fox Luggage Latest Developments



Table 133. Skyway Basic Information, Trolley Luggage Bag Manufacturing Base, Sales Area and Its Competitors

Table 134. Skyway Trolley Luggage Bag Product Portfolios and Specifications

Table 135. Skyway Trolley Luggage Bag Sales (K Units), Revenue (\$ Million), Price (US\$/Unit) and Gross Margin (2019-2024)

Table 136. Skyway Main Business

Table 137. Skyway Latest Developments

Table 138. Traveler's Choice Basic Information, Trolley Luggage Bag Manufacturing

Base, Sales Area and Its Competitors

Table 139. Traveler's Choice Trolley Luggage Bag Product Portfolios and Specifications

Table 140. Traveler's Choice Trolley Luggage Bag Sales (K Units), Revenue (\$ Million),

Price (US\$/Unit) and Gross Margin (2019-2024)

Table 141. Traveler's Choice Main Business

Table 142. Traveler's Choice Latest Developments

Table 143. ACE Basic Information, Trolley Luggage Bag Manufacturing Base, Sales Area and Its Competitors

Table 144. ACE Trolley Luggage Bag Product Portfolios and Specifications

Table 145. ACE Trolley Luggage Bag Sales (K Units), Revenue (\$ Million), Price

(US\$/Unit) and Gross Margin (2019-2024)

Table 146. ACE Main Business

Table 147. ACE Latest Developments

Table 148. Diplomat Basic Information, Trolley Luggage Bag Manufacturing Base, Sales Area and Its Competitors

Table 149. Diplomat Trolley Luggage Bag Product Portfolios and Specifications

Table 150. Diplomat Trolley Luggage Bag Sales (K Units), Revenue (\$ Million), Price

(US\$/Unit) and Gross Margin (2019-2024)

Table 151. Diplomat Main Business

Table 152. Diplomat Latest Developments

Table 153. EMINENT Basic Information, Trolley Luggage Bag Manufacturing Base,

Sales Area and Its Competitors

Table 154. EMINENT Trolley Luggage Bag Product Portfolios and Specifications

Table 155. EMINENT Trolley Luggage Bag Sales (K Units), Revenue (\$ Million), Price

(US\$/Unit) and Gross Margin (2019-2024)

Table 156. EMINENT Main Business

Table 157. EMINENT Latest Developments

Table 158. Trunki Basic Information, Trolley Luggage Bag Manufacturing Base, Sales Area and Its Competitors

Table 159. Trunki Trolley Luggage Bag Product Portfolios and Specifications



Table 160. Trunki Trolley Luggage Bag Sales (K Units), Revenue (\$ Million), Price (US\$/Unit) and Gross Margin (2019-2024)

Table 161. Trunki Main Business

Table 162. Trunki Latest Developments

Table 163. HANKE Basic Information, Trolley Luggage Bag Manufacturing Base, Sales Area and Its Competitors

Table 164. HANKE Trolley Luggage Bag Product Portfolios and Specifications

Table 165. HANKE Trolley Luggage Bag Sales (K Units), Revenue (\$ Million), Price

(US\$/Unit) and Gross Margin (2019-2024)

Table 166. HANKE Main Business

Table 167. HANKE Latest Developments

Table 168. Eagle Creek Basic Information, Trolley Luggage Bag Manufacturing Base,

Sales Area and Its Competitors

Table 169. Eagle Creek Trolley Luggage Bag Product Portfolios and Specifications

Table 170. Eagle Creek Trolley Luggage Bag Sales (K Units), Revenue (\$ Million), Price (US\$/Unit) and Gross Margin (2019-2024)

Table 171. Eagle Creek Main Business

Table 172. Eagle Creek Latest Developments

Table 173. CROWN Basic Information, Trolley Luggage Bag Manufacturing Base, Sales Area and Its Competitors

Table 174. CROWN Trolley Luggage Bag Product Portfolios and Specifications

Table 175. CROWN Trolley Luggage Bag Sales (K Units), Revenue (\$ Million), Price (US\$/Unit) and Gross Margin (2019-2024)

Table 176. CROWN Main Business

Table 177. CROWN Latest Developments

Table 178. LVMH Basic Information, Trolley Luggage Bag Manufacturing Base, Sales Area and Its Competitors

Table 179. LVMH Trolley Luggage Bag Product Portfolios and Specifications

Table 180. LVMH Trolley Luggage Bag Sales (K Units), Revenue (\$ Million), Price (US\$/Unit) and Gross Margin (2019-2024)

Table 181. LVMH Main Business

Table 182. LVMH Latest Developments

Table 183. Deuter Sport Basic Information, Trolley Luggage Bag Manufacturing Base,

Sales Area and Its Competitors

Table 184. Deuter Sport Trolley Luggage Bag Product Portfolios and Specifications

Table 185. Deuter Sport Trolley Luggage Bag Sales (K Units), Revenue (\$ Million),

Price (US\$/Unit) and Gross Margin (2019-2024)

Table 186. Deuter Sport Main Business

Table 187. Deuter Sport Latest Developments



Table 188. Fenix Outdoor Basic Information, Trolley Luggage Bag Manufacturing Base, Sales Area and Its Competitors

Table 189. Fenix Outdoor Trolley Luggage Bag Product Portfolios and Specifications

Table 190. Fenix Outdoor Trolley Luggage Bag Sales (K Units), Revenue (\$ Million),

Price (US\$/Unit) and Gross Margin (2019-2024)

Table 191. Fenix Outdoor Main Business

Table 192. Fenix Outdoor Latest Developments

Table 193. Herm?s Basic Information, Trolley Luggage Bag Manufacturing Base, Sales Area and Its Competitors

Table 194. Herm?s Trolley Luggage Bag Product Portfolios and Specifications

Table 195. Herm?s Trolley Luggage Bag Sales (K Units), Revenue (\$ Million), Price

(US\$/Unit) and Gross Margin (2019-2024)

Table 196. Herm?s Main Business

Table 197. Herm?s Latest Developments



List Of Figures

LIST OF FIGURES

- Figure 1. Picture of Trolley Luggage Bag
- Figure 2. Trolley Luggage Bag Report Years Considered
- Figure 3. Research Objectives
- Figure 4. Research Methodology
- Figure 5. Research Process and Data Source
- Figure 6. Global Trolley Luggage Bag Sales Growth Rate 2019-2030 (K Units)
- Figure 7. Global Trolley Luggage Bag Revenue Growth Rate 2019-2030 (\$ Millions)
- Figure 8. Trolley Luggage Bag Sales by Region (2019, 2023 & 2030) & (\$ Millions)
- Figure 9. Product Picture of Hardside
- Figure 10. Product Picture of Softside
- Figure 11. Global Trolley Luggage Bag Sales Market Share by Type in 2023
- Figure 12. Global Trolley Luggage Bag Revenue Market Share by Type (2019-2024)
- Figure 13. Trolley Luggage Bag Consumed in Specialist Retailers
- Figure 14. Global Trolley Luggage Bag Market: Specialist Retailers (2019-2024) & (K Units)
- Figure 15. Trolley Luggage Bag Consumed in Hypermarkets
- Figure 16. Global Trolley Luggage Bag Market: Hypermarkets (2019-2024) & (K Units)
- Figure 17. Trolley Luggage Bag Consumed in E-Commerce
- Figure 18. Global Trolley Luggage Bag Market: E-Commerce (2019-2024) & (K Units)
- Figure 19. Trolley Luggage Bag Consumed in Others
- Figure 20. Global Trolley Luggage Bag Market: Others (2019-2024) & (K Units)
- Figure 21. Global Trolley Luggage Bag Sales Market Share by Application (2023)
- Figure 22. Global Trolley Luggage Bag Revenue Market Share by Application in 2023
- Figure 23. Trolley Luggage Bag Sales Market by Company in 2023 (K Units)
- Figure 24. Global Trolley Luggage Bag Sales Market Share by Company in 2023
- Figure 25. Trolley Luggage Bag Revenue Market by Company in 2023 (\$ Million)
- Figure 26. Global Trolley Luggage Bag Revenue Market Share by Company in 2023
- Figure 27. Global Trolley Luggage Bag Sales Market Share by Geographic Region (2019-2024)
- Figure 28. Global Trolley Luggage Bag Revenue Market Share by Geographic Region in 2023
- Figure 29. Americas Trolley Luggage Bag Sales 2019-2024 (K Units)
- Figure 30. Americas Trolley Luggage Bag Revenue 2019-2024 (\$ Millions)
- Figure 31. APAC Trolley Luggage Bag Sales 2019-2024 (K Units)
- Figure 32. APAC Trolley Luggage Bag Revenue 2019-2024 (\$ Millions)



- Figure 33. Europe Trolley Luggage Bag Sales 2019-2024 (K Units)
- Figure 34. Europe Trolley Luggage Bag Revenue 2019-2024 (\$ Millions)
- Figure 35. Middle East & Africa Trolley Luggage Bag Sales 2019-2024 (K Units)
- Figure 36. Middle East & Africa Trolley Luggage Bag Revenue 2019-2024 (\$ Millions)
- Figure 37. Americas Trolley Luggage Bag Sales Market Share by Country in 2023
- Figure 38. Americas Trolley Luggage Bag Revenue Market Share by Country in 2023
- Figure 39. Americas Trolley Luggage Bag Sales Market Share by Type (2019-2024)
- Figure 40. Americas Trolley Luggage Bag Sales Market Share by Application (2019-2024)
- Figure 41. United States Trolley Luggage Bag Revenue Growth 2019-2024 (\$ Millions)
- Figure 42. Canada Trolley Luggage Bag Revenue Growth 2019-2024 (\$ Millions)
- Figure 43. Mexico Trolley Luggage Bag Revenue Growth 2019-2024 (\$ Millions)
- Figure 44. Brazil Trolley Luggage Bag Revenue Growth 2019-2024 (\$ Millions)
- Figure 45. APAC Trolley Luggage Bag Sales Market Share by Region in 2023
- Figure 46. APAC Trolley Luggage Bag Revenue Market Share by Regions in 2023
- Figure 47. APAC Trolley Luggage Bag Sales Market Share by Type (2019-2024)
- Figure 48. APAC Trolley Luggage Bag Sales Market Share by Application (2019-2024)
- Figure 49. China Trolley Luggage Bag Revenue Growth 2019-2024 (\$ Millions)
- Figure 50. Japan Trolley Luggage Bag Revenue Growth 2019-2024 (\$ Millions)
- Figure 51. South Korea Trolley Luggage Bag Revenue Growth 2019-2024 (\$ Millions)
- Figure 52. Southeast Asia Trolley Luggage Bag Revenue Growth 2019-2024 (\$ Millions)
- Figure 53. India Trolley Luggage Bag Revenue Growth 2019-2024 (\$ Millions)
- Figure 54. Australia Trolley Luggage Bag Revenue Growth 2019-2024 (\$ Millions)
- Figure 55. China Taiwan Trolley Luggage Bag Revenue Growth 2019-2024 (\$ Millions)
- Figure 56. Europe Trolley Luggage Bag Sales Market Share by Country in 2023
- Figure 57. Europe Trolley Luggage Bag Revenue Market Share by Country in 2023
- Figure 58. Europe Trolley Luggage Bag Sales Market Share by Type (2019-2024)
- Figure 59. Europe Trolley Luggage Bag Sales Market Share by Application (2019-2024)
- Figure 60. Germany Trolley Luggage Bag Revenue Growth 2019-2024 (\$ Millions)
- Figure 61. France Trolley Luggage Bag Revenue Growth 2019-2024 (\$ Millions)
- Figure 62. UK Trolley Luggage Bag Revenue Growth 2019-2024 (\$ Millions)
- Figure 63. Italy Trolley Luggage Bag Revenue Growth 2019-2024 (\$ Millions)
- Figure 64. Russia Trolley Luggage Bag Revenue Growth 2019-2024 (\$ Millions)
- Figure 65. Middle East & Africa Trolley Luggage Bag Sales Market Share by Country in 2023
- Figure 66. Middle East & Africa Trolley Luggage Bag Revenue Market Share by Country in 2023
- Figure 67. Middle East & Africa Trolley Luggage Bag Sales Market Share by Type (2019-2024)



- Figure 68. Middle East & Africa Trolley Luggage Bag Sales Market Share by Application (2019-2024)
- Figure 69. Egypt Trolley Luggage Bag Revenue Growth 2019-2024 (\$ Millions)
- Figure 70. South Africa Trolley Luggage Bag Revenue Growth 2019-2024 (\$ Millions)
- Figure 71. Israel Trolley Luggage Bag Revenue Growth 2019-2024 (\$ Millions)
- Figure 72. Turkey Trolley Luggage Bag Revenue Growth 2019-2024 (\$ Millions)
- Figure 73. GCC Country Trolley Luggage Bag Revenue Growth 2019-2024 (\$ Millions)
- Figure 74. Manufacturing Cost Structure Analysis of Trolley Luggage Bag in 2023
- Figure 75. Manufacturing Process Analysis of Trolley Luggage Bag
- Figure 76. Industry Chain Structure of Trolley Luggage Bag
- Figure 77. Channels of Distribution
- Figure 78. Global Trolley Luggage Bag Sales Market Forecast by Region (2025-2030)
- Figure 79. Global Trolley Luggage Bag Revenue Market Share Forecast by Region (2025-2030)
- Figure 80. Global Trolley Luggage Bag Sales Market Share Forecast by Type (2025-2030)
- Figure 81. Global Trolley Luggage Bag Revenue Market Share Forecast by Type (2025-2030)
- Figure 82. Global Trolley Luggage Bag Sales Market Share Forecast by Application (2025-2030)
- Figure 83. Global Trolley Luggage Bag Revenue Market Share Forecast by Application (2025-2030)



I would like to order

Product name: Global Trolley Luggage Bag Market Growth 2024-2030
Product link: https://marketpublishers.com/r/G5F7B5881D61EN.html

Price: US\$ 3,660.00 (Single User License / Electronic Delivery)

If you want to order Corporate License or Hard Copy, please, contact our Customer

Service:

info@marketpublishers.com

Payment

To pay by Credit Card (Visa, MasterCard, American Express, PayPal), please, click button on product page https://marketpublishers.com/r/G5F7B5881D61EN.html

To pay by Wire Transfer, please, fill in your contact details in the form below:

riist name.	
Last name:	
Email:	
Company:	
Address:	
City:	
Zip code:	
Country:	
Tel:	
Fax:	
Your message:	
	**All fields are required
	Custumer signature

Please, note that by ordering from marketpublishers.com you are agreeing to our Terms & Conditions at https://marketpublishers.com/docs/terms.html

To place an order via fax simply print this form, fill in the information below and fax the completed form to +44 20 7900 3970