

Global Trimming Cold Rolled Stainless Steel Market Growth 2023-2029

https://marketpublishers.com/r/G13699C8003BEN.html

Date: November 2023

Pages: 139

Price: US\$ 3,660.00 (Single User License)

ID: G13699C8003BEN

Abstracts

The report requires updating with new data and is sent in 48 hours after order is placed.

According to our LPI (LP Information) latest study, the global Trimming Cold Rolled Stainless Steel market size was valued at US\$ million in 2022. With growing demand in downstream market, the Trimming Cold Rolled Stainless Steel is forecast to a readjusted size of US\$ million by 2029 with a CAGR of % during review period.

The research report highlights the growth potential of the global Trimming Cold Rolled Stainless Steel market. Trimming Cold Rolled Stainless Steel are expected to show stable growth in the future market. However, product differentiation, reducing costs, and supply chain optimization remain crucial for the widespread adoption of Trimming Cold Rolled Stainless Steel. Market players need to invest in research and development, forge strategic partnerships, and align their offerings with evolving consumer preferences to capitalize on the immense opportunities presented by the Trimming Cold Rolled Stainless Steel market.

The trimming cold rolled stainless steel is the steel that has been trimmed and cold rolled. The trimming cold rolled is a process used to process the edges of stainless steel sheets or coils to give them smooth, flat edges. This process can make the edges of stainless steel materials more in line with requirements and improve the appearance quality and processing performance of the product.

The process of trimming cold rolled stainless steels includes cutting, cold-rolling, and edge-trimming. It has the characteristics of smoothness, precise dimensions, and improved material utilization, and should be widely used.



Key Features:

The report on Trimming Cold Rolled Stainless Steel market reflects various aspects and provide valuable insights into the industry.

Market Size and Growth: The research report provide an overview of the current size and growth of the Trimming Cold Rolled Stainless Steel market. It may include historical data, market segmentation by Type (e.g., Stainless Steel Plate, Stainless Steel Sheet), and regional breakdowns.

Market Drivers and Challenges: The report can identify and analyse the factors driving the growth of the Trimming Cold Rolled Stainless Steel market, such as government regulations, environmental concerns, technological advancements, and changing consumer preferences. It can also highlight the challenges faced by the industry, including infrastructure limitations, range anxiety, and high upfront costs.

Competitive Landscape: The research report provides analysis of the competitive landscape within the Trimming Cold Rolled Stainless Steel market. It includes profiles of key players, their market share, strategies, and product offerings. The report can also highlight emerging players and their potential impact on the market.

Technological Developments: The research report can delve into the latest technological developments in the Trimming Cold Rolled Stainless Steel industry. This include advancements in Trimming Cold Rolled Stainless Steel technology, Trimming Cold Rolled Stainless Steel new entrants, Trimming Cold Rolled Stainless Steel new investment, and other innovations that are shaping the future of Trimming Cold Rolled Stainless Steel.

Downstream Procumbent Preference: The report can shed light on customer procumbent behaviour and adoption trends in the Trimming Cold Rolled Stainless Steel market. It includes factors influencing customer 'purchasing decisions, preferences for Trimming Cold Rolled Stainless Steel product.

Government Policies and Incentives: The research report analyse the impact of government policies and incentives on the Trimming Cold Rolled Stainless Steel market. This may include an assessment of regulatory frameworks, subsidies, tax incentives, and other measures aimed at promoting Trimming Cold Rolled Stainless Steel market. The report also evaluates the effectiveness of these policies in driving market growth.



Environmental Impact and Sustainability: The research report assess the environmental impact and sustainability aspects of the Trimming Cold Rolled Stainless Steel market.

Market Forecasts and Future Outlook: Based on the analysis conducted, the research report provide market forecasts and outlook for the Trimming Cold Rolled Stainless Steel industry. This includes projections of market size, growth rates, regional trends, and predictions on technological advancements and policy developments.

Recommendations and Opportunities: The report conclude with recommendations for industry stakeholders, policymakers, and investors. It highlights potential opportunities for market players to capitalize on emerging trends, overcome challenges, and contribute to the growth and development of the Trimming Cold Rolled Stainless Steel market.

Market Segmentation:

Trimming Cold Rolled Stainless Steel market is split by Type and by Application. For the period 2018-2029, the growth among segments provides accurate calculations and forecasts for consumption value by Type, and by Application in terms of volume and value.

Segmentation by type

Stainless Steel Plate

Stainless Steel Sheet

Stainless Steel Coil

Segmentation by application

Chemical Industry

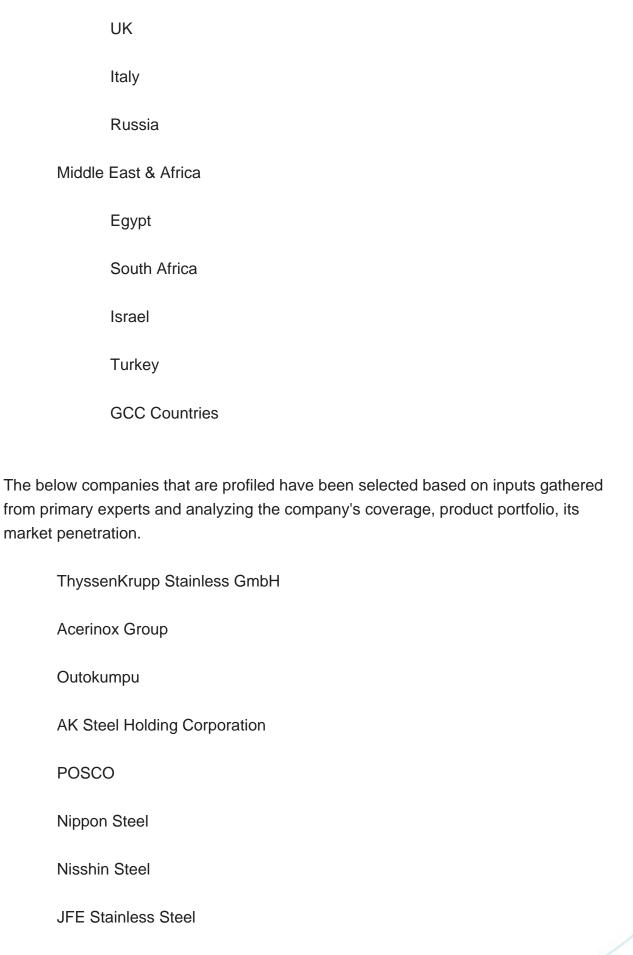
Machinery

Energy



Power	
Transp	ortation
Others	
This report als	o splits the market by region:
Americ	as
	United States
	Canada
	Mexico
	Brazil
APAC	
	China
	Japan
	Korea
	Southeast Asia
	India
	Australia
Europe)
	Germany
	France







TISCO Stainless Steel Industrial

Jiuquan Iron & Steel (Group) (JISCO)

China Baowu Steel Group

Ansteel Group

Hongwang Holding Group

Ningbo Baoxin Stainless Steel

Yongjin Corporation

Shanghai STAL Precision Stainless Steel

Qiyi Metal

Key Questions Addressed in this Report

What is the 10-year outlook for the global Trimming Cold Rolled Stainless Steel market?

What factors are driving Trimming Cold Rolled Stainless Steel market growth, globally and by region?

Which technologies are poised for the fastest growth by market and region?

How do Trimming Cold Rolled Stainless Steel market opportunities vary by end market size?

How does Trimming Cold Rolled Stainless Steel break out type, application?



Contents

The report requires updating with new data and is sent in 48 hours after order is placed.

According to our LPI (LP Information) latest study, the global Trimming Cold Rolled Stainless Steel market size was valued at US\$ million in 2022. With growing demand in downstream market, the Trimming Cold Rolled Stainless Steel is forecast to a readjusted size of US\$ million by 2029 with a CAGR of % during review period.

The research report highlights the growth potential of the global Trimming Cold Rolled Stainless Steel market. Trimming Cold Rolled Stainless Steel are expected to show stable growth in the future market. However, product differentiation, reducing costs, and supply chain optimization remain crucial for the widespread adoption of Trimming Cold Rolled Stainless Steel. Market players need to invest in research and development, forge strategic partnerships, and align their offerings with evolving consumer preferences to capitalize on the immense opportunities presented by the Trimming Cold Rolled Stainless Steel market.

The trimming cold rolled stainless steel is the steel that has been trimmed and cold rolled. The trimming cold rolled is a process used to process the edges of stainless steel sheets or coils to give them smooth, flat edges. This process can make the edges of stainless steel materials more in line with requirements and improve the appearance quality and processing performance of the product.

The process of trimming cold rolled stainless steels includes cutting, cold-rolling, and edge-trimming. It has the characteristics of smoothness, precise dimensions, and improved material utilization, and should be widely used.

Key Features:

The report on Trimming Cold Rolled Stainless Steel market reflects various aspects and provide valuable insights into the industry.

Market Size and Growth: The research report provide an overview of the current size and growth of the Trimming Cold Rolled Stainless Steel market. It may include historical data, market segmentation by Type (e.g., Stainless Steel Plate, Stainless Steel Sheet), and regional breakdowns.



Market Drivers and Challenges: The report can identify and analyse the factors driving the growth of the Trimming Cold Rolled Stainless Steel market, such as government regulations, environmental concerns, technological advancements, and changing consumer preferences. It can also highlight the challenges faced by the industry, including infrastructure limitations, range anxiety, and high upfront costs.

Competitive Landscape: The research report provides analysis of the competitive landscape within the Trimming Cold Rolled Stainless Steel market. It includes profiles of key players, their market share, strategies, and product offerings. The report can also highlight emerging players and their potential impact on the market.

Technological Developments: The research report can delve into the latest technological developments in the Trimming Cold Rolled Stainless Steel industry. This include advancements in Trimming Cold Rolled Stainless Steel technology, Trimming Cold Rolled Stainless Steel new entrants, Trimming Cold Rolled Stainless Steel new investment, and other innovations that are shaping the future of Trimming Cold Rolled Stainless Steel.

Downstream Procumbent Preference: The report can shed light on customer procumbent behaviour and adoption trends in the Trimming Cold Rolled Stainless Steel market. It includes factors influencing customer ' purchasing decisions, preferences for Trimming Cold Rolled Stainless Steel product.

Government Policies and Incentives: The research report analyse the impact of government policies and incentives on the Trimming Cold Rolled Stainless Steel market. This may include an assessment of regulatory frameworks, subsidies, tax incentives, and other measures aimed at promoting Trimming Cold Rolled Stainless Steel market. The report also evaluates the effectiveness of these policies in driving market growth.

Environmental Impact and Sustainability: The research report assess the environmental impact and sustainability aspects of the Trimming Cold Rolled Stainless Steel market.

Market Forecasts and Future Outlook: Based on the analysis conducted, the research report provide market forecasts and outlook for the Trimming Cold Rolled Stainless Steel industry. This includes projections of market size, growth rates, regional trends, and predictions on technological advancements and policy developments.

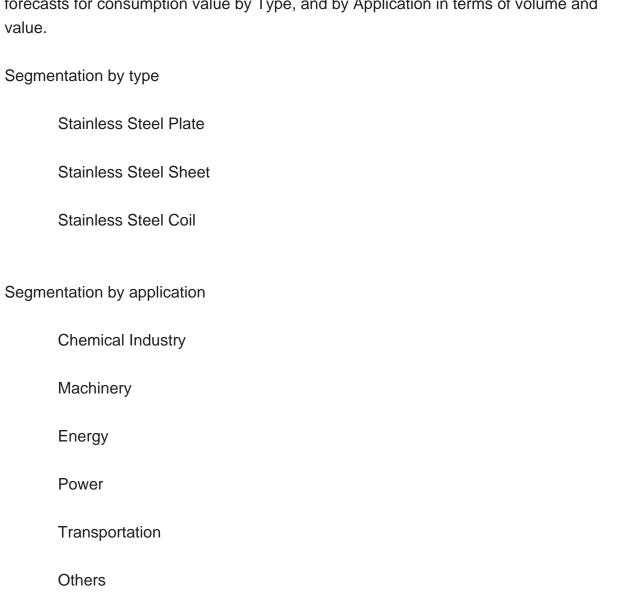
Recommendations and Opportunities: The report conclude with recommendations for



industry stakeholders, policymakers, and investors. It highlights potential opportunities for market players to capitalize on emerging trends, overcome challenges, and contribute to the growth and development of the Trimming Cold Rolled Stainless Steel market.

Market Segmentation:

Trimming Cold Rolled Stainless Steel market is split by Type and by Application. For the period 2018-2029, the growth among segments provides accurate calculations and forecasts for consumption value by Type, and by Application in terms of volume and value.



This report also splits the market by region:

Americas

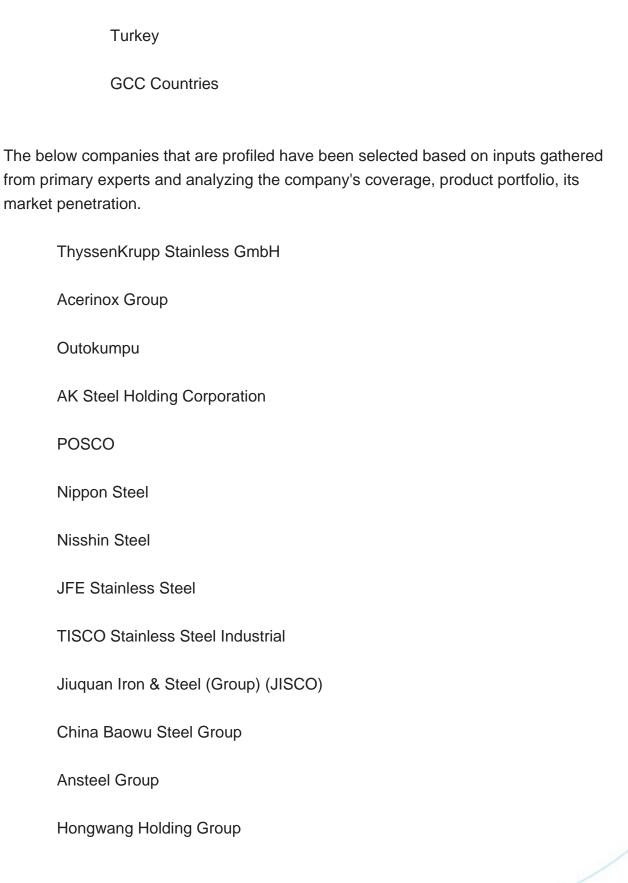


	United States	
	Canada	
	Mexico	
	Brazil	
APAC		
	China	
	Japan	
	Korea	
	Southeast Asia	
	India	
	Australia	
Europe		
	Germany	
	France	
	UK	
	Italy	
	Russia	
Middle East & Africa		
	Egypt	



South Africa

Israel





Ningbo Baoxin Stainless Steel

Yongjin Corporation

Shanghai STAL Precision Stainless Steel

Qiyi Metal

Key Questions Addressed in this Report

What is the 10-year outlook for the global Trimming Cold Rolled Stainless Steel market?

What factors are driving Trimming Cold Rolled Stainless Steel market growth, globally and by region?

Which technologies are poised for the fastest growth by market and region?

How do Trimming Cold Rolled Stainless Steel market opportunities vary by end market size?

How does Trimming Cold Rolled Stainless Steel break out type, application?



List Of Tables

LIST OF TABLES

- Table 1. Trimming Cold Rolled Stainless Steel Annual Sales CAGR by Geographic Region (2018, 2022 & 2029) & (\$ millions)
- Table 2. Trimming Cold Rolled Stainless Steel Annual Sales CAGR by Country/Region (2018, 2022 & 2029) & (\$ millions)
- Table 3. Major Players of Stainless Steel Plate
- Table 4. Major Players of Stainless Steel Sheet
- Table 5. Major Players of Stainless Steel Coil
- Table 6. Global Trimming Cold Rolled Stainless Steel Sales by Type (2018-2023) & (Tons)
- Table 7. Global Trimming Cold Rolled Stainless Steel Sales Market Share by Type (2018-2023)
- Table 8. Global Trimming Cold Rolled Stainless Steel Revenue by Type (2018-2023) & (\$ million)
- Table 9. Global Trimming Cold Rolled Stainless Steel Revenue Market Share by Type (2018-2023)
- Table 10. Global Trimming Cold Rolled Stainless Steel Sale Price by Type (2018-2023) & (US\$/Ton)
- Table 11. Global Trimming Cold Rolled Stainless Steel Sales by Application (2018-2023) & (Tons)
- Table 12. Global Trimming Cold Rolled Stainless Steel Sales Market Share by Application (2018-2023)
- Table 13. Global Trimming Cold Rolled Stainless Steel Revenue by Application (2018-2023)
- Table 14. Global Trimming Cold Rolled Stainless Steel Revenue Market Share by Application (2018-2023)
- Table 15. Global Trimming Cold Rolled Stainless Steel Sale Price by Application (2018-2023) & (US\$/Ton)
- Table 16. Global Trimming Cold Rolled Stainless Steel Sales by Company (2018-2023) & (Tons)
- Table 17. Global Trimming Cold Rolled Stainless Steel Sales Market Share by Company (2018-2023)
- Table 18. Global Trimming Cold Rolled Stainless Steel Revenue by Company (2018-2023) (\$ Millions)
- Table 19. Global Trimming Cold Rolled Stainless Steel Revenue Market Share by Company (2018-2023)



- Table 20. Global Trimming Cold Rolled Stainless Steel Sale Price by Company (2018-2023) & (US\$/Ton)
- Table 21. Key Manufacturers Trimming Cold Rolled Stainless Steel Producing Area Distribution and Sales Area
- Table 22. Players Trimming Cold Rolled Stainless Steel Products Offered
- Table 23. Trimming Cold Rolled Stainless Steel Concentration Ratio (CR3, CR5 and CR10) & (2018-2023)
- Table 24. New Products and Potential Entrants
- Table 25. Mergers & Acquisitions, Expansion
- Table 26. Global Trimming Cold Rolled Stainless Steel Sales by Geographic Region (2018-2023) & (Tons)
- Table 27. Global Trimming Cold Rolled Stainless Steel Sales Market Share Geographic Region (2018-2023)
- Table 28. Global Trimming Cold Rolled Stainless Steel Revenue by Geographic Region (2018-2023) & (\$ millions)
- Table 29. Global Trimming Cold Rolled Stainless Steel Revenue Market Share by Geographic Region (2018-2023)
- Table 30. Global Trimming Cold Rolled Stainless Steel Sales by Country/Region (2018-2023) & (Tons)
- Table 31. Global Trimming Cold Rolled Stainless Steel Sales Market Share by Country/Region (2018-2023)
- Table 32. Global Trimming Cold Rolled Stainless Steel Revenue by Country/Region (2018-2023) & (\$ millions)
- Table 33. Global Trimming Cold Rolled Stainless Steel Revenue Market Share by Country/Region (2018-2023)
- Table 34. Americas Trimming Cold Rolled Stainless Steel Sales by Country (2018-2023) & (Tons)
- Table 35. Americas Trimming Cold Rolled Stainless Steel Sales Market Share by Country (2018-2023)
- Table 36. Americas Trimming Cold Rolled Stainless Steel Revenue by Country (2018-2023) & (\$ Millions)
- Table 37. Americas Trimming Cold Rolled Stainless Steel Revenue Market Share by Country (2018-2023)
- Table 38. Americas Trimming Cold Rolled Stainless Steel Sales by Type (2018-2023) & (Tons)
- Table 39. Americas Trimming Cold Rolled Stainless Steel Sales by Application (2018-2023) & (Tons)
- Table 40. APAC Trimming Cold Rolled Stainless Steel Sales by Region (2018-2023) & (Tons)



- Table 41. APAC Trimming Cold Rolled Stainless Steel Sales Market Share by Region (2018-2023)
- Table 42. APAC Trimming Cold Rolled Stainless Steel Revenue by Region (2018-2023) & (\$ Millions)
- Table 43. APAC Trimming Cold Rolled Stainless Steel Revenue Market Share by Region (2018-2023)
- Table 44. APAC Trimming Cold Rolled Stainless Steel Sales by Type (2018-2023) & (Tons)
- Table 45. APAC Trimming Cold Rolled Stainless Steel Sales by Application (2018-2023) & (Tons)
- Table 46. Europe Trimming Cold Rolled Stainless Steel Sales by Country (2018-2023) & (Tons)
- Table 47. Europe Trimming Cold Rolled Stainless Steel Sales Market Share by Country (2018-2023)
- Table 48. Europe Trimming Cold Rolled Stainless Steel Revenue by Country (2018-2023) & (\$ Millions)
- Table 49. Europe Trimming Cold Rolled Stainless Steel Revenue Market Share by Country (2018-2023)
- Table 50. Europe Trimming Cold Rolled Stainless Steel Sales by Type (2018-2023) & (Tons)
- Table 51. Europe Trimming Cold Rolled Stainless Steel Sales by Application (2018-2023) & (Tons)
- Table 52. Middle East & Africa Trimming Cold Rolled Stainless Steel Sales by Country (2018-2023) & (Tons)
- Table 53. Middle East & Africa Trimming Cold Rolled Stainless Steel Sales Market Share by Country (2018-2023)
- Table 54. Middle East & Africa Trimming Cold Rolled Stainless Steel Revenue by Country (2018-2023) & (\$ Millions)
- Table 55. Middle East & Africa Trimming Cold Rolled Stainless Steel Revenue Market Share by Country (2018-2023)
- Table 56. Middle East & Africa Trimming Cold Rolled Stainless Steel Sales by Type (2018-2023) & (Tons)
- Table 57. Middle East & Africa Trimming Cold Rolled Stainless Steel Sales by Application (2018-2023) & (Tons)
- Table 58. Key Market Drivers & Growth Opportunities of Trimming Cold Rolled Stainless Steel
- Table 59. Key Market Challenges & Risks of Trimming Cold Rolled Stainless Steel
- Table 60. Key Industry Trends of Trimming Cold Rolled Stainless Steel
- Table 61. Trimming Cold Rolled Stainless Steel Raw Material



- Table 62. Key Suppliers of Raw Materials
- Table 63. Trimming Cold Rolled Stainless Steel Distributors List
- Table 64. Trimming Cold Rolled Stainless Steel Customer List
- Table 65. Global Trimming Cold Rolled Stainless Steel Sales Forecast by Region (2024-2029) & (Tons)
- Table 66. Global Trimming Cold Rolled Stainless Steel Revenue Forecast by Region (2024-2029) & (\$ millions)
- Table 67. Americas Trimming Cold Rolled Stainless Steel Sales Forecast by Country (2024-2029) & (Tons)
- Table 68. Americas Trimming Cold Rolled Stainless Steel Revenue Forecast by Country (2024-2029) & (\$ millions)
- Table 69. APAC Trimming Cold Rolled Stainless Steel Sales Forecast by Region (2024-2029) & (Tons)
- Table 70. APAC Trimming Cold Rolled Stainless Steel Revenue Forecast by Region (2024-2029) & (\$ millions)
- Table 71. Europe Trimming Cold Rolled Stainless Steel Sales Forecast by Country (2024-2029) & (Tons)
- Table 72. Europe Trimming Cold Rolled Stainless Steel Revenue Forecast by Country (2024-2029) & (\$ millions)
- Table 73. Middle East & Africa Trimming Cold Rolled Stainless Steel Sales Forecast by Country (2024-2029) & (Tons)
- Table 74. Middle East & Africa Trimming Cold Rolled Stainless Steel Revenue Forecast by Country (2024-2029) & (\$ millions)
- Table 75. Global Trimming Cold Rolled Stainless Steel Sales Forecast by Type (2024-2029) & (Tons)
- Table 76. Global Trimming Cold Rolled Stainless Steel Revenue Forecast by Type (2024-2029) & (\$ Millions)
- Table 77. Global Trimming Cold Rolled Stainless Steel Sales Forecast by Application (2024-2029) & (Tons)
- Table 78. Global Trimming Cold Rolled Stainless Steel Revenue Forecast by Application (2024-2029) & (\$ Millions)
- Table 79. ThyssenKrupp Stainless GmbH Basic Information, Trimming Cold Rolled Stainless Steel Manufacturing Base, Sales Area and Its Competitors
- Table 80. ThyssenKrupp Stainless GmbH Trimming Cold Rolled Stainless Steel Product Portfolios and Specifications
- Table 81. ThyssenKrupp Stainless GmbH Trimming Cold Rolled Stainless Steel Sales (Tons), Revenue (\$ Million), Price (US\$/Ton) and Gross Margin (2018-2023)
- Table 82. ThyssenKrupp Stainless GmbH Main Business
- Table 83. ThyssenKrupp Stainless GmbH Latest Developments



Table 84. Acerinox Group Basic Information, Trimming Cold Rolled Stainless Steel Manufacturing Base, Sales Area and Its Competitors

Table 85. Acerinox Group Trimming Cold Rolled Stainless Steel Product Portfolios and Specifications

Table 86. Acerinox Group Trimming Cold Rolled Stainless Steel Sales (Tons), Revenue (\$ Million), Price (US\$/Ton) and Gross Margin (2018-2023)

Table 87. Acerinox Group Main Business

Table 88. Acerinox Group Latest Developments

Table 89. Outokumpu Basic Information, Trimming Cold Rolled Stainless Steel Manufacturing Base, Sales Area and Its Competitors

Table 90. Outokumpu Trimming Cold Rolled Stainless Steel Product Portfolios and Specifications

Table 91. Outokumpu Trimming Cold Rolled Stainless Steel Sales (Tons), Revenue (\$ Million), Price (US\$/Ton) and Gross Margin (2018-2023)

Table 92. Outokumpu Main Business

Table 93. Outokumpu Latest Developments

Table 94. AK Steel Holding Corporation Basic Information, Trimming Cold Rolled

Stainless Steel Manufacturing Base, Sales Area and Its Competitors

Table 95. AK Steel Holding Corporation Trimming Cold Rolled Stainless Steel Product Portfolios and Specifications

Table 96. AK Steel Holding Corporation Trimming Cold Rolled Stainless Steel Sales (Tons), Revenue (\$ Million), Price (US\$/Ton) and Gross Margin (2018-2023)

Table 97. AK Steel Holding Corporation Main Business

Table 98. AK Steel Holding Corporation Latest Developments

Table 99. POSCO Basic Information, Trimming Cold Rolled Stainless Steel Manufacturing Base, Sales Area and Its Competitors

Table 100. POSCO Trimming Cold Rolled Stainless Steel Product Portfolios and Specifications

Table 101. POSCO Trimming Cold Rolled Stainless Steel Sales (Tons), Revenue (\$ Million), Price (US\$/Ton) and Gross Margin (2018-2023)

Table 102. POSCO Main Business

Table 103. POSCO Latest Developments

Table 104. Nippon Steel Basic Information, Trimming Cold Rolled Stainless Steel Manufacturing Base, Sales Area and Its Competitors

Table 105. Nippon Steel Trimming Cold Rolled Stainless Steel Product Portfolios and Specifications

Table 106. Nippon Steel Trimming Cold Rolled Stainless Steel Sales (Tons), Revenue (\$ Million), Price (US\$/Ton) and Gross Margin (2018-2023)

Table 107. Nippon Steel Main Business



Table 108. Nippon Steel Latest Developments

Table 109. Nisshin Steel Basic Information, Trimming Cold Rolled Stainless Steel Manufacturing Base, Sales Area and Its Competitors

Table 110. Nisshin Steel Trimming Cold Rolled Stainless Steel Product Portfolios and Specifications

Table 111. Nisshin Steel Trimming Cold Rolled Stainless Steel Sales (Tons), Revenue (\$ Million), Price (US\$/Ton) and Gross Margin (2018-2023)

Table 112. Nisshin Steel Main Business

Table 113. Nisshin Steel Latest Developments

Table 114. JFE Stainless Steel Basic Information, Trimming Cold Rolled Stainless Steel Manufacturing Base, Sales Area and Its Competitors

Table 115. JFE Stainless Steel Trimming Cold Rolled Stainless Steel Product Portfolios and Specifications

Table 116. JFE Stainless Steel Trimming Cold Rolled Stainless Steel Sales (Tons), Revenue (\$ Million), Price (US\$/Ton) and Gross Margin (2018-2023)

Table 117. JFE Stainless Steel Main Business

Table 118. JFE Stainless Steel Latest Developments

Table 119. TISCO Stainless Steel Industrial Basic Information, Trimming Cold Rolled Stainless Steel Manufacturing Base, Sales Area and Its Competitors

Table 120. TISCO Stainless Steel Industrial Trimming Cold Rolled Stainless Steel Product Portfolios and Specifications

Table 121. TISCO Stainless Steel Industrial Trimming Cold Rolled Stainless Steel Sales (Tons), Revenue (\$ Million), Price (US\$/Ton) and Gross Margin (2018-2023)

Table 122. TISCO Stainless Steel Industrial Main Business

Table 123. TISCO Stainless Steel Industrial Latest Developments

Table 124. Jiuquan Iron & Steel (Group) (JISCO) Basic Information, Trimming Cold Rolled Stainless Steel Manufacturing Base, Sales Area and Its Competitors

Table 125. Jiuquan Iron & Steel (Group) (JISCO) Trimming Cold Rolled Stainless Steel

Sales (Tons), Revenue (\$ Million), Price (US\$/Ton) and Gross Margin (2018-2023)

Table 126. Jiuquan Iron & Steel (Group) (JISCO) Trimming Cold Rolled Stainless Steel

Table 127. Jiuquan Iron & Steel (Group) (JISCO) Main Business

Table 128. Jiuquan Iron & Steel (Group) (JISCO) Latest Developments

Table 129. China Baowu Steel Group Basic Information, Trimming Cold Rolled

Stainless Steel Manufacturing Base, Sales Area and Its Competitors

Table 130. China Baowu Steel Group Trimming Cold Rolled Stainless Steel Product Portfolios and Specifications

Table 131. China Baowu Steel Group Trimming Cold Rolled Stainless Steel Sales (Tons), Revenue (\$ Million), Price (US\$/Ton) and Gross Margin (2018-2023)

Product Portfolios and Specifications



Table 132. China Baowu Steel Group Main Business

Table 133. China Baowu Steel Group Latest Developments

Table 134. Ansteel Group Basic Information, Trimming Cold Rolled Stainless Steel

Manufacturing Base, Sales Area and Its Competitors

Table 135. Ansteel Group Trimming Cold Rolled Stainless Steel Product Portfolios and Specifications

Table 136. Ansteel Group Trimming Cold Rolled Stainless Steel Sales (Tons), Revenue

(\$ Million), Price (US\$/Ton) and Gross Margin (2018-2023)

Table 137. Ansteel Group Main Business

Table 138. Ansteel Group Latest Developments

Table 139. Hongwang Holding Group Basic Information, Trimming Cold Rolled

Stainless Steel Manufacturing Base, Sales Area and Its Competitors

Table 140. Hongwang Holding Group Trimming Cold Rolled Stainless Steel Product Portfolios and Specifications

Table 141. Hongwang Holding Group Trimming Cold Rolled Stainless Steel Sales

(Tons), Revenue (\$ Million), Price (US\$/Ton) and Gross Margin (2018-2023)

Table 142. Hongwang Holding Group Main Business

Table 143. Hongwang Holding Group Latest Developments

Table 144. Ningbo Baoxin Stainless Steel Basic Information, Trimming Cold Rolled

Stainless Steel Manufacturing Base, Sales Area and Its Competitors

Table 145. Ningbo Baoxin Stainless Steel Trimming Cold Rolled Stainless Steel Product Portfolios and Specifications

Table 146. Ningbo Baoxin Stainless Steel Trimming Cold Rolled Stainless Steel Sales

(Tons), Revenue (\$ Million), Price (US\$/Ton) and Gross Margin (2018-2023)

Table 147. Ningbo Baoxin Stainless Steel Main Business

Table 148. Ningbo Baoxin Stainless Steel Latest Developments

Table 149. Yongjin Corporation Basic Information, Trimming Cold Rolled Stainless Steel Manufacturing Base, Sales Area and Its Competitors

Table 150. Yongjin Corporation Trimming Cold Rolled Stainless Steel Product Portfolios and Specifications

Table 151. Yongjin Corporation Trimming Cold Rolled Stainless Steel Sales (Tons),

Revenue (\$ Million), Price (US\$/Ton) and Gross Margin (2018-2023)

Table 152. Yongjin Corporation Main Business

Table 153. Yongjin Corporation Latest Developments

Table 154. Shanghai STAL Precision Stainless Steel Basic Information, Trimming Cold

Rolled Stainless Steel Manufacturing Base, Sales Area and Its Competitors

Table 155. Shanghai STAL Precision Stainless Steel Trimming Cold Rolled Stainless

Steel Product Portfolios and Specifications

Table 156. Shanghai STAL Precision Stainless Steel Trimming Cold Rolled Stainless



Steel Sales (Tons), Revenue (\$ Million), Price (US\$/Ton) and Gross Margin (2018-2023)

Table 157. Shanghai STAL Precision Stainless Steel Main Business

Table 158. Shanghai STAL Precision Stainless Steel Latest Developments

Table 159. Qiyi Metal Basic Information, Trimming Cold Rolled Stainless Steel

Manufacturing Base, Sales Area and Its Competitors

Table 160. Qiyi Metal Trimming Cold Rolled Stainless Steel Product Portfolios and Specifications

Table 161. Qiyi Metal Trimming Cold Rolled Stainless Steel Sales (Tons), Revenue (\$ Million), Price (US\$/Ton) and Gross Margin (2018-2023)

Table 162. Qiyi Metal Main Business

Table 163. Qiyi Metal Latest Developments



List Of Figures

LIST OF FIGURES

- Figure 1. Picture of Trimming Cold Rolled Stainless Steel
- Figure 2. Trimming Cold Rolled Stainless Steel Report Years Considered
- Figure 3. Research Objectives
- Figure 4. Research Methodology
- Figure 5. Research Process and Data Source
- Figure 6. Global Trimming Cold Rolled Stainless Steel Sales Growth Rate 2018-2029 (Tons)
- Figure 7. Global Trimming Cold Rolled Stainless Steel Revenue Growth Rate 2018-2029 (\$ Millions)
- Figure 8. Trimming Cold Rolled Stainless Steel Sales by Region (2018, 2022 & 2029) & (\$ Millions)
- Figure 9. Product Picture of Stainless Steel Plate
- Figure 10. Product Picture of Stainless Steel Sheet
- Figure 11. Product Picture of Stainless Steel Coil
- Figure 12. Global Trimming Cold Rolled Stainless Steel Sales Market Share by Type in 2022
- Figure 13. Global Trimming Cold Rolled Stainless Steel Revenue Market Share by Type (2018-2023)
- Figure 14. Trimming Cold Rolled Stainless Steel Consumed in Chemical Industry
- Figure 15. Global Trimming Cold Rolled Stainless Steel Market: Chemical Industry (2018-2023) & (Tons)
- Figure 16. Trimming Cold Rolled Stainless Steel Consumed in Machinery
- Figure 17. Global Trimming Cold Rolled Stainless Steel Market: Machinery (2018-2023) & (Tons)
- Figure 18. Trimming Cold Rolled Stainless Steel Consumed in Energy
- Figure 19. Global Trimming Cold Rolled Stainless Steel Market: Energy (2018-2023) & (Tons)
- Figure 20. Trimming Cold Rolled Stainless Steel Consumed in Power
- Figure 21. Global Trimming Cold Rolled Stainless Steel Market: Power (2018-2023) & (Tons)
- Figure 22. Trimming Cold Rolled Stainless Steel Consumed in Transportation
- Figure 23. Global Trimming Cold Rolled Stainless Steel Market: Transportation (2018-2023) & (Tons)
- Figure 24. Trimming Cold Rolled Stainless Steel Consumed in Others
- Figure 25. Global Trimming Cold Rolled Stainless Steel Market: Others (2018-2023) &



(Tons)

Figure 26. Global Trimming Cold Rolled Stainless Steel Sales Market Share by Application (2022)

Figure 27. Global Trimming Cold Rolled Stainless Steel Revenue Market Share by Application in 2022

Figure 28. Trimming Cold Rolled Stainless Steel Sales Market by Company in 2022 (Tons)

Figure 29. Global Trimming Cold Rolled Stainless Steel Sales Market Share by Company in 2022

Figure 30. Trimming Cold Rolled Stainless Steel Revenue Market by Company in 2022 (\$ Million)

Figure 31. Global Trimming Cold Rolled Stainless Steel Revenue Market Share by Company in 2022

Figure 32. Global Trimming Cold Rolled Stainless Steel Sales Market Share by Geographic Region (2018-2023)

Figure 33. Global Trimming Cold Rolled Stainless Steel Revenue Market Share by Geographic Region in 2022

Figure 34. Americas Trimming Cold Rolled Stainless Steel Sales 2018-2023 (Tons)

Figure 35. Americas Trimming Cold Rolled Stainless Steel Revenue 2018-2023 (\$ Millions)

Figure 36. APAC Trimming Cold Rolled Stainless Steel Sales 2018-2023 (Tons)

Figure 37. APAC Trimming Cold Rolled Stainless Steel Revenue 2018-2023 (\$ Millions)

Figure 38. Europe Trimming Cold Rolled Stainless Steel Sales 2018-2023 (Tons)

Figure 39. Europe Trimming Cold Rolled Stainless Steel Revenue 2018-2023 (\$ Millions)

Figure 40. Middle East & Africa Trimming Cold Rolled Stainless Steel Sales 2018-2023 (Tons)

Figure 41. Middle East & Africa Trimming Cold Rolled Stainless Steel Revenue 2018-2023 (\$ Millions)

Figure 42. Americas Trimming Cold Rolled Stainless Steel Sales Market Share by Country in 2022

Figure 43. Americas Trimming Cold Rolled Stainless Steel Revenue Market Share by Country in 2022

Figure 44. Americas Trimming Cold Rolled Stainless Steel Sales Market Share by Type (2018-2023)

Figure 45. Americas Trimming Cold Rolled Stainless Steel Sales Market Share by Application (2018-2023)

Figure 46. United States Trimming Cold Rolled Stainless Steel Revenue Growth 2018-2023 (\$ Millions)



- Figure 47. Canada Trimming Cold Rolled Stainless Steel Revenue Growth 2018-2023 (\$ Millions)
- Figure 48. Mexico Trimming Cold Rolled Stainless Steel Revenue Growth 2018-2023 (\$ Millions)
- Figure 49. Brazil Trimming Cold Rolled Stainless Steel Revenue Growth 2018-2023 (\$ Millions)
- Figure 50. APAC Trimming Cold Rolled Stainless Steel Sales Market Share by Region in 2022
- Figure 51. APAC Trimming Cold Rolled Stainless Steel Revenue Market Share by Regions in 2022
- Figure 52. APAC Trimming Cold Rolled Stainless Steel Sales Market Share by Type (2018-2023)
- Figure 53. APAC Trimming Cold Rolled Stainless Steel Sales Market Share by Application (2018-2023)
- Figure 54. China Trimming Cold Rolled Stainless Steel Revenue Growth 2018-2023 (\$ Millions)
- Figure 55. Japan Trimming Cold Rolled Stainless Steel Revenue Growth 2018-2023 (\$ Millions)
- Figure 56. South Korea Trimming Cold Rolled Stainless Steel Revenue Growth 2018-2023 (\$ Millions)
- Figure 57. Southeast Asia Trimming Cold Rolled Stainless Steel Revenue Growth 2018-2023 (\$ Millions)
- Figure 58. India Trimming Cold Rolled Stainless Steel Revenue Growth 2018-2023 (\$ Millions)
- Figure 59. Australia Trimming Cold Rolled Stainless Steel Revenue Growth 2018-2023 (\$ Millions)
- Figure 60. China Taiwan Trimming Cold Rolled Stainless Steel Revenue Growth 2018-2023 (\$ Millions)
- Figure 61. Europe Trimming Cold Rolled Stainless Steel Sales Market Share by Country in 2022
- Figure 62. Europe Trimming Cold Rolled Stainless Steel Revenue Market Share by Country in 2022
- Figure 63. Europe Trimming Cold Rolled Stainless Steel Sales Market Share by Type (2018-2023)
- Figure 64. Europe Trimming Cold Rolled Stainless Steel Sales Market Share by Application (2018-2023)
- Figure 65. Germany Trimming Cold Rolled Stainless Steel Revenue Growth 2018-2023 (\$ Millions)
- Figure 66. France Trimming Cold Rolled Stainless Steel Revenue Growth 2018-2023 (\$



Millions)

Figure 67. UK Trimming Cold Rolled Stainless Steel Revenue Growth 2018-2023 (\$ Millions)

Figure 68. Italy Trimming Cold Rolled Stainless Steel Revenue Growth 2018-2023 (\$ Millions)

Figure 69. Russia Trimming Cold Rolled Stainless Steel Revenue Growth 2018-2023 (\$ Millions)

Figure 70. Middle East & Africa Trimming Cold Rolled Stainless Steel Sales Market Share by Country in 2022

Figure 71. Middle East & Africa Trimming Cold Rolled Stainless Steel Revenue Market Share by Country in 2022

Figure 72. Middle East & Africa Trimming Cold Rolled Stainless Steel Sales Market Share by Type (2018-2023)

Figure 73. Middle East & Africa Trimming Cold Rolled Stainless Steel Sales Market Share by Application (2018-2023)

Figure 74. Egypt Trimming Cold Rolled Stainless Steel Revenue Growth 2018-2023 (\$ Millions)

Figure 75. South Africa Trimming Cold Rolled Stainless Steel Revenue Growth 2018-2023 (\$ Millions)

Figure 76. Israel Trimming Cold Rolled Stainless Steel Revenue Growth 2018-2023 (\$ Millions)

Figure 77. Turkey Trimming Cold Rolled Stainless Steel Revenue Growth 2018-2023 (\$ Millions)

Figure 78. GCC Country Trimming Cold Rolled Stainless Steel Revenue Growth 2018-2023 (\$ Millions)

Figure 79. Manufacturing Cost Structure Analysis of Trimming Cold Rolled Stainless Steel in 2022

Figure 80. Manufacturing Process Analysis of Trimming Cold Rolled Stainless Steel

Figure 81. Industry Chain Structure of Trimming Cold Rolled Stainless Steel

Figure 82. Channels of Distribution

Figure 83. Global Trimming Cold Rolled Stainless Steel Sales Market Forecast by Region (2024-2029)

Figure 84. Global Trimming Cold Rolled Stainless Steel Revenue Market Share Forecast by Region (2024-2029)

Figure 85. Global Trimming Cold Rolled Stainless Steel Sales Market Share Forecast by Type (2024-2029)

Figure 86. Global Trimming Cold Rolled Stainless Steel Revenue Market Share Forecast by Type (2024-2029)

Figure 87. Global Trimming Cold Rolled Stainless Steel Sales Market Share Forecast



by Application (2024-2029)

Figure 88. Global Trimming Cold Rolled Stainless Steel Revenue Market Share Forecast by Application (2024-2029)



I would like to order

Product name: Global Trimming Cold Rolled Stainless Steel Market Growth 2023-2029

Product link: https://marketpublishers.com/r/G13699C8003BEN.html

Price: US\$ 3,660.00 (Single User License / Electronic Delivery)

If you want to order Corporate License or Hard Copy, please, contact our Customer

Service:

info@marketpublishers.com

Payment

To pay by Credit Card (Visa, MasterCard, American Express, PayPal), please, click button on product page https://marketpublishers.com/r/G13699C8003BEN.html

To pay by Wire Transfer, please, fill in your contact details in the form below:

First name:	
Last name:	
Email:	
Company:	
Address:	
City:	
Zip code:	
Country:	
Tel:	
Fax:	
Your message:	
	**All fields are required
	Custumer signature

Please, note that by ordering from marketpublishers.com you are agreeing to our Terms & Conditions at https://marketpublishers.com/docs/terms.html

To place an order via fax simply print this form, fill in the information below and fax the completed form to +44 20 7900 3970