

Global Transparent Conductive Films (TCF Market Growth 2024-2030

https://marketpublishers.com/r/G1691D2266F8EN.html

Date: January 2024

Pages: 114

Price: US\$ 3,660.00 (Single User License)

ID: G1691D2266F8EN

Abstracts

The report requires updating with new data and is sent in 48 hours after order is placed.

According to our LPI (LP Information) latest study, the global Transparent Conductive Films (TCF market size was valued at US\$ 538.8 million in 2023. With growing demand in downstream market, the Transparent Conductive Films (TCF is forecast to a readjusted size of US\$ 650 million by 2030 with a CAGR of 2.7% during review period.

The research report highlights the growth potential of the global Transparent Conductive Films (TCF market. Transparent Conductive Films (TCF are expected to show stable growth in the future market. However, product differentiation, reducing costs, and supply chain optimization remain crucial for the widespread adoption of Transparent Conductive Films (TCF. Market players need to invest in research and development, forge strategic partnerships, and align their offerings with evolving consumer preferences to capitalize on the immense opportunities presented by the Transparent Conductive Films (TCF market.

Transparent conducting films (TCFs) are optically transparent and electrically conductive in thin layers. They are an important component of a number of electronic devices including flat panel displays, OLEDs and Thin-film photovoltaics etc. While indium tin oxide (ITO) is the most widely used, alternatives including other transparent conductive oxides (TCOs), conductive polymers, metal grids, and carbon nanotube (CNT), graphene and nanowire thin films all show promise in some applications. Transparent conductive oxides (TCO) have high optical transmission at visible wavelengths and electrical conductivity close to that of metals. TCO's ranges are from simple binary compounds to exotic ternary and quaternary compounds. Examples of TCO's are indium tin oxide (ITO), zinc oxide (ZnO), tin oxide, aluminum doped zinc



oxide (AZO), indium oxide and cadmium oxide.

Global transparent conductive films(TCF) key players include Nitto Denko, Gunze, Cambrios, TDK, etc. Global top 5 manufacturers hold a share about 60%.

Asia Pacific is the largest market, with a share over 95%.

In terms of product, ITO (ndium-Tin Oxide) TCF is the largest segment, with a share over 60%. And in terms of application, the largest application is smartphones, followed by flat panel displays.

Key Features:

The report on Transparent Conductive Films (TCF market reflects various aspects and provide valuable insights into the industry.

Market Size and Growth: The research report provide an overview of the current size and growth of the Transparent Conductive Films (TCF market. It may include historical data, market segmentation by Type (e.g., ITO (Indium-Tin Oxide) TCF, Nanowires TCF), and regional breakdowns.

Market Drivers and Challenges: The report can identify and analyse the factors driving the growth of the Transparent Conductive Films (TCF market, such as government regulations, environmental concerns, technological advancements, and changing consumer preferences. It can also highlight the challenges faced by the industry, including infrastructure limitations, range anxiety, and high upfront costs.

Competitive Landscape: The research report provides analysis of the competitive landscape within the Transparent Conductive Films (TCF market. It includes profiles of key players, their market share, strategies, and product offerings. The report can also highlight emerging players and their potential impact on the market.

Technological Developments: The research report can delve into the latest technological developments in the Transparent Conductive Films (TCF industry. This include advancements in Transparent Conductive Films (TCF technology, Transparent Conductive Films (TCF new entrants, Transparent Conductive Films (TCF new investment, and other innovations that are shaping the future of Transparent Conductive Films (TCF.



Downstream Procumbent Preference: The report can shed light on customer procumbent behaviour and adoption trends in the Transparent Conductive Films (TCF market. It includes factors influencing customer ' purchasing decisions, preferences for Transparent Conductive Films (TCF product.

Government Policies and Incentives: The research report analyse the impact of government policies and incentives on the Transparent Conductive Films (TCF market. This may include an assessment of regulatory frameworks, subsidies, tax incentives, and other measures aimed at promoting Transparent Conductive Films (TCF market. The report also evaluates the effectiveness of these policies in driving market growth.

Environmental Impact and Sustainability: The research report assess the environmental impact and sustainability aspects of the Transparent Conductive Films (TCF market.

Market Forecasts and Future Outlook: Based on the analysis conducted, the research report provide market forecasts and outlook for the Transparent Conductive Films (TCF industry. This includes projections of market size, growth rates, regional trends, and predictions on technological advancements and policy developments.

Recommendations and Opportunities: The report conclude with recommendations for industry stakeholders, policymakers, and investors. It highlights potential opportunities for market players to capitalize on emerging trends, overcome challenges, and contribute to the growth and development of the Transparent Conductive Films (TCF market.

Market Segmentation:

Transparent Conductive Films (TCF market is split by Type and by Application. For the period 2019-2030, the growth among segments provides accurate calculations and forecasts for consumption value by Type, and by Application in terms of volume and value.

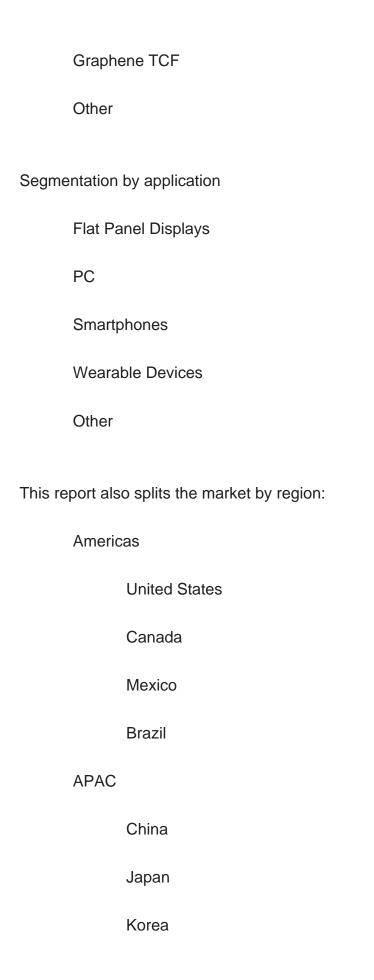
Segmentation by type

ITO (Indium-Tin Oxide) TCF

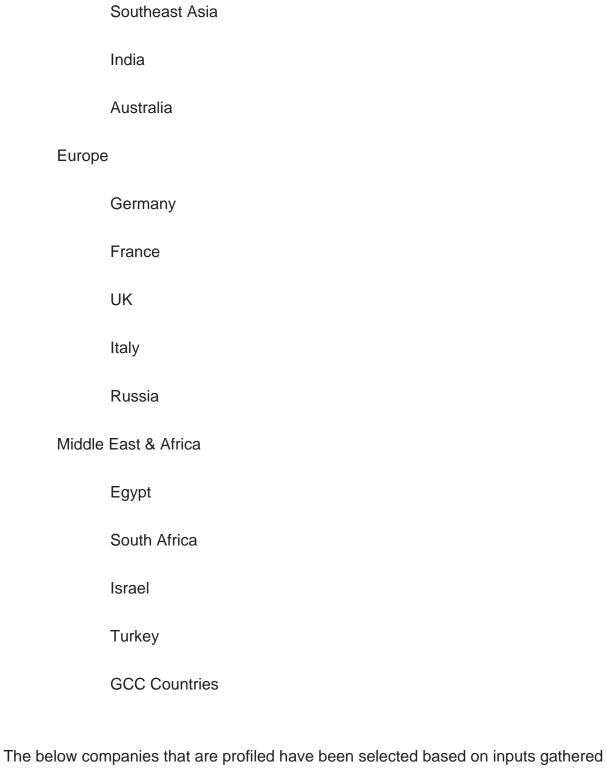
Nanowires TCF

Metal Mesh TCF







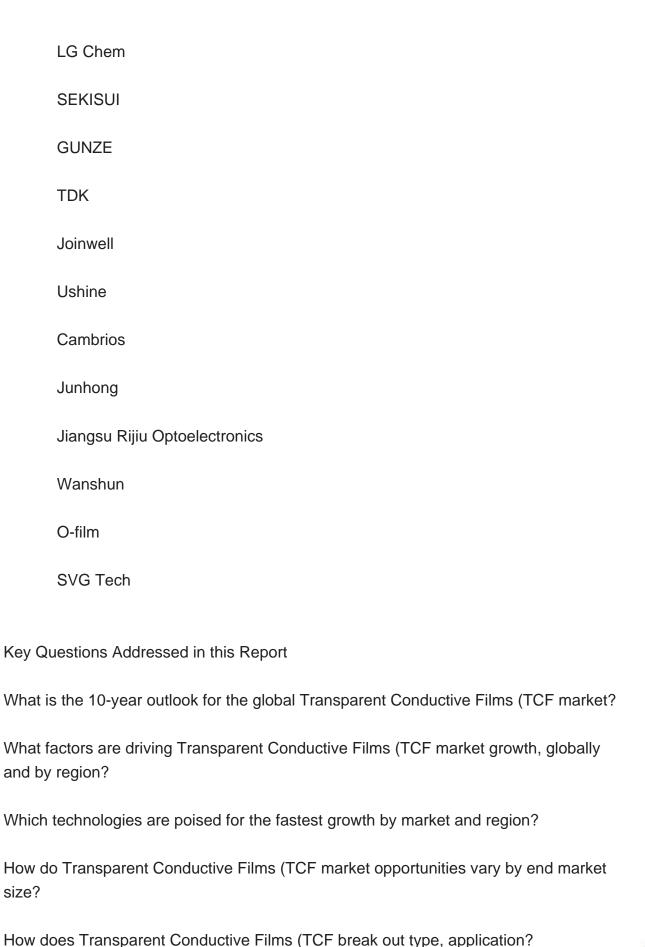


The below companies that are profiled have been selected based on inputs gathered from primary experts and analyzing the company's coverage, product portfolio, its market penetration.

Nitto Denko

OIKE







Contents

1 SCOPE OF THE REPORT

- 1.1 Market Introduction
- 1.2 Years Considered
- 1.3 Research Objectives
- 1.4 Market Research Methodology
- 1.5 Research Process and Data Source
- 1.6 Economic Indicators
- 1.7 Currency Considered
- 1.8 Market Estimation Caveats

2 EXECUTIVE SUMMARY

- 2.1 World Market Overview
 - 2.1.1 Global Transparent Conductive Films (TCF Annual Sales 2019-2030
- 2.1.2 World Current & Future Analysis for Transparent Conductive Films (TCF by Geographic Region, 2019, 2023 & 2030
- 2.1.3 World Current & Future Analysis for Transparent Conductive Films (TCF by Country/Region, 2019, 2023 & 2030
- 2.2 Transparent Conductive Films (TCF Segment by Type
 - 2.2.1 ITO (Indium-Tin Oxide) TCF
 - 2.2.2 Nanowires TCF
 - 2.2.3 Metal Mesh TCF
 - 2.2.4 Graphene TCF
 - 2.2.5 Other
- 2.3 Transparent Conductive Films (TCF Sales by Type
- 2.3.1 Global Transparent Conductive Films (TCF Sales Market Share by Type (2019-2024)
- 2.3.2 Global Transparent Conductive Films (TCF Revenue and Market Share by Type (2019-2024)
- 2.3.3 Global Transparent Conductive Films (TCF Sale Price by Type (2019-2024)
- 2.4 Transparent Conductive Films (TCF Segment by Application
 - 2.4.1 Flat Panel Displays
 - 2.4.2 PC
 - 2.4.3 Smartphones
 - 2.4.4 Wearable Devices
 - 2.4.5 Other



- 2.5 Transparent Conductive Films (TCF Sales by Application
- 2.5.1 Global Transparent Conductive Films (TCF Sale Market Share by Application (2019-2024)
- 2.5.2 Global Transparent Conductive Films (TCF Revenue and Market Share by Application (2019-2024)
- 2.5.3 Global Transparent Conductive Films (TCF Sale Price by Application (2019-2024)

3 GLOBAL TRANSPARENT CONDUCTIVE FILMS (TCF BY COMPANY

- 3.1 Global Transparent Conductive Films (TCF Breakdown Data by Company
- 3.1.1 Global Transparent Conductive Films (TCF Annual Sales by Company (2019-2024)
- 3.1.2 Global Transparent Conductive Films (TCF Sales Market Share by Company (2019-2024)
- 3.2 Global Transparent Conductive Films (TCF Annual Revenue by Company (2019-2024)
 - 3.2.1 Global Transparent Conductive Films (TCF Revenue by Company (2019-2024)
- 3.2.2 Global Transparent Conductive Films (TCF Revenue Market Share by Company (2019-2024)
- 3.3 Global Transparent Conductive Films (TCF Sale Price by Company
- 3.4 Key Manufacturers Transparent Conductive Films (TCF Producing Area Distribution, Sales Area, Product Type
- 3.4.1 Key Manufacturers Transparent Conductive Films (TCF Product Location Distribution
- 3.4.2 Players Transparent Conductive Films (TCF Products Offered
- 3.5 Market Concentration Rate Analysis
 - 3.5.1 Competition Landscape Analysis
 - 3.5.2 Concentration Ratio (CR3, CR5 and CR10) & (2019-2024)
- 3.6 New Products and Potential Entrants
- 3.7 Mergers & Acquisitions, Expansion

4 WORLD HISTORIC REVIEW FOR TRANSPARENT CONDUCTIVE FILMS (TCF BY GEOGRAPHIC REGION

- 4.1 World Historic Transparent Conductive Films (TCF Market Size by Geographic Region (2019-2024)
- 4.1.1 Global Transparent Conductive Films (TCF Annual Sales by Geographic Region (2019-2024)



- 4.1.2 Global Transparent Conductive Films (TCF Annual Revenue by Geographic Region (2019-2024)
- 4.2 World Historic Transparent Conductive Films (TCF Market Size by Country/Region (2019-2024)
- 4.2.1 Global Transparent Conductive Films (TCF Annual Sales by Country/Region (2019-2024)
- 4.2.2 Global Transparent Conductive Films (TCF Annual Revenue by Country/Region (2019-2024)
- 4.3 Americas Transparent Conductive Films (TCF Sales Growth
- 4.4 APAC Transparent Conductive Films (TCF Sales Growth
- 4.5 Europe Transparent Conductive Films (TCF Sales Growth
- 4.6 Middle East & Africa Transparent Conductive Films (TCF Sales Growth

5 AMERICAS

- 5.1 Americas Transparent Conductive Films (TCF Sales by Country
 - 5.1.1 Americas Transparent Conductive Films (TCF Sales by Country (2019-2024)
 - 5.1.2 Americas Transparent Conductive Films (TCF Revenue by Country (2019-2024)
- 5.2 Americas Transparent Conductive Films (TCF Sales by Type
- 5.3 Americas Transparent Conductive Films (TCF Sales by Application
- 5.4 United States
- 5.5 Canada
- 5.6 Mexico
- 5.7 Brazil

6 APAC

- 6.1 APAC Transparent Conductive Films (TCF Sales by Region
 - 6.1.1 APAC Transparent Conductive Films (TCF Sales by Region (2019-2024)
 - 6.1.2 APAC Transparent Conductive Films (TCF Revenue by Region (2019-2024)
- 6.2 APAC Transparent Conductive Films (TCF Sales by Type
- 6.3 APAC Transparent Conductive Films (TCF Sales by Application
- 6.4 China
- 6.5 Japan
- 6.6 South Korea
- 6.7 Southeast Asia
- 6.8 India
- 6.9 Australia
- 6.10 China Taiwan



7 EUROPE

- 7.1 Europe Transparent Conductive Films (TCF by Country
 - 7.1.1 Europe Transparent Conductive Films (TCF Sales by Country (2019-2024)
 - 7.1.2 Europe Transparent Conductive Films (TCF Revenue by Country (2019-2024)
- 7.2 Europe Transparent Conductive Films (TCF Sales by Type
- 7.3 Europe Transparent Conductive Films (TCF Sales by Application
- 7.4 Germany
- 7.5 France
- 7.6 UK
- 7.7 Italy
- 7.8 Russia

8 MIDDLE EAST & AFRICA

- 8.1 Middle East & Africa Transparent Conductive Films (TCF by Country
- 8.1.1 Middle East & Africa Transparent Conductive Films (TCF Sales by Country (2019-2024)
- 8.1.2 Middle East & Africa Transparent Conductive Films (TCF Revenue by Country (2019-2024)
- 8.2 Middle East & Africa Transparent Conductive Films (TCF Sales by Type
- 8.3 Middle East & Africa Transparent Conductive Films (TCF Sales by Application
- 8.4 Egypt
- 8.5 South Africa
- 8.6 Israel
- 8.7 Turkey
- 8.8 GCC Countries

9 MARKET DRIVERS, CHALLENGES AND TRENDS

- 9.1 Market Drivers & Growth Opportunities
- 9.2 Market Challenges & Risks
- 9.3 Industry Trends

10 MANUFACTURING COST STRUCTURE ANALYSIS

- 10.1 Raw Material and Suppliers
- 10.2 Manufacturing Cost Structure Analysis of Transparent Conductive Films (TCF



- 10.3 Manufacturing Process Analysis of Transparent Conductive Films (TCF
- 10.4 Industry Chain Structure of Transparent Conductive Films (TCF

11 MARKETING, DISTRIBUTORS AND CUSTOMER

- 11.1 Sales Channel
 - 11.1.1 Direct Channels
 - 11.1.2 Indirect Channels
- 11.2 Transparent Conductive Films (TCF Distributors
- 11.3 Transparent Conductive Films (TCF Customer

12 WORLD FORECAST REVIEW FOR TRANSPARENT CONDUCTIVE FILMS (TCF BY GEOGRAPHIC REGION

- 12.1 Global Transparent Conductive Films (TCF Market Size Forecast by Region
 - 12.1.1 Global Transparent Conductive Films (TCF Forecast by Region (2025-2030)
- 12.1.2 Global Transparent Conductive Films (TCF Annual Revenue Forecast by Region (2025-2030)
- 12.2 Americas Forecast by Country
- 12.3 APAC Forecast by Region
- 12.4 Europe Forecast by Country
- 12.5 Middle East & Africa Forecast by Country
- 12.6 Global Transparent Conductive Films (TCF Forecast by Type
- 12.7 Global Transparent Conductive Films (TCF Forecast by Application

13 KEY PLAYERS ANALYSIS

- 13.1 Nitto Denko
 - 13.1.1 Nitto Denko Company Information
- 13.1.2 Nitto Denko Transparent Conductive Films (TCF Product Portfolios and Specifications
- 13.1.3 Nitto Denko Transparent Conductive Films (TCF Sales, Revenue, Price and Gross Margin (2019-2024)
- 13.1.4 Nitto Denko Main Business Overview
- 13.1.5 Nitto Denko Latest Developments
- 13.2 OIKE
 - 13.2.1 OIKE Company Information
 - 13.2.2 OIKE Transparent Conductive Films (TCF Product Portfolios and Specifications
 - 13.2.3 OIKE Transparent Conductive Films (TCF Sales, Revenue, Price and Gross



Margin (2019-2024)

13.2.4 OIKE Main Business Overview

13.2.5 OIKE Latest Developments

13.3 LG Chem

13.3.1 LG Chem Company Information

13.3.2 LG Chem Transparent Conductive Films (TCF Product Portfolios and

Specifications

13.3.3 LG Chem Transparent Conductive Films (TCF Sales, Revenue, Price and

Gross Margin (2019-2024)

13.3.4 LG Chem Main Business Overview

13.3.5 LG Chem Latest Developments

13.4 SEKISUI

13.4.1 SEKISUI Company Information

13.4.2 SEKISUI Transparent Conductive Films (TCF Product Portfolios and

Specifications

13.4.3 SEKISUI Transparent Conductive Films (TCF Sales, Revenue, Price and Gross

Margin (2019-2024)

13.4.4 SEKISUI Main Business Overview

13.4.5 SEKISUI Latest Developments

13.5 GUNZE

13.5.1 GUNZE Company Information

13.5.2 GUNZE Transparent Conductive Films (TCF Product Portfolios and

Specifications

13.5.3 GUNZE Transparent Conductive Films (TCF Sales, Revenue, Price and Gross

Margin (2019-2024)

13.5.4 GUNZE Main Business Overview

13.5.5 GUNZE Latest Developments

13.6 TDK

13.6.1 TDK Company Information

13.6.2 TDK Transparent Conductive Films (TCF Product Portfolios and Specifications

13.6.3 TDK Transparent Conductive Films (TCF Sales, Revenue, Price and Gross

Margin (2019-2024)

13.6.4 TDK Main Business Overview

13.6.5 TDK Latest Developments

13.7 Joinwell

13.7.1 Joinwell Company Information

13.7.2 Joinwell Transparent Conductive Films (TCF Product Portfolios and

Specifications

13.7.3 Joinwell Transparent Conductive Films (TCF Sales, Revenue, Price and Gross



Margin (2019-2024)

- 13.7.4 Joinwell Main Business Overview
- 13.7.5 Joinwell Latest Developments
- 13.8 Ushine
 - 13.8.1 Ushine Company Information
- 13.8.2 Ushine Transparent Conductive Films (TCF Product Portfolios and Specifications
- 13.8.3 Ushine Transparent Conductive Films (TCF Sales, Revenue, Price and Gross Margin (2019-2024)
 - 13.8.4 Ushine Main Business Overview
 - 13.8.5 Ushine Latest Developments
- 13.9 Cambrios
 - 13.9.1 Cambrios Company Information
- 13.9.2 Cambrios Transparent Conductive Films (TCF Product Portfolios and Specifications
- 13.9.3 Cambrios Transparent Conductive Films (TCF Sales, Revenue, Price and Gross Margin (2019-2024)
 - 13.9.4 Cambrios Main Business Overview
 - 13.9.5 Cambrios Latest Developments
- 13.10 Junhong
 - 13.10.1 Junhong Company Information
- 13.10.2 Junhong Transparent Conductive Films (TCF Product Portfolios and Specifications
- 13.10.3 Junhong Transparent Conductive Films (TCF Sales, Revenue, Price and Gross Margin (2019-2024)
 - 13.10.4 Junhong Main Business Overview
 - 13.10.5 Junhong Latest Developments
- 13.11 Jiangsu Rijiu Optoelectronics
 - 13.11.1 Jiangsu Rijiu Optoelectronics Company Information
- 13.11.2 Jiangsu Rijiu Optoelectronics Transparent Conductive Films (TCF Product Portfolios and Specifications
- 13.11.3 Jiangsu Rijiu Optoelectronics Transparent Conductive Films (TCF Sales, Revenue, Price and Gross Margin (2019-2024)
- 13.11.4 Jiangsu Rijiu Optoelectronics Main Business Overview
- 13.11.5 Jiangsu Rijiu Optoelectronics Latest Developments
- 13.12 Wanshun
 - 13.12.1 Wanshun Company Information
- 13.12.2 Wanshun Transparent Conductive Films (TCF Product Portfolios and Specifications



- 13.12.3 Wanshun Transparent Conductive Films (TCF Sales, Revenue, Price and Gross Margin (2019-2024)
 - 13.12.4 Wanshun Main Business Overview
 - 13.12.5 Wanshun Latest Developments
- 13.13 O-film
 - 13.13.1 O-film Company Information
- 13.13.2 O-film Transparent Conductive Films (TCF Product Portfolios and Specifications
- 13.13.3 O-film Transparent Conductive Films (TCF Sales, Revenue, Price and Gross Margin (2019-2024)
 - 13.13.4 O-film Main Business Overview
 - 13.13.5 O-film Latest Developments
- 13.14 SVG Tech
 - 13.14.1 SVG Tech Company Information
- 13.14.2 SVG Tech Transparent Conductive Films (TCF Product Portfolios and Specifications
- 13.14.3 SVG Tech Transparent Conductive Films (TCF Sales, Revenue, Price and Gross Margin (2019-2024)
 - 13.14.4 SVG Tech Main Business Overview
 - 13.14.5 SVG Tech Latest Developments

14 RESEARCH FINDINGS AND CONCLUSION



List Of Tables

LIST OF TABLES

- Table 1. Transparent Conductive Films (TCF Annual Sales CAGR by Geographic Region (2019, 2023 & 2030) & (\$ millions)
- Table 2. Transparent Conductive Films (TCF Annual Sales CAGR by Country/Region (2019, 2023 & 2030) & (\$ millions)
- Table 3. Major Players of ITO (Indium-Tin Oxide) TCF
- Table 4. Major Players of Nanowires TCF
- Table 5. Major Players of Metal Mesh TCF
- Table 6. Major Players of Graphene TCF
- Table 7. Major Players of Other
- Table 8. Global Transparent Conductive Films (TCF Sales by Type (2019-2024) & (K sqm)
- Table 9. Global Transparent Conductive Films (TCF Sales Market Share by Type (2019-2024)
- Table 10. Global Transparent Conductive Films (TCF Revenue by Type (2019-2024) & (\$ million)
- Table 11. Global Transparent Conductive Films (TCF Revenue Market Share by Type (2019-2024)
- Table 12. Global Transparent Conductive Films (TCF Sale Price by Type (2019-2024) & (USD/sqm)
- Table 13. Global Transparent Conductive Films (TCF Sales by Application (2019-2024) & (K sqm)
- Table 14. Global Transparent Conductive Films (TCF Sales Market Share by Application (2019-2024)
- Table 15. Global Transparent Conductive Films (TCF Revenue by Application (2019-2024)
- Table 16. Global Transparent Conductive Films (TCF Revenue Market Share by Application (2019-2024)
- Table 17. Global Transparent Conductive Films (TCF Sale Price by Application (2019-2024) & (USD/sqm)
- Table 18. Global Transparent Conductive Films (TCF Sales by Company (2019-2024) & (K sqm)
- Table 19. Global Transparent Conductive Films (TCF Sales Market Share by Company (2019-2024)
- Table 20. Global Transparent Conductive Films (TCF Revenue by Company (2019-2024) (\$ Millions)



- Table 21. Global Transparent Conductive Films (TCF Revenue Market Share by Company (2019-2024)
- Table 22. Global Transparent Conductive Films (TCF Sale Price by Company (2019-2024) & (USD/sqm)
- Table 23. Key Manufacturers Transparent Conductive Films (TCF Producing Area Distribution and Sales Area
- Table 24. Players Transparent Conductive Films (TCF Products Offered
- Table 25. Transparent Conductive Films (TCF Concentration Ratio (CR3, CR5 and CR10) & (2019-2024)
- Table 26. New Products and Potential Entrants
- Table 27. Mergers & Acquisitions, Expansion
- Table 28. Global Transparent Conductive Films (TCF Sales by Geographic Region (2019-2024) & (K sqm)
- Table 29. Global Transparent Conductive Films (TCF Sales Market Share Geographic Region (2019-2024)
- Table 30. Global Transparent Conductive Films (TCF Revenue by Geographic Region (2019-2024) & (\$ millions)
- Table 31. Global Transparent Conductive Films (TCF Revenue Market Share by Geographic Region (2019-2024)
- Table 32. Global Transparent Conductive Films (TCF Sales by Country/Region (2019-2024) & (K sqm)
- Table 33. Global Transparent Conductive Films (TCF Sales Market Share by Country/Region (2019-2024)
- Table 34. Global Transparent Conductive Films (TCF Revenue by Country/Region (2019-2024) & (\$ millions)
- Table 35. Global Transparent Conductive Films (TCF Revenue Market Share by Country/Region (2019-2024)
- Table 36. Americas Transparent Conductive Films (TCF Sales by Country (2019-2024) & (K sqm)
- Table 37. Americas Transparent Conductive Films (TCF Sales Market Share by Country (2019-2024)
- Table 38. Americas Transparent Conductive Films (TCF Revenue by Country (2019-2024) & (\$ Millions)
- Table 39. Americas Transparent Conductive Films (TCF Revenue Market Share by Country (2019-2024)
- Table 40. Americas Transparent Conductive Films (TCF Sales by Type (2019-2024) & (K sqm)
- Table 41. Americas Transparent Conductive Films (TCF Sales by Application (2019-2024) & (K sqm)



- Table 42. APAC Transparent Conductive Films (TCF Sales by Region (2019-2024) & (K sqm)
- Table 43. APAC Transparent Conductive Films (TCF Sales Market Share by Region (2019-2024)
- Table 44. APAC Transparent Conductive Films (TCF Revenue by Region (2019-2024) & (\$ Millions)
- Table 45. APAC Transparent Conductive Films (TCF Revenue Market Share by Region (2019-2024)
- Table 46. APAC Transparent Conductive Films (TCF Sales by Type (2019-2024) & (K sqm)
- Table 47. APAC Transparent Conductive Films (TCF Sales by Application (2019-2024) & (K sqm)
- Table 48. Europe Transparent Conductive Films (TCF Sales by Country (2019-2024) & (K sqm)
- Table 49. Europe Transparent Conductive Films (TCF Sales Market Share by Country (2019-2024)
- Table 50. Europe Transparent Conductive Films (TCF Revenue by Country (2019-2024) & (\$ Millions)
- Table 51. Europe Transparent Conductive Films (TCF Revenue Market Share by Country (2019-2024)
- Table 52. Europe Transparent Conductive Films (TCF Sales by Type (2019-2024) & (K sqm)
- Table 53. Europe Transparent Conductive Films (TCF Sales by Application (2019-2024) & (K sqm)
- Table 54. Middle East & Africa Transparent Conductive Films (TCF Sales by Country (2019-2024) & (K sqm)
- Table 55. Middle East & Africa Transparent Conductive Films (TCF Sales Market Share by Country (2019-2024)
- Table 56. Middle East & Africa Transparent Conductive Films (TCF Revenue by Country (2019-2024) & (\$ Millions)
- Table 57. Middle East & Africa Transparent Conductive Films (TCF Revenue Market Share by Country (2019-2024)
- Table 58. Middle East & Africa Transparent Conductive Films (TCF Sales by Type (2019-2024) & (K sqm)
- Table 59. Middle East & Africa Transparent Conductive Films (TCF Sales by Application (2019-2024) & (K sqm)
- Table 60. Key Market Drivers & Growth Opportunities of Transparent Conductive Films (TCF
- Table 61. Key Market Challenges & Risks of Transparent Conductive Films (TCF



- Table 62. Key Industry Trends of Transparent Conductive Films (TCF
- Table 63. Transparent Conductive Films (TCF Raw Material
- Table 64. Key Suppliers of Raw Materials
- Table 65. Transparent Conductive Films (TCF Distributors List
- Table 66. Transparent Conductive Films (TCF Customer List
- Table 67. Global Transparent Conductive Films (TCF Sales Forecast by Region (2025-2030) & (K sqm)
- Table 68. Global Transparent Conductive Films (TCF Revenue Forecast by Region (2025-2030) & (\$ millions)
- Table 69. Americas Transparent Conductive Films (TCF Sales Forecast by Country (2025-2030) & (K sqm)
- Table 70. Americas Transparent Conductive Films (TCF Revenue Forecast by Country (2025-2030) & (\$ millions)
- Table 71. APAC Transparent Conductive Films (TCF Sales Forecast by Region (2025-2030) & (K sqm)
- Table 72. APAC Transparent Conductive Films (TCF Revenue Forecast by Region (2025-2030) & (\$ millions)
- Table 73. Europe Transparent Conductive Films (TCF Sales Forecast by Country (2025-2030) & (K sqm)
- Table 74. Europe Transparent Conductive Films (TCF Revenue Forecast by Country (2025-2030) & (\$ millions)
- Table 75. Middle East & Africa Transparent Conductive Films (TCF Sales Forecast by Country (2025-2030) & (K sqm)
- Table 76. Middle East & Africa Transparent Conductive Films (TCF Revenue Forecast by Country (2025-2030) & (\$ millions)
- Table 77. Global Transparent Conductive Films (TCF Sales Forecast by Type (2025-2030) & (K sqm)
- Table 78. Global Transparent Conductive Films (TCF Revenue Forecast by Type (2025-2030) & (\$ Millions)
- Table 79. Global Transparent Conductive Films (TCF Sales Forecast by Application (2025-2030) & (K sqm)
- Table 80. Global Transparent Conductive Films (TCF Revenue Forecast by Application (2025-2030) & (\$ Millions)
- Table 81. Nitto Denko Basic Information, Transparent Conductive Films (TCF Manufacturing Base, Sales Area and Its Competitors
- Table 82. Nitto Denko Transparent Conductive Films (TCF Product Portfolios and Specifications
- Table 83. Nitto Denko Transparent Conductive Films (TCF Sales (K sqm), Revenue (\$ Million), Price (USD/sqm) and Gross Margin (2019-2024)



Table 84. Nitto Denko Main Business

Table 85. Nitto Denko Latest Developments

Table 86. OIKE Basic Information, Transparent Conductive Films (TCF Manufacturing

Base, Sales Area and Its Competitors

Table 87. OIKE Transparent Conductive Films (TCF Product Portfolios and Specifications

Table 88. OIKE Transparent Conductive Films (TCF Sales (K sqm), Revenue (\$

Million), Price (USD/sqm) and Gross Margin (2019-2024)

Table 89. OIKE Main Business

Table 90. OIKE Latest Developments

Table 91. LG Chem Basic Information, Transparent Conductive Films (TCF

Manufacturing Base, Sales Area and Its Competitors

Table 92. LG Chem Transparent Conductive Films (TCF Product Portfolios and Specifications

Table 93. LG Chem Transparent Conductive Films (TCF Sales (K sqm), Revenue (\$

Million), Price (USD/sqm) and Gross Margin (2019-2024)

Table 94. LG Chem Main Business

Table 95. LG Chem Latest Developments

Table 96. SEKISUI Basic Information, Transparent Conductive Films (TCF

Manufacturing Base, Sales Area and Its Competitors

Table 97. SEKISUI Transparent Conductive Films (TCF Product Portfolios and Specifications

Table 98. SEKISUI Transparent Conductive Films (TCF Sales (K sqm), Revenue (\$

Million), Price (USD/sqm) and Gross Margin (2019-2024)

Table 99. SEKISUI Main Business

Table 100. SEKISUI Latest Developments

Table 101. GUNZE Basic Information, Transparent Conductive Films (TCF

Manufacturing Base, Sales Area and Its Competitors

Table 102. GUNZE Transparent Conductive Films (TCF Product Portfolios and Specifications

Table 103. GUNZE Transparent Conductive Films (TCF Sales (K sqm), Revenue (\$

Million), Price (USD/sqm) and Gross Margin (2019-2024)

Table 104. GUNZE Main Business

Table 105. GUNZE Latest Developments

Table 106. TDK Basic Information, Transparent Conductive Films (TCF Manufacturing

Base, Sales Area and Its Competitors

Table 107. TDK Transparent Conductive Films (TCF Product Portfolios and Specifications

Table 108. TDK Transparent Conductive Films (TCF Sales (K sqm), Revenue (\$



Million), Price (USD/sqm) and Gross Margin (2019-2024)

Table 109. TDK Main Business

Table 110. TDK Latest Developments

Table 111. Joinwell Basic Information, Transparent Conductive Films (TCF

Manufacturing Base, Sales Area and Its Competitors

Table 112. Joinwell Transparent Conductive Films (TCF Product Portfolios and Specifications

Table 113. Joinwell Transparent Conductive Films (TCF Sales (K sqm), Revenue (\$

Million), Price (USD/sqm) and Gross Margin (2019-2024)

Table 114. Joinwell Main Business

Table 115. Joinwell Latest Developments

Table 116. Ushine Basic Information, Transparent Conductive Films (TCF

Manufacturing Base, Sales Area and Its Competitors

Table 117. Ushine Transparent Conductive Films (TCF Product Portfolios and Specifications

Table 118. Ushine Transparent Conductive Films (TCF Sales (K sqm), Revenue (\$

Million), Price (USD/sqm) and Gross Margin (2019-2024)

Table 119. Ushine Main Business

Table 120. Ushine Latest Developments

Table 121. Cambrios Basic Information, Transparent Conductive Films (TCF

Manufacturing Base, Sales Area and Its Competitors

Table 122. Cambrios Transparent Conductive Films (TCF Product Portfolios and Specifications

Table 123. Cambrios Transparent Conductive Films (TCF Sales (K sqm), Revenue (\$

Million), Price (USD/sqm) and Gross Margin (2019-2024)

Table 124. Cambrios Main Business

Table 125. Cambrios Latest Developments

Table 126. Junhong Basic Information, Transparent Conductive Films (TCF

Manufacturing Base, Sales Area and Its Competitors

Table 127. Junhong Transparent Conductive Films (TCF Product Portfolios and Specifications

Table 128. Junhong Transparent Conductive Films (TCF Sales (K sqm), Revenue (\$

Million), Price (USD/sqm) and Gross Margin (2019-2024)

Table 129. Junhong Main Business

Table 130. Junhong Latest Developments

Table 131. Jiangsu Rijiu Optoelectronics Basic Information, Transparent Conductive

Films (TCF Manufacturing Base, Sales Area and Its Competitors

Table 132. Jiangsu Rijiu Optoelectronics Transparent Conductive Films (TCF Product Portfolios and Specifications



Table 133. Jiangsu Rijiu Optoelectronics Transparent Conductive Films (TCF Sales (K

sqm), Revenue (\$ Million), Price (USD/sqm) and Gross Margin (2019-2024)

Table 134. Jiangsu Rijiu Optoelectronics Main Business

Table 135. Jiangsu Rijiu Optoelectronics Latest Developments

Table 136. Wanshun Basic Information, Transparent Conductive Films (TCF

Manufacturing Base, Sales Area and Its Competitors

Table 137. Wanshun Transparent Conductive Films (TCF Product Portfolios and Specifications

Table 138. Wanshun Transparent Conductive Films (TCF Sales (K sqm), Revenue (\$

Million), Price (USD/sqm) and Gross Margin (2019-2024)

Table 139. Wanshun Main Business

Table 140. Wanshun Latest Developments

Table 141. O-film Basic Information, Transparent Conductive Films (TCF Manufacturing

Base, Sales Area and Its Competitors

Table 142. O-film Transparent Conductive Films (TCF Product Portfolios and

Specifications

Table 143. O-film Transparent Conductive Films (TCF Sales (K sqm), Revenue (\$

Million), Price (USD/sqm) and Gross Margin (2019-2024)

Table 144. O-film Main Business

Table 145. O-film Latest Developments

Table 146. SVG Tech Basic Information, Transparent Conductive Films (TCF

Manufacturing Base, Sales Area and Its Competitors

Table 147. SVG Tech Transparent Conductive Films (TCF Product Portfolios and

Specifications

Table 148. SVG Tech Transparent Conductive Films (TCF Sales (K sqm), Revenue (\$

Million), Price (USD/sqm) and Gross Margin (2019-2024)

Table 149. SVG Tech Main Business

Table 150. SVG Tech Latest Developments



List Of Figures

LIST OF FIGURES

- Figure 1. Picture of Transparent Conductive Films (TCF
- Figure 2. Transparent Conductive Films (TCF Report Years Considered
- Figure 3. Research Objectives
- Figure 4. Research Methodology
- Figure 5. Research Process and Data Source
- Figure 6. Global Transparent Conductive Films (TCF Sales Growth Rate 2019-2030 (K sqm)
- Figure 7. Global Transparent Conductive Films (TCF Revenue Growth Rate 2019-2030 (\$ Millions)
- Figure 8. Transparent Conductive Films (TCF Sales by Region (2019, 2023 & 2030) & (\$ Millions)
- Figure 9. Product Picture of ITO (Indium-Tin Oxide) TCF
- Figure 10. Product Picture of Nanowires TCF
- Figure 11. Product Picture of Metal Mesh TCF
- Figure 12. Product Picture of Graphene TCF
- Figure 13. Product Picture of Other
- Figure 14. Global Transparent Conductive Films (TCF Sales Market Share by Type in 2023
- Figure 15. Global Transparent Conductive Films (TCF Revenue Market Share by Type (2019-2024)
- Figure 16. Transparent Conductive Films (TCF Consumed in Flat Panel Displays
- Figure 17. Global Transparent Conductive Films (TCF Market: Flat Panel Displays (2019-2024) & (K sqm)
- Figure 18. Transparent Conductive Films (TCF Consumed in PC
- Figure 19. Global Transparent Conductive Films (TCF Market: PC (2019-2024) & (K sqm)
- Figure 20. Transparent Conductive Films (TCF Consumed in Smartphones
- Figure 21. Global Transparent Conductive Films (TCF Market: Smartphones (2019-2024) & (K sqm)
- Figure 22. Transparent Conductive Films (TCF Consumed in Wearable Devices
- Figure 23. Global Transparent Conductive Films (TCF Market: Wearable Devices (2019-2024) & (K sqm)
- Figure 24. Transparent Conductive Films (TCF Consumed in Other
- Figure 25. Global Transparent Conductive Films (TCF Market: Other (2019-2024) & (K sqm)



- Figure 26. Global Transparent Conductive Films (TCF Sales Market Share by Application (2023)
- Figure 27. Global Transparent Conductive Films (TCF Revenue Market Share by Application in 2023
- Figure 28. Transparent Conductive Films (TCF Sales Market by Company in 2023 (K sqm)
- Figure 29. Global Transparent Conductive Films (TCF Sales Market Share by Company in 2023
- Figure 30. Transparent Conductive Films (TCF Revenue Market by Company in 2023 (\$ Million)
- Figure 31. Global Transparent Conductive Films (TCF Revenue Market Share by Company in 2023
- Figure 32. Global Transparent Conductive Films (TCF Sales Market Share by Geographic Region (2019-2024)
- Figure 33. Global Transparent Conductive Films (TCF Revenue Market Share by Geographic Region in 2023
- Figure 34. Americas Transparent Conductive Films (TCF Sales 2019-2024 (K sqm)
- Figure 35. Americas Transparent Conductive Films (TCF Revenue 2019-2024 (\$ Millions)
- Figure 36. APAC Transparent Conductive Films (TCF Sales 2019-2024 (K sqm)
- Figure 37. APAC Transparent Conductive Films (TCF Revenue 2019-2024 (\$ Millions)
- Figure 38. Europe Transparent Conductive Films (TCF Sales 2019-2024 (K sqm)
- Figure 39. Europe Transparent Conductive Films (TCF Revenue 2019-2024 (\$ Millions)
- Figure 40. Middle East & Africa Transparent Conductive Films (TCF Sales 2019-2024 (K sqm)
- Figure 41. Middle East & Africa Transparent Conductive Films (TCF Revenue 2019-2024 (\$ Millions)
- Figure 42. Americas Transparent Conductive Films (TCF Sales Market Share by Country in 2023
- Figure 43. Americas Transparent Conductive Films (TCF Revenue Market Share by Country in 2023
- Figure 44. Americas Transparent Conductive Films (TCF Sales Market Share by Type (2019-2024)
- Figure 45. Americas Transparent Conductive Films (TCF Sales Market Share by Application (2019-2024)
- Figure 46. United States Transparent Conductive Films (TCF Revenue Growth 2019-2024 (\$ Millions)
- Figure 47. Canada Transparent Conductive Films (TCF Revenue Growth 2019-2024 (\$ Millions)



- Figure 48. Mexico Transparent Conductive Films (TCF Revenue Growth 2019-2024 (\$ Millions)
- Figure 49. Brazil Transparent Conductive Films (TCF Revenue Growth 2019-2024 (\$ Millions)
- Figure 50. APAC Transparent Conductive Films (TCF Sales Market Share by Region in 2023
- Figure 51. APAC Transparent Conductive Films (TCF Revenue Market Share by Regions in 2023
- Figure 52. APAC Transparent Conductive Films (TCF Sales Market Share by Type (2019-2024)
- Figure 53. APAC Transparent Conductive Films (TCF Sales Market Share by Application (2019-2024)
- Figure 54. China Transparent Conductive Films (TCF Revenue Growth 2019-2024 (\$ Millions)
- Figure 55. Japan Transparent Conductive Films (TCF Revenue Growth 2019-2024 (\$ Millions)
- Figure 56. South Korea Transparent Conductive Films (TCF Revenue Growth 2019-2024 (\$ Millions)
- Figure 57. Southeast Asia Transparent Conductive Films (TCF Revenue Growth 2019-2024 (\$ Millions)
- Figure 58. India Transparent Conductive Films (TCF Revenue Growth 2019-2024 (\$ Millions)
- Figure 59. Australia Transparent Conductive Films (TCF Revenue Growth 2019-2024 (\$ Millions)
- Figure 60. China Taiwan Transparent Conductive Films (TCF Revenue Growth 2019-2024 (\$ Millions)
- Figure 61. Europe Transparent Conductive Films (TCF Sales Market Share by Country in 2023
- Figure 62. Europe Transparent Conductive Films (TCF Revenue Market Share by Country in 2023
- Figure 63. Europe Transparent Conductive Films (TCF Sales Market Share by Type (2019-2024)
- Figure 64. Europe Transparent Conductive Films (TCF Sales Market Share by Application (2019-2024)
- Figure 65. Germany Transparent Conductive Films (TCF Revenue Growth 2019-2024 (\$ Millions)
- Figure 66. France Transparent Conductive Films (TCF Revenue Growth 2019-2024 (\$ Millions)
- Figure 67. UK Transparent Conductive Films (TCF Revenue Growth 2019-2024 (\$



Millions)

Figure 68. Italy Transparent Conductive Films (TCF Revenue Growth 2019-2024 (\$ Millions)

Figure 69. Russia Transparent Conductive Films (TCF Revenue Growth 2019-2024 (\$ Millions)

Figure 70. Middle East & Africa Transparent Conductive Films (TCF Sales Market Share by Country in 2023

Figure 71. Middle East & Africa Transparent Conductive Films (TCF Revenue Market Share by Country in 2023

Figure 72. Middle East & Africa Transparent Conductive Films (TCF Sales Market Share by Type (2019-2024)

Figure 73. Middle East & Africa Transparent Conductive Films (TCF Sales Market Share by Application (2019-2024)

Figure 74. Egypt Transparent Conductive Films (TCF Revenue Growth 2019-2024 (\$ Millions)

Figure 75. South Africa Transparent Conductive Films (TCF Revenue Growth 2019-2024 (\$ Millions)

Figure 76. Israel Transparent Conductive Films (TCF Revenue Growth 2019-2024 (\$ Millions)

Figure 77. Turkey Transparent Conductive Films (TCF Revenue Growth 2019-2024 (\$ Millions)

Figure 78. GCC Country Transparent Conductive Films (TCF Revenue Growth 2019-2024 (\$ Millions)

Figure 79. Manufacturing Cost Structure Analysis of Transparent Conductive Films (TCF in 2023

Figure 80. Manufacturing Process Analysis of Transparent Conductive Films (TCF

Figure 81. Industry Chain Structure of Transparent Conductive Films (TCF

Figure 82. Channels of Distribution

Figure 83. Global Transparent Conductive Films (TCF Sales Market Forecast by Region (2025-2030)

Figure 84. Global Transparent Conductive Films (TCF Revenue Market Share Forecast by Region (2025-2030)

Figure 85. Global Transparent Conductive Films (TCF Sales Market Share Forecast by Type (2025-2030)

Figure 86. Global Transparent Conductive Films (TCF Revenue Market Share Forecast by Type (2025-2030)

Figure 87. Global Transparent Conductive Films (TCF Sales Market Share Forecast by Application (2025-2030)

Figure 88. Global Transparent Conductive Films (TCF Revenue Market Share Forecast



by Application (2025-2030)



I would like to order

Product name: Global Transparent Conductive Films (TCF Market Growth 2024-2030

Product link: https://marketpublishers.com/r/G1691D2266F8EN.html

Price: US\$ 3,660.00 (Single User License / Electronic Delivery)

If you want to order Corporate License or Hard Copy, please, contact our Customer

Service:

info@marketpublishers.com

Payment

First name: Last name: Email:

To pay by Credit Card (Visa, MasterCard, American Express, PayPal), please, click button on product page https://marketpublishers.com/r/G1691D2266F8EN.html

To pay by Wire Transfer, please, fill in your contact details in the form below:

Company:	
Address:	
City:	
Zip code:	
Country:	
Tel:	
Fax:	
Your message:	
	**All fields are required
	Custumer signature

To place an order via fax simply print this form, fill in the information below and fax the completed form to +44 20 7900 3970

& Conditions at https://marketpublishers.com/docs/terms.html

Please, note that by ordering from marketpublishers.com you are agreeing to our Terms