

Global Trailer Hospital Market Growth 2023-2029

https://marketpublishers.com/r/GD3273BF4004EN.html

Date: August 2023

Pages: 106

Price: US\$ 3,660.00 (Single User License)

ID: GD3273BF4004EN

Abstracts

The report requires updating with new data and is sent in 48 hours after order is placed.

According to our (LP Info Research) latest study, the global Trailer Hospital market size was valued at US\$ million in 2022. With growing demand in downstream market and recovery from influence of COVID-19 and the Russia-Ukraine War, the Trailer Hospital is forecast to a readjusted size of US\$ million by 2029 with a CAGR of % during review period.

The research report highlights the growth potential of the global Trailer Hospital market. With recovery from influence of COVID-19 and the Russia-Ukraine War, Trailer Hospital are expected to show stable growth in the future market. However, product differentiation, reducing costs, and supply chain optimization remain crucial for the widespread adoption of Trailer Hospital. Market players need to invest in research and development, forge strategic partnerships, and align their offerings with evolving consumer preferences to capitalize on the immense opportunities presented by the Trailer Hospital market.

Key Features:

The report on Trailer Hospital market reflects various aspects and provide valuable insights into the industry.

Market Size and Growth: The research report provide an overview of the current size and growth of the Trailer Hospital market. It may include historical data, market segmentation by Type (e.g., 0-100 Beds, 100-200 Beds), and regional breakdowns.

Market Drivers and Challenges: The report can identify and analyse the factors driving the growth of the Trailer Hospital market, such as government regulations,



environmental concerns, technological advancements, and changing consumer preferences. It can also highlight the challenges faced by the industry, including infrastructure limitations, range anxiety, and high upfront costs.

Competitive Landscape: The research report provides analysis of the competitive landscape within the Trailer Hospital market. It includes profiles of key players, their market share, strategies, and product offerings. The report can also highlight emerging players and their potential impact on the market.

Technological Developments: The research report can delve into the latest technological developments in the Trailer Hospital industry. This include advancements in Trailer Hospital technology, Trailer Hospital new entrants, Trailer Hospital new investment, and other innovations that are shaping the future of Trailer Hospital.

Downstream Procumbent Preference: The report can shed light on customer procumbent behaviour and adoption trends in the Trailer Hospital market. It includes factors influencing customer 'purchasing decisions, preferences for Trailer Hospital product.

Government Policies and Incentives: The research report analyse the impact of government policies and incentives on the Trailer Hospital market. This may include an assessment of regulatory frameworks, subsidies, tax incentives, and other measures aimed at promoting Trailer Hospital market. The report also evaluates the effectiveness of these policies in driving market growth.

Environmental Impact and Sustainability: The research report assess the environmental impact and sustainability aspects of the Trailer Hospital market.

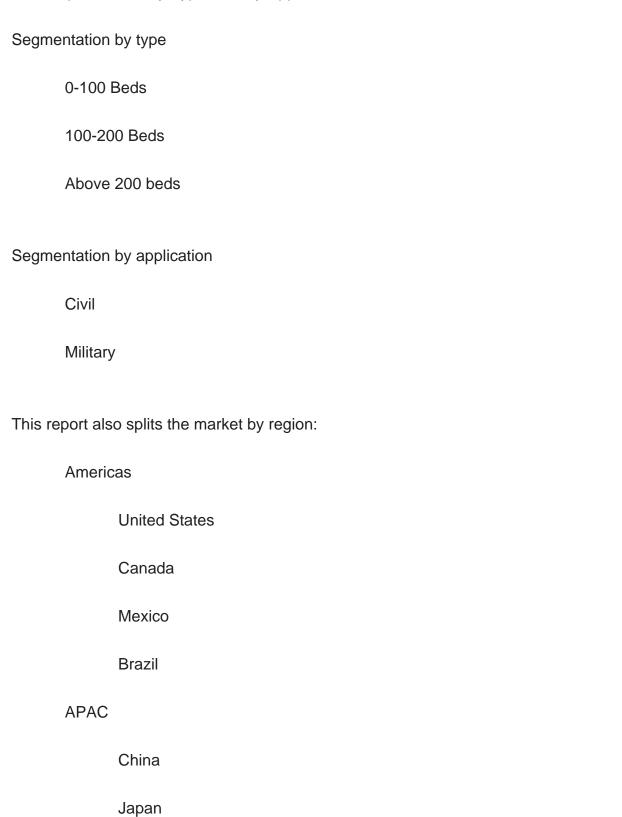
Market Forecasts and Future Outlook: Based on the analysis conducted, the research report provide market forecasts and outlook for the Trailer Hospital industry. This includes projections of market size, growth rates, regional trends, and predictions on technological advancements and policy developments.

Recommendations and Opportunities: The report conclude with recommendations for industry stakeholders, policymakers, and investors. It highlights potential opportunities for market players to capitalize on emerging trends, overcome challenges, and contribute to the growth and development of the Trailer Hospital market.

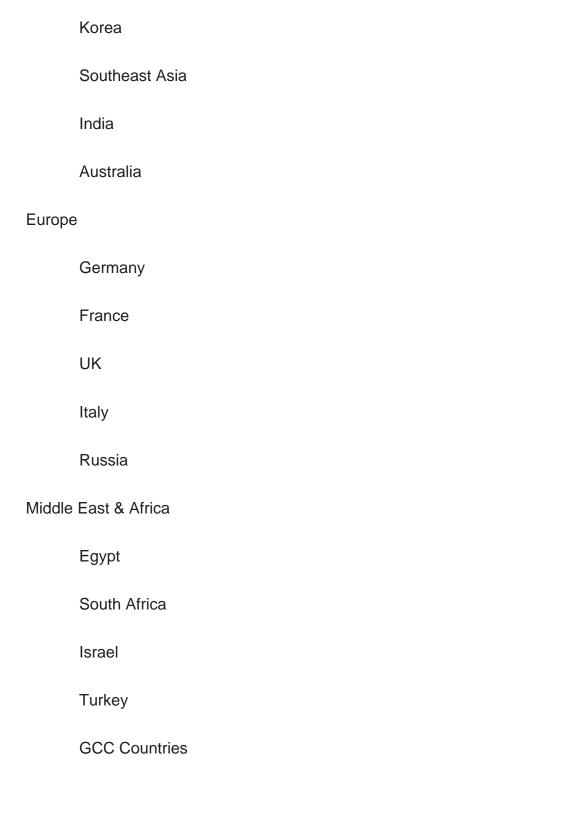
Market Segmentation:



Trailer Hospital market is split by Type and by Application. For the period 2018-2029, the growth among segments provides accurate calculations and forecasts for consumption value by Type, and by Application in terms of volume and value.



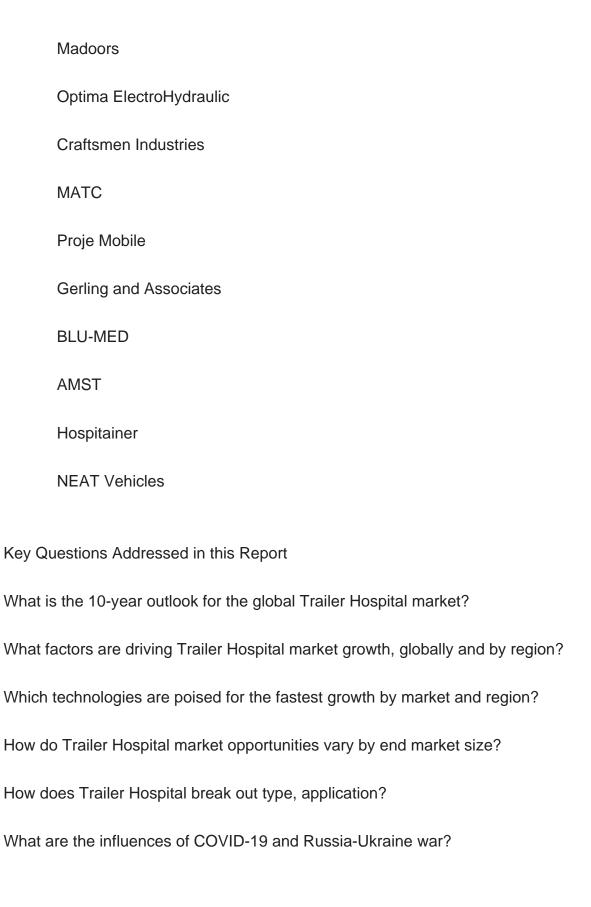




The below companies that are profiled have been selected based on inputs gathered from primary experts and analyzing the company's coverage, product portfolio, its market penetration.

MED-1







Contents

1 SCOPE OF THE REPORT

- 1.1 Market Introduction
- 1.2 Years Considered
- 1.3 Research Objectives
- 1.4 Market Research Methodology
- 1.5 Research Process and Data Source
- 1.6 Economic Indicators
- 1.7 Currency Considered
- 1.8 Market Estimation Caveats

2 EXECUTIVE SUMMARY

- 2.1 World Market Overview
 - 2.1.1 Global Trailer Hospital Annual Sales 2018-2029
- 2.1.2 World Current & Future Analysis for Trailer Hospital by Geographic Region, 2018, 2022 & 2029
- 2.1.3 World Current & Future Analysis for Trailer Hospital by Country/Region, 2018, 2022 & 2029
- 2.2 Trailer Hospital Segment by Type
 - 2.2.1 0-100 Beds
 - 2.2.2 100-200 Beds
 - 2.2.3 Above 200 beds
- 2.3 Trailer Hospital Sales by Type
- 2.3.1 Global Trailer Hospital Sales Market Share by Type (2018-2023)
- 2.3.2 Global Trailer Hospital Revenue and Market Share by Type (2018-2023)
- 2.3.3 Global Trailer Hospital Sale Price by Type (2018-2023)
- 2.4 Trailer Hospital Segment by Application
 - 2.4.1 Civil
 - 2.4.2 Military
- 2.5 Trailer Hospital Sales by Application
 - 2.5.1 Global Trailer Hospital Sale Market Share by Application (2018-2023)
 - 2.5.2 Global Trailer Hospital Revenue and Market Share by Application (2018-2023)
 - 2.5.3 Global Trailer Hospital Sale Price by Application (2018-2023)

3 GLOBAL TRAILER HOSPITAL BY COMPANY



- 3.1 Global Trailer Hospital Breakdown Data by Company
 - 3.1.1 Global Trailer Hospital Annual Sales by Company (2018-2023)
 - 3.1.2 Global Trailer Hospital Sales Market Share by Company (2018-2023)
- 3.2 Global Trailer Hospital Annual Revenue by Company (2018-2023)
 - 3.2.1 Global Trailer Hospital Revenue by Company (2018-2023)
- 3.2.2 Global Trailer Hospital Revenue Market Share by Company (2018-2023)
- 3.3 Global Trailer Hospital Sale Price by Company
- 3.4 Key Manufacturers Trailer Hospital Producing Area Distribution, Sales Area, Product Type
- 3.4.1 Key Manufacturers Trailer Hospital Product Location Distribution
- 3.4.2 Players Trailer Hospital Products Offered
- 3.5 Market Concentration Rate Analysis
 - 3.5.1 Competition Landscape Analysis
 - 3.5.2 Concentration Ratio (CR3, CR5 and CR10) & (2018-2023)
- 3.6 New Products and Potential Entrants
- 3.7 Mergers & Acquisitions, Expansion

4 WORLD HISTORIC REVIEW FOR TRAILER HOSPITAL BY GEOGRAPHIC REGION

- 4.1 World Historic Trailer Hospital Market Size by Geographic Region (2018-2023)
- 4.1.1 Global Trailer Hospital Annual Sales by Geographic Region (2018-2023)
- 4.1.2 Global Trailer Hospital Annual Revenue by Geographic Region (2018-2023)
- 4.2 World Historic Trailer Hospital Market Size by Country/Region (2018-2023)
 - 4.2.1 Global Trailer Hospital Annual Sales by Country/Region (2018-2023)
 - 4.2.2 Global Trailer Hospital Annual Revenue by Country/Region (2018-2023)
- 4.3 Americas Trailer Hospital Sales Growth
- 4.4 APAC Trailer Hospital Sales Growth
- 4.5 Europe Trailer Hospital Sales Growth
- 4.6 Middle East & Africa Trailer Hospital Sales Growth

5 AMERICAS

- 5.1 Americas Trailer Hospital Sales by Country
 - 5.1.1 Americas Trailer Hospital Sales by Country (2018-2023)
 - 5.1.2 Americas Trailer Hospital Revenue by Country (2018-2023)
- 5.2 Americas Trailer Hospital Sales by Type
- 5.3 Americas Trailer Hospital Sales by Application
- 5.4 United States



- 5.5 Canada
- 5.6 Mexico
- 5.7 Brazil

6 APAC

- 6.1 APAC Trailer Hospital Sales by Region
 - 6.1.1 APAC Trailer Hospital Sales by Region (2018-2023)
 - 6.1.2 APAC Trailer Hospital Revenue by Region (2018-2023)
- 6.2 APAC Trailer Hospital Sales by Type
- 6.3 APAC Trailer Hospital Sales by Application
- 6.4 China
- 6.5 Japan
- 6.6 South Korea
- 6.7 Southeast Asia
- 6.8 India
- 6.9 Australia
- 6.10 China Taiwan

7 EUROPE

- 7.1 Europe Trailer Hospital by Country
 - 7.1.1 Europe Trailer Hospital Sales by Country (2018-2023)
 - 7.1.2 Europe Trailer Hospital Revenue by Country (2018-2023)
- 7.2 Europe Trailer Hospital Sales by Type
- 7.3 Europe Trailer Hospital Sales by Application
- 7.4 Germany
- 7.5 France
- 7.6 UK
- 7.7 Italy
- 7.8 Russia

8 MIDDLE EAST & AFRICA

- 8.1 Middle East & Africa Trailer Hospital by Country
 - 8.1.1 Middle East & Africa Trailer Hospital Sales by Country (2018-2023)
 - 8.1.2 Middle East & Africa Trailer Hospital Revenue by Country (2018-2023)
- 8.2 Middle East & Africa Trailer Hospital Sales by Type
- 8.3 Middle East & Africa Trailer Hospital Sales by Application



- 8.4 Egypt
- 8.5 South Africa
- 8.6 Israel
- 8.7 Turkey
- 8.8 GCC Countries

9 MARKET DRIVERS, CHALLENGES AND TRENDS

- 9.1 Market Drivers & Growth Opportunities
- 9.2 Market Challenges & Risks
- 9.3 Industry Trends

10 MANUFACTURING COST STRUCTURE ANALYSIS

- 10.1 Raw Material and Suppliers
- 10.2 Manufacturing Cost Structure Analysis of Trailer Hospital
- 10.3 Manufacturing Process Analysis of Trailer Hospital
- 10.4 Industry Chain Structure of Trailer Hospital

11 MARKETING, DISTRIBUTORS AND CUSTOMER

- 11.1 Sales Channel
 - 11.1.1 Direct Channels
- 11.1.2 Indirect Channels
- 11.2 Trailer Hospital Distributors
- 11.3 Trailer Hospital Customer

12 WORLD FORECAST REVIEW FOR TRAILER HOSPITAL BY GEOGRAPHIC REGION

- 12.1 Global Trailer Hospital Market Size Forecast by Region
- 12.1.1 Global Trailer Hospital Forecast by Region (2024-2029)
- 12.1.2 Global Trailer Hospital Annual Revenue Forecast by Region (2024-2029)
- 12.2 Americas Forecast by Country
- 12.3 APAC Forecast by Region
- 12.4 Europe Forecast by Country
- 12.5 Middle East & Africa Forecast by Country
- 12.6 Global Trailer Hospital Forecast by Type
- 12.7 Global Trailer Hospital Forecast by Application



13 KEY PLAYERS ANALYSIS

1	2	1	M	F		1_1
- 1	J		IVI	_	$\boldsymbol{ u}$	-

- 13.1.1 MED-1 Company Information
- 13.1.2 MED-1 Trailer Hospital Product Portfolios and Specifications
- 13.1.3 MED-1 Trailer Hospital Sales, Revenue, Price and Gross Margin (2018-2023)
- 13.1.4 MED-1 Main Business Overview
- 13.1.5 MED-1 Latest Developments

13.2 Madoors

- 13.2.1 Madoors Company Information
- 13.2.2 Madoors Trailer Hospital Product Portfolios and Specifications
- 13.2.3 Madoors Trailer Hospital Sales, Revenue, Price and Gross Margin (2018-2023)
- 13.2.4 Madoors Main Business Overview
- 13.2.5 Madoors Latest Developments
- 13.3 Optima ElectroHydraulic
 - 13.3.1 Optima ElectroHydraulic Company Information
 - 13.3.2 Optima ElectroHydraulic Trailer Hospital Product Portfolios and Specifications
- 13.3.3 Optima ElectroHydraulic Trailer Hospital Sales, Revenue, Price and Gross Margin (2018-2023)
 - 13.3.4 Optima ElectroHydraulic Main Business Overview
 - 13.3.5 Optima ElectroHydraulic Latest Developments
- 13.4 Craftsmen Industries
 - 13.4.1 Craftsmen Industries Company Information
 - 13.4.2 Craftsmen Industries Trailer Hospital Product Portfolios and Specifications
- 13.4.3 Craftsmen Industries Trailer Hospital Sales, Revenue, Price and Gross Margin (2018-2023)
 - 13.4.4 Craftsmen Industries Main Business Overview
 - 13.4.5 Craftsmen Industries Latest Developments

13.5 MATC

- 13.5.1 MATC Company Information
- 13.5.2 MATC Trailer Hospital Product Portfolios and Specifications
- 13.5.3 MATC Trailer Hospital Sales, Revenue, Price and Gross Margin (2018-2023)
- 13.5.4 MATC Main Business Overview
- 13.5.5 MATC Latest Developments

13.6 Proje Mobile

- 13.6.1 Proje Mobile Company Information
- 13.6.2 Proje Mobile Trailer Hospital Product Portfolios and Specifications
- 13.6.3 Proje Mobile Trailer Hospital Sales, Revenue, Price and Gross Margin



(2018-2023)

- 13.6.4 Proje Mobile Main Business Overview
- 13.6.5 Proje Mobile Latest Developments
- 13.7 Gerling and Associates
 - 13.7.1 Gerling and Associates Company Information
- 13.7.2 Gerling and Associates Trailer Hospital Product Portfolios and Specifications
- 13.7.3 Gerling and Associates Trailer Hospital Sales, Revenue, Price and Gross Margin (2018-2023)
 - 13.7.4 Gerling and Associates Main Business Overview
 - 13.7.5 Gerling and Associates Latest Developments
- **13.8 BLU-MED**
 - 13.8.1 BLU-MED Company Information
 - 13.8.2 BLU-MED Trailer Hospital Product Portfolios and Specifications
- 13.8.3 BLU-MED Trailer Hospital Sales, Revenue, Price and Gross Margin (2018-2023)
 - 13.8.4 BLU-MED Main Business Overview
- 13.8.5 BLU-MED Latest Developments
- 13.9 AMST
 - 13.9.1 AMST Company Information
 - 13.9.2 AMST Trailer Hospital Product Portfolios and Specifications
 - 13.9.3 AMST Trailer Hospital Sales, Revenue, Price and Gross Margin (2018-2023)
 - 13.9.4 AMST Main Business Overview
 - 13.9.5 AMST Latest Developments
- 13.10 Hospitainer
 - 13.10.1 Hospitainer Company Information
 - 13.10.2 Hospitainer Trailer Hospital Product Portfolios and Specifications
- 13.10.3 Hospitainer Trailer Hospital Sales, Revenue, Price and Gross Margin (2018-2023)
 - 13.10.4 Hospitainer Main Business Overview
 - 13.10.5 Hospitainer Latest Developments
- 13.11 NEAT Vehicles
 - 13.11.1 NEAT Vehicles Company Information
 - 13.11.2 NEAT Vehicles Trailer Hospital Product Portfolios and Specifications
- 13.11.3 NEAT Vehicles Trailer Hospital Sales, Revenue, Price and Gross Margin (2018-2023)
 - 13.11.4 NEAT Vehicles Main Business Overview
 - 13.11.5 NEAT Vehicles Latest Developments

14 RESEARCH FINDINGS AND CONCLUSION



List Of Tables

LIST OF TABLES

- Table 1. Trailer Hospital Annual Sales CAGR by Geographic Region (2018, 2022 &
- 2029) & (\$ millions)
- Table 2. Trailer Hospital Annual Sales CAGR by Country/Region (2018, 2022 & 2029) & (\$ millions)
- Table 3. Major Players of 0-100 Beds
- Table 4. Major Players of 100-200 Beds
- Table 5. Major Players of Above 200 beds
- Table 6. Global Trailer Hospital Sales by Type (2018-2023) & (Units)
- Table 7. Global Trailer Hospital Sales Market Share by Type (2018-2023)
- Table 8. Global Trailer Hospital Revenue by Type (2018-2023) & (\$ million)
- Table 9. Global Trailer Hospital Revenue Market Share by Type (2018-2023)
- Table 10. Global Trailer Hospital Sale Price by Type (2018-2023) & (US\$/Unit)
- Table 11. Global Trailer Hospital Sales by Application (2018-2023) & (Units)
- Table 12. Global Trailer Hospital Sales Market Share by Application (2018-2023)
- Table 13. Global Trailer Hospital Revenue by Application (2018-2023)
- Table 14. Global Trailer Hospital Revenue Market Share by Application (2018-2023)
- Table 15. Global Trailer Hospital Sale Price by Application (2018-2023) & (US\$/Unit)
- Table 16. Global Trailer Hospital Sales by Company (2018-2023) & (Units)
- Table 17. Global Trailer Hospital Sales Market Share by Company (2018-2023)
- Table 18. Global Trailer Hospital Revenue by Company (2018-2023) (\$ Millions)
- Table 19. Global Trailer Hospital Revenue Market Share by Company (2018-2023)
- Table 20. Global Trailer Hospital Sale Price by Company (2018-2023) & (US\$/Unit)
- Table 21. Key Manufacturers Trailer Hospital Producing Area Distribution and Sales Area
- Table 22. Players Trailer Hospital Products Offered
- Table 23. Trailer Hospital Concentration Ratio (CR3, CR5 and CR10) & (2018-2023)
- Table 24. New Products and Potential Entrants
- Table 25. Mergers & Acquisitions, Expansion
- Table 26. Global Trailer Hospital Sales by Geographic Region (2018-2023) & (Units)
- Table 27. Global Trailer Hospital Sales Market Share Geographic Region (2018-2023)
- Table 28. Global Trailer Hospital Revenue by Geographic Region (2018-2023) & (\$ millions)
- Table 29. Global Trailer Hospital Revenue Market Share by Geographic Region (2018-2023)
- Table 30. Global Trailer Hospital Sales by Country/Region (2018-2023) & (Units)



- Table 31. Global Trailer Hospital Sales Market Share by Country/Region (2018-2023)
- Table 32. Global Trailer Hospital Revenue by Country/Region (2018-2023) & (\$ millions)
- Table 33. Global Trailer Hospital Revenue Market Share by Country/Region (2018-2023)
- Table 34. Americas Trailer Hospital Sales by Country (2018-2023) & (Units)
- Table 35. Americas Trailer Hospital Sales Market Share by Country (2018-2023)
- Table 36. Americas Trailer Hospital Revenue by Country (2018-2023) & (\$ Millions)
- Table 37. Americas Trailer Hospital Revenue Market Share by Country (2018-2023)
- Table 38. Americas Trailer Hospital Sales by Type (2018-2023) & (Units)
- Table 39. Americas Trailer Hospital Sales by Application (2018-2023) & (Units)
- Table 40. APAC Trailer Hospital Sales by Region (2018-2023) & (Units)
- Table 41. APAC Trailer Hospital Sales Market Share by Region (2018-2023)
- Table 42. APAC Trailer Hospital Revenue by Region (2018-2023) & (\$ Millions)
- Table 43. APAC Trailer Hospital Revenue Market Share by Region (2018-2023)
- Table 44. APAC Trailer Hospital Sales by Type (2018-2023) & (Units)
- Table 45. APAC Trailer Hospital Sales by Application (2018-2023) & (Units)
- Table 46. Europe Trailer Hospital Sales by Country (2018-2023) & (Units)
- Table 47. Europe Trailer Hospital Sales Market Share by Country (2018-2023)
- Table 48. Europe Trailer Hospital Revenue by Country (2018-2023) & (\$ Millions)
- Table 49. Europe Trailer Hospital Revenue Market Share by Country (2018-2023)
- Table 50. Europe Trailer Hospital Sales by Type (2018-2023) & (Units)
- Table 51. Europe Trailer Hospital Sales by Application (2018-2023) & (Units)
- Table 52. Middle East & Africa Trailer Hospital Sales by Country (2018-2023) & (Units)
- Table 53. Middle East & Africa Trailer Hospital Sales Market Share by Country (2018-2023)
- Table 54. Middle East & Africa Trailer Hospital Revenue by Country (2018-2023) & (\$ Millions)
- Table 55. Middle East & Africa Trailer Hospital Revenue Market Share by Country (2018-2023)
- Table 56. Middle East & Africa Trailer Hospital Sales by Type (2018-2023) & (Units)
- Table 57. Middle East & Africa Trailer Hospital Sales by Application (2018-2023) & (Units)
- Table 58. Key Market Drivers & Growth Opportunities of Trailer Hospital
- Table 59. Key Market Challenges & Risks of Trailer Hospital
- Table 60. Key Industry Trends of Trailer Hospital
- Table 61. Trailer Hospital Raw Material
- Table 62. Key Suppliers of Raw Materials
- Table 63. Trailer Hospital Distributors List
- Table 64. Trailer Hospital Customer List



- Table 65. Global Trailer Hospital Sales Forecast by Region (2024-2029) & (Units)
- Table 66. Global Trailer Hospital Revenue Forecast by Region (2024-2029) & (\$ millions)
- Table 67. Americas Trailer Hospital Sales Forecast by Country (2024-2029) & (Units)
- Table 68. Americas Trailer Hospital Revenue Forecast by Country (2024-2029) & (\$ millions)
- Table 69. APAC Trailer Hospital Sales Forecast by Region (2024-2029) & (Units)
- Table 70. APAC Trailer Hospital Revenue Forecast by Region (2024-2029) & (\$ millions)
- Table 71. Europe Trailer Hospital Sales Forecast by Country (2024-2029) & (Units)
- Table 72. Europe Trailer Hospital Revenue Forecast by Country (2024-2029) & (\$ millions)
- Table 73. Middle East & Africa Trailer Hospital Sales Forecast by Country (2024-2029) & (Units)
- Table 74. Middle East & Africa Trailer Hospital Revenue Forecast by Country (2024-2029) & (\$ millions)
- Table 75. Global Trailer Hospital Sales Forecast by Type (2024-2029) & (Units)
- Table 76. Global Trailer Hospital Revenue Forecast by Type (2024-2029) & (\$ Millions)
- Table 77. Global Trailer Hospital Sales Forecast by Application (2024-2029) & (Units)
- Table 78. Global Trailer Hospital Revenue Forecast by Application (2024-2029) & (\$ Millions)
- Table 79. MED-1 Basic Information, Trailer Hospital Manufacturing Base, Sales Area and Its Competitors
- Table 80. MED-1 Trailer Hospital Product Portfolios and Specifications
- Table 81. MED-1 Trailer Hospital Sales (Units), Revenue (\$ Million), Price (US\$/Unit) and Gross Margin (2018-2023)
- Table 82. MED-1 Main Business
- Table 83. MED-1 Latest Developments
- Table 84. Madoors Basic Information, Trailer Hospital Manufacturing Base, Sales Area and Its Competitors
- Table 85. Madoors Trailer Hospital Product Portfolios and Specifications
- Table 86. Madoors Trailer Hospital Sales (Units), Revenue (\$ Million), Price (US\$/Unit) and Gross Margin (2018-2023)
- Table 87. Madoors Main Business
- Table 88. Madoors Latest Developments
- Table 89. Optima ElectroHydraulic Basic Information, Trailer Hospital Manufacturing Base, Sales Area and Its Competitors
- Table 90. Optima ElectroHydraulic Trailer Hospital Product Portfolios and Specifications
- Table 91. Optima ElectroHydraulic Trailer Hospital Sales (Units), Revenue (\$ Million),



Price (US\$/Unit) and Gross Margin (2018-2023)

Table 92. Optima ElectroHydraulic Main Business

Table 93. Optima ElectroHydraulic Latest Developments

Table 94. Craftsmen Industries Basic Information, Trailer Hospital Manufacturing Base,

Sales Area and Its Competitors

Table 95. Craftsmen Industries Trailer Hospital Product Portfolios and Specifications

Table 96. Craftsmen Industries Trailer Hospital Sales (Units), Revenue (\$ Million), Price (US\$/Unit) and Gross Margin (2018-2023)

Table 97. Craftsmen Industries Main Business

Table 98. Craftsmen Industries Latest Developments

Table 99. MATC Basic Information, Trailer Hospital Manufacturing Base, Sales Area and Its Competitors

Table 100. MATC Trailer Hospital Product Portfolios and Specifications

Table 101. MATC Trailer Hospital Sales (Units), Revenue (\$ Million), Price (US\$/Unit)

and Gross Margin (2018-2023)

Table 102. MATC Main Business

Table 103. MATC Latest Developments

Table 104. Proje Mobile Basic Information, Trailer Hospital Manufacturing Base, Sales Area and Its Competitors

Table 105. Proje Mobile Trailer Hospital Product Portfolios and Specifications

Table 106. Proje Mobile Trailer Hospital Sales (Units), Revenue (\$ Million), Price

(US\$/Unit) and Gross Margin (2018-2023)

Table 107. Proje Mobile Main Business

Table 108. Proje Mobile Latest Developments

Table 109. Gerling and Associates Basic Information, Trailer Hospital Manufacturing

Base, Sales Area and Its Competitors

Table 110. Gerling and Associates Trailer Hospital Product Portfolios and Specifications

Table 111. Gerling and Associates Trailer Hospital Sales (Units), Revenue (\$ Million),

Price (US\$/Unit) and Gross Margin (2018-2023)

Table 112. Gerling and Associates Main Business

Table 113. Gerling and Associates Latest Developments

Table 114. BLU-MED Basic Information, Trailer Hospital Manufacturing Base, Sales

Area and Its Competitors

Table 115. BLU-MED Trailer Hospital Product Portfolios and Specifications

Table 116. BLU-MED Trailer Hospital Sales (Units), Revenue (\$ Million), Price

(US\$/Unit) and Gross Margin (2018-2023)

Table 117. BLU-MED Main Business

Table 118. BLU-MED Latest Developments

Table 119. AMST Basic Information, Trailer Hospital Manufacturing Base, Sales Area



and Its Competitors

Table 120. AMST Trailer Hospital Product Portfolios and Specifications

Table 121. AMST Trailer Hospital Sales (Units), Revenue (\$ Million), Price (US\$/Unit)

and Gross Margin (2018-2023)

Table 122. AMST Main Business

Table 123. AMST Latest Developments

Table 124. Hospitainer Basic Information, Trailer Hospital Manufacturing Base, Sales

Area and Its Competitors

Table 125. Hospitainer Trailer Hospital Product Portfolios and Specifications

Table 126. Hospitainer Trailer Hospital Sales (Units), Revenue (\$ Million), Price

(US\$/Unit) and Gross Margin (2018-2023)

Table 127. Hospitainer Main Business

Table 128. Hospitainer Latest Developments

Table 129. NEAT Vehicles Basic Information, Trailer Hospital Manufacturing Base,

Sales Area and Its Competitors

Table 130. NEAT Vehicles Trailer Hospital Product Portfolios and Specifications

Table 131. NEAT Vehicles Trailer Hospital Sales (Units), Revenue (\$ Million), Price

(US\$/Unit) and Gross Margin (2018-2023)

Table 132. NEAT Vehicles Main Business

Table 133. NEAT Vehicles Latest Developments

List of Figures

Figure 1. Picture of Trailer Hospital

Figure 2. Trailer Hospital Report Years Considered

Figure 3. Research Objectives

Figure 4. Research Methodology

Figure 5. Research Process and Data Source

Figure 6. Global Trailer Hospital Sales Growth Rate 2018-2029 (Units)

Figure 7. Global Trailer Hospital Revenue Growth Rate 2018-2029 (\$ Millions)

Figure 8. Trailer Hospital Sales by Region (2018, 2022 & 2029) & (\$ Millions)

Figure 9. Product Picture of 0-100 Beds

Figure 10. Product Picture of 100-200 Beds

Figure 11. Product Picture of Above 200 beds

Figure 12. Global Trailer Hospital Sales Market Share by Type in 2022

Figure 13. Global Trailer Hospital Revenue Market Share by Type (2018-2023)

Figure 14. Trailer Hospital Consumed in Civil

Figure 15. Global Trailer Hospital Market: Civil (2018-2023) & (Units)

Figure 16. Trailer Hospital Consumed in Military

Figure 17. Global Trailer Hospital Market: Military (2018-2023) & (Units)

Figure 18. Global Trailer Hospital Sales Market Share by Application (2022)



- Figure 19. Global Trailer Hospital Revenue Market Share by Application in 2022
- Figure 20. Trailer Hospital Sales Market by Company in 2022 (Units)
- Figure 21. Global Trailer Hospital Sales Market Share by Company in 2022
- Figure 22. Trailer Hospital Revenue Market by Company in 2022 (\$ Million)
- Figure 23. Global Trailer Hospital Revenue Market Share by Company in 2022
- Figure 24. Global Trailer Hospital Sales Market Share by Geographic Region (2018-2023)
- Figure 25. Global Trailer Hospital Revenue Market Share by Geographic Region in 2022
- Figure 26. Americas Trailer Hospital Sales 2018-2023 (Units)
- Figure 27. Americas Trailer Hospital Revenue 2018-2023 (\$ Millions)
- Figure 28. APAC Trailer Hospital Sales 2018-2023 (Units)
- Figure 29. APAC Trailer Hospital Revenue 2018-2023 (\$ Millions)
- Figure 30. Europe Trailer Hospital Sales 2018-2023 (Units)
- Figure 31. Europe Trailer Hospital Revenue 2018-2023 (\$ Millions)
- Figure 32. Middle East & Africa Trailer Hospital Sales 2018-2023 (Units)
- Figure 33. Middle East & Africa Trailer Hospital Revenue 2018-2023 (\$ Millions)
- Figure 34. Americas Trailer Hospital Sales Market Share by Country in 2022
- Figure 35. Americas Trailer Hospital Revenue Market Share by Country in 2022
- Figure 36. Americas Trailer Hospital Sales Market Share by Type (2018-2023)
- Figure 37. Americas Trailer Hospital Sales Market Share by Application (2018-2023)
- Figure 38. United States Trailer Hospital Revenue Growth 2018-2023 (\$ Millions)
- Figure 39. Canada Trailer Hospital Revenue Growth 2018-2023 (\$ Millions)
- Figure 40. Mexico Trailer Hospital Revenue Growth 2018-2023 (\$ Millions)
- Figure 41. Brazil Trailer Hospital Revenue Growth 2018-2023 (\$ Millions)
- Figure 42. APAC Trailer Hospital Sales Market Share by Region in 2022
- Figure 43. APAC Trailer Hospital Revenue Market Share by Regions in 2022
- Figure 44. APAC Trailer Hospital Sales Market Share by Type (2018-2023)
- Figure 45. APAC Trailer Hospital Sales Market Share by Application (2018-2023)
- Figure 46. China Trailer Hospital Revenue Growth 2018-2023 (\$ Millions)
- Figure 47. Japan Trailer Hospital Revenue Growth 2018-2023 (\$ Millions)
- Figure 48. South Korea Trailer Hospital Revenue Growth 2018-2023 (\$ Millions)
- Figure 49. Southeast Asia Trailer Hospital Revenue Growth 2018-2023 (\$ Millions)
- Figure 50. India Trailer Hospital Revenue Growth 2018-2023 (\$ Millions)
- Figure 51. Australia Trailer Hospital Revenue Growth 2018-2023 (\$ Millions)
- Figure 52. China Taiwan Trailer Hospital Revenue Growth 2018-2023 (\$ Millions)
- Figure 53. Europe Trailer Hospital Sales Market Share by Country in 2022
- Figure 54. Europe Trailer Hospital Revenue Market Share by Country in 2022
- Figure 55. Europe Trailer Hospital Sales Market Share by Type (2018-2023)



- Figure 56. Europe Trailer Hospital Sales Market Share by Application (2018-2023)
- Figure 57. Germany Trailer Hospital Revenue Growth 2018-2023 (\$ Millions)
- Figure 58. France Trailer Hospital Revenue Growth 2018-2023 (\$ Millions)
- Figure 59. UK Trailer Hospital Revenue Growth 2018-2023 (\$ Millions)
- Figure 60. Italy Trailer Hospital Revenue Growth 2018-2023 (\$ Millions)
- Figure 61. Russia Trailer Hospital Revenue Growth 2018-2023 (\$ Millions)
- Figure 62. Middle East & Africa Trailer Hospital Sales Market Share by Country in 2022
- Figure 63. Middle East & Africa Trailer Hospital Revenue Market Share by Country in 2022
- Figure 64. Middle East & Africa Trailer Hospital Sales Market Share by Type (2018-2023)
- Figure 65. Middle East & Africa Trailer Hospital Sales Market Share by Application (2018-2023)
- Figure 66. Egypt Trailer Hospital Revenue Growth 2018-2023 (\$ Millions)
- Figure 67. South Africa Trailer Hospital Revenue Growth 2018-2023 (\$ Millions)
- Figure 68. Israel Trailer Hospital Revenue Growth 2018-2023 (\$ Millions)
- Figure 69. Turkey Trailer Hospital Revenue Growth 2018-2023 (\$ Millions)
- Figure 70. GCC Country Trailer Hospital Revenue Growth 2018-2023 (\$ Millions)
- Figure 71. Manufacturing Cost Structure Analysis of Trailer Hospital in 2022
- Figure 72. Manufacturing Process Analysis of Trailer Hospital
- Figure 73. Industry Chain Structure of Trailer Hospital
- Figure 74. Channels of Distribution
- Figure 75. Global Trailer Hospital Sales Market Forecast by Region (2024-2029)
- Figure 76. Global Trailer Hospital Revenue Market Share Forecast by Region (2024-2029)
- Figure 77. Global Trailer Hospital Sales Market Share Forecast by Type (2024-2029)
- Figure 78. Global Trailer Hospital Revenue Market Share Forecast by Type (2024-2029)
- Figure 79. Global Trailer Hospital Sales Market Share Forecast by Application (2024-2029)
- Figure 80. Global Trailer Hospital Revenue Market Share Forecast by Application (2024-2029)



I would like to order

Product name: Global Trailer Hospital Market Growth 2023-2029

Product link: https://marketpublishers.com/r/GD3273BF4004EN.html

Price: US\$ 3,660.00 (Single User License / Electronic Delivery)

If you want to order Corporate License or Hard Copy, please, contact our Customer

Service:

info@marketpublishers.com

Payment

To pay by Credit Card (Visa, MasterCard, American Express, PayPal), please, click button on product page https://marketpublishers.com/r/GD3273BF4004EN.html

To pay by Wire Transfer, please, fill in your contact details in the form below:

First name:	
Last name:	
Email:	
Company:	
Address:	
City:	
Zip code:	
Country:	
Tel:	
Fax:	
Your message:	
	**All fields are required
	Custumer signature

Please, note that by ordering from marketpublishers.com you are agreeing to our Terms & Conditions at https://marketpublishers.com/docs/terms.html

To place an order via fax simply print this form, fill in the information below and fax the completed form to +44 20 7900 3970