

## Global Toothbrush Sterilizer Market Growth 2024-2030

https://marketpublishers.com/r/G1FF096733D0EN.html

Date: June 2024

Pages: 103

Price: US\$ 3,660.00 (Single User License)

ID: G1FF096733D0EN

## **Abstracts**

The report requires updating with new data and is sent in 48 hours after order is placed.

According to our LPI (LP Information) latest study, the global Toothbrush Sterilizer market size was valued at US\$ million in 2023. With growing demand in downstream market, the Toothbrush Sterilizer is forecast to a readjusted size of US\$ million by 2030 with a CAGR of % during review period.

The research report highlights the growth potential of the global Toothbrush Sterilizer market. Toothbrush Sterilizer are expected to show stable growth in the future market. However, product differentiation, reducing costs, and supply chain optimization remain crucial for the widespread adoption of Toothbrush Sterilizer. Market players need to invest in research and development, forge strategic partnerships, and align their offerings with evolving consumer preferences to capitalize on the immense opportunities presented by the Toothbrush Sterilizer market.

Toothbrush sterilizer uses ultraviolet light to sterilize toothbrushes. It is one of the most effective methods at present, which can easily complete the disinfection process.

## Key Features:

The report on Toothbrush Sterilizer market reflects various aspects and provide valuable insights into the industry.

Market Size and Growth: The research report provide an overview of the current size and growth of the Toothbrush Sterilizer market. It may include historical data, market segmentation by Type (e.g., Wall-Mounted Type, Portable Type), and regional breakdowns.



Market Drivers and Challenges: The report can identify and analyse the factors driving the growth of the Toothbrush Sterilizer market, such as government regulations, environmental concerns, technological advancements, and changing consumer preferences. It can also highlight the challenges faced by the industry, including infrastructure limitations, range anxiety, and high upfront costs.

Competitive Landscape: The research report provides analysis of the competitive landscape within the Toothbrush Sterilizer market. It includes profiles of key players, their market share, strategies, and product offerings. The report can also highlight emerging players and their potential impact on the market.

Technological Developments: The research report can delve into the latest technological developments in the Toothbrush Sterilizer industry. This include advancements in Toothbrush Sterilizer technology, Toothbrush Sterilizer new entrants, Toothbrush Sterilizer new investment, and other innovations that are shaping the future of Toothbrush Sterilizer.

Downstream Procumbent Preference: The report can shed light on customer procumbent behaviour and adoption trends in the Toothbrush Sterilizer market. It includes factors influencing customer 'purchasing decisions, preferences for Toothbrush Sterilizer product.

Government Policies and Incentives: The research report analyse the impact of government policies and incentives on the Toothbrush Sterilizer market. This may include an assessment of regulatory frameworks, subsidies, tax incentives, and other measures aimed at promoting Toothbrush Sterilizer market. The report also evaluates the effectiveness of these policies in driving market growth.

Environmental Impact and Sustainability: The research report assess the environmental impact and sustainability aspects of the Toothbrush Sterilizer market.

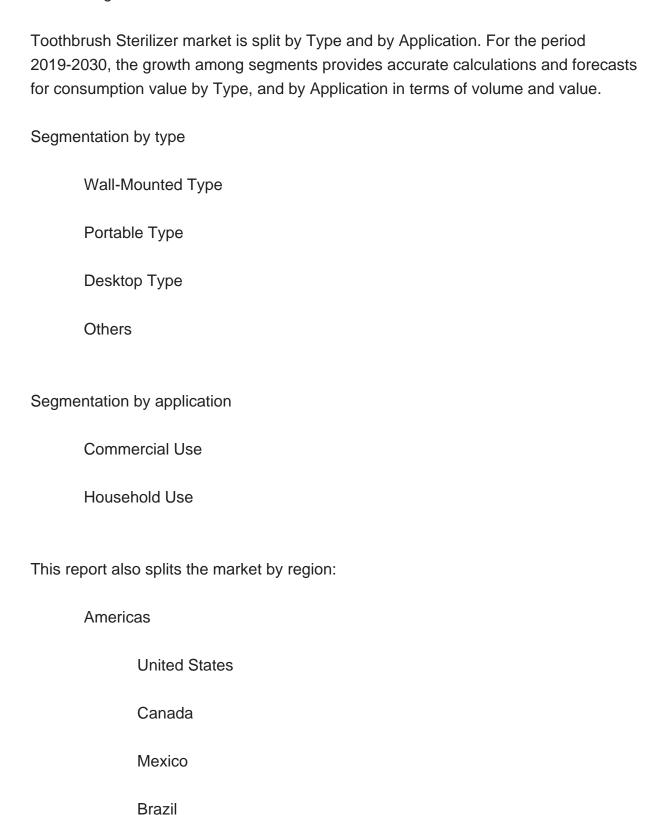
Market Forecasts and Future Outlook: Based on the analysis conducted, the research report provide market forecasts and outlook for the Toothbrush Sterilizer industry. This includes projections of market size, growth rates, regional trends, and predictions on technological advancements and policy developments.

Recommendations and Opportunities: The report conclude with recommendations for industry stakeholders, policymakers, and investors. It highlights potential opportunities for market players to capitalize on emerging trends, overcome challenges, and



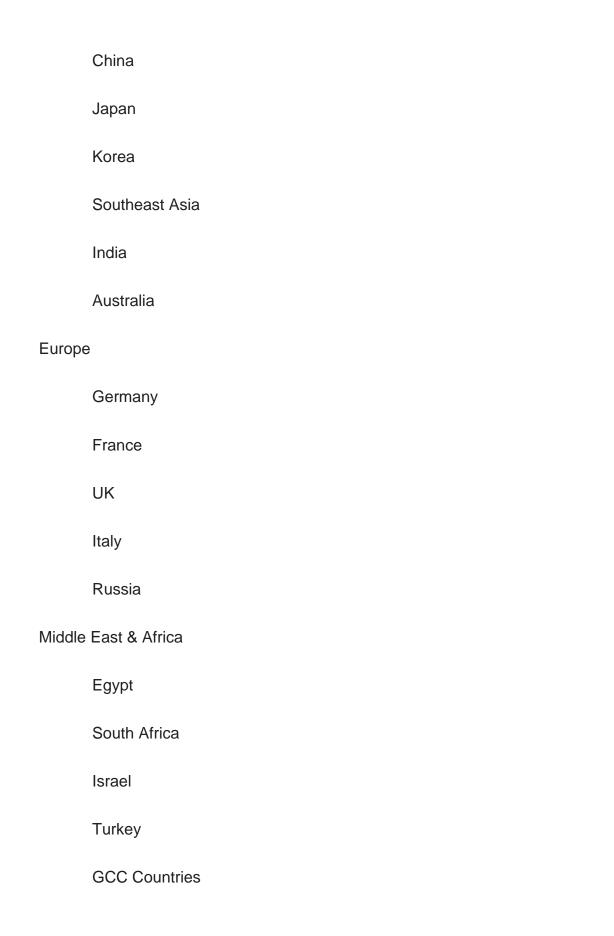
contribute to the growth and development of the Toothbrush Sterilizer market.

Market Segmentation:



**APAC** 

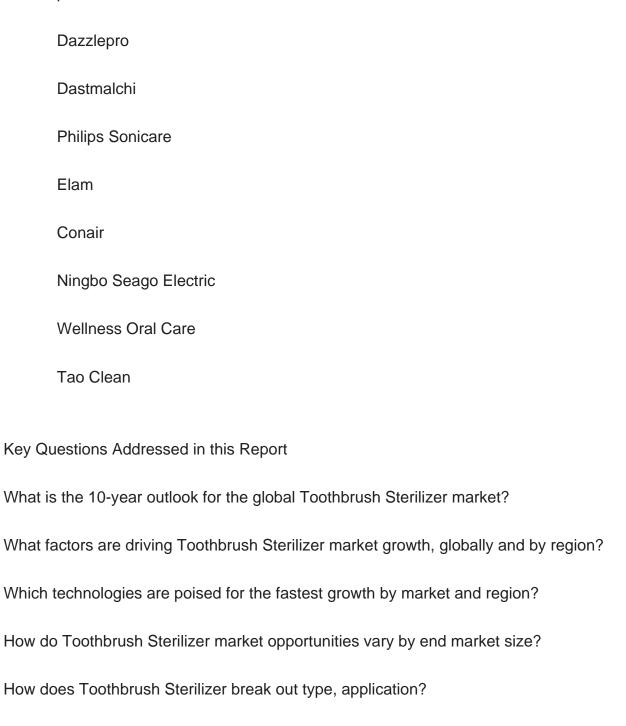




The below companies that are profiled have been selected based on inputs gathered



from primary experts and analyzing the company's coverage, product portfolio, its market penetration.





## **Contents**

#### 1 SCOPE OF THE REPORT

- 1.1 Market Introduction
- 1.2 Years Considered
- 1.3 Research Objectives
- 1.4 Market Research Methodology
- 1.5 Research Process and Data Source
- 1.6 Economic Indicators
- 1.7 Currency Considered
- 1.8 Market Estimation Caveats

## **2 EXECUTIVE SUMMARY**

- 2.1 World Market Overview
  - 2.1.1 Global Toothbrush Sterilizer Annual Sales 2019-2030
- 2.1.2 World Current & Future Analysis for Toothbrush Sterilizer by Geographic Region, 2019, 2023 & 2030
- 2.1.3 World Current & Future Analysis for Toothbrush Sterilizer by Country/Region, 2019, 2023 & 2030
- 2.2 Toothbrush Sterilizer Segment by Type
  - 2.2.1 Wall-Mounted Type
  - 2.2.2 Portable Type
  - 2.2.3 Desktop Type
  - 2.2.4 Others
- 2.3 Toothbrush Sterilizer Sales by Type
- 2.3.1 Global Toothbrush Sterilizer Sales Market Share by Type (2019-2024)
- 2.3.2 Global Toothbrush Sterilizer Revenue and Market Share by Type (2019-2024)
- 2.3.3 Global Toothbrush Sterilizer Sale Price by Type (2019-2024)
- 2.4 Toothbrush Sterilizer Segment by Application
  - 2.4.1 Commercial Use
  - 2.4.2 Household Use
- 2.5 Toothbrush Sterilizer Sales by Application
- 2.5.1 Global Toothbrush Sterilizer Sale Market Share by Application (2019-2024)
- 2.5.2 Global Toothbrush Sterilizer Revenue and Market Share by Application (2019-2024)
  - 2.5.3 Global Toothbrush Sterilizer Sale Price by Application (2019-2024)



#### 3 GLOBAL TOOTHBRUSH STERILIZER BY COMPANY

- 3.1 Global Toothbrush Sterilizer Breakdown Data by Company
  - 3.1.1 Global Toothbrush Sterilizer Annual Sales by Company (2019-2024)
  - 3.1.2 Global Toothbrush Sterilizer Sales Market Share by Company (2019-2024)
- 3.2 Global Toothbrush Sterilizer Annual Revenue by Company (2019-2024)
  - 3.2.1 Global Toothbrush Sterilizer Revenue by Company (2019-2024)
- 3.2.2 Global Toothbrush Sterilizer Revenue Market Share by Company (2019-2024)
- 3.3 Global Toothbrush Sterilizer Sale Price by Company
- 3.4 Key Manufacturers Toothbrush Sterilizer Producing Area Distribution, Sales Area, Product Type
  - 3.4.1 Key Manufacturers Toothbrush Sterilizer Product Location Distribution
  - 3.4.2 Players Toothbrush Sterilizer Products Offered
- 3.5 Market Concentration Rate Analysis
  - 3.5.1 Competition Landscape Analysis
  - 3.5.2 Concentration Ratio (CR3, CR5 and CR10) & (2019-2024)
- 3.6 New Products and Potential Entrants
- 3.7 Mergers & Acquisitions, Expansion

# 4 WORLD HISTORIC REVIEW FOR TOOTHBRUSH STERILIZER BY GEOGRAPHIC REGION

- 4.1 World Historic Toothbrush Sterilizer Market Size by Geographic Region (2019-2024)
- 4.1.1 Global Toothbrush Sterilizer Annual Sales by Geographic Region (2019-2024)
- 4.1.2 Global Toothbrush Sterilizer Annual Revenue by Geographic Region (2019-2024)
- 4.2 World Historic Toothbrush Sterilizer Market Size by Country/Region (2019-2024)
  - 4.2.1 Global Toothbrush Sterilizer Annual Sales by Country/Region (2019-2024)
- 4.2.2 Global Toothbrush Sterilizer Annual Revenue by Country/Region (2019-2024)
- 4.3 Americas Toothbrush Sterilizer Sales Growth
- 4.4 APAC Toothbrush Sterilizer Sales Growth
- 4.5 Europe Toothbrush Sterilizer Sales Growth
- 4.6 Middle East & Africa Toothbrush Sterilizer Sales Growth

## **5 AMERICAS**

- 5.1 Americas Toothbrush Sterilizer Sales by Country
  - 5.1.1 Americas Toothbrush Sterilizer Sales by Country (2019-2024)
  - 5.1.2 Americas Toothbrush Sterilizer Revenue by Country (2019-2024)



- 5.2 Americas Toothbrush Sterilizer Sales by Type
- 5.3 Americas Toothbrush Sterilizer Sales by Application
- 5.4 United States
- 5.5 Canada
- 5.6 Mexico
- 5.7 Brazil

## 6 APAC

- 6.1 APAC Toothbrush Sterilizer Sales by Region
  - 6.1.1 APAC Toothbrush Sterilizer Sales by Region (2019-2024)
  - 6.1.2 APAC Toothbrush Sterilizer Revenue by Region (2019-2024)
- 6.2 APAC Toothbrush Sterilizer Sales by Type
- 6.3 APAC Toothbrush Sterilizer Sales by Application
- 6.4 China
- 6.5 Japan
- 6.6 South Korea
- 6.7 Southeast Asia
- 6.8 India
- 6.9 Australia
- 6.10 China Taiwan

## **7 EUROPE**

- 7.1 Europe Toothbrush Sterilizer by Country
  - 7.1.1 Europe Toothbrush Sterilizer Sales by Country (2019-2024)
  - 7.1.2 Europe Toothbrush Sterilizer Revenue by Country (2019-2024)
- 7.2 Europe Toothbrush Sterilizer Sales by Type
- 7.3 Europe Toothbrush Sterilizer Sales by Application
- 7.4 Germany
- 7.5 France
- 7.6 UK
- 7.7 Italy
- 7.8 Russia

## **8 MIDDLE EAST & AFRICA**

- 8.1 Middle East & Africa Toothbrush Sterilizer by Country
  - 8.1.1 Middle East & Africa Toothbrush Sterilizer Sales by Country (2019-2024)



- 8.1.2 Middle East & Africa Toothbrush Sterilizer Revenue by Country (2019-2024)
- 8.2 Middle East & Africa Toothbrush Sterilizer Sales by Type
- 8.3 Middle East & Africa Toothbrush Sterilizer Sales by Application
- 8.4 Egypt
- 8.5 South Africa
- 8.6 Israel
- 8.7 Turkey
- 8.8 GCC Countries

## 9 MARKET DRIVERS, CHALLENGES AND TRENDS

- 9.1 Market Drivers & Growth Opportunities
- 9.2 Market Challenges & Risks
- 9.3 Industry Trends

## 10 MANUFACTURING COST STRUCTURE ANALYSIS

- 10.1 Raw Material and Suppliers
- 10.2 Manufacturing Cost Structure Analysis of Toothbrush Sterilizer
- 10.3 Manufacturing Process Analysis of Toothbrush Sterilizer
- 10.4 Industry Chain Structure of Toothbrush Sterilizer

## 11 MARKETING, DISTRIBUTORS AND CUSTOMER

- 11.1 Sales Channel
  - 11.1.1 Direct Channels
  - 11.1.2 Indirect Channels
- 11.2 Toothbrush Sterilizer Distributors
- 11.3 Toothbrush Sterilizer Customer

# 12 WORLD FORECAST REVIEW FOR TOOTHBRUSH STERILIZER BY GEOGRAPHIC REGION

- 12.1 Global Toothbrush Sterilizer Market Size Forecast by Region
  - 12.1.1 Global Toothbrush Sterilizer Forecast by Region (2025-2030)
  - 12.1.2 Global Toothbrush Sterilizer Annual Revenue Forecast by Region (2025-2030)
- 12.2 Americas Forecast by Country
- 12.3 APAC Forecast by Region
- 12.4 Europe Forecast by Country



- 12.5 Middle East & Africa Forecast by Country
- 12.6 Global Toothbrush Sterilizer Forecast by Type
- 12.7 Global Toothbrush Sterilizer Forecast by Application

## 13 KEY PLAYERS ANALYSIS

- 13.1 Dazzlepro
  - 13.1.1 Dazzlepro Company Information
  - 13.1.2 Dazzlepro Toothbrush Sterilizer Product Portfolios and Specifications
- 13.1.3 Dazzlepro Toothbrush Sterilizer Sales, Revenue, Price and Gross Margin (2019-2024)
  - 13.1.4 Dazzlepro Main Business Overview
  - 13.1.5 Dazzlepro Latest Developments
- 13.2 Dastmalchi
  - 13.2.1 Dastmalchi Company Information
  - 13.2.2 Dastmalchi Toothbrush Sterilizer Product Portfolios and Specifications
- 13.2.3 Dastmalchi Toothbrush Sterilizer Sales, Revenue, Price and Gross Margin (2019-2024)
  - 13.2.4 Dastmalchi Main Business Overview
  - 13.2.5 Dastmalchi Latest Developments
- 13.3 Philips Sonicare
- 13.3.1 Philips Sonicare Company Information
- 13.3.2 Philips Sonicare Toothbrush Sterilizer Product Portfolios and Specifications
- 13.3.3 Philips Sonicare Toothbrush Sterilizer Sales, Revenue, Price and Gross Margin (2019-2024)
- 13.3.4 Philips Sonicare Main Business Overview
- 13.3.5 Philips Sonicare Latest Developments
- 13.4 Elam
  - 13.4.1 Elam Company Information
  - 13.4.2 Elam Toothbrush Sterilizer Product Portfolios and Specifications
- 13.4.3 Elam Toothbrush Sterilizer Sales, Revenue, Price and Gross Margin (2019-2024)
- 13.4.4 Elam Main Business Overview
- 13.4.5 Elam Latest Developments
- 13.5 Conair
  - 13.5.1 Conair Company Information
  - 13.5.2 Conair Toothbrush Sterilizer Product Portfolios and Specifications
- 13.5.3 Conair Toothbrush Sterilizer Sales, Revenue, Price and Gross Margin (2019-2024)



- 13.5.4 Conair Main Business Overview
- 13.5.5 Conair Latest Developments
- 13.6 Ningbo Seago Electric
  - 13.6.1 Ningbo Seago Electric Company Information
- 13.6.2 Ningbo Seago Electric Toothbrush Sterilizer Product Portfolios and Specifications
- 13.6.3 Ningbo Seago Electric Toothbrush Sterilizer Sales, Revenue, Price and Gross Margin (2019-2024)
  - 13.6.4 Ningbo Seago Electric Main Business Overview
  - 13.6.5 Ningbo Seago Electric Latest Developments
- 13.7 Wellness Oral Care
  - 13.7.1 Wellness Oral Care Company Information
- 13.7.2 Wellness Oral Care Toothbrush Sterilizer Product Portfolios and Specifications
- 13.7.3 Wellness Oral Care Toothbrush Sterilizer Sales, Revenue, Price and Gross Margin (2019-2024)
  - 13.7.4 Wellness Oral Care Main Business Overview
  - 13.7.5 Wellness Oral Care Latest Developments
- 13.8 Tao Clean
  - 13.8.1 Tao Clean Company Information
  - 13.8.2 Tao Clean Toothbrush Sterilizer Product Portfolios and Specifications
- 13.8.3 Tao Clean Toothbrush Sterilizer Sales, Revenue, Price and Gross Margin (2019-2024)
  - 13.8.4 Tao Clean Main Business Overview
  - 13.8.5 Tao Clean Latest Developments

## 14 RESEARCH FINDINGS AND CONCLUSION



## **List Of Tables**

## LIST OF TABLES

- Table 1. Toothbrush Sterilizer Annual Sales CAGR by Geographic Region (2019, 2023
- & 2030) & (\$ millions)
- Table 2. Toothbrush Sterilizer Annual Sales CAGR by Country/Region (2019, 2023 &
- 2030) & (\$ millions)
- Table 3. Major Players of Wall-Mounted Type
- Table 4. Major Players of Portable Type
- Table 5. Major Players of Desktop Type
- Table 6. Major Players of Others
- Table 7. Global Toothbrush Sterilizer Sales by Type (2019-2024) & (K Units)
- Table 8. Global Toothbrush Sterilizer Sales Market Share by Type (2019-2024)
- Table 9. Global Toothbrush Sterilizer Revenue by Type (2019-2024) & (\$ million)
- Table 10. Global Toothbrush Sterilizer Revenue Market Share by Type (2019-2024)
- Table 11. Global Toothbrush Sterilizer Sale Price by Type (2019-2024) & (US\$/Unit)
- Table 12. Global Toothbrush Sterilizer Sales by Application (2019-2024) & (K Units)
- Table 13. Global Toothbrush Sterilizer Sales Market Share by Application (2019-2024)
- Table 14. Global Toothbrush Sterilizer Revenue by Application (2019-2024)
- Table 15. Global Toothbrush Sterilizer Revenue Market Share by Application (2019-2024)
- Table 16. Global Toothbrush Sterilizer Sale Price by Application (2019-2024) & (US\$/Unit)
- Table 17. Global Toothbrush Sterilizer Sales by Company (2019-2024) & (K Units)
- Table 18. Global Toothbrush Sterilizer Sales Market Share by Company (2019-2024)
- Table 19. Global Toothbrush Sterilizer Revenue by Company (2019-2024) (\$ Millions)
- Table 20. Global Toothbrush Sterilizer Revenue Market Share by Company (2019-2024)
- Table 21. Global Toothbrush Sterilizer Sale Price by Company (2019-2024) & (US\$/Unit)
- Table 22. Key Manufacturers Toothbrush Sterilizer Producing Area Distribution and Sales Area
- Table 23. Players Toothbrush Sterilizer Products Offered
- Table 24. Toothbrush Sterilizer Concentration Ratio (CR3, CR5 and CR10) & (2019-2024)
- Table 25. New Products and Potential Entrants
- Table 26. Mergers & Acquisitions, Expansion
- Table 27. Global Toothbrush Sterilizer Sales by Geographic Region (2019-2024) & (K



## Units)

- Table 28. Global Toothbrush Sterilizer Sales Market Share Geographic Region (2019-2024)
- Table 29. Global Toothbrush Sterilizer Revenue by Geographic Region (2019-2024) & (\$ millions)
- Table 30. Global Toothbrush Sterilizer Revenue Market Share by Geographic Region (2019-2024)
- Table 31. Global Toothbrush Sterilizer Sales by Country/Region (2019-2024) & (K Units)
- Table 32. Global Toothbrush Sterilizer Sales Market Share by Country/Region (2019-2024)
- Table 33. Global Toothbrush Sterilizer Revenue by Country/Region (2019-2024) & (\$ millions)
- Table 34. Global Toothbrush Sterilizer Revenue Market Share by Country/Region (2019-2024)
- Table 35. Americas Toothbrush Sterilizer Sales by Country (2019-2024) & (K Units)
- Table 36. Americas Toothbrush Sterilizer Sales Market Share by Country (2019-2024)
- Table 37. Americas Toothbrush Sterilizer Revenue by Country (2019-2024) & (\$ Millions)
- Table 38. Americas Toothbrush Sterilizer Revenue Market Share by Country (2019-2024)
- Table 39. Americas Toothbrush Sterilizer Sales by Type (2019-2024) & (K Units)
- Table 40. Americas Toothbrush Sterilizer Sales by Application (2019-2024) & (K Units)
- Table 41. APAC Toothbrush Sterilizer Sales by Region (2019-2024) & (K Units)
- Table 42. APAC Toothbrush Sterilizer Sales Market Share by Region (2019-2024)
- Table 43. APAC Toothbrush Sterilizer Revenue by Region (2019-2024) & (\$ Millions)
- Table 44. APAC Toothbrush Sterilizer Revenue Market Share by Region (2019-2024)
- Table 45. APAC Toothbrush Sterilizer Sales by Type (2019-2024) & (K Units)
- Table 46. APAC Toothbrush Sterilizer Sales by Application (2019-2024) & (K Units)
- Table 47. Europe Toothbrush Sterilizer Sales by Country (2019-2024) & (K Units)
- Table 48. Europe Toothbrush Sterilizer Sales Market Share by Country (2019-2024)
- Table 49. Europe Toothbrush Sterilizer Revenue by Country (2019-2024) & (\$ Millions)
- Table 50. Europe Toothbrush Sterilizer Revenue Market Share by Country (2019-2024)
- Table 51. Europe Toothbrush Sterilizer Sales by Type (2019-2024) & (K Units)
- Table 52. Europe Toothbrush Sterilizer Sales by Application (2019-2024) & (K Units)
- Table 53. Middle East & Africa Toothbrush Sterilizer Sales by Country (2019-2024) & (K Units)
- Table 54. Middle East & Africa Toothbrush Sterilizer Sales Market Share by Country (2019-2024)



- Table 55. Middle East & Africa Toothbrush Sterilizer Revenue by Country (2019-2024) & (\$ Millions)
- Table 56. Middle East & Africa Toothbrush Sterilizer Revenue Market Share by Country (2019-2024)
- Table 57. Middle East & Africa Toothbrush Sterilizer Sales by Type (2019-2024) & (K Units)
- Table 58. Middle East & Africa Toothbrush Sterilizer Sales by Application (2019-2024) & (K Units)
- Table 59. Key Market Drivers & Growth Opportunities of Toothbrush Sterilizer
- Table 60. Key Market Challenges & Risks of Toothbrush Sterilizer
- Table 61. Key Industry Trends of Toothbrush Sterilizer
- Table 62. Toothbrush Sterilizer Raw Material
- Table 63. Key Suppliers of Raw Materials
- Table 64. Toothbrush Sterilizer Distributors List
- Table 65. Toothbrush Sterilizer Customer List
- Table 66. Global Toothbrush Sterilizer Sales Forecast by Region (2025-2030) & (K Units)
- Table 67. Global Toothbrush Sterilizer Revenue Forecast by Region (2025-2030) & (\$ millions)
- Table 68. Americas Toothbrush Sterilizer Sales Forecast by Country (2025-2030) & (K Units)
- Table 69. Americas Toothbrush Sterilizer Revenue Forecast by Country (2025-2030) & (\$ millions)
- Table 70. APAC Toothbrush Sterilizer Sales Forecast by Region (2025-2030) & (K Units)
- Table 71. APAC Toothbrush Sterilizer Revenue Forecast by Region (2025-2030) & (\$ millions)
- Table 72. Europe Toothbrush Sterilizer Sales Forecast by Country (2025-2030) & (K Units)
- Table 73. Europe Toothbrush Sterilizer Revenue Forecast by Country (2025-2030) & (\$ millions)
- Table 74. Middle East & Africa Toothbrush Sterilizer Sales Forecast by Country (2025-2030) & (K Units)
- Table 75. Middle East & Africa Toothbrush Sterilizer Revenue Forecast by Country (2025-2030) & (\$ millions)
- Table 76. Global Toothbrush Sterilizer Sales Forecast by Type (2025-2030) & (K Units)
- Table 77. Global Toothbrush Sterilizer Revenue Forecast by Type (2025-2030) & (\$ Millions)
- Table 78. Global Toothbrush Sterilizer Sales Forecast by Application (2025-2030) & (K



## Units)

Table 79. Global Toothbrush Sterilizer Revenue Forecast by Application (2025-2030) & (\$ Millions)

Table 80. Dazzlepro Basic Information, Toothbrush Sterilizer Manufacturing Base, Sales Area and Its Competitors

Table 81. Dazzlepro Toothbrush Sterilizer Product Portfolios and Specifications

Table 82. Dazzlepro Toothbrush Sterilizer Sales (K Units), Revenue (\$ Million), Price (US\$/Unit) and Gross Margin (2019-2024)

Table 83. Dazzlepro Main Business

Table 84. Dazzlepro Latest Developments

Table 85. Dastmalchi Basic Information, Toothbrush Sterilizer Manufacturing Base,

Sales Area and Its Competitors

Table 86. Dastmalchi Toothbrush Sterilizer Product Portfolios and Specifications

Table 87. Dastmalchi Toothbrush Sterilizer Sales (K Units), Revenue (\$ Million), Price (US\$/Unit) and Gross Margin (2019-2024)

Table 88. Dastmalchi Main Business

Table 89. Dastmalchi Latest Developments

Table 90. Philips Sonicare Basic Information, Toothbrush Sterilizer Manufacturing Base, Sales Area and Its Competitors

Table 91. Philips Sonicare Toothbrush Sterilizer Product Portfolios and Specifications

Table 92. Philips Sonicare Toothbrush Sterilizer Sales (K Units), Revenue (\$ Million),

Price (US\$/Unit) and Gross Margin (2019-2024)

Table 93. Philips Sonicare Main Business

Table 94. Philips Sonicare Latest Developments

Table 95. Elam Basic Information, Toothbrush Sterilizer Manufacturing Base, Sales Area and Its Competitors

Table 96. Elam Toothbrush Sterilizer Product Portfolios and Specifications

Table 97. Elam Toothbrush Sterilizer Sales (K Units), Revenue (\$ Million), Price (US\$/Unit) and Gross Margin (2019-2024)

Table 98. Elam Main Business

Table 99. Elam Latest Developments

Table 100. Conair Basic Information, Toothbrush Sterilizer Manufacturing Base, Sales Area and Its Competitors

Table 101. Conair Toothbrush Sterilizer Product Portfolios and Specifications

Table 102. Conair Toothbrush Sterilizer Sales (K Units), Revenue (\$ Million), Price (US\$/Unit) and Gross Margin (2019-2024)

Table 103. Conair Main Business

Table 104. Conair Latest Developments

Table 105. Ningbo Seago Electric Basic Information, Toothbrush Sterilizer



Manufacturing Base, Sales Area and Its Competitors

Table 106. Ningbo Seago Electric Toothbrush Sterilizer Product Portfolios and Specifications

Table 107. Ningbo Seago Electric Toothbrush Sterilizer Sales (K Units), Revenue (\$ Million), Price (US\$/Unit) and Gross Margin (2019-2024)

Table 108. Ningbo Seago Electric Main Business

Table 109. Ningbo Seago Electric Latest Developments

Table 110. Wellness Oral Care Basic Information, Toothbrush Sterilizer Manufacturing Base, Sales Area and Its Competitors

Table 111. Wellness Oral Care Toothbrush Sterilizer Product Portfolios and Specifications

Table 112. Wellness Oral Care Toothbrush Sterilizer Sales (K Units), Revenue (\$ Million), Price (US\$/Unit) and Gross Margin (2019-2024)

Table 113. Wellness Oral Care Main Business

Table 114. Wellness Oral Care Latest Developments

Table 115. Tao Clean Basic Information, Toothbrush Sterilizer Manufacturing Base, Sales Area and Its Competitors

Table 116. Tao Clean Toothbrush Sterilizer Product Portfolios and Specifications

Table 117. Tao Clean Toothbrush Sterilizer Sales (K Units), Revenue (\$ Million), Price (US\$/Unit) and Gross Margin (2019-2024)

Table 118. Tao Clean Main Business

Table 119. Tao Clean Latest Developments



## **List Of Figures**

## LIST OF FIGURES

- Figure 1. Picture of Toothbrush Sterilizer
- Figure 2. Toothbrush Sterilizer Report Years Considered
- Figure 3. Research Objectives
- Figure 4. Research Methodology
- Figure 5. Research Process and Data Source
- Figure 6. Global Toothbrush Sterilizer Sales Growth Rate 2019-2030 (K Units)
- Figure 7. Global Toothbrush Sterilizer Revenue Growth Rate 2019-2030 (\$ Millions)
- Figure 8. Toothbrush Sterilizer Sales by Region (2019, 2023 & 2030) & (\$ Millions)
- Figure 9. Product Picture of Wall-Mounted Type
- Figure 10. Product Picture of Portable Type
- Figure 11. Product Picture of Desktop Type
- Figure 12. Product Picture of Others
- Figure 13. Global Toothbrush Sterilizer Sales Market Share by Type in 2023
- Figure 14. Global Toothbrush Sterilizer Revenue Market Share by Type (2019-2024)
- Figure 15. Toothbrush Sterilizer Consumed in Commercial Use
- Figure 16. Global Toothbrush Sterilizer Market: Commercial Use (2019-2024) & (K Units)
- Figure 17. Toothbrush Sterilizer Consumed in Household Use
- Figure 18. Global Toothbrush Sterilizer Market: Household Use (2019-2024) & (K Units)
- Figure 19. Global Toothbrush Sterilizer Sales Market Share by Application (2023)
- Figure 20. Global Toothbrush Sterilizer Revenue Market Share by Application in 2023
- Figure 21. Toothbrush Sterilizer Sales Market by Company in 2023 (K Units)
- Figure 22. Global Toothbrush Sterilizer Sales Market Share by Company in 2023
- Figure 23. Toothbrush Sterilizer Revenue Market by Company in 2023 (\$ Million)
- Figure 24. Global Toothbrush Sterilizer Revenue Market Share by Company in 2023
- Figure 25. Global Toothbrush Sterilizer Sales Market Share by Geographic Region (2019-2024)
- Figure 26. Global Toothbrush Sterilizer Revenue Market Share by Geographic Region in 2023
- Figure 27. Americas Toothbrush Sterilizer Sales 2019-2024 (K Units)
- Figure 28. Americas Toothbrush Sterilizer Revenue 2019-2024 (\$ Millions)
- Figure 29. APAC Toothbrush Sterilizer Sales 2019-2024 (K Units)
- Figure 30. APAC Toothbrush Sterilizer Revenue 2019-2024 (\$ Millions)
- Figure 31. Europe Toothbrush Sterilizer Sales 2019-2024 (K Units)
- Figure 32. Europe Toothbrush Sterilizer Revenue 2019-2024 (\$ Millions)



- Figure 33. Middle East & Africa Toothbrush Sterilizer Sales 2019-2024 (K Units)
- Figure 34. Middle East & Africa Toothbrush Sterilizer Revenue 2019-2024 (\$ Millions)
- Figure 35. Americas Toothbrush Sterilizer Sales Market Share by Country in 2023
- Figure 36. Americas Toothbrush Sterilizer Revenue Market Share by Country in 2023
- Figure 37. Americas Toothbrush Sterilizer Sales Market Share by Type (2019-2024)
- Figure 38. Americas Toothbrush Sterilizer Sales Market Share by Application (2019-2024)
- Figure 39. United States Toothbrush Sterilizer Revenue Growth 2019-2024 (\$ Millions)
- Figure 40. Canada Toothbrush Sterilizer Revenue Growth 2019-2024 (\$ Millions)
- Figure 41. Mexico Toothbrush Sterilizer Revenue Growth 2019-2024 (\$ Millions)
- Figure 42. Brazil Toothbrush Sterilizer Revenue Growth 2019-2024 (\$ Millions)
- Figure 43. APAC Toothbrush Sterilizer Sales Market Share by Region in 2023
- Figure 44. APAC Toothbrush Sterilizer Revenue Market Share by Regions in 2023
- Figure 45. APAC Toothbrush Sterilizer Sales Market Share by Type (2019-2024)
- Figure 46. APAC Toothbrush Sterilizer Sales Market Share by Application (2019-2024)
- Figure 47. China Toothbrush Sterilizer Revenue Growth 2019-2024 (\$ Millions)
- Figure 48. Japan Toothbrush Sterilizer Revenue Growth 2019-2024 (\$ Millions)
- Figure 49. South Korea Toothbrush Sterilizer Revenue Growth 2019-2024 (\$ Millions)
- Figure 50. Southeast Asia Toothbrush Sterilizer Revenue Growth 2019-2024 (\$ Millions)
- Figure 51. India Toothbrush Sterilizer Revenue Growth 2019-2024 (\$ Millions)
- Figure 52. Australia Toothbrush Sterilizer Revenue Growth 2019-2024 (\$ Millions)
- Figure 53. China Taiwan Toothbrush Sterilizer Revenue Growth 2019-2024 (\$ Millions)
- Figure 54. Europe Toothbrush Sterilizer Sales Market Share by Country in 2023
- Figure 55. Europe Toothbrush Sterilizer Revenue Market Share by Country in 2023
- Figure 56. Europe Toothbrush Sterilizer Sales Market Share by Type (2019-2024)
- Figure 57. Europe Toothbrush Sterilizer Sales Market Share by Application (2019-2024)
- Figure 58. Germany Toothbrush Sterilizer Revenue Growth 2019-2024 (\$ Millions)
- Figure 59. France Toothbrush Sterilizer Revenue Growth 2019-2024 (\$ Millions)
- Figure 60. UK Toothbrush Sterilizer Revenue Growth 2019-2024 (\$ Millions)
- Figure 61. Italy Toothbrush Sterilizer Revenue Growth 2019-2024 (\$ Millions)
- Figure 62. Russia Toothbrush Sterilizer Revenue Growth 2019-2024 (\$ Millions)
- Figure 63. Middle East & Africa Toothbrush Sterilizer Sales Market Share by Country in 2023
- Figure 64. Middle East & Africa Toothbrush Sterilizer Revenue Market Share by Country in 2023
- Figure 65. Middle East & Africa Toothbrush Sterilizer Sales Market Share by Type (2019-2024)
- Figure 66. Middle East & Africa Toothbrush Sterilizer Sales Market Share by Application (2019-2024)



- Figure 67. Egypt Toothbrush Sterilizer Revenue Growth 2019-2024 (\$ Millions)
- Figure 68. South Africa Toothbrush Sterilizer Revenue Growth 2019-2024 (\$ Millions)
- Figure 69. Israel Toothbrush Sterilizer Revenue Growth 2019-2024 (\$ Millions)
- Figure 70. Turkey Toothbrush Sterilizer Revenue Growth 2019-2024 (\$ Millions)
- Figure 71. GCC Country Toothbrush Sterilizer Revenue Growth 2019-2024 (\$ Millions)
- Figure 72. Manufacturing Cost Structure Analysis of Toothbrush Sterilizer in 2023
- Figure 73. Manufacturing Process Analysis of Toothbrush Sterilizer
- Figure 74. Industry Chain Structure of Toothbrush Sterilizer
- Figure 75. Channels of Distribution
- Figure 76. Global Toothbrush Sterilizer Sales Market Forecast by Region (2025-2030)
- Figure 77. Global Toothbrush Sterilizer Revenue Market Share Forecast by Region (2025-2030)
- Figure 78. Global Toothbrush Sterilizer Sales Market Share Forecast by Type (2025-2030)
- Figure 79. Global Toothbrush Sterilizer Revenue Market Share Forecast by Type (2025-2030)
- Figure 80. Global Toothbrush Sterilizer Sales Market Share Forecast by Application (2025-2030)
- Figure 81. Global Toothbrush Sterilizer Revenue Market Share Forecast by Application (2025-2030)



## I would like to order

Product name: Global Toothbrush Sterilizer Market Growth 2024-2030
Product link: <a href="https://marketpublishers.com/r/G1FF096733D0EN.html">https://marketpublishers.com/r/G1FF096733D0EN.html</a>

Price: US\$ 3,660.00 (Single User License / Electronic Delivery)

If you want to order Corporate License or Hard Copy, please, contact our Customer

Service:

info@marketpublishers.com

# **Payment**

To pay by Credit Card (Visa, MasterCard, American Express, PayPal), please, click button on product page <a href="https://marketpublishers.com/r/G1FF096733D0EN.html">https://marketpublishers.com/r/G1FF096733D0EN.html</a>

To pay by Wire Transfer, please, fill in your contact details in the form below:

i iiot iiaiiio.	
Last name:	
Email:	
Company:	
Address:	
City:	
Zip code:	
Country:	
Tel:	
Fax:	
Your message:	
	**All fields are required
	Custumer signature

Please, note that by ordering from marketpublishers.com you are agreeing to our Terms & Conditions at <a href="https://marketpublishers.com/docs/terms.html">https://marketpublishers.com/docs/terms.html</a>

To place an order via fax simply print this form, fill in the information below and fax the completed form to +44 20 7900 3970