

# Global Toilet Aromatherapy Machine Market Growth 2023-2029

https://marketpublishers.com/r/G6E540276A96EN.html

Date: December 2023

Pages: 132

Price: US\$ 3,660.00 (Single User License)

ID: G6E540276A96EN

#### **Abstracts**

The report requires updating with new data and is sent in 48 hours after order is placed.

According to our LPI (LP Information) latest study, the global Toilet Aromatherapy Machine market size was valued at US\$ million in 2022. With growing demand in downstream market, the Toilet Aromatherapy Machine is forecast to a readjusted size of US\$ million by 2029 with a CAGR of % during review period.

The research report highlights the growth potential of the global Toilet Aromatherapy Machine market. Toilet Aromatherapy Machine are expected to show stable growth in the future market. However, product differentiation, reducing costs, and supply chain optimization remain crucial for the widespread adoption of Toilet Aromatherapy Machine. Market players need to invest in research and development, forge strategic partnerships, and align their offerings with evolving consumer preferences to capitalize on the immense opportunities presented by the Toilet Aromatherapy Machine market.

#### Key Features:

The report on Toilet Aromatherapy Machine market reflects various aspects and provide valuable insights into the industry.

Market Size and Growth: The research report provide an overview of the current size and growth of the Toilet Aromatherapy Machine market. It may include historical data, market segmentation by Type (e.g., Ultrasonic Type, Heated Type), and regional breakdowns.

Market Drivers and Challenges: The report can identify and analyse the factors driving



the growth of the Toilet Aromatherapy Machine market, such as government regulations, environmental concerns, technological advancements, and changing consumer preferences. It can also highlight the challenges faced by the industry, including infrastructure limitations, range anxiety, and high upfront costs.

Competitive Landscape: The research report provides analysis of the competitive landscape within the Toilet Aromatherapy Machine market. It includes profiles of key players, their market share, strategies, and product offerings. The report can also highlight emerging players and their potential impact on the market.

Technological Developments: The research report can delve into the latest technological developments in the Toilet Aromatherapy Machine industry. This include advancements in Toilet Aromatherapy Machine technology, Toilet Aromatherapy Machine new entrants, Toilet Aromatherapy Machine new investment, and other innovations that are shaping the future of Toilet Aromatherapy Machine.

Downstream Procumbent Preference: The report can shed light on customer procumbent behaviour and adoption trends in the Toilet Aromatherapy Machine market. It includes factors influencing customer 'purchasing decisions, preferences for Toilet Aromatherapy Machine product.

Government Policies and Incentives: The research report analyse the impact of government policies and incentives on the Toilet Aromatherapy Machine market. This may include an assessment of regulatory frameworks, subsidies, tax incentives, and other measures aimed at promoting Toilet Aromatherapy Machine market. The report also evaluates the effectiveness of these policies in driving market growth.

Environmental Impact and Sustainability: The research report assess the environmental impact and sustainability aspects of the Toilet Aromatherapy Machine market.

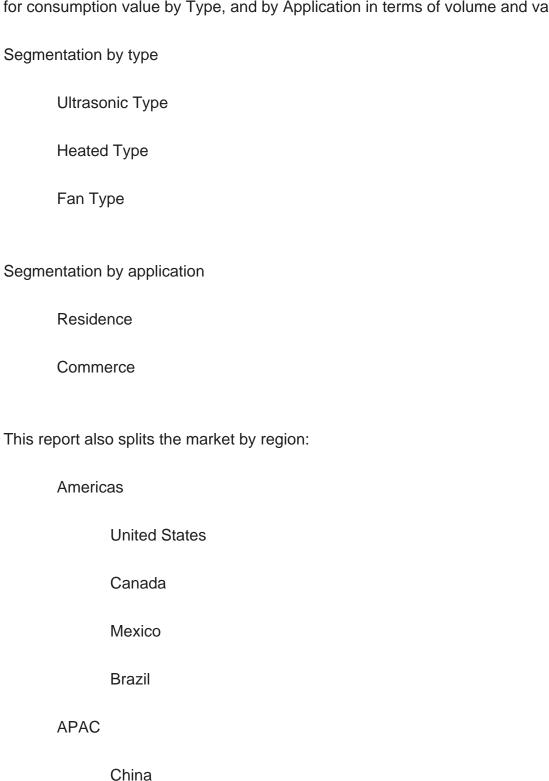
Market Forecasts and Future Outlook: Based on the analysis conducted, the research report provide market forecasts and outlook for the Toilet Aromatherapy Machine industry. This includes projections of market size, growth rates, regional trends, and predictions on technological advancements and policy developments.

Recommendations and Opportunities: The report conclude with recommendations for industry stakeholders, policymakers, and investors. It highlights potential opportunities for market players to capitalize on emerging trends, overcome challenges, and contribute to the growth and development of the Toilet Aromatherapy Machine market.

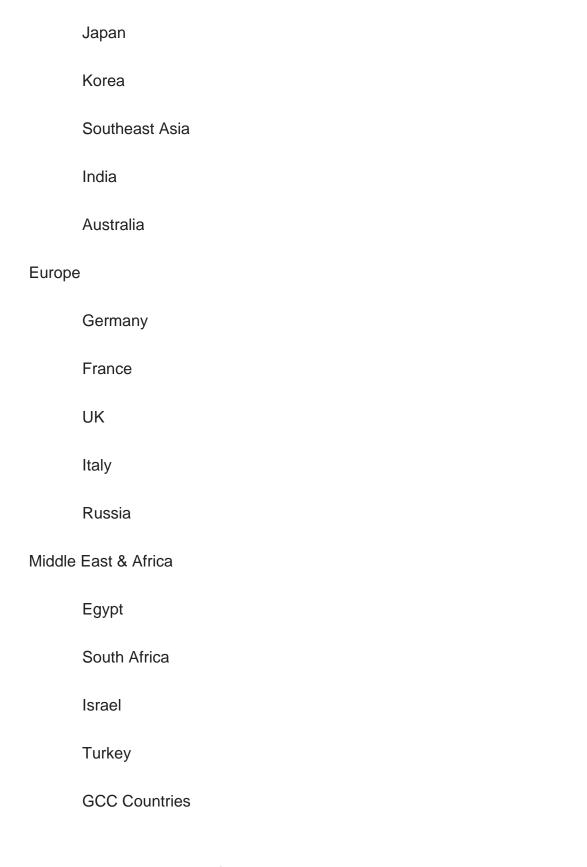


#### Market Segmentation:

Toilet Aromatherapy Machine market is split by Type and by Application. For the period 2018-2029, the growth among segments provides accurate calculations and forecasts for consumption value by Type, and by Application in terms of volume and value.








The below companies that are profiled have been selected based on inputs gathered from primary experts and analyzing the company's coverage, product portfolio, its market penetration.





Key Questions Addressed in this Report

What is the 10-year outlook for the global Toilet Aromatherapy Machine market?

What factors are driving Toilet Aromatherapy Machine market growth, globally and by region?



Which technologies are poised for the fastest growth by market and region?

How do Toilet Aromatherapy Machine market opportunities vary by end market size?

How does Toilet Aromatherapy Machine break out type, application?



#### **Contents**

#### 1 SCOPE OF THE REPORT

- 1.1 Market Introduction
- 1.2 Years Considered
- 1.3 Research Objectives
- 1.4 Market Research Methodology
- 1.5 Research Process and Data Source
- 1.6 Economic Indicators
- 1.7 Currency Considered
- 1.8 Market Estimation Caveats

#### **2 EXECUTIVE SUMMARY**

- 2.1 World Market Overview
  - 2.1.1 Global Toilet Aromatherapy Machine Annual Sales 2018-2029
- 2.1.2 World Current & Future Analysis for Toilet Aromatherapy Machine by Geographic Region, 2018, 2022 & 2029
- 2.1.3 World Current & Future Analysis for Toilet Aromatherapy Machine by Country/Region, 2018, 2022 & 2029
- 2.2 Toilet Aromatherapy Machine Segment by Type
  - 2.2.1 Ultrasonic Type
  - 2.2.2 Heated Type
  - 2.2.3 Fan Type
- 2.3 Toilet Aromatherapy Machine Sales by Type
  - 2.3.1 Global Toilet Aromatherapy Machine Sales Market Share by Type (2018-2023)
- 2.3.2 Global Toilet Aromatherapy Machine Revenue and Market Share by Type (2018-2023)
- 2.3.3 Global Toilet Aromatherapy Machine Sale Price by Type (2018-2023)
- 2.4 Toilet Aromatherapy Machine Segment by Application
  - 2.4.1 Residence
  - 2.4.2 Commerce
- 2.5 Toilet Aromatherapy Machine Sales by Application
- 2.5.1 Global Toilet Aromatherapy Machine Sale Market Share by Application (2018-2023)
- 2.5.2 Global Toilet Aromatherapy Machine Revenue and Market Share by Application (2018-2023)
- 2.5.3 Global Toilet Aromatherapy Machine Sale Price by Application (2018-2023)



#### **3 GLOBAL TOILET AROMATHERAPY MACHINE BY COMPANY**

- 3.1 Global Toilet Aromatherapy Machine Breakdown Data by Company
  - 3.1.1 Global Toilet Aromatherapy Machine Annual Sales by Company (2018-2023)
- 3.1.2 Global Toilet Aromatherapy Machine Sales Market Share by Company (2018-2023)
- 3.2 Global Toilet Aromatherapy Machine Annual Revenue by Company (2018-2023)
  - 3.2.1 Global Toilet Aromatherapy Machine Revenue by Company (2018-2023)
- 3.2.2 Global Toilet Aromatherapy Machine Revenue Market Share by Company (2018-2023)
- 3.3 Global Toilet Aromatherapy Machine Sale Price by Company
- 3.4 Key Manufacturers Toilet Aromatherapy Machine Producing Area Distribution, Sales Area, Product Type
  - 3.4.1 Key Manufacturers Toilet Aromatherapy Machine Product Location Distribution
- 3.4.2 Players Toilet Aromatherapy Machine Products Offered
- 3.5 Market Concentration Rate Analysis
  - 3.5.1 Competition Landscape Analysis
  - 3.5.2 Concentration Ratio (CR3, CR5 and CR10) & (2018-2023)
- 3.6 New Products and Potential Entrants
- 3.7 Mergers & Acquisitions, Expansion

# 4 WORLD HISTORIC REVIEW FOR TOILET AROMATHERAPY MACHINE BY GEOGRAPHIC REGION

- 4.1 World Historic Toilet Aromatherapy Machine Market Size by Geographic Region (2018-2023)
- 4.1.1 Global Toilet Aromatherapy Machine Annual Sales by Geographic Region (2018-2023)
- 4.1.2 Global Toilet Aromatherapy Machine Annual Revenue by Geographic Region (2018-2023)
- 4.2 World Historic Toilet Aromatherapy Machine Market Size by Country/Region (2018-2023)
- 4.2.1 Global Toilet Aromatherapy Machine Annual Sales by Country/Region (2018-2023)
- 4.2.2 Global Toilet Aromatherapy Machine Annual Revenue by Country/Region (2018-2023)
- 4.3 Americas Toilet Aromatherapy Machine Sales Growth
- 4.4 APAC Toilet Aromatherapy Machine Sales Growth



- 4.5 Europe Toilet Aromatherapy Machine Sales Growth
- 4.6 Middle East & Africa Toilet Aromatherapy Machine Sales Growth

#### **5 AMERICAS**

- 5.1 Americas Toilet Aromatherapy Machine Sales by Country
  - 5.1.1 Americas Toilet Aromatherapy Machine Sales by Country (2018-2023)
- 5.1.2 Americas Toilet Aromatherapy Machine Revenue by Country (2018-2023)
- 5.2 Americas Toilet Aromatherapy Machine Sales by Type
- 5.3 Americas Toilet Aromatherapy Machine Sales by Application
- 5.4 United States
- 5.5 Canada
- 5.6 Mexico
- 5.7 Brazil

#### 6 APAC

- 6.1 APAC Toilet Aromatherapy Machine Sales by Region
  - 6.1.1 APAC Toilet Aromatherapy Machine Sales by Region (2018-2023)
  - 6.1.2 APAC Toilet Aromatherapy Machine Revenue by Region (2018-2023)
- 6.2 APAC Toilet Aromatherapy Machine Sales by Type
- 6.3 APAC Toilet Aromatherapy Machine Sales by Application
- 6.4 China
- 6.5 Japan
- 6.6 South Korea
- 6.7 Southeast Asia
- 6.8 India
- 6.9 Australia
- 6.10 China Taiwan

#### **7 EUROPE**

- 7.1 Europe Toilet Aromatherapy Machine by Country
  - 7.1.1 Europe Toilet Aromatherapy Machine Sales by Country (2018-2023)
  - 7.1.2 Europe Toilet Aromatherapy Machine Revenue by Country (2018-2023)
- 7.2 Europe Toilet Aromatherapy Machine Sales by Type
- 7.3 Europe Toilet Aromatherapy Machine Sales by Application
- 7.4 Germany
- 7.5 France



- 7.6 UK
- 7.7 Italy
- 7.8 Russia

#### **8 MIDDLE EAST & AFRICA**

- 8.1 Middle East & Africa Toilet Aromatherapy Machine by Country
- 8.1.1 Middle East & Africa Toilet Aromatherapy Machine Sales by Country (2018-2023)
- 8.1.2 Middle East & Africa Toilet Aromatherapy Machine Revenue by Country (2018-2023)
- 8.2 Middle East & Africa Toilet Aromatherapy Machine Sales by Type
- 8.3 Middle East & Africa Toilet Aromatherapy Machine Sales by Application
- 8.4 Egypt
- 8.5 South Africa
- 8.6 Israel
- 8.7 Turkey
- 8.8 GCC Countries

#### 9 MARKET DRIVERS, CHALLENGES AND TRENDS

- 9.1 Market Drivers & Growth Opportunities
- 9.2 Market Challenges & Risks
- 9.3 Industry Trends

#### 10 MANUFACTURING COST STRUCTURE ANALYSIS

- 10.1 Raw Material and Suppliers
- 10.2 Manufacturing Cost Structure Analysis of Toilet Aromatherapy Machine
- 10.3 Manufacturing Process Analysis of Toilet Aromatherapy Machine
- 10.4 Industry Chain Structure of Toilet Aromatherapy Machine

#### 11 MARKETING, DISTRIBUTORS AND CUSTOMER

- 11.1 Sales Channel
  - 11.1.1 Direct Channels
  - 11.1.2 Indirect Channels
- 11.2 Toilet Aromatherapy Machine Distributors
- 11.3 Toilet Aromatherapy Machine Customer



## 12 WORLD FORECAST REVIEW FOR TOILET AROMATHERAPY MACHINE BY GEOGRAPHIC REGION

- 12.1 Global Toilet Aromatherapy Machine Market Size Forecast by Region
  - 12.1.1 Global Toilet Aromatherapy Machine Forecast by Region (2024-2029)
- 12.1.2 Global Toilet Aromatherapy Machine Annual Revenue Forecast by Region (2024-2029)
- 12.2 Americas Forecast by Country
- 12.3 APAC Forecast by Region
- 12.4 Europe Forecast by Country
- 12.5 Middle East & Africa Forecast by Country
- 12.6 Global Toilet Aromatherapy Machine Forecast by Type
- 12.7 Global Toilet Aromatherapy Machine Forecast by Application

#### 13 KEY PLAYERS ANALYSIS

- 13.1 Guangzhou Xichi Trading
  - 13.1.1 Guangzhou Xichi Trading Company Information
- 13.1.2 Guangzhou Xichi Trading Toilet Aromatherapy Machine Product Portfolios and Specifications
- 13.1.3 Guangzhou Xichi Trading Toilet Aromatherapy Machine Sales, Revenue, Price and Gross Margin (2018-2023)
  - 13.1.4 Guangzhou Xichi Trading Main Business Overview
  - 13.1.5 Guangzhou Xichi Trading Latest Developments
- 13.2 Shenzhen Friya Technology
  - 13.2.1 Shenzhen Friya Technology Company Information
- 13.2.2 Shenzhen Friya Technology Toilet Aromatherapy Machine Product Portfolios and Specifications
- 13.2.3 Shenzhen Friya Technology Toilet Aromatherapy Machine Sales, Revenue, Price and Gross Margin (2018-2023)
  - 13.2.4 Shenzhen Friya Technology Main Business Overview
  - 13.2.5 Shenzhen Friya Technology Latest Developments
- 13.3 Shenzhen Yijia Technology
  - 13.3.1 Shenzhen Yijia Technology Company Information
- 13.3.2 Shenzhen Yijia Technology Toilet Aromatherapy Machine Product Portfolios and Specifications
- 13.3.3 Shenzhen Yijia Technology Toilet Aromatherapy Machine Sales, Revenue, Price and Gross Margin (2018-2023)



- 13.3.4 Shenzhen Yijia Technology Main Business Overview
- 13.3.5 Shenzhen Yijia Technology Latest Developments
- 13.4 Shenzhen Aroma Technology
  - 13.4.1 Shenzhen Aroma Technology Company Information
- 13.4.2 Shenzhen Aroma Technology Toilet Aromatherapy Machine Product Portfolios and Specifications
- 13.4.3 Shenzhen Aroma Technology Toilet Aromatherapy Machine Sales, Revenue, Price and Gross Margin (2018-2023)
  - 13.4.4 Shenzhen Aroma Technology Main Business Overview
  - 13.4.5 Shenzhen Aroma Technology Latest Developments
- 13.5 Ningbo Aroma Housewares
  - 13.5.1 Ningbo Aroma Housewares Company Information
- 13.5.2 Ningbo Aroma Housewares Toilet Aromatherapy Machine Product Portfolios and Specifications
- 13.5.3 Ningbo Aroma Housewares Toilet Aromatherapy Machine Sales, Revenue, Price and Gross Margin (2018-2023)
  - 13.5.4 Ningbo Aroma Housewares Main Business Overview
  - 13.5.5 Ningbo Aroma Housewares Latest Developments
- 13.6 ManoMano
  - 13.6.1 ManoMano Company Information
  - 13.6.2 ManoMano Toilet Aromatherapy Machine Product Portfolios and Specifications
- 13.6.3 ManoMano Toilet Aromatherapy Machine Sales, Revenue, Price and Gross Margin (2018-2023)
  - 13.6.4 ManoMano Main Business Overview
  - 13.6.5 ManoMano Latest Developments
- 13.7 Volant UK
  - 13.7.1 Volant UK Company Information
  - 13.7.2 Volant UK Toilet Aromatherapy Machine Product Portfolios and Specifications
- 13.7.3 Volant UK Toilet Aromatherapy Machine Sales, Revenue, Price and Gross Margin (2018-2023)
  - 13.7.4 Volant UK Main Business Overview
  - 13.7.5 Volant UK Latest Developments
- 13.8 Scentair
  - 13.8.1 Scentair Company Information
  - 13.8.2 Scentair Toilet Aromatherapy Machine Product Portfolios and Specifications
- 13.8.3 Scentair Toilet Aromatherapy Machine Sales, Revenue, Price and Gross Margin (2018-2023)
- 13.8.4 Scentair Main Business Overview
- 13.8.5 Scentair Latest Developments



- 13.9 Air Aroma
  - 13.9.1 Air Aroma Company Information
  - 13.9.2 Air Aroma Toilet Aromatherapy Machine Product Portfolios and Specifications
- 13.9.3 Air Aroma Toilet Aromatherapy Machine Sales, Revenue, Price and Gross Margin (2018-2023)
  - 13.9.4 Air Aroma Main Business Overview
  - 13.9.5 Air Aroma Latest Developments
- 13.10 Ultransmit
  - 13.10.1 Ultransmit Company Information
  - 13.10.2 Ultransmit Toilet Aromatherapy Machine Product Portfolios and Specifications
- 13.10.3 Ultransmit Toilet Aromatherapy Machine Sales, Revenue, Price and Gross Margin (2018-2023)
  - 13.10.4 Ultransmit Main Business Overview
  - 13.10.5 Ultransmit Latest Developments
- 13.11 Ambius
  - 13.11.1 Ambius Company Information
  - 13.11.2 Ambius Toilet Aromatherapy Machine Product Portfolios and Specifications
- 13.11.3 Ambius Toilet Aromatherapy Machine Sales, Revenue, Price and Gross Margin (2018-2023)
  - 13.11.4 Ambius Main Business Overview
  - 13.11.5 Ambius Latest Developments
- 13.12 Zaluti
  - 13.12.1 Zaluti Company Information
  - 13.12.2 Zaluti Toilet Aromatherapy Machine Product Portfolios and Specifications
- 13.12.3 Zaluti Toilet Aromatherapy Machine Sales, Revenue, Price and Gross Margin (2018-2023)
  - 13.12.4 Zaluti Main Business Overview
  - 13.12.5 Zaluti Latest Developments
- 13.13 Scent-E
  - 13.13.1 Scent-E Company Information
  - 13.13.2 Scent-E Toilet Aromatherapy Machine Product Portfolios and Specifications
- 13.13.3 Scent-E Toilet Aromatherapy Machine Sales, Revenue, Price and Gross Margin (2018-2023)
  - 13.13.4 Scent-E Main Business Overview
  - 13.13.5 Scent-E Latest Developments
- 13.14 Scenta
  - 13.14.1 Scenta Company Information
  - 13.14.2 Scenta Toilet Aromatherapy Machine Product Portfolios and Specifications
  - 13.14.3 Scenta Toilet Aromatherapy Machine Sales, Revenue, Price and Gross



#### Margin (2018-2023)

- 13.14.4 Scenta Main Business Overview
- 13.14.5 Scenta Latest Developments
- 13.15 Prolitec
- 13.15.1 Prolitec Company Information
- 13.15.2 Prolitec Toilet Aromatherapy Machine Product Portfolios and Specifications
- 13.15.3 Prolitec Toilet Aromatherapy Machine Sales, Revenue, Price and Gross

#### Margin (2018-2023)

- 13.15.4 Prolitec Main Business Overview
- 13.15.5 Prolitec Latest Developments
- 13.16 Rezaroma
  - 13.16.1 Rezaroma Company Information
  - 13.16.2 Rezaroma Toilet Aromatherapy Machine Product Portfolios and Specifications
- 13.16.3 Rezaroma Toilet Aromatherapy Machine Sales, Revenue, Price and Gross Margin (2018-2023)
  - 13.16.4 Rezaroma Main Business Overview
  - 13.16.5 Rezaroma Latest Developments

#### 14 RESEARCH FINDINGS AND CONCLUSION



#### **List Of Tables**

#### LIST OF TABLES

- Table 1. Toilet Aromatherapy Machine Annual Sales CAGR by Geographic Region (2018, 2022 & 2029) & (\$ millions)
- Table 2. Toilet Aromatherapy Machine Annual Sales CAGR by Country/Region (2018, 2022 & 2029) & (\$ millions)
- Table 3. Major Players of Ultrasonic Type
- Table 4. Major Players of Heated Type
- Table 5. Major Players of Fan Type
- Table 6. Global Toilet Aromatherapy Machine Sales by Type (2018-2023) & (K Units)
- Table 7. Global Toilet Aromatherapy Machine Sales Market Share by Type (2018-2023)
- Table 8. Global Toilet Aromatherapy Machine Revenue by Type (2018-2023) & (\$ million)
- Table 9. Global Toilet Aromatherapy Machine Revenue Market Share by Type (2018-2023)
- Table 10. Global Toilet Aromatherapy Machine Sale Price by Type (2018-2023) & (US\$/Unit)
- Table 11. Global Toilet Aromatherapy Machine Sales by Application (2018-2023) & (K Units)
- Table 12. Global Toilet Aromatherapy Machine Sales Market Share by Application (2018-2023)
- Table 13. Global Toilet Aromatherapy Machine Revenue by Application (2018-2023)
- Table 14. Global Toilet Aromatherapy Machine Revenue Market Share by Application (2018-2023)
- Table 15. Global Toilet Aromatherapy Machine Sale Price by Application (2018-2023) & (US\$/Unit)
- Table 16. Global Toilet Aromatherapy Machine Sales by Company (2018-2023) & (K Units)
- Table 17. Global Toilet Aromatherapy Machine Sales Market Share by Company (2018-2023)
- Table 18. Global Toilet Aromatherapy Machine Revenue by Company (2018-2023) (\$ Millions)
- Table 19. Global Toilet Aromatherapy Machine Revenue Market Share by Company (2018-2023)
- Table 20. Global Toilet Aromatherapy Machine Sale Price by Company (2018-2023) & (US\$/Unit)
- Table 21. Key Manufacturers Toilet Aromatherapy Machine Producing Area Distribution



- and Sales Area
- Table 22. Players Toilet Aromatherapy Machine Products Offered
- Table 23. Toilet Aromatherapy Machine Concentration Ratio (CR3, CR5 and CR10) & (2018-2023)
- Table 24. New Products and Potential Entrants
- Table 25. Mergers & Acquisitions, Expansion
- Table 26. Global Toilet Aromatherapy Machine Sales by Geographic Region (2018-2023) & (K Units)
- Table 27. Global Toilet Aromatherapy Machine Sales Market Share Geographic Region (2018-2023)
- Table 28. Global Toilet Aromatherapy Machine Revenue by Geographic Region (2018-2023) & (\$ millions)
- Table 29. Global Toilet Aromatherapy Machine Revenue Market Share by Geographic Region (2018-2023)
- Table 30. Global Toilet Aromatherapy Machine Sales by Country/Region (2018-2023) & (K Units)
- Table 31. Global Toilet Aromatherapy Machine Sales Market Share by Country/Region (2018-2023)
- Table 32. Global Toilet Aromatherapy Machine Revenue by Country/Region (2018-2023) & (\$ millions)
- Table 33. Global Toilet Aromatherapy Machine Revenue Market Share by Country/Region (2018-2023)
- Table 34. Americas Toilet Aromatherapy Machine Sales by Country (2018-2023) & (K Units)
- Table 35. Americas Toilet Aromatherapy Machine Sales Market Share by Country (2018-2023)
- Table 36. Americas Toilet Aromatherapy Machine Revenue by Country (2018-2023) & (\$ Millions)
- Table 37. Americas Toilet Aromatherapy Machine Revenue Market Share by Country (2018-2023)
- Table 38. Americas Toilet Aromatherapy Machine Sales by Type (2018-2023) & (K Units)
- Table 39. Americas Toilet Aromatherapy Machine Sales by Application (2018-2023) & (K Units)
- Table 40. APAC Toilet Aromatherapy Machine Sales by Region (2018-2023) & (K Units)
- Table 41. APAC Toilet Aromatherapy Machine Sales Market Share by Region (2018-2023)
- Table 42. APAC Toilet Aromatherapy Machine Revenue by Region (2018-2023) & (\$ Millions)



- Table 43. APAC Toilet Aromatherapy Machine Revenue Market Share by Region (2018-2023)
- Table 44. APAC Toilet Aromatherapy Machine Sales by Type (2018-2023) & (K Units)
- Table 45. APAC Toilet Aromatherapy Machine Sales by Application (2018-2023) & (K Units)
- Table 46. Europe Toilet Aromatherapy Machine Sales by Country (2018-2023) & (K Units)
- Table 47. Europe Toilet Aromatherapy Machine Sales Market Share by Country (2018-2023)
- Table 48. Europe Toilet Aromatherapy Machine Revenue by Country (2018-2023) & (\$ Millions)
- Table 49. Europe Toilet Aromatherapy Machine Revenue Market Share by Country (2018-2023)
- Table 50. Europe Toilet Aromatherapy Machine Sales by Type (2018-2023) & (K Units)
- Table 51. Europe Toilet Aromatherapy Machine Sales by Application (2018-2023) & (K Units)
- Table 52. Middle East & Africa Toilet Aromatherapy Machine Sales by Country (2018-2023) & (K Units)
- Table 53. Middle East & Africa Toilet Aromatherapy Machine Sales Market Share by Country (2018-2023)
- Table 54. Middle East & Africa Toilet Aromatherapy Machine Revenue by Country (2018-2023) & (\$ Millions)
- Table 55. Middle East & Africa Toilet Aromatherapy Machine Revenue Market Share by Country (2018-2023)
- Table 56. Middle East & Africa Toilet Aromatherapy Machine Sales by Type (2018-2023) & (K Units)
- Table 57. Middle East & Africa Toilet Aromatherapy Machine Sales by Application (2018-2023) & (K Units)
- Table 58. Key Market Drivers & Growth Opportunities of Toilet Aromatherapy Machine
- Table 59. Key Market Challenges & Risks of Toilet Aromatherapy Machine
- Table 60. Key Industry Trends of Toilet Aromatherapy Machine
- Table 61. Toilet Aromatherapy Machine Raw Material
- Table 62. Key Suppliers of Raw Materials
- Table 63. Toilet Aromatherapy Machine Distributors List
- Table 64. Toilet Aromatherapy Machine Customer List
- Table 65. Global Toilet Aromatherapy Machine Sales Forecast by Region (2024-2029) & (K Units)
- Table 66. Global Toilet Aromatherapy Machine Revenue Forecast by Region (2024-2029) & (\$ millions)



Table 67. Americas Toilet Aromatherapy Machine Sales Forecast by Country (2024-2029) & (K Units)

Table 68. Americas Toilet Aromatherapy Machine Revenue Forecast by Country (2024-2029) & (\$ millions)

Table 69. APAC Toilet Aromatherapy Machine Sales Forecast by Region (2024-2029) & (K Units)

Table 70. APAC Toilet Aromatherapy Machine Revenue Forecast by Region (2024-2029) & (\$ millions)

Table 71. Europe Toilet Aromatherapy Machine Sales Forecast by Country (2024-2029) & (K Units)

Table 72. Europe Toilet Aromatherapy Machine Revenue Forecast by Country (2024-2029) & (\$ millions)

Table 73. Middle East & Africa Toilet Aromatherapy Machine Sales Forecast by Country (2024-2029) & (K Units)

Table 74. Middle East & Africa Toilet Aromatherapy Machine Revenue Forecast by Country (2024-2029) & (\$ millions)

Table 75. Global Toilet Aromatherapy Machine Sales Forecast by Type (2024-2029) & (K Units)

Table 76. Global Toilet Aromatherapy Machine Revenue Forecast by Type (2024-2029) & (\$ Millions)

Table 77. Global Toilet Aromatherapy Machine Sales Forecast by Application (2024-2029) & (K Units)

Table 78. Global Toilet Aromatherapy Machine Revenue Forecast by Application (2024-2029) & (\$ Millions)

Table 79. Guangzhou Xichi Trading Basic Information, Toilet Aromatherapy Machine Manufacturing Base, Sales Area and Its Competitors

Table 80. Guangzhou Xichi Trading Toilet Aromatherapy Machine Product Portfolios and Specifications

Table 81. Guangzhou Xichi Trading Toilet Aromatherapy Machine Sales (K Units),

Revenue (\$ Million), Price (US\$/Unit) and Gross Margin (2018-2023)

Table 82. Guangzhou Xichi Trading Main Business

Table 83. Guangzhou Xichi Trading Latest Developments

Table 84. Shenzhen Friya Technology Basic Information, Toilet Aromatherapy Machine Manufacturing Base, Sales Area and Its Competitors

Table 85. Shenzhen Friya Technology Toilet Aromatherapy Machine Product Portfolios and Specifications

Table 86. Shenzhen Friya Technology Toilet Aromatherapy Machine Sales (K Units),

Revenue (\$ Million), Price (US\$/Unit) and Gross Margin (2018-2023)

Table 87. Shenzhen Friya Technology Main Business



Table 88. Shenzhen Friya Technology Latest Developments

Table 89. Shenzhen Yijia Technology Basic Information, Toilet Aromatherapy Machine Manufacturing Base, Sales Area and Its Competitors

Table 90. Shenzhen Yijia Technology Toilet Aromatherapy Machine Product Portfolios and Specifications

Table 91. Shenzhen Yijia Technology Toilet Aromatherapy Machine Sales (K Units),

Revenue (\$ Million), Price (US\$/Unit) and Gross Margin (2018-2023)

Table 92. Shenzhen Yijia Technology Main Business

Table 93. Shenzhen Yijia Technology Latest Developments

Table 94. Shenzhen Aroma Technology Basic Information, Toilet Aromatherapy

Machine Manufacturing Base, Sales Area and Its Competitors

Table 95. Shenzhen Aroma Technology Toilet Aromatherapy Machine Product

Portfolios and Specifications

Table 96. Shenzhen Aroma Technology Toilet Aromatherapy Machine Sales (K Units),

Revenue (\$ Million), Price (US\$/Unit) and Gross Margin (2018-2023)

Table 97. Shenzhen Aroma Technology Main Business

Table 98. Shenzhen Aroma Technology Latest Developments

Table 99. Ningbo Aroma Housewares Basic Information, Toilet Aromatherapy Machine Manufacturing Base, Sales Area and Its Competitors

Table 100. Ningbo Aroma Housewares Toilet Aromatherapy Machine Product Portfolios and Specifications

Table 101. Ningbo Aroma Housewares Toilet Aromatherapy Machine Sales (K Units),

Revenue (\$ Million), Price (US\$/Unit) and Gross Margin (2018-2023)

Table 102. Ningbo Aroma Housewares Main Business

Table 103. Ningbo Aroma Housewares Latest Developments

Table 104. ManoMano Basic Information, Toilet Aromatherapy Machine Manufacturing

Base, Sales Area and Its Competitors

Table 105. ManoMano Toilet Aromatherapy Machine Product Portfolios and Specifications

Table 106. ManoMano Toilet Aromatherapy Machine Sales (K Units), Revenue (\$

Million), Price (US\$/Unit) and Gross Margin (2018-2023)

Table 107. ManoMano Main Business

Table 108. ManoMano Latest Developments

Table 109. Volant UK Basic Information, Toilet Aromatherapy Machine Manufacturing

Base, Sales Area and Its Competitors

Table 110. Volant UK Toilet Aromatherapy Machine Product Portfolios and

**Specifications** 

Table 111. Volant UK Toilet Aromatherapy Machine Sales (K Units), Revenue (\$

Million), Price (US\$/Unit) and Gross Margin (2018-2023)



Table 112. Volant UK Main Business

Table 113. Volant UK Latest Developments

Table 114. Scentair Basic Information, Toilet Aromatherapy Machine Manufacturing

Base, Sales Area and Its Competitors

Table 115. Scentair Toilet Aromatherapy Machine Product Portfolios and Specifications

Table 116. Scentair Toilet Aromatherapy Machine Sales (K Units), Revenue (\$ Million),

Price (US\$/Unit) and Gross Margin (2018-2023)

Table 117. Scentair Main Business

Table 118. Scentair Latest Developments

Table 119. Air Aroma Basic Information, Toilet Aromatherapy Machine Manufacturing

Base, Sales Area and Its Competitors

Table 120. Air Aroma Toilet Aromatherapy Machine Product Portfolios and

Specifications

Table 121. Air Aroma Toilet Aromatherapy Machine Sales (K Units), Revenue (\$

Million), Price (US\$/Unit) and Gross Margin (2018-2023)

Table 122. Air Aroma Main Business

Table 123. Air Aroma Latest Developments

Table 124. Ultransmit Basic Information, Toilet Aromatherapy Machine Manufacturing

Base, Sales Area and Its Competitors

Table 125. Ultransmit Toilet Aromatherapy Machine Product Portfolios and

Specifications

Table 126. Ultransmit Toilet Aromatherapy Machine Sales (K Units), Revenue (\$

Million), Price (US\$/Unit) and Gross Margin (2018-2023)

Table 127. Ultransmit Main Business

Table 128. Ultransmit Latest Developments

Table 129. Ambius Basic Information, Toilet Aromatherapy Machine Manufacturing

Base, Sales Area and Its Competitors

Table 130. Ambius Toilet Aromatherapy Machine Product Portfolios and Specifications

Table 131. Ambius Toilet Aromatherapy Machine Sales (K Units), Revenue (\$ Million),

Price (US\$/Unit) and Gross Margin (2018-2023)

Table 132. Ambius Main Business

Table 133. Ambius Latest Developments

Table 134. Zaluti Basic Information, Toilet Aromatherapy Machine Manufacturing Base,

Sales Area and Its Competitors

Table 135. Zaluti Toilet Aromatherapy Machine Product Portfolios and Specifications

Table 136. Zaluti Toilet Aromatherapy Machine Sales (K Units), Revenue (\$ Million),

Price (US\$/Unit) and Gross Margin (2018-2023)

Table 137. Zaluti Main Business

Table 138. Zaluti Latest Developments



Table 139. Scent-E Basic Information, Toilet Aromatherapy Machine Manufacturing

Base, Sales Area and Its Competitors

Table 140. Scent-E Toilet Aromatherapy Machine Product Portfolios and Specifications

Table 141. Scent-E Toilet Aromatherapy Machine Sales (K Units), Revenue (\$ Million),

Price (US\$/Unit) and Gross Margin (2018-2023)

Table 142. Scent-E Main Business

Table 143. Scent-E Latest Developments

Table 144. Scenta Basic Information, Toilet Aromatherapy Machine Manufacturing

Base, Sales Area and Its Competitors

Table 145. Scenta Toilet Aromatherapy Machine Product Portfolios and Specifications

Table 146. Scenta Toilet Aromatherapy Machine Sales (K Units), Revenue (\$ Million),

Price (US\$/Unit) and Gross Margin (2018-2023)

Table 147. Scenta Main Business

Table 148. Scenta Latest Developments

Table 149. Prolitec Basic Information, Toilet Aromatherapy Machine Manufacturing

Base, Sales Area and Its Competitors

Table 150. Prolitec Toilet Aromatherapy Machine Product Portfolios and Specifications

Table 151. Prolitec Toilet Aromatherapy Machine Sales (K Units), Revenue (\$ Million),

Price (US\$/Unit) and Gross Margin (2018-2023)

Table 152. Prolitec Main Business

Table 153. Prolitec Latest Developments

Table 154. Rezaroma Basic Information, Toilet Aromatherapy Machine Manufacturing

Base, Sales Area and Its Competitors

Table 155. Rezaroma Toilet Aromatherapy Machine Product Portfolios and

**Specifications** 

Table 156. Rezaroma Toilet Aromatherapy Machine Sales (K Units), Revenue (\$

Million), Price (US\$/Unit) and Gross Margin (2018-2023)

Table 157. Rezaroma Main Business

Table 158. Rezaroma Latest Developments



### **List Of Figures**

#### **LIST OF FIGURES**

- Figure 1. Picture of Toilet Aromatherapy Machine
- Figure 2. Toilet Aromatherapy Machine Report Years Considered
- Figure 3. Research Objectives
- Figure 4. Research Methodology
- Figure 5. Research Process and Data Source
- Figure 6. Global Toilet Aromatherapy Machine Sales Growth Rate 2018-2029 (K Units)
- Figure 7. Global Toilet Aromatherapy Machine Revenue Growth Rate 2018-2029 (\$ Millions)
- Figure 8. Toilet Aromatherapy Machine Sales by Region (2018, 2022 & 2029) & (\$ Millions)
- Figure 9. Product Picture of Ultrasonic Type
- Figure 10. Product Picture of Heated Type
- Figure 11. Product Picture of Fan Type
- Figure 12. Global Toilet Aromatherapy Machine Sales Market Share by Type in 2022
- Figure 13. Global Toilet Aromatherapy Machine Revenue Market Share by Type (2018-2023)
- Figure 14. Toilet Aromatherapy Machine Consumed in Residence
- Figure 15. Global Toilet Aromatherapy Machine Market: Residence (2018-2023) & (K Units)
- Figure 16. Toilet Aromatherapy Machine Consumed in Commerce
- Figure 17. Global Toilet Aromatherapy Machine Market: Commerce (2018-2023) & (K Units)
- Figure 18. Global Toilet Aromatherapy Machine Sales Market Share by Application (2022)
- Figure 19. Global Toilet Aromatherapy Machine Revenue Market Share by Application in 2022
- Figure 20. Toilet Aromatherapy Machine Sales Market by Company in 2022 (K Units)
- Figure 21. Global Toilet Aromatherapy Machine Sales Market Share by Company in 2022
- Figure 22. Toilet Aromatherapy Machine Revenue Market by Company in 2022 (\$ Million)
- Figure 23. Global Toilet Aromatherapy Machine Revenue Market Share by Company in 2022
- Figure 24. Global Toilet Aromatherapy Machine Sales Market Share by Geographic Region (2018-2023)



- Figure 25. Global Toilet Aromatherapy Machine Revenue Market Share by Geographic Region in 2022
- Figure 26. Americas Toilet Aromatherapy Machine Sales 2018-2023 (K Units)
- Figure 27. Americas Toilet Aromatherapy Machine Revenue 2018-2023 (\$ Millions)
- Figure 28. APAC Toilet Aromatherapy Machine Sales 2018-2023 (K Units)
- Figure 29. APAC Toilet Aromatherapy Machine Revenue 2018-2023 (\$ Millions)
- Figure 30. Europe Toilet Aromatherapy Machine Sales 2018-2023 (K Units)
- Figure 31. Europe Toilet Aromatherapy Machine Revenue 2018-2023 (\$ Millions)
- Figure 32. Middle East & Africa Toilet Aromatherapy Machine Sales 2018-2023 (K Units)
- Figure 33. Middle East & Africa Toilet Aromatherapy Machine Revenue 2018-2023 (\$ Millions)
- Figure 34. Americas Toilet Aromatherapy Machine Sales Market Share by Country in 2022
- Figure 35. Americas Toilet Aromatherapy Machine Revenue Market Share by Country in 2022
- Figure 36. Americas Toilet Aromatherapy Machine Sales Market Share by Type (2018-2023)
- Figure 37. Americas Toilet Aromatherapy Machine Sales Market Share by Application (2018-2023)
- Figure 38. United States Toilet Aromatherapy Machine Revenue Growth 2018-2023 (\$ Millions)
- Figure 39. Canada Toilet Aromatherapy Machine Revenue Growth 2018-2023 (\$ Millions)
- Figure 40. Mexico Toilet Aromatherapy Machine Revenue Growth 2018-2023 (\$ Millions)
- Figure 41. Brazil Toilet Aromatherapy Machine Revenue Growth 2018-2023 (\$ Millions)
- Figure 42. APAC Toilet Aromatherapy Machine Sales Market Share by Region in 2022
- Figure 43. APAC Toilet Aromatherapy Machine Revenue Market Share by Regions in 2022
- Figure 44. APAC Toilet Aromatherapy Machine Sales Market Share by Type (2018-2023)
- Figure 45. APAC Toilet Aromatherapy Machine Sales Market Share by Application (2018-2023)
- Figure 46. China Toilet Aromatherapy Machine Revenue Growth 2018-2023 (\$ Millions)
- Figure 47. Japan Toilet Aromatherapy Machine Revenue Growth 2018-2023 (\$ Millions)
- Figure 48. South Korea Toilet Aromatherapy Machine Revenue Growth 2018-2023 (\$ Millions)
- Figure 49. Southeast Asia Toilet Aromatherapy Machine Revenue Growth 2018-2023 (\$



#### Millions)

- Figure 50. India Toilet Aromatherapy Machine Revenue Growth 2018-2023 (\$ Millions)
- Figure 51. Australia Toilet Aromatherapy Machine Revenue Growth 2018-2023 (\$ Millions)
- Figure 52. China Taiwan Toilet Aromatherapy Machine Revenue Growth 2018-2023 (\$ Millions)
- Figure 53. Europe Toilet Aromatherapy Machine Sales Market Share by Country in 2022
- Figure 54. Europe Toilet Aromatherapy Machine Revenue Market Share by Country in 2022
- Figure 55. Europe Toilet Aromatherapy Machine Sales Market Share by Type (2018-2023)
- Figure 56. Europe Toilet Aromatherapy Machine Sales Market Share by Application (2018-2023)
- Figure 57. Germany Toilet Aromatherapy Machine Revenue Growth 2018-2023 (\$ Millions)
- Figure 58. France Toilet Aromatherapy Machine Revenue Growth 2018-2023 (\$ Millions)
- Figure 59. UK Toilet Aromatherapy Machine Revenue Growth 2018-2023 (\$ Millions)
- Figure 60. Italy Toilet Aromatherapy Machine Revenue Growth 2018-2023 (\$ Millions)
- Figure 61. Russia Toilet Aromatherapy Machine Revenue Growth 2018-2023 (\$ Millions)
- Figure 62. Middle East & Africa Toilet Aromatherapy Machine Sales Market Share by Country in 2022
- Figure 63. Middle East & Africa Toilet Aromatherapy Machine Revenue Market Share by Country in 2022
- Figure 64. Middle East & Africa Toilet Aromatherapy Machine Sales Market Share by Type (2018-2023)
- Figure 65. Middle East & Africa Toilet Aromatherapy Machine Sales Market Share by Application (2018-2023)
- Figure 66. Egypt Toilet Aromatherapy Machine Revenue Growth 2018-2023 (\$ Millions)
- Figure 67. South Africa Toilet Aromatherapy Machine Revenue Growth 2018-2023 (\$ Millions)
- Figure 68. Israel Toilet Aromatherapy Machine Revenue Growth 2018-2023 (\$ Millions)
- Figure 69. Turkey Toilet Aromatherapy Machine Revenue Growth 2018-2023 (\$ Millions)
- Figure 70. GCC Country Toilet Aromatherapy Machine Revenue Growth 2018-2023 (\$ Millions)
- Figure 71. Manufacturing Cost Structure Analysis of Toilet Aromatherapy Machine in



#### 2022

Figure 72. Manufacturing Process Analysis of Toilet Aromatherapy Machine

Figure 73. Industry Chain Structure of Toilet Aromatherapy Machine

Figure 74. Channels of Distribution

Figure 75. Global Toilet Aromatherapy Machine Sales Market Forecast by Region (2024-2029)

Figure 76. Global Toilet Aromatherapy Machine Revenue Market Share Forecast by Region (2024-2029)

Figure 77. Global Toilet Aromatherapy Machine Sales Market Share Forecast by Type (2024-2029)

Figure 78. Global Toilet Aromatherapy Machine Revenue Market Share Forecast by Type (2024-2029)

Figure 79. Global Toilet Aromatherapy Machine Sales Market Share Forecast by Application (2024-2029)

Figure 80. Global Toilet Aromatherapy Machine Revenue Market Share Forecast by Application (2024-2029)



#### I would like to order

Product name: Global Toilet Aromatherapy Machine Market Growth 2023-2029

Product link: https://marketpublishers.com/r/G6E540276A96EN.html

Price: US\$ 3,660.00 (Single User License / Electronic Delivery)

If you want to order Corporate License or Hard Copy, please, contact our Customer

Service:

info@marketpublishers.com

### **Payment**

To pay by Credit Card (Visa, MasterCard, American Express, PayPal), please, click button on product page <a href="https://marketpublishers.com/r/G6E540276A96EN.html">https://marketpublishers.com/r/G6E540276A96EN.html</a>

To pay by Wire Transfer, please, fill in your contact details in the form below:

First name:	
Last name:	
Email:	
Company:	
Address:	
City:	
Zip code:	
Country:	
Tel:	
Fax:	
Your message:	
	**All fields are required
	Custumer signature

Please, note that by ordering from marketpublishers.com you are agreeing to our Terms & Conditions at <a href="https://marketpublishers.com/docs/terms.html">https://marketpublishers.com/docs/terms.html</a>

To place an order via fax simply print this form, fill in the information below and fax the completed form to +44 20 7900 3970