

Global Tobias Acid Market Growth 2024-2030

https://marketpublishers.com/r/G57C8ECEE06AEN.html

Date: June 2024

Pages: 131

Price: US\$ 3,660.00 (Single User License)

ID: G57C8ECEE06AEN

Abstracts

The report requires updating with new data and is sent in 48 hours after order is placed.

According to our LPI (LP Information) latest study, the global Tobias Acid market size was valued at US\$ million in 2023. With growing demand in downstream market, the Tobias Acid is forecast to a readjusted size of US\$ million by 2030 with a CAGR of % during review period.

The research report highlights the growth potential of the global Tobias Acid market. Tobias Acid are expected to show stable growth in the future market. However, product differentiation, reducing costs, and supply chain optimization remain crucial for the widespread adoption of Tobias Acid. Market players need to invest in research and development, forge strategic partnerships, and align their offerings with evolving consumer preferences to capitalize on the immense opportunities presented by the Tobias Acid market.

Tobias acid (CAS#81-16-3) is a pale to pink powder, mainly used as dye intermediate.

Key Features:

The report on Tobias Acid market reflects various aspects and provide valuable insights into the industry.

Market Size and Growth: The research report provide an overview of the current size and growth of the Tobias Acid market. It may include historical data, market segmentation by Type (e.g., Purity ?98%, Purity ?99%), and regional breakdowns.

Market Drivers and Challenges: The report can identify and analyse the factors driving the growth of the Tobias Acid market, such as government regulations, environmental



concerns, technological advancements, and changing consumer preferences. It can also highlight the challenges faced by the industry, including infrastructure limitations, range anxiety, and high upfront costs.

Competitive Landscape: The research report provides analysis of the competitive landscape within the Tobias Acid market. It includes profiles of key players, their market share, strategies, and product offerings. The report can also highlight emerging players and their potential impact on the market.

Technological Developments: The research report can delve into the latest technological developments in the Tobias Acid industry. This include advancements in Tobias Acid technology, Tobias Acid new entrants, Tobias Acid new investment, and other innovations that are shaping the future of Tobias Acid.

Downstream Procumbent Preference: The report can shed light on customer procumbent behaviour and adoption trends in the Tobias Acid market. It includes factors influencing customer 'purchasing decisions, preferences for Tobias Acid product.

Government Policies and Incentives: The research report analyse the impact of government policies and incentives on the Tobias Acid market. This may include an assessment of regulatory frameworks, subsidies, tax incentives, and other measures aimed at promoting Tobias Acid market. The report also evaluates the effectiveness of these policies in driving market growth.

Environmental Impact and Sustainability: The research report assess the environmental impact and sustainability aspects of the Tobias Acid market.

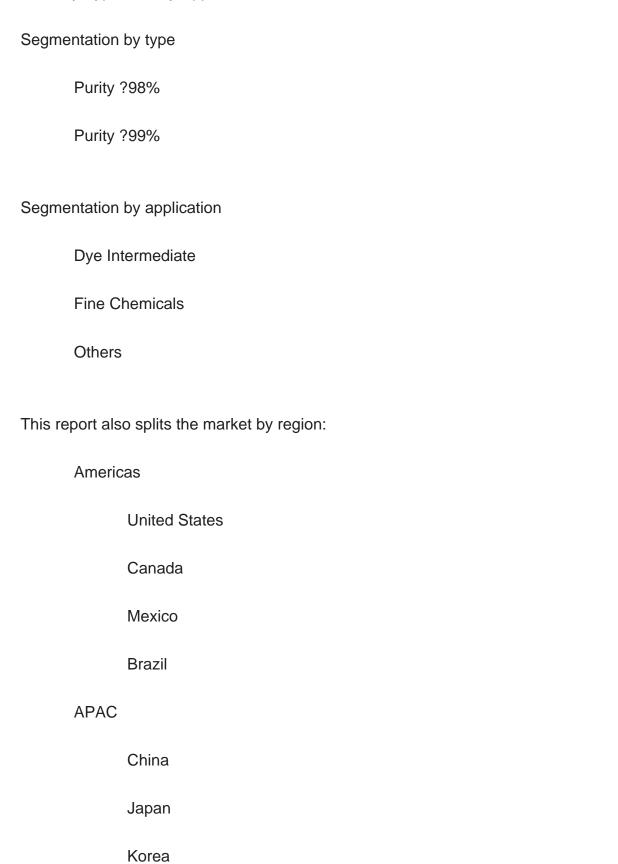
Market Forecasts and Future Outlook: Based on the analysis conducted, the research report provide market forecasts and outlook for the Tobias Acid industry. This includes projections of market size, growth rates, regional trends, and predictions on technological advancements and policy developments.

Recommendations and Opportunities: The report conclude with recommendations for industry stakeholders, policymakers, and investors. It highlights potential opportunities for market players to capitalize on emerging trends, overcome challenges, and contribute to the growth and development of the Tobias Acid market.


Market Segmentation:



Tobias Acid market is split by Type and by Application. For the period 2019-2030, the growth among segments provides accurate calculations and forecasts for consumption value by Type, and by Application in terms of volume and value.





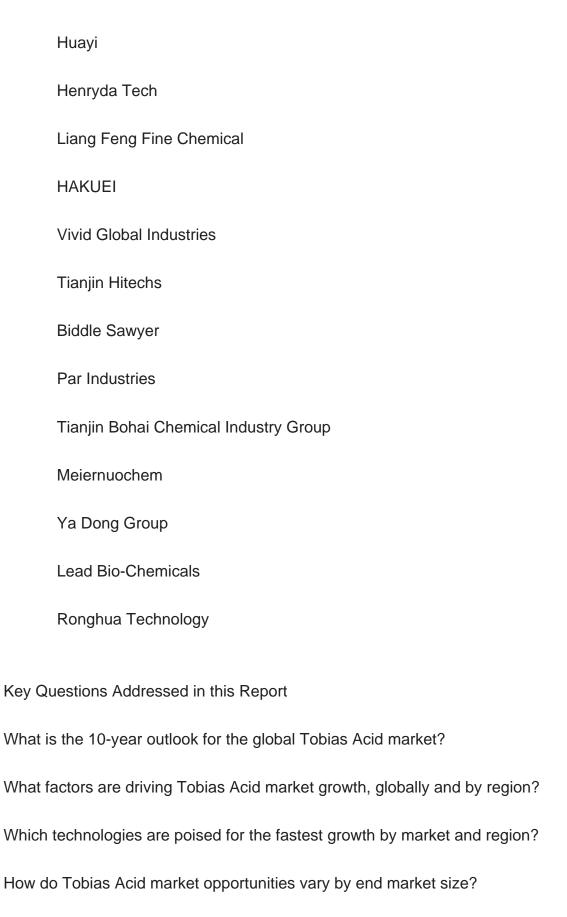


The below companies that are profiled have been selected based on inputs gathered from primary experts and analyzing the company's coverage, product portfolio, its market penetration.

Gansu Yonghong Dyeing and Chemical

Jiangsu Wuzhong





How does Tobias Acid break out type, application?



Contents

1 SCOPE OF THE REPORT

- 1.1 Market Introduction
- 1.2 Years Considered
- 1.3 Research Objectives
- 1.4 Market Research Methodology
- 1.5 Research Process and Data Source
- 1.6 Economic Indicators
- 1.7 Currency Considered
- 1.8 Market Estimation Caveats

2 EXECUTIVE SUMMARY

- 2.1 World Market Overview
 - 2.1.1 Global Tobias Acid Annual Sales 2019-2030
- 2.1.2 World Current & Future Analysis for Tobias Acid by Geographic Region, 2019, 2023 & 2030
- 2.1.3 World Current & Future Analysis for Tobias Acid by Country/Region, 2019, 2023 & 2030
- 2.2 Tobias Acid Segment by Type
 - 2.2.1 Purity ?98%
 - 2.2.2 Purity ?99%
- 2.3 Tobias Acid Sales by Type
 - 2.3.1 Global Tobias Acid Sales Market Share by Type (2019-2024)
 - 2.3.2 Global Tobias Acid Revenue and Market Share by Type (2019-2024)
 - 2.3.3 Global Tobias Acid Sale Price by Type (2019-2024)
- 2.4 Tobias Acid Segment by Application
 - 2.4.1 Dye Intermediate
 - 2.4.2 Fine Chemicals
 - 2.4.3 Others
- 2.5 Tobias Acid Sales by Application
 - 2.5.1 Global Tobias Acid Sale Market Share by Application (2019-2024)
 - 2.5.2 Global Tobias Acid Revenue and Market Share by Application (2019-2024)
 - 2.5.3 Global Tobias Acid Sale Price by Application (2019-2024)

3 GLOBAL TOBIAS ACID BY COMPANY



- 3.1 Global Tobias Acid Breakdown Data by Company
 - 3.1.1 Global Tobias Acid Annual Sales by Company (2019-2024)
 - 3.1.2 Global Tobias Acid Sales Market Share by Company (2019-2024)
- 3.2 Global Tobias Acid Annual Revenue by Company (2019-2024)
 - 3.2.1 Global Tobias Acid Revenue by Company (2019-2024)
 - 3.2.2 Global Tobias Acid Revenue Market Share by Company (2019-2024)
- 3.3 Global Tobias Acid Sale Price by Company
- 3.4 Key Manufacturers Tobias Acid Producing Area Distribution, Sales Area, Product Type
- 3.4.1 Key Manufacturers Tobias Acid Product Location Distribution
- 3.4.2 Players Tobias Acid Products Offered
- 3.5 Market Concentration Rate Analysis
 - 3.5.1 Competition Landscape Analysis
 - 3.5.2 Concentration Ratio (CR3, CR5 and CR10) & (2019-2024)
- 3.6 New Products and Potential Entrants
- 3.7 Mergers & Acquisitions, Expansion

4 WORLD HISTORIC REVIEW FOR TOBIAS ACID BY GEOGRAPHIC REGION

- 4.1 World Historic Tobias Acid Market Size by Geographic Region (2019-2024)
- 4.1.1 Global Tobias Acid Annual Sales by Geographic Region (2019-2024)
- 4.1.2 Global Tobias Acid Annual Revenue by Geographic Region (2019-2024)
- 4.2 World Historic Tobias Acid Market Size by Country/Region (2019-2024)
 - 4.2.1 Global Tobias Acid Annual Sales by Country/Region (2019-2024)
 - 4.2.2 Global Tobias Acid Annual Revenue by Country/Region (2019-2024)
- 4.3 Americas Tobias Acid Sales Growth
- 4.4 APAC Tobias Acid Sales Growth
- 4.5 Europe Tobias Acid Sales Growth
- 4.6 Middle East & Africa Tobias Acid Sales Growth

5 AMERICAS

- 5.1 Americas Tobias Acid Sales by Country
 - 5.1.1 Americas Tobias Acid Sales by Country (2019-2024)
 - 5.1.2 Americas Tobias Acid Revenue by Country (2019-2024)
- 5.2 Americas Tobias Acid Sales by Type
- 5.3 Americas Tobias Acid Sales by Application
- 5.4 United States
- 5.5 Canada



- 5.6 Mexico
- 5.7 Brazil

6 APAC

- 6.1 APAC Tobias Acid Sales by Region
 - 6.1.1 APAC Tobias Acid Sales by Region (2019-2024)
 - 6.1.2 APAC Tobias Acid Revenue by Region (2019-2024)
- 6.2 APAC Tobias Acid Sales by Type
- 6.3 APAC Tobias Acid Sales by Application
- 6.4 China
- 6.5 Japan
- 6.6 South Korea
- 6.7 Southeast Asia
- 6.8 India
- 6.9 Australia
- 6.10 China Taiwan

7 EUROPE

- 7.1 Europe Tobias Acid by Country
 - 7.1.1 Europe Tobias Acid Sales by Country (2019-2024)
 - 7.1.2 Europe Tobias Acid Revenue by Country (2019-2024)
- 7.2 Europe Tobias Acid Sales by Type
- 7.3 Europe Tobias Acid Sales by Application
- 7.4 Germany
- 7.5 France
- 7.6 UK
- 7.7 Italy
- 7.8 Russia

8 MIDDLE EAST & AFRICA

- 8.1 Middle East & Africa Tobias Acid by Country
 - 8.1.1 Middle East & Africa Tobias Acid Sales by Country (2019-2024)
 - 8.1.2 Middle East & Africa Tobias Acid Revenue by Country (2019-2024)
- 8.2 Middle East & Africa Tobias Acid Sales by Type
- 8.3 Middle East & Africa Tobias Acid Sales by Application
- 8.4 Egypt



- 8.5 South Africa
- 8.6 Israel
- 8.7 Turkey
- 8.8 GCC Countries

9 MARKET DRIVERS, CHALLENGES AND TRENDS

- 9.1 Market Drivers & Growth Opportunities
- 9.2 Market Challenges & Risks
- 9.3 Industry Trends

10 MANUFACTURING COST STRUCTURE ANALYSIS

- 10.1 Raw Material and Suppliers
- 10.2 Manufacturing Cost Structure Analysis of Tobias Acid
- 10.3 Manufacturing Process Analysis of Tobias Acid
- 10.4 Industry Chain Structure of Tobias Acid

11 MARKETING, DISTRIBUTORS AND CUSTOMER

- 11.1 Sales Channel
 - 11.1.1 Direct Channels
 - 11.1.2 Indirect Channels
- 11.2 Tobias Acid Distributors
- 11.3 Tobias Acid Customer

12 WORLD FORECAST REVIEW FOR TOBIAS ACID BY GEOGRAPHIC REGION

- 12.1 Global Tobias Acid Market Size Forecast by Region
 - 12.1.1 Global Tobias Acid Forecast by Region (2025-2030)
 - 12.1.2 Global Tobias Acid Annual Revenue Forecast by Region (2025-2030)
- 12.2 Americas Forecast by Country
- 12.3 APAC Forecast by Region
- 12.4 Europe Forecast by Country
- 12.5 Middle East & Africa Forecast by Country
- 12.6 Global Tobias Acid Forecast by Type
- 12.7 Global Tobias Acid Forecast by Application

13 KEY PLAYERS ANALYSIS



- 13.1 Gansu Yonghong Dyeing and Chemical
 - 13.1.1 Gansu Yonghong Dyeing and Chemical Company Information
- 13.1.2 Gansu Yonghong Dyeing and Chemical Tobias Acid Product Portfolios and Specifications
- 13.1.3 Gansu Yonghong Dyeing and Chemical Tobias Acid Sales, Revenue, Price and Gross Margin (2019-2024)
 - 13.1.4 Gansu Yonghong Dyeing and Chemical Main Business Overview
 - 13.1.5 Gansu Yonghong Dyeing and Chemical Latest Developments
- 13.2 Jiangsu Wuzhong
 - 13.2.1 Jiangsu Wuzhong Company Information
- 13.2.2 Jiangsu Wuzhong Tobias Acid Product Portfolios and Specifications
- 13.2.3 Jiangsu Wuzhong Tobias Acid Sales, Revenue, Price and Gross Margin (2019-2024)
 - 13.2.4 Jiangsu Wuzhong Main Business Overview
 - 13.2.5 Jiangsu Wuzhong Latest Developments
- 13.3 Huayi
- 13.3.1 Huayi Company Information
- 13.3.2 Huayi Tobias Acid Product Portfolios and Specifications
- 13.3.3 Huayi Tobias Acid Sales, Revenue, Price and Gross Margin (2019-2024)
- 13.3.4 Huayi Main Business Overview
- 13.3.5 Huayi Latest Developments
- 13.4 Henryda Tech
 - 13.4.1 Henryda Tech Company Information
 - 13.4.2 Henryda Tech Tobias Acid Product Portfolios and Specifications
- 13.4.3 Henryda Tech Tobias Acid Sales, Revenue, Price and Gross Margin (2019-2024)
 - 13.4.4 Henryda Tech Main Business Overview
 - 13.4.5 Henryda Tech Latest Developments
- 13.5 Liang Feng Fine Chemical
 - 13.5.1 Liang Feng Fine Chemical Company Information
 - 13.5.2 Liang Feng Fine Chemical Tobias Acid Product Portfolios and Specifications
- 13.5.3 Liang Feng Fine Chemical Tobias Acid Sales, Revenue, Price and Gross Margin (2019-2024)
 - 13.5.4 Liang Feng Fine Chemical Main Business Overview
 - 13.5.5 Liang Feng Fine Chemical Latest Developments
- 13.6 HAKUEI
 - 13.6.1 HAKUEI Company Information
 - 13.6.2 HAKUEI Tobias Acid Product Portfolios and Specifications



- 13.6.3 HAKUEI Tobias Acid Sales, Revenue, Price and Gross Margin (2019-2024)
- 13.6.4 HAKUEI Main Business Overview
- 13.6.5 HAKUEI Latest Developments
- 13.7 Vivid Global Industries
 - 13.7.1 Vivid Global Industries Company Information
 - 13.7.2 Vivid Global Industries Tobias Acid Product Portfolios and Specifications
- 13.7.3 Vivid Global Industries Tobias Acid Sales, Revenue, Price and Gross Margin (2019-2024)
 - 13.7.4 Vivid Global Industries Main Business Overview
 - 13.7.5 Vivid Global Industries Latest Developments
- 13.8 Tianjin Hitechs
 - 13.8.1 Tianjin Hitechs Company Information
 - 13.8.2 Tianjin Hitechs Tobias Acid Product Portfolios and Specifications
- 13.8.3 Tianjin Hitechs Tobias Acid Sales, Revenue, Price and Gross Margin (2019-2024)
 - 13.8.4 Tianjin Hitechs Main Business Overview
 - 13.8.5 Tianjin Hitechs Latest Developments
- 13.9 Biddle Sawyer
 - 13.9.1 Biddle Sawyer Company Information
 - 13.9.2 Biddle Sawyer Tobias Acid Product Portfolios and Specifications
- 13.9.3 Biddle Sawyer Tobias Acid Sales, Revenue, Price and Gross Margin (2019-2024)
 - 13.9.4 Biddle Sawyer Main Business Overview
 - 13.9.5 Biddle Sawyer Latest Developments
- 13.10 Par Industries
 - 13.10.1 Par Industries Company Information
 - 13.10.2 Par Industries Tobias Acid Product Portfolios and Specifications
- 13.10.3 Par Industries Tobias Acid Sales, Revenue, Price and Gross Margin (2019-2024)
 - 13.10.4 Par Industries Main Business Overview
 - 13.10.5 Par Industries Latest Developments
- 13.11 Tianjin Bohai Chemical Industry Group
 - 13.11.1 Tianjin Bohai Chemical Industry Group Company Information
- 13.11.2 Tianjin Bohai Chemical Industry Group Tobias Acid Product Portfolios and Specifications
- 13.11.3 Tianjin Bohai Chemical Industry Group Tobias Acid Sales, Revenue, Price and Gross Margin (2019-2024)
 - 13.11.4 Tianjin Bohai Chemical Industry Group Main Business Overview
 - 13.11.5 Tianjin Bohai Chemical Industry Group Latest Developments



- 13.12 Meiernuochem
 - 13.12.1 Meiernuochem Company Information
 - 13.12.2 Meiernuochem Tobias Acid Product Portfolios and Specifications
- 13.12.3 Meiernuochem Tobias Acid Sales, Revenue, Price and Gross Margin (2019-2024)
 - 13.12.4 Meiernuochem Main Business Overview
 - 13.12.5 Meiernuochem Latest Developments
- 13.13 Ya Dong Group
 - 13.13.1 Ya Dong Group Company Information
 - 13.13.2 Ya Dong Group Tobias Acid Product Portfolios and Specifications
- 13.13.3 Ya Dong Group Tobias Acid Sales, Revenue, Price and Gross Margin (2019-2024)
 - 13.13.4 Ya Dong Group Main Business Overview
- 13.13.5 Ya Dong Group Latest Developments
- 13.14 Lead Bio-Chemicals
 - 13.14.1 Lead Bio-Chemicals Company Information
 - 13.14.2 Lead Bio-Chemicals Tobias Acid Product Portfolios and Specifications
- 13.14.3 Lead Bio-Chemicals Tobias Acid Sales, Revenue, Price and Gross Margin (2019-2024)
 - 13.14.4 Lead Bio-Chemicals Main Business Overview
 - 13.14.5 Lead Bio-Chemicals Latest Developments
- 13.15 Ronghua Technology
 - 13.15.1 Ronghua Technology Company Information
 - 13.15.2 Ronghua Technology Tobias Acid Product Portfolios and Specifications
- 13.15.3 Ronghua Technology Tobias Acid Sales, Revenue, Price and Gross Margin (2019-2024)
 - 13.15.4 Ronghua Technology Main Business Overview
 - 13.15.5 Ronghua Technology Latest Developments

14 RESEARCH FINDINGS AND CONCLUSION



List Of Tables

LIST OF TABLES

- Table 1. Tobias Acid Annual Sales CAGR by Geographic Region (2019, 2023 & 2030) & (\$ millions)
- Table 2. Tobias Acid Annual Sales CAGR by Country/Region (2019, 2023 & 2030) & (\$ millions)
- Table 3. Major Players of Purity ?98%
- Table 4. Major Players of Purity ?99%
- Table 5. Global Tobias Acid Sales by Type (2019-2024) & (Kiloton)
- Table 6. Global Tobias Acid Sales Market Share by Type (2019-2024)
- Table 7. Global Tobias Acid Revenue by Type (2019-2024) & (\$ million)
- Table 8. Global Tobias Acid Revenue Market Share by Type (2019-2024)
- Table 9. Global Tobias Acid Sale Price by Type (2019-2024) & (US\$/Ton)
- Table 10. Global Tobias Acid Sales by Application (2019-2024) & (Kiloton)
- Table 11. Global Tobias Acid Sales Market Share by Application (2019-2024)
- Table 12. Global Tobias Acid Revenue by Application (2019-2024)
- Table 13. Global Tobias Acid Revenue Market Share by Application (2019-2024)
- Table 14. Global Tobias Acid Sale Price by Application (2019-2024) & (US\$/Ton)
- Table 15. Global Tobias Acid Sales by Company (2019-2024) & (Kiloton)
- Table 16. Global Tobias Acid Sales Market Share by Company (2019-2024)
- Table 17. Global Tobias Acid Revenue by Company (2019-2024) (\$ Millions)
- Table 18. Global Tobias Acid Revenue Market Share by Company (2019-2024)
- Table 19. Global Tobias Acid Sale Price by Company (2019-2024) & (US\$/Ton)
- Table 20. Key Manufacturers Tobias Acid Producing Area Distribution and Sales Area
- Table 21. Players Tobias Acid Products Offered
- Table 22. Tobias Acid Concentration Ratio (CR3, CR5 and CR10) & (2019-2024)
- Table 23. New Products and Potential Entrants
- Table 24. Mergers & Acquisitions, Expansion
- Table 25. Global Tobias Acid Sales by Geographic Region (2019-2024) & (Kiloton)
- Table 26. Global Tobias Acid Sales Market Share Geographic Region (2019-2024)
- Table 27. Global Tobias Acid Revenue by Geographic Region (2019-2024) & (\$ millions)
- Table 28. Global Tobias Acid Revenue Market Share by Geographic Region (2019-2024)
- Table 29. Global Tobias Acid Sales by Country/Region (2019-2024) & (Kiloton)
- Table 30. Global Tobias Acid Sales Market Share by Country/Region (2019-2024)
- Table 31. Global Tobias Acid Revenue by Country/Region (2019-2024) & (\$ millions)



- Table 32. Global Tobias Acid Revenue Market Share by Country/Region (2019-2024)
- Table 33. Americas Tobias Acid Sales by Country (2019-2024) & (Kiloton)
- Table 34. Americas Tobias Acid Sales Market Share by Country (2019-2024)
- Table 35. Americas Tobias Acid Revenue by Country (2019-2024) & (\$ Millions)
- Table 36. Americas Tobias Acid Revenue Market Share by Country (2019-2024)
- Table 37. Americas Tobias Acid Sales by Type (2019-2024) & (Kiloton)
- Table 38. Americas Tobias Acid Sales by Application (2019-2024) & (Kiloton)
- Table 39. APAC Tobias Acid Sales by Region (2019-2024) & (Kiloton)
- Table 40. APAC Tobias Acid Sales Market Share by Region (2019-2024)
- Table 41. APAC Tobias Acid Revenue by Region (2019-2024) & (\$ Millions)
- Table 42. APAC Tobias Acid Revenue Market Share by Region (2019-2024)
- Table 43. APAC Tobias Acid Sales by Type (2019-2024) & (Kiloton)
- Table 44. APAC Tobias Acid Sales by Application (2019-2024) & (Kiloton)
- Table 45. Europe Tobias Acid Sales by Country (2019-2024) & (Kiloton)
- Table 46. Europe Tobias Acid Sales Market Share by Country (2019-2024)
- Table 47. Europe Tobias Acid Revenue by Country (2019-2024) & (\$ Millions)
- Table 48. Europe Tobias Acid Revenue Market Share by Country (2019-2024)
- Table 49. Europe Tobias Acid Sales by Type (2019-2024) & (Kiloton)
- Table 50. Europe Tobias Acid Sales by Application (2019-2024) & (Kiloton)
- Table 51. Middle East & Africa Tobias Acid Sales by Country (2019-2024) & (Kiloton)
- Table 52. Middle East & Africa Tobias Acid Sales Market Share by Country (2019-2024)
- Table 53. Middle East & Africa Tobias Acid Revenue by Country (2019-2024) & (\$ Millions)
- Table 54. Middle East & Africa Tobias Acid Revenue Market Share by Country (2019-2024)
- Table 55. Middle East & Africa Tobias Acid Sales by Type (2019-2024) & (Kiloton)
- Table 56. Middle East & Africa Tobias Acid Sales by Application (2019-2024) & (Kiloton)
- Table 57. Key Market Drivers & Growth Opportunities of Tobias Acid
- Table 58. Key Market Challenges & Risks of Tobias Acid
- Table 59. Key Industry Trends of Tobias Acid
- Table 60. Tobias Acid Raw Material
- Table 61. Key Suppliers of Raw Materials
- Table 62. Tobias Acid Distributors List
- Table 63. Tobias Acid Customer List
- Table 64. Global Tobias Acid Sales Forecast by Region (2025-2030) & (Kiloton)
- Table 65. Global Tobias Acid Revenue Forecast by Region (2025-2030) & (\$ millions)
- Table 66. Americas Tobias Acid Sales Forecast by Country (2025-2030) & (Kiloton)
- Table 67. Americas Tobias Acid Revenue Forecast by Country (2025-2030) & (\$ millions)



- Table 68. APAC Tobias Acid Sales Forecast by Region (2025-2030) & (Kiloton)
- Table 69. APAC Tobias Acid Revenue Forecast by Region (2025-2030) & (\$ millions)
- Table 70. Europe Tobias Acid Sales Forecast by Country (2025-2030) & (Kiloton)
- Table 71. Europe Tobias Acid Revenue Forecast by Country (2025-2030) & (\$ millions)
- Table 72. Middle East & Africa Tobias Acid Sales Forecast by Country (2025-2030) & (Kiloton)
- Table 73. Middle East & Africa Tobias Acid Revenue Forecast by Country (2025-2030) & (\$ millions)
- Table 74. Global Tobias Acid Sales Forecast by Type (2025-2030) & (Kiloton)
- Table 75. Global Tobias Acid Revenue Forecast by Type (2025-2030) & (\$ Millions)
- Table 76. Global Tobias Acid Sales Forecast by Application (2025-2030) & (Kiloton)
- Table 77. Global Tobias Acid Revenue Forecast by Application (2025-2030) & (\$ Millions)
- Table 78. Gansu Yonghong Dyeing and Chemical Basic Information, Tobias Acid Manufacturing Base, Sales Area and Its Competitors
- Table 79. Gansu Yonghong Dyeing and Chemical Tobias Acid Product Portfolios and Specifications
- Table 80. Gansu Yonghong Dyeing and Chemical Tobias Acid Sales (Kiloton), Revenue (\$ Million), Price (US\$/Ton) and Gross Margin (2019-2024)
- Table 81. Gansu Yonghong Dyeing and Chemical Main Business
- Table 82. Gansu Yonghong Dyeing and Chemical Latest Developments
- Table 83. Jiangsu Wuzhong Basic Information, Tobias Acid Manufacturing Base, Sales Area and Its Competitors
- Table 84. Jiangsu Wuzhong Tobias Acid Product Portfolios and Specifications
- Table 85. Jiangsu Wuzhong Tobias Acid Sales (Kiloton), Revenue (\$ Million), Price (US\$/Ton) and Gross Margin (2019-2024)
- Table 86. Jiangsu Wuzhong Main Business
- Table 87. Jiangsu Wuzhong Latest Developments
- Table 88. Huayi Basic Information, Tobias Acid Manufacturing Base, Sales Area and Its Competitors
- Table 89. Huayi Tobias Acid Product Portfolios and Specifications
- Table 90. Huayi Tobias Acid Sales (Kiloton), Revenue (\$ Million), Price (US\$/Ton) and Gross Margin (2019-2024)
- Table 91. Huayi Main Business
- Table 92. Huayi Latest Developments
- Table 93. Henryda Tech Basic Information, Tobias Acid Manufacturing Base, Sales Area and Its Competitors
- Table 94. Henryda Tech Tobias Acid Product Portfolios and Specifications
- Table 95. Henryda Tech Tobias Acid Sales (Kiloton), Revenue (\$ Million), Price



(US\$/Ton) and Gross Margin (2019-2024)

Table 96. Henryda Tech Main Business

Table 97. Henryda Tech Latest Developments

Table 98. Liang Feng Fine Chemical Basic Information, Tobias Acid Manufacturing

Base, Sales Area and Its Competitors

Table 99. Liang Feng Fine Chemical Tobias Acid Product Portfolios and Specifications

Table 100. Liang Feng Fine Chemical Tobias Acid Sales (Kiloton), Revenue (\$ Million),

Price (US\$/Ton) and Gross Margin (2019-2024)

Table 101. Liang Feng Fine Chemical Main Business

Table 102. Liang Feng Fine Chemical Latest Developments

Table 103. HAKUEI Basic Information, Tobias Acid Manufacturing Base, Sales Area and Its Competitors

Table 104. HAKUEI Tobias Acid Product Portfolios and Specifications

Table 105. HAKUEI Tobias Acid Sales (Kiloton), Revenue (\$ Million), Price (US\$/Ton)

and Gross Margin (2019-2024)

Table 106. HAKUEI Main Business

Table 107. HAKUEI Latest Developments

Table 108. Vivid Global Industries Basic Information, Tobias Acid Manufacturing Base,

Sales Area and Its Competitors

Table 109. Vivid Global Industries Tobias Acid Product Portfolios and Specifications

Table 110. Vivid Global Industries Tobias Acid Sales (Kiloton), Revenue (\$ Million),

Price (US\$/Ton) and Gross Margin (2019-2024)

Table 111. Vivid Global Industries Main Business

Table 112. Vivid Global Industries Latest Developments

Table 113. Tianjin Hitechs Basic Information, Tobias Acid Manufacturing Base, Sales

Area and Its Competitors

Table 114. Tianjin Hitechs Tobias Acid Product Portfolios and Specifications

Table 115. Tianjin Hitechs Tobias Acid Sales (Kiloton), Revenue (\$ Million), Price

(US\$/Ton) and Gross Margin (2019-2024)

Table 116. Tianjin Hitechs Main Business

Table 117. Tianjin Hitechs Latest Developments

Table 118. Biddle Sawyer Basic Information, Tobias Acid Manufacturing Base, Sales

Area and Its Competitors

Table 119. Biddle Sawyer Tobias Acid Product Portfolios and Specifications

Table 120. Biddle Sawyer Tobias Acid Sales (Kiloton), Revenue (\$ Million), Price

(US\$/Ton) and Gross Margin (2019-2024)

Table 121. Biddle Sawyer Main Business

Table 122. Biddle Sawyer Latest Developments

Table 123. Par Industries Basic Information, Tobias Acid Manufacturing Base, Sales



Area and Its Competitors

- Table 124. Par Industries Tobias Acid Product Portfolios and Specifications
- Table 125. Par Industries Tobias Acid Sales (Kiloton), Revenue (\$ Million), Price

(US\$/Ton) and Gross Margin (2019-2024)

- Table 126. Par Industries Main Business
- Table 127. Par Industries Latest Developments
- Table 128. Tianjin Bohai Chemical Industry Group Basic Information, Tobias Acid

Manufacturing Base, Sales Area and Its Competitors

- Table 129. Tianjin Bohai Chemical Industry Group Tobias Acid Product Portfolios and Specifications
- Table 130. Tianjin Bohai Chemical Industry Group Tobias Acid Sales (Kiloton), Revenue
- (\$ Million), Price (US\$/Ton) and Gross Margin (2019-2024)
- Table 131. Tianjin Bohai Chemical Industry Group Main Business
- Table 132. Tianjin Bohai Chemical Industry Group Latest Developments
- Table 133. Meiernuochem Basic Information, Tobias Acid Manufacturing Base, Sales Area and Its Competitors
- Table 134. Meiernuochem Tobias Acid Product Portfolios and Specifications
- Table 135. Meiernuochem Tobias Acid Sales (Kiloton), Revenue (\$ Million), Price
- (US\$/Ton) and Gross Margin (2019-2024)
- Table 136. Meiernuochem Main Business
- Table 137. Meiernuochem Latest Developments
- Table 138. Ya Dong Group Basic Information, Tobias Acid Manufacturing Base, Sales Area and Its Competitors
- Table 139. Ya Dong Group Tobias Acid Product Portfolios and Specifications
- Table 140. Ya Dong Group Tobias Acid Sales (Kiloton), Revenue (\$ Million), Price

(US\$/Ton) and Gross Margin (2019-2024)

- Table 141. Ya Dong Group Main Business
- Table 142. Ya Dong Group Latest Developments
- Table 143. Lead Bio-Chemicals Basic Information, Tobias Acid Manufacturing Base,

Sales Area and Its Competitors

- Table 144. Lead Bio-Chemicals Tobias Acid Product Portfolios and Specifications
- Table 145. Lead Bio-Chemicals Tobias Acid Sales (Kiloton), Revenue (\$ Million), Price

(US\$/Ton) and Gross Margin (2019-2024)

- Table 146. Lead Bio-Chemicals Main Business
- Table 147. Lead Bio-Chemicals Latest Developments
- Table 148. Ronghua Technology Basic Information, Tobias Acid Manufacturing Base,

Sales Area and Its Competitors

- Table 149. Ronghua Technology Tobias Acid Product Portfolios and Specifications
- Table 150. Ronghua Technology Tobias Acid Sales (Kiloton), Revenue (\$ Million), Price



(US\$/Ton) and Gross Margin (2019-2024)

Table 151. Ronghua Technology Main Business

Table 152. Ronghua Technology Latest Developments



List Of Figures

LIST OF FIGURES

- Figure 1. Picture of Tobias Acid
- Figure 2. Tobias Acid Report Years Considered
- Figure 3. Research Objectives
- Figure 4. Research Methodology
- Figure 5. Research Process and Data Source
- Figure 6. Global Tobias Acid Sales Growth Rate 2019-2030 (Kiloton)
- Figure 7. Global Tobias Acid Revenue Growth Rate 2019-2030 (\$ Millions)
- Figure 8. Tobias Acid Sales by Region (2019, 2023 & 2030) & (\$ Millions)
- Figure 9. Product Picture of Purity ?98%
- Figure 10. Product Picture of Purity ?99%
- Figure 11. Global Tobias Acid Sales Market Share by Type in 2023
- Figure 12. Global Tobias Acid Revenue Market Share by Type (2019-2024)
- Figure 13. Tobias Acid Consumed in Dye Intermediate
- Figure 14. Global Tobias Acid Market: Dye Intermediate (2019-2024) & (Kiloton)
- Figure 15. Tobias Acid Consumed in Fine Chemicals
- Figure 16. Global Tobias Acid Market: Fine Chemicals (2019-2024) & (Kiloton)
- Figure 17. Tobias Acid Consumed in Others
- Figure 18. Global Tobias Acid Market: Others (2019-2024) & (Kiloton)
- Figure 19. Global Tobias Acid Sales Market Share by Application (2023)
- Figure 20. Global Tobias Acid Revenue Market Share by Application in 2023
- Figure 21. Tobias Acid Sales Market by Company in 2023 (Kiloton)
- Figure 22. Global Tobias Acid Sales Market Share by Company in 2023
- Figure 23. Tobias Acid Revenue Market by Company in 2023 (\$ Million)
- Figure 24. Global Tobias Acid Revenue Market Share by Company in 2023
- Figure 25. Global Tobias Acid Sales Market Share by Geographic Region (2019-2024)
- Figure 26. Global Tobias Acid Revenue Market Share by Geographic Region in 2023
- Figure 27. Americas Tobias Acid Sales 2019-2024 (Kiloton)
- Figure 28. Americas Tobias Acid Revenue 2019-2024 (\$ Millions)
- Figure 29. APAC Tobias Acid Sales 2019-2024 (Kiloton)
- Figure 30. APAC Tobias Acid Revenue 2019-2024 (\$ Millions)
- Figure 31. Europe Tobias Acid Sales 2019-2024 (Kiloton)
- Figure 32. Europe Tobias Acid Revenue 2019-2024 (\$ Millions)
- Figure 33. Middle East & Africa Tobias Acid Sales 2019-2024 (Kiloton)
- Figure 34. Middle East & Africa Tobias Acid Revenue 2019-2024 (\$ Millions)
- Figure 35. Americas Tobias Acid Sales Market Share by Country in 2023



- Figure 36. Americas Tobias Acid Revenue Market Share by Country in 2023
- Figure 37. Americas Tobias Acid Sales Market Share by Type (2019-2024)
- Figure 38. Americas Tobias Acid Sales Market Share by Application (2019-2024)
- Figure 39. United States Tobias Acid Revenue Growth 2019-2024 (\$ Millions)
- Figure 40. Canada Tobias Acid Revenue Growth 2019-2024 (\$ Millions)
- Figure 41. Mexico Tobias Acid Revenue Growth 2019-2024 (\$ Millions)
- Figure 42. Brazil Tobias Acid Revenue Growth 2019-2024 (\$ Millions)
- Figure 43. APAC Tobias Acid Sales Market Share by Region in 2023
- Figure 44. APAC Tobias Acid Revenue Market Share by Regions in 2023
- Figure 45. APAC Tobias Acid Sales Market Share by Type (2019-2024)
- Figure 46. APAC Tobias Acid Sales Market Share by Application (2019-2024)
- Figure 47. China Tobias Acid Revenue Growth 2019-2024 (\$ Millions)
- Figure 48. Japan Tobias Acid Revenue Growth 2019-2024 (\$ Millions)
- Figure 49. South Korea Tobias Acid Revenue Growth 2019-2024 (\$ Millions)
- Figure 50. Southeast Asia Tobias Acid Revenue Growth 2019-2024 (\$ Millions)
- Figure 51. India Tobias Acid Revenue Growth 2019-2024 (\$ Millions)
- Figure 52. Australia Tobias Acid Revenue Growth 2019-2024 (\$ Millions)
- Figure 53. China Taiwan Tobias Acid Revenue Growth 2019-2024 (\$ Millions)
- Figure 54. Europe Tobias Acid Sales Market Share by Country in 2023
- Figure 55. Europe Tobias Acid Revenue Market Share by Country in 2023
- Figure 56. Europe Tobias Acid Sales Market Share by Type (2019-2024)
- Figure 57. Europe Tobias Acid Sales Market Share by Application (2019-2024)
- Figure 58. Germany Tobias Acid Revenue Growth 2019-2024 (\$ Millions)
- Figure 59. France Tobias Acid Revenue Growth 2019-2024 (\$ Millions)
- Figure 60. UK Tobias Acid Revenue Growth 2019-2024 (\$ Millions)
- Figure 61. Italy Tobias Acid Revenue Growth 2019-2024 (\$ Millions)
- Figure 62. Russia Tobias Acid Revenue Growth 2019-2024 (\$ Millions)
- Figure 63. Middle East & Africa Tobias Acid Sales Market Share by Country in 2023
- Figure 64. Middle East & Africa Tobias Acid Revenue Market Share by Country in 2023
- Figure 65. Middle East & Africa Tobias Acid Sales Market Share by Type (2019-2024)
- Figure 66. Middle East & Africa Tobias Acid Sales Market Share by Application (2019-2024)
- Figure 67. Egypt Tobias Acid Revenue Growth 2019-2024 (\$ Millions)
- Figure 68. South Africa Tobias Acid Revenue Growth 2019-2024 (\$ Millions)
- Figure 69. Israel Tobias Acid Revenue Growth 2019-2024 (\$ Millions)
- Figure 70. Turkey Tobias Acid Revenue Growth 2019-2024 (\$ Millions)
- Figure 71. GCC Country Tobias Acid Revenue Growth 2019-2024 (\$ Millions)
- Figure 72. Manufacturing Cost Structure Analysis of Tobias Acid in 2023
- Figure 73. Manufacturing Process Analysis of Tobias Acid



- Figure 74. Industry Chain Structure of Tobias Acid
- Figure 75. Channels of Distribution
- Figure 76. Global Tobias Acid Sales Market Forecast by Region (2025-2030)
- Figure 77. Global Tobias Acid Revenue Market Share Forecast by Region (2025-2030)
- Figure 78. Global Tobias Acid Sales Market Share Forecast by Type (2025-2030)
- Figure 79. Global Tobias Acid Revenue Market Share Forecast by Type (2025-2030)
- Figure 80. Global Tobias Acid Sales Market Share Forecast by Application (2025-2030)
- Figure 81. Global Tobias Acid Revenue Market Share Forecast by Application (2025-2030)



I would like to order

Product name: Global Tobias Acid Market Growth 2024-2030

Product link: https://marketpublishers.com/r/G57C8ECEE06AEN.html

Price: US\$ 3,660.00 (Single User License / Electronic Delivery)

If you want to order Corporate License or Hard Copy, please, contact our Customer

Service:

info@marketpublishers.com

Payment

First name: Last name:

To pay by Credit Card (Visa, MasterCard, American Express, PayPal), please, click button on product page https://marketpublishers.com/r/G57C8ECEE06AEN.html

To pay by Wire Transfer, please, fill in your contact details in the form below:

Email:	
Company:	
Address:	
City:	
Zip code:	
Country:	
Tel:	
Fax:	
Your message:	
	**All fields are required
	Custumer signature

Please, note that by ordering from marketpublishers.com you are agreeing to our Terms & Conditions at https://marketpublishers.com/docs/terms.html

To place an order via fax simply print this form, fill in the information below and fax the completed form to +44 20 7900 3970