

Global Tilt Couplers Market Growth 2024-2030

https://marketpublishers.com/r/GC7FC2BFBFE7EN.html

Date: October 2024

Pages: 131

Price: US\$ 3,660.00 (Single User License)

ID: GC7FC2BFBFE7EN

Abstracts

The report requires updating with new data and is sent in 48 hours after order is placed.

According to our LPI (LP Information) latest study, the global Tilt Couplers market size was valued at US\$ million in 2023. With growing demand in downstream market, the Tilt Couplers is forecast to a readjusted size of US\$ million by 2030 with a CAGR of % during review period.

The research report highlights the growth potential of the global Tilt Couplers market. Tilt Couplers are expected to show stable growth in the future market. However, product differentiation, reducing costs, and supply chain optimization remain crucial for the widespread adoption of Tilt Couplers. Market players need to invest in research and development, forge strategic partnerships, and align their offerings with evolving consumer preferences to capitalize on the immense opportunities presented by the Tilt Couplers market.

A tilt coupler is a device that is fitted to an excavator or backhoe arm for the purpose of rapidly mounting or dismounting attachments.

Key Features:

The report on Tilt Couplers market reflects various aspects and provide valuable insights into the industry.

Market Size and Growth: The research report provide an overview of the current size and growth of the Tilt Couplers market. It may include historical data, market segmentation by Type (e.g., Single-Ram, Twin-Ram), and regional breakdowns.

Market Drivers and Challenges: The report can identify and analyse the factors driving



the growth of the Tilt Couplers market, such as government regulations, environmental concerns, technological advancements, and changing consumer preferences. It can also highlight the challenges faced by the industry, including infrastructure limitations, range anxiety, and high upfront costs.

Competitive Landscape: The research report provides analysis of the competitive landscape within the Tilt Couplers market. It includes profiles of key players, their market share, strategies, and product offerings. The report can also highlight emerging players and their potential impact on the market.

Technological Developments: The research report can delve into the latest technological developments in the Tilt Couplers industry. This include advancements in Tilt Couplers technology, Tilt Couplers new entrants, Tilt Couplers new investment, and other innovations that are shaping the future of Tilt Couplers.

Downstream Procumbent Preference: The report can shed light on customer procumbent behaviour and adoption trends in the Tilt Couplers market. It includes factors influencing customer 'purchasing decisions, preferences for Tilt Couplers product.

Government Policies and Incentives: The research report analyse the impact of government policies and incentives on the Tilt Couplers market. This may include an assessment of regulatory frameworks, subsidies, tax incentives, and other measures aimed at promoting Tilt Couplers market. The report also evaluates the effectiveness of these policies in driving market growth.

Environmental Impact and Sustainability: The research report assess the environmental impact and sustainability aspects of the Tilt Couplers market.

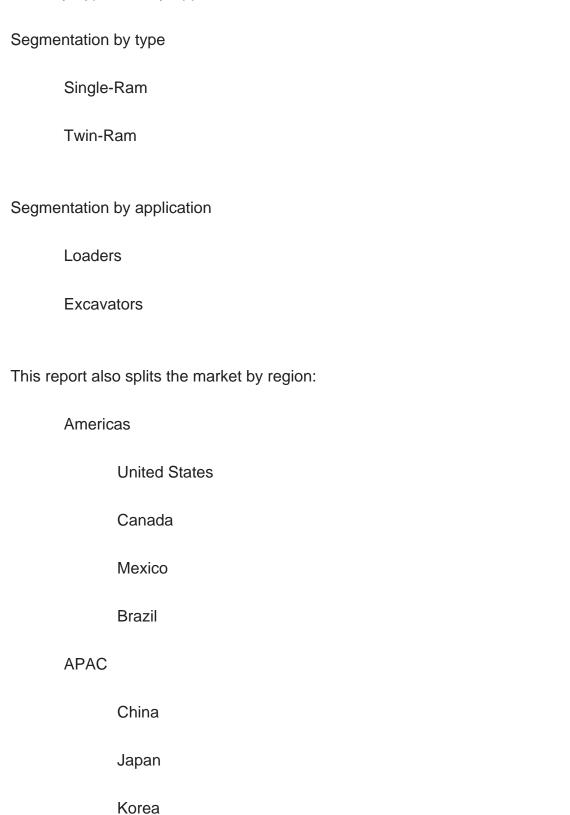
Market Forecasts and Future Outlook: Based on the analysis conducted, the research report provide market forecasts and outlook for the Tilt Couplers industry. This includes projections of market size, growth rates, regional trends, and predictions on technological advancements and policy developments.

Recommendations and Opportunities: The report conclude with recommendations for industry stakeholders, policymakers, and investors. It highlights potential opportunities for market players to capitalize on emerging trends, overcome challenges, and contribute to the growth and development of the Tilt Couplers market.




Market Segmentation:

Tilt Couplers market is split by Type and by Application. For the period 2019-2030, the growth among segments provides accurate calculations and forecasts for consumption value by Type, and by Application in terms of volume and value.





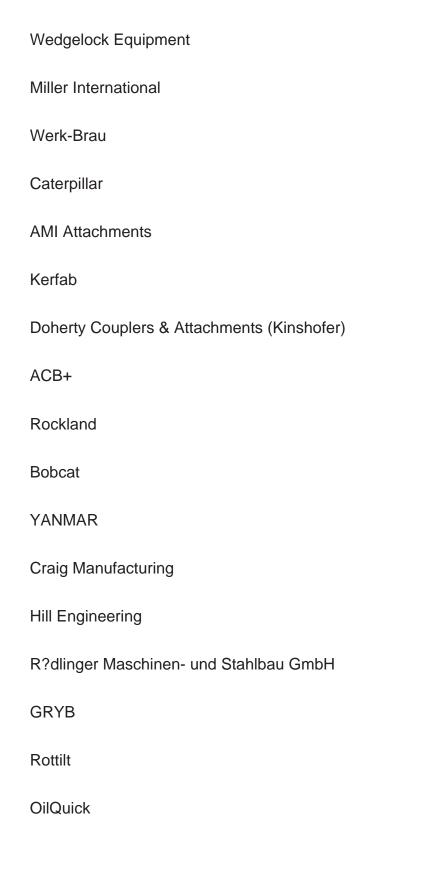


The below companies that are profiled have been selected based on inputs gathered from primary experts and analyzing the company's coverage, product portfolio, its market penetration.

ROBUR

Steelwrist





Key Questions Addressed in this Report

What is the 10-year outlook for the global Tilt Couplers market?



What factors are driving Tilt Couplers market growth, globally and by region?

Which technologies are poised for the fastest growth by market and region?

How do Tilt Couplers market opportunities vary by end market size?

How does Tilt Couplers break out type, application?



Contents

1 SCOPE OF THE REPORT

- 1.1 Market Introduction
- 1.2 Years Considered
- 1.3 Research Objectives
- 1.4 Market Research Methodology
- 1.5 Research Process and Data Source
- 1.6 Economic Indicators
- 1.7 Currency Considered
- 1.8 Market Estimation Caveats

2 EXECUTIVE SUMMARY

- 2.1 World Market Overview
 - 2.1.1 Global Tilt Couplers Annual Sales 2019-2030
- 2.1.2 World Current & Future Analysis for Tilt Couplers by Geographic Region, 2019, 2023 & 2030
- 2.1.3 World Current & Future Analysis for Tilt Couplers by Country/Region, 2019, 2023 & 2030
- 2.2 Tilt Couplers Segment by Type
 - 2.2.1 Single-Ram
 - 2.2.2 Twin-Ram
- 2.3 Tilt Couplers Sales by Type
 - 2.3.1 Global Tilt Couplers Sales Market Share by Type (2019-2024)
 - 2.3.2 Global Tilt Couplers Revenue and Market Share by Type (2019-2024)
 - 2.3.3 Global Tilt Couplers Sale Price by Type (2019-2024)
- 2.4 Tilt Couplers Segment by Application
 - 2.4.1 Loaders
 - 2.4.2 Excavators
- 2.5 Tilt Couplers Sales by Application
 - 2.5.1 Global Tilt Couplers Sale Market Share by Application (2019-2024)
 - 2.5.2 Global Tilt Couplers Revenue and Market Share by Application (2019-2024)
 - 2.5.3 Global Tilt Couplers Sale Price by Application (2019-2024)

3 GLOBAL TILT COUPLERS BY COMPANY

3.1 Global Tilt Couplers Breakdown Data by Company



- 3.1.1 Global Tilt Couplers Annual Sales by Company (2019-2024)
- 3.1.2 Global Tilt Couplers Sales Market Share by Company (2019-2024)
- 3.2 Global Tilt Couplers Annual Revenue by Company (2019-2024)
 - 3.2.1 Global Tilt Couplers Revenue by Company (2019-2024)
- 3.2.2 Global Tilt Couplers Revenue Market Share by Company (2019-2024)
- 3.3 Global Tilt Couplers Sale Price by Company
- 3.4 Key Manufacturers Tilt Couplers Producing Area Distribution, Sales Area, Product Type
 - 3.4.1 Key Manufacturers Tilt Couplers Product Location Distribution
 - 3.4.2 Players Tilt Couplers Products Offered
- 3.5 Market Concentration Rate Analysis
 - 3.5.1 Competition Landscape Analysis
 - 3.5.2 Concentration Ratio (CR3, CR5 and CR10) & (2019-2024)
- 3.6 New Products and Potential Entrants
- 3.7 Mergers & Acquisitions, Expansion

4 WORLD HISTORIC REVIEW FOR TILT COUPLERS BY GEOGRAPHIC REGION

- 4.1 World Historic Tilt Couplers Market Size by Geographic Region (2019-2024)
- 4.1.1 Global Tilt Couplers Annual Sales by Geographic Region (2019-2024)
- 4.1.2 Global Tilt Couplers Annual Revenue by Geographic Region (2019-2024)
- 4.2 World Historic Tilt Couplers Market Size by Country/Region (2019-2024)
 - 4.2.1 Global Tilt Couplers Annual Sales by Country/Region (2019-2024)
- 4.2.2 Global Tilt Couplers Annual Revenue by Country/Region (2019-2024)
- 4.3 Americas Tilt Couplers Sales Growth
- 4.4 APAC Tilt Couplers Sales Growth
- 4.5 Europe Tilt Couplers Sales Growth
- 4.6 Middle East & Africa Tilt Couplers Sales Growth

5 AMERICAS

- 5.1 Americas Tilt Couplers Sales by Country
 - 5.1.1 Americas Tilt Couplers Sales by Country (2019-2024)
 - 5.1.2 Americas Tilt Couplers Revenue by Country (2019-2024)
- 5.2 Americas Tilt Couplers Sales by Type
- 5.3 Americas Tilt Couplers Sales by Application
- 5.4 United States
- 5.5 Canada
- 5.6 Mexico



5.7 Brazil

6 APAC

- 6.1 APAC Tilt Couplers Sales by Region
 - 6.1.1 APAC Tilt Couplers Sales by Region (2019-2024)
 - 6.1.2 APAC Tilt Couplers Revenue by Region (2019-2024)
- 6.2 APAC Tilt Couplers Sales by Type
- 6.3 APAC Tilt Couplers Sales by Application
- 6.4 China
- 6.5 Japan
- 6.6 South Korea
- 6.7 Southeast Asia
- 6.8 India
- 6.9 Australia
- 6.10 China Taiwan

7 EUROPE

- 7.1 Europe Tilt Couplers by Country
 - 7.1.1 Europe Tilt Couplers Sales by Country (2019-2024)
 - 7.1.2 Europe Tilt Couplers Revenue by Country (2019-2024)
- 7.2 Europe Tilt Couplers Sales by Type
- 7.3 Europe Tilt Couplers Sales by Application
- 7.4 Germany
- 7.5 France
- 7.6 UK
- 7.7 Italy
- 7.8 Russia

8 MIDDLE EAST & AFRICA

- 8.1 Middle East & Africa Tilt Couplers by Country
 - 8.1.1 Middle East & Africa Tilt Couplers Sales by Country (2019-2024)
 - 8.1.2 Middle East & Africa Tilt Couplers Revenue by Country (2019-2024)
- 8.2 Middle East & Africa Tilt Couplers Sales by Type
- 8.3 Middle East & Africa Tilt Couplers Sales by Application
- 8.4 Egypt
- 8.5 South Africa



- 8.6 Israel
- 8.7 Turkey
- 8.8 GCC Countries

9 MARKET DRIVERS, CHALLENGES AND TRENDS

- 9.1 Market Drivers & Growth Opportunities
- 9.2 Market Challenges & Risks
- 9.3 Industry Trends

10 MANUFACTURING COST STRUCTURE ANALYSIS

- 10.1 Raw Material and Suppliers
- 10.2 Manufacturing Cost Structure Analysis of Tilt Couplers
- 10.3 Manufacturing Process Analysis of Tilt Couplers
- 10.4 Industry Chain Structure of Tilt Couplers

11 MARKETING, DISTRIBUTORS AND CUSTOMER

- 11.1 Sales Channel
 - 11.1.1 Direct Channels
 - 11.1.2 Indirect Channels
- 11.2 Tilt Couplers Distributors
- 11.3 Tilt Couplers Customer

12 WORLD FORECAST REVIEW FOR TILT COUPLERS BY GEOGRAPHIC REGION

- 12.1 Global Tilt Couplers Market Size Forecast by Region
 - 12.1.1 Global Tilt Couplers Forecast by Region (2025-2030)
 - 12.1.2 Global Tilt Couplers Annual Revenue Forecast by Region (2025-2030)
- 12.2 Americas Forecast by Country
- 12.3 APAC Forecast by Region
- 12.4 Europe Forecast by Country
- 12.5 Middle East & Africa Forecast by Country
- 12.6 Global Tilt Couplers Forecast by Type
- 12.7 Global Tilt Couplers Forecast by Application

13 KEY PLAYERS ANALYSIS



13.1 ROBUR

- 13.1.1 ROBUR Company Information
- 13.1.2 ROBUR Tilt Couplers Product Portfolios and Specifications
- 13.1.3 ROBUR Tilt Couplers Sales, Revenue, Price and Gross Margin (2019-2024)
- 13.1.4 ROBUR Main Business Overview
- 13.1.5 ROBUR Latest Developments
- 13.2 Steelwrist
 - 13.2.1 Steelwrist Company Information
 - 13.2.2 Steelwrist Tilt Couplers Product Portfolios and Specifications
 - 13.2.3 Steelwrist Tilt Couplers Sales, Revenue, Price and Gross Margin (2019-2024)
 - 13.2.4 Steelwrist Main Business Overview
 - 13.2.5 Steelwrist Latest Developments
- 13.3 Wedgelock Equipment
 - 13.3.1 Wedgelock Equipment Company Information
 - 13.3.2 Wedgelock Equipment Tilt Couplers Product Portfolios and Specifications
- 13.3.3 Wedgelock Equipment Tilt Couplers Sales, Revenue, Price and Gross Margin (2019-2024)
 - 13.3.4 Wedgelock Equipment Main Business Overview
 - 13.3.5 Wedgelock Equipment Latest Developments
- 13.4 Miller International
 - 13.4.1 Miller International Company Information
 - 13.4.2 Miller International Tilt Couplers Product Portfolios and Specifications
- 13.4.3 Miller International Tilt Couplers Sales, Revenue, Price and Gross Margin (2019-2024)
 - 13.4.4 Miller International Main Business Overview
 - 13.4.5 Miller International Latest Developments
- 13.5 Werk-Brau
 - 13.5.1 Werk-Brau Company Information
 - 13.5.2 Werk-Brau Tilt Couplers Product Portfolios and Specifications
 - 13.5.3 Werk-Brau Tilt Couplers Sales, Revenue, Price and Gross Margin (2019-2024)
 - 13.5.4 Werk-Brau Main Business Overview
 - 13.5.5 Werk-Brau Latest Developments
- 13.6 Caterpillar
 - 13.6.1 Caterpillar Company Information
 - 13.6.2 Caterpillar Tilt Couplers Product Portfolios and Specifications
 - 13.6.3 Caterpillar Tilt Couplers Sales, Revenue, Price and Gross Margin (2019-2024)
 - 13.6.4 Caterpillar Main Business Overview
 - 13.6.5 Caterpillar Latest Developments
- 13.7 AMI Attachments



- 13.7.1 AMI Attachments Company Information
- 13.7.2 AMI Attachments Tilt Couplers Product Portfolios and Specifications
- 13.7.3 AMI Attachments Tilt Couplers Sales, Revenue, Price and Gross Margin (2019-2024)
 - 13.7.4 AMI Attachments Main Business Overview
- 13.7.5 AMI Attachments Latest Developments
- 13.8 Kerfab
 - 13.8.1 Kerfab Company Information
 - 13.8.2 Kerfab Tilt Couplers Product Portfolios and Specifications
 - 13.8.3 Kerfab Tilt Couplers Sales, Revenue, Price and Gross Margin (2019-2024)
 - 13.8.4 Kerfab Main Business Overview
 - 13.8.5 Kerfab Latest Developments
- 13.9 Doherty Couplers & Attachments (Kinshofer)
- 13.9.1 Doherty Couplers & Attachments (Kinshofer) Company Information
- 13.9.2 Doherty Couplers & Attachments (Kinshofer) Tilt Couplers Product Portfolios and Specifications
- 13.9.3 Doherty Couplers & Attachments (Kinshofer) Tilt Couplers Sales, Revenue, Price and Gross Margin (2019-2024)
 - 13.9.4 Doherty Couplers & Attachments (Kinshofer) Main Business Overview
 - 13.9.5 Doherty Couplers & Attachments (Kinshofer) Latest Developments
- 13.10 ACB+
 - 13.10.1 ACB+ Company Information
 - 13.10.2 ACB+ Tilt Couplers Product Portfolios and Specifications
 - 13.10.3 ACB+ Tilt Couplers Sales, Revenue, Price and Gross Margin (2019-2024)
 - 13.10.4 ACB+ Main Business Overview
 - 13.10.5 ACB+ Latest Developments
- 13.11 Rockland
 - 13.11.1 Rockland Company Information
 - 13.11.2 Rockland Tilt Couplers Product Portfolios and Specifications
- 13.11.3 Rockland Tilt Couplers Sales, Revenue, Price and Gross Margin (2019-2024)
- 13.11.4 Rockland Main Business Overview
- 13.11.5 Rockland Latest Developments
- 13.12 Bobcat
- 13.12.1 Bobcat Company Information
- 13.12.2 Bobcat Tilt Couplers Product Portfolios and Specifications
- 13.12.3 Bobcat Tilt Couplers Sales, Revenue, Price and Gross Margin (2019-2024)
- 13.12.4 Bobcat Main Business Overview
- 13.12.5 Bobcat Latest Developments
- **13.13 YANMAR**



- 13.13.1 YANMAR Company Information
- 13.13.2 YANMAR Tilt Couplers Product Portfolios and Specifications
- 13.13.3 YANMAR Tilt Couplers Sales, Revenue, Price and Gross Margin (2019-2024)
- 13.13.4 YANMAR Main Business Overview
- 13.13.5 YANMAR Latest Developments
- 13.14 Craig Manufacturing
 - 13.14.1 Craig Manufacturing Company Information
 - 13.14.2 Craig Manufacturing Tilt Couplers Product Portfolios and Specifications
- 13.14.3 Craig Manufacturing Tilt Couplers Sales, Revenue, Price and Gross Margin (2019-2024)
 - 13.14.4 Craig Manufacturing Main Business Overview
 - 13.14.5 Craig Manufacturing Latest Developments
- 13.15 Hill Engineering
 - 13.15.1 Hill Engineering Company Information
 - 13.15.2 Hill Engineering Tilt Couplers Product Portfolios and Specifications
- 13.15.3 Hill Engineering Tilt Couplers Sales, Revenue, Price and Gross Margin (2019-2024)
 - 13.15.4 Hill Engineering Main Business Overview
 - 13.15.5 Hill Engineering Latest Developments
- 13.16 R?dlinger Maschinen- und Stahlbau GmbH
 - 13.16.1 R?dlinger Maschinen- und Stahlbau GmbH Company Information
- 13.16.2 R?dlinger Maschinen- und Stahlbau GmbH Tilt Couplers Product Portfolios and Specifications
- 13.16.3 R?dlinger Maschinen- und Stahlbau GmbH Tilt Couplers Sales, Revenue, Price and Gross Margin (2019-2024)
 - 13.16.4 R?dlinger Maschinen- und Stahlbau GmbH Main Business Overview
 - 13.16.5 R?dlinger Maschinen- und Stahlbau GmbH Latest Developments
- 13.17 GRYB
 - 13.17.1 GRYB Company Information
 - 13.17.2 GRYB Tilt Couplers Product Portfolios and Specifications
 - 13.17.3 GRYB Tilt Couplers Sales, Revenue, Price and Gross Margin (2019-2024)
 - 13.17.4 GRYB Main Business Overview
 - 13.17.5 GRYB Latest Developments
- 13.18 Rottilt
 - 13.18.1 Rottilt Company Information
 - 13.18.2 Rottilt Tilt Couplers Product Portfolios and Specifications
 - 13.18.3 Rottilt Tilt Couplers Sales, Revenue, Price and Gross Margin (2019-2024)
 - 13.18.4 Rottilt Main Business Overview
 - 13.18.5 Rottilt Latest Developments



13.19 OilQuick

- 13.19.1 OilQuick Company Information
- 13.19.2 OilQuick Tilt Couplers Product Portfolios and Specifications
- 13.19.3 OilQuick Tilt Couplers Sales, Revenue, Price and Gross Margin (2019-2024)
- 13.19.4 OilQuick Main Business Overview
- 13.19.5 OilQuick Latest Developments

14 RESEARCH FINDINGS AND CONCLUSION



List Of Tables

LIST OF TABLES

- Table 1. Tilt Couplers Annual Sales CAGR by Geographic Region (2019, 2023 & 2030) & (\$ millions)
- Table 2. Tilt Couplers Annual Sales CAGR by Country/Region (2019, 2023 & 2030) & (\$ millions)
- Table 3. Major Players of Single-Ram
- Table 4. Major Players of Twin-Ram
- Table 5. Global Tilt Couplers Sales by Type (2019-2024) & (K Units)
- Table 6. Global Tilt Couplers Sales Market Share by Type (2019-2024)
- Table 7. Global Tilt Couplers Revenue by Type (2019-2024) & (\$ million)
- Table 8. Global Tilt Couplers Revenue Market Share by Type (2019-2024)
- Table 9. Global Tilt Couplers Sale Price by Type (2019-2024) & (US\$/Unit)
- Table 10. Global Tilt Couplers Sales by Application (2019-2024) & (K Units)
- Table 11. Global Tilt Couplers Sales Market Share by Application (2019-2024)
- Table 12. Global Tilt Couplers Revenue by Application (2019-2024)
- Table 13. Global Tilt Couplers Revenue Market Share by Application (2019-2024)
- Table 14. Global Tilt Couplers Sale Price by Application (2019-2024) & (US\$/Unit)
- Table 15. Global Tilt Couplers Sales by Company (2019-2024) & (K Units)
- Table 16. Global Tilt Couplers Sales Market Share by Company (2019-2024)
- Table 17. Global Tilt Couplers Revenue by Company (2019-2024) (\$ Millions)
- Table 18. Global Tilt Couplers Revenue Market Share by Company (2019-2024)
- Table 19. Global Tilt Couplers Sale Price by Company (2019-2024) & (US\$/Unit)
- Table 20. Key Manufacturers Tilt Couplers Producing Area Distribution and Sales Area
- Table 21. Players Tilt Couplers Products Offered
- Table 22. Tilt Couplers Concentration Ratio (CR3, CR5 and CR10) & (2019-2024)
- Table 23. New Products and Potential Entrants
- Table 24. Mergers & Acquisitions, Expansion
- Table 25. Global Tilt Couplers Sales by Geographic Region (2019-2024) & (K Units)
- Table 26. Global Tilt Couplers Sales Market Share Geographic Region (2019-2024)
- Table 27. Global Tilt Couplers Revenue by Geographic Region (2019-2024) & (\$ millions)
- Table 28. Global Tilt Couplers Revenue Market Share by Geographic Region (2019-2024)
- Table 29. Global Tilt Couplers Sales by Country/Region (2019-2024) & (K Units)
- Table 30. Global Tilt Couplers Sales Market Share by Country/Region (2019-2024)
- Table 31. Global Tilt Couplers Revenue by Country/Region (2019-2024) & (\$ millions)



- Table 32. Global Tilt Couplers Revenue Market Share by Country/Region (2019-2024)
- Table 33. Americas Tilt Couplers Sales by Country (2019-2024) & (K Units)
- Table 34. Americas Tilt Couplers Sales Market Share by Country (2019-2024)
- Table 35. Americas Tilt Couplers Revenue by Country (2019-2024) & (\$ Millions)
- Table 36. Americas Tilt Couplers Revenue Market Share by Country (2019-2024)
- Table 37. Americas Tilt Couplers Sales by Type (2019-2024) & (K Units)
- Table 38. Americas Tilt Couplers Sales by Application (2019-2024) & (K Units)
- Table 39. APAC Tilt Couplers Sales by Region (2019-2024) & (K Units)
- Table 40. APAC Tilt Couplers Sales Market Share by Region (2019-2024)
- Table 41. APAC Tilt Couplers Revenue by Region (2019-2024) & (\$ Millions)
- Table 42. APAC Tilt Couplers Revenue Market Share by Region (2019-2024)
- Table 43. APAC Tilt Couplers Sales by Type (2019-2024) & (K Units)
- Table 44. APAC Tilt Couplers Sales by Application (2019-2024) & (K Units)
- Table 45. Europe Tilt Couplers Sales by Country (2019-2024) & (K Units)
- Table 46. Europe Tilt Couplers Sales Market Share by Country (2019-2024)
- Table 47. Europe Tilt Couplers Revenue by Country (2019-2024) & (\$ Millions)
- Table 48. Europe Tilt Couplers Revenue Market Share by Country (2019-2024)
- Table 49. Europe Tilt Couplers Sales by Type (2019-2024) & (K Units)
- Table 50. Europe Tilt Couplers Sales by Application (2019-2024) & (K Units)
- Table 51. Middle East & Africa Tilt Couplers Sales by Country (2019-2024) & (K Units)
- Table 52. Middle East & Africa Tilt Couplers Sales Market Share by Country (2019-2024)
- Table 53. Middle East & Africa Tilt Couplers Revenue by Country (2019-2024) & (\$ Millions)
- Table 54. Middle East & Africa Tilt Couplers Revenue Market Share by Country (2019-2024)
- Table 55. Middle East & Africa Tilt Couplers Sales by Type (2019-2024) & (K Units)
- Table 56. Middle East & Africa Tilt Couplers Sales by Application (2019-2024) & (K Units)
- Table 57. Key Market Drivers & Growth Opportunities of Tilt Couplers
- Table 58. Key Market Challenges & Risks of Tilt Couplers
- Table 59. Key Industry Trends of Tilt Couplers
- Table 60. Tilt Couplers Raw Material
- Table 61. Key Suppliers of Raw Materials
- Table 62. Tilt Couplers Distributors List
- Table 63. Tilt Couplers Customer List
- Table 64. Global Tilt Couplers Sales Forecast by Region (2025-2030) & (K Units)
- Table 65. Global Tilt Couplers Revenue Forecast by Region (2025-2030) & (\$ millions)
- Table 66. Americas Tilt Couplers Sales Forecast by Country (2025-2030) & (K Units)



- Table 67. Americas Tilt Couplers Revenue Forecast by Country (2025-2030) & (\$ millions)
- Table 68. APAC Tilt Couplers Sales Forecast by Region (2025-2030) & (K Units)
- Table 69. APAC Tilt Couplers Revenue Forecast by Region (2025-2030) & (\$ millions)
- Table 70. Europe Tilt Couplers Sales Forecast by Country (2025-2030) & (K Units)
- Table 71. Europe Tilt Couplers Revenue Forecast by Country (2025-2030) & (\$ millions)
- Table 72. Middle East & Africa Tilt Couplers Sales Forecast by Country (2025-2030) & (K Units)
- Table 73. Middle East & Africa Tilt Couplers Revenue Forecast by Country (2025-2030) & (\$ millions)
- Table 74. Global Tilt Couplers Sales Forecast by Type (2025-2030) & (K Units)
- Table 75. Global Tilt Couplers Revenue Forecast by Type (2025-2030) & (\$ Millions)
- Table 76. Global Tilt Couplers Sales Forecast by Application (2025-2030) & (K Units)
- Table 77. Global Tilt Couplers Revenue Forecast by Application (2025-2030) & (\$ Millions)
- Table 78. ROBUR Basic Information, Tilt Couplers Manufacturing Base, Sales Area and Its Competitors
- Table 79. ROBUR Tilt Couplers Product Portfolios and Specifications
- Table 80. ROBUR Tilt Couplers Sales (K Units), Revenue (\$ Million), Price (US\$/Unit) and Gross Margin (2019-2024)
- Table 81. ROBUR Main Business
- Table 82. ROBUR Latest Developments
- Table 83. Steelwrist Basic Information, Tilt Couplers Manufacturing Base, Sales Area and Its Competitors
- Table 84. Steelwrist Tilt Couplers Product Portfolios and Specifications
- Table 85. Steelwrist Tilt Couplers Sales (K Units), Revenue (\$ Million), Price (US\$/Unit) and Gross Margin (2019-2024)
- Table 86. Steelwrist Main Business
- Table 87. Steelwrist Latest Developments
- Table 88. Wedgelock Equipment Basic Information, Tilt Couplers Manufacturing Base, Sales Area and Its Competitors
- Table 89. Wedgelock Equipment Tilt Couplers Product Portfolios and Specifications
- Table 90. Wedgelock Equipment Tilt Couplers Sales (K Units), Revenue (\$ Million),
- Price (US\$/Unit) and Gross Margin (2019-2024)
- Table 91. Wedgelock Equipment Main Business
- Table 92. Wedgelock Equipment Latest Developments
- Table 93. Miller International Basic Information, Tilt Couplers Manufacturing Base,
- Sales Area and Its Competitors
- Table 94. Miller International Tilt Couplers Product Portfolios and Specifications



Table 95. Miller International Tilt Couplers Sales (K Units), Revenue (\$ Million), Price (US\$/Unit) and Gross Margin (2019-2024)

Table 96. Miller International Main Business

Table 97. Miller International Latest Developments

Table 98. Werk-Brau Basic Information, Tilt Couplers Manufacturing Base, Sales Area and Its Competitors

Table 99. Werk-Brau Tilt Couplers Product Portfolios and Specifications

Table 100. Werk-Brau Tilt Couplers Sales (K Units), Revenue (\$ Million), Price

(US\$/Unit) and Gross Margin (2019-2024)

Table 101. Werk-Brau Main Business

Table 102. Werk-Brau Latest Developments

Table 103. Caterpillar Basic Information, Tilt Couplers Manufacturing Base, Sales Area and Its Competitors

Table 104. Caterpillar Tilt Couplers Product Portfolios and Specifications

Table 105. Caterpillar Tilt Couplers Sales (K Units), Revenue (\$ Million), Price

(US\$/Unit) and Gross Margin (2019-2024)

Table 106. Caterpillar Main Business

Table 107. Caterpillar Latest Developments

Table 108. AMI Attachments Basic Information, Tilt Couplers Manufacturing Base,

Sales Area and Its Competitors

Table 109. AMI Attachments Tilt Couplers Product Portfolios and Specifications

Table 110. AMI Attachments Tilt Couplers Sales (K Units), Revenue (\$ Million), Price

(US\$/Unit) and Gross Margin (2019-2024)

Table 111. AMI Attachments Main Business

Table 112. AMI Attachments Latest Developments

Table 113. Kerfab Basic Information, Tilt Couplers Manufacturing Base, Sales Area and Its Competitors

Table 114. Kerfab Tilt Couplers Product Portfolios and Specifications

Table 115. Kerfab Tilt Couplers Sales (K Units), Revenue (\$ Million), Price (US\$/Unit) and Gross Margin (2019-2024)

Table 116. Kerfab Main Business

Table 117. Kerfab Latest Developments

Table 118. Doherty Couplers & Attachments (Kinshofer) Basic Information, Tilt Couplers Manufacturing Base, Sales Area and Its Competitors

Table 119. Doherty Couplers & Attachments (Kinshofer) Tilt Couplers Product Portfolios and Specifications

Table 120. Doherty Couplers & Attachments (Kinshofer) Tilt Couplers Sales (K Units),

Revenue (\$ Million), Price (US\$/Unit) and Gross Margin (2019-2024)

Table 121. Doherty Couplers & Attachments (Kinshofer) Main Business



Table 122. Doherty Couplers & Attachments (Kinshofer) Latest Developments

Table 123. ACB+ Basic Information, Tilt Couplers Manufacturing Base, Sales Area and Its Competitors

Table 124. ACB+ Tilt Couplers Product Portfolios and Specifications

Table 125. ACB+ Tilt Couplers Sales (K Units), Revenue (\$ Million), Price (US\$/Unit) and Gross Margin (2019-2024)

Table 126. ACB+ Main Business

Table 127. ACB+ Latest Developments

Table 128. Rockland Basic Information, Tilt Couplers Manufacturing Base, Sales Area and Its Competitors

Table 129. Rockland Tilt Couplers Product Portfolios and Specifications

Table 130. Rockland Tilt Couplers Sales (K Units), Revenue (\$ Million), Price (US\$/Unit) and Gross Margin (2019-2024)

Table 131. Rockland Main Business

Table 132. Rockland Latest Developments

Table 133. Bobcat Basic Information, Tilt Couplers Manufacturing Base, Sales Area and Its Competitors

Table 134. Bobcat Tilt Couplers Product Portfolios and Specifications

Table 135. Bobcat Tilt Couplers Sales (K Units), Revenue (\$ Million), Price (US\$/Unit) and Gross Margin (2019-2024)

Table 136. Bobcat Main Business

Table 137. Bobcat Latest Developments

Table 138. YANMAR Basic Information, Tilt Couplers Manufacturing Base, Sales Area and Its Competitors

Table 139. YANMAR Tilt Couplers Product Portfolios and Specifications

Table 140. YANMAR Tilt Couplers Sales (K Units), Revenue (\$ Million), Price

(US\$/Unit) and Gross Margin (2019-2024)

Table 141. YANMAR Main Business

Table 142. YANMAR Latest Developments

Table 143. Craig Manufacturing Basic Information, Tilt Couplers Manufacturing Base,

Sales Area and Its Competitors

Table 144. Craig Manufacturing Tilt Couplers Product Portfolios and Specifications

Table 145. Craig Manufacturing Tilt Couplers Sales (K Units), Revenue (\$ Million), Price (US\$/Unit) and Gross Margin (2019-2024)

Table 146. Craig Manufacturing Main Business

Table 147. Craig Manufacturing Latest Developments

Table 148. Hill Engineering Basic Information, Tilt Couplers Manufacturing Base, Sales Area and Its Competitors

Table 149. Hill Engineering Tilt Couplers Product Portfolios and Specifications



Table 150. Hill Engineering Tilt Couplers Sales (K Units), Revenue (\$ Million), Price (US\$/Unit) and Gross Margin (2019-2024)

Table 151. Hill Engineering Main Business

Table 152. Hill Engineering Latest Developments

Table 153. R?dlinger Maschinen- und Stahlbau GmbH Basic Information, Tilt Couplers Manufacturing Base, Sales Area and Its Competitors

Table 154. R?dlinger Maschinen- und Stahlbau GmbH Tilt Couplers Product Portfolios and Specifications

Table 155. R?dlinger Maschinen- und Stahlbau GmbH Tilt Couplers Sales (K Units),

Revenue (\$ Million), Price (US\$/Unit) and Gross Margin (2019-2024)

Table 156. R?dlinger Maschinen- und Stahlbau GmbH Main Business

Table 157. R?dlinger Maschinen- und Stahlbau GmbH Latest Developments

Table 158. GRYB Basic Information, Tilt Couplers Manufacturing Base, Sales Area and Its Competitors

Table 159. GRYB Tilt Couplers Product Portfolios and Specifications

Table 160. GRYB Tilt Couplers Sales (K Units), Revenue (\$ Million), Price (US\$/Unit) and Gross Margin (2019-2024)

Table 161. GRYB Main Business

Table 162. GRYB Latest Developments

Table 163. Rottilt Basic Information, Tilt Couplers Manufacturing Base, Sales Area and Its Competitors

Table 164. Rottilt Tilt Couplers Product Portfolios and Specifications

Table 165. Rottilt Tilt Couplers Sales (K Units), Revenue (\$ Million), Price (US\$/Unit) and Gross Margin (2019-2024)

Table 166. Rottilt Main Business

Table 167. Rottilt Latest Developments

Table 168. OilQuick Basic Information, Tilt Couplers Manufacturing Base, Sales Area and Its Competitors

Table 169. OilQuick Tilt Couplers Product Portfolios and Specifications

Table 170. OilQuick Tilt Couplers Sales (K Units), Revenue (\$ Million), Price (US\$/Unit) and Gross Margin (2019-2024)

Table 171. OilQuick Main Business

Table 172. OilQuick Latest Developments



List Of Figures

LIST OF FIGURES

- Figure 1. Picture of Tilt Couplers
- Figure 2. Tilt Couplers Report Years Considered
- Figure 3. Research Objectives
- Figure 4. Research Methodology
- Figure 5. Research Process and Data Source
- Figure 6. Global Tilt Couplers Sales Growth Rate 2019-2030 (K Units)
- Figure 7. Global Tilt Couplers Revenue Growth Rate 2019-2030 (\$ Millions)
- Figure 8. Tilt Couplers Sales by Region (2019, 2023 & 2030) & (\$ Millions)
- Figure 9. Product Picture of Single-Ram
- Figure 10. Product Picture of Twin-Ram
- Figure 11. Global Tilt Couplers Sales Market Share by Type in 2023
- Figure 12. Global Tilt Couplers Revenue Market Share by Type (2019-2024)
- Figure 13. Tilt Couplers Consumed in Loaders
- Figure 14. Global Tilt Couplers Market: Loaders (2019-2024) & (K Units)
- Figure 15. Tilt Couplers Consumed in Excavators
- Figure 16. Global Tilt Couplers Market: Excavators (2019-2024) & (K Units)
- Figure 17. Global Tilt Couplers Sales Market Share by Application (2023)
- Figure 18. Global Tilt Couplers Revenue Market Share by Application in 2023
- Figure 19. Tilt Couplers Sales Market by Company in 2023 (K Units)
- Figure 20. Global Tilt Couplers Sales Market Share by Company in 2023
- Figure 21. Tilt Couplers Revenue Market by Company in 2023 (\$ Million)
- Figure 22. Global Tilt Couplers Revenue Market Share by Company in 2023
- Figure 23. Global Tilt Couplers Sales Market Share by Geographic Region (2019-2024)
- Figure 24. Global Tilt Couplers Revenue Market Share by Geographic Region in 2023
- Figure 25. Americas Tilt Couplers Sales 2019-2024 (K Units)
- Figure 26. Americas Tilt Couplers Revenue 2019-2024 (\$ Millions)
- Figure 27. APAC Tilt Couplers Sales 2019-2024 (K Units)
- Figure 28. APAC Tilt Couplers Revenue 2019-2024 (\$ Millions)
- Figure 29. Europe Tilt Couplers Sales 2019-2024 (K Units)
- Figure 30. Europe Tilt Couplers Revenue 2019-2024 (\$ Millions)
- Figure 31. Middle East & Africa Tilt Couplers Sales 2019-2024 (K Units)
- Figure 32. Middle East & Africa Tilt Couplers Revenue 2019-2024 (\$ Millions)
- Figure 33. Americas Tilt Couplers Sales Market Share by Country in 2023
- Figure 34. Americas Tilt Couplers Revenue Market Share by Country in 2023
- Figure 35. Americas Tilt Couplers Sales Market Share by Type (2019-2024)



- Figure 36. Americas Tilt Couplers Sales Market Share by Application (2019-2024)
- Figure 37. United States Tilt Couplers Revenue Growth 2019-2024 (\$ Millions)
- Figure 38. Canada Tilt Couplers Revenue Growth 2019-2024 (\$ Millions)
- Figure 39. Mexico Tilt Couplers Revenue Growth 2019-2024 (\$ Millions)
- Figure 40. Brazil Tilt Couplers Revenue Growth 2019-2024 (\$ Millions)
- Figure 41. APAC Tilt Couplers Sales Market Share by Region in 2023
- Figure 42. APAC Tilt Couplers Revenue Market Share by Regions in 2023
- Figure 43. APAC Tilt Couplers Sales Market Share by Type (2019-2024)
- Figure 44. APAC Tilt Couplers Sales Market Share by Application (2019-2024)
- Figure 45. China Tilt Couplers Revenue Growth 2019-2024 (\$ Millions)
- Figure 46. Japan Tilt Couplers Revenue Growth 2019-2024 (\$ Millions)
- Figure 47. South Korea Tilt Couplers Revenue Growth 2019-2024 (\$ Millions)
- Figure 48. Southeast Asia Tilt Couplers Revenue Growth 2019-2024 (\$ Millions)
- Figure 49. India Tilt Couplers Revenue Growth 2019-2024 (\$ Millions)
- Figure 50. Australia Tilt Couplers Revenue Growth 2019-2024 (\$ Millions)
- Figure 51. China Taiwan Tilt Couplers Revenue Growth 2019-2024 (\$ Millions)
- Figure 52. Europe Tilt Couplers Sales Market Share by Country in 2023
- Figure 53. Europe Tilt Couplers Revenue Market Share by Country in 2023
- Figure 54. Europe Tilt Couplers Sales Market Share by Type (2019-2024)
- Figure 55. Europe Tilt Couplers Sales Market Share by Application (2019-2024)
- Figure 56. Germany Tilt Couplers Revenue Growth 2019-2024 (\$ Millions)
- Figure 57. France Tilt Couplers Revenue Growth 2019-2024 (\$ Millions)
- Figure 58. UK Tilt Couplers Revenue Growth 2019-2024 (\$ Millions)
- Figure 59. Italy Tilt Couplers Revenue Growth 2019-2024 (\$ Millions)
- Figure 60. Russia Tilt Couplers Revenue Growth 2019-2024 (\$ Millions)
- Figure 61. Middle East & Africa Tilt Couplers Sales Market Share by Country in 2023
- Figure 62. Middle East & Africa Tilt Couplers Revenue Market Share by Country in 2023
- Figure 63. Middle East & Africa Tilt Couplers Sales Market Share by Type (2019-2024)
- Figure 64. Middle East & Africa Tilt Couplers Sales Market Share by Application (2019-2024)
- Figure 65. Egypt Tilt Couplers Revenue Growth 2019-2024 (\$ Millions)
- Figure 66. South Africa Tilt Couplers Revenue Growth 2019-2024 (\$ Millions)
- Figure 67. Israel Tilt Couplers Revenue Growth 2019-2024 (\$ Millions)
- Figure 68. Turkey Tilt Couplers Revenue Growth 2019-2024 (\$ Millions)
- Figure 69. GCC Country Tilt Couplers Revenue Growth 2019-2024 (\$ Millions)
- Figure 70. Manufacturing Cost Structure Analysis of Tilt Couplers in 2023
- Figure 71. Manufacturing Process Analysis of Tilt Couplers
- Figure 72. Industry Chain Structure of Tilt Couplers
- Figure 73. Channels of Distribution



Figure 74. Global Tilt Couplers Sales Market Forecast by Region (2025-2030)

Figure 75. Global Tilt Couplers Revenue Market Share Forecast by Region (2025-2030)

Figure 76. Global Tilt Couplers Sales Market Share Forecast by Type (2025-2030)

Figure 77. Global Tilt Couplers Revenue Market Share Forecast by Type (2025-2030)

Figure 78. Global Tilt Couplers Sales Market Share Forecast by Application (2025-2030)

Figure 79. Global Tilt Couplers Revenue Market Share Forecast by Application (2025-2030)



I would like to order

Product name: Global Tilt Couplers Market Growth 2024-2030

Product link: https://marketpublishers.com/r/GC7FC2BFBFE7EN.html

Price: US\$ 3,660.00 (Single User License / Electronic Delivery)

If you want to order Corporate License or Hard Copy, please, contact our Customer

Service:

info@marketpublishers.com

Payment

To pay by Credit Card (Visa, MasterCard, American Express, PayPal), please, click button on product page https://marketpublishers.com/r/GC7FC2BFBFE7EN.html

To pay by Wire Transfer, please, fill in your contact details in the form below:

First name:	
Last name:	
Email:	
Company:	
Address:	
City:	
Zip code:	
Country:	
Tel:	
Fax:	
Your message:	
	**All fields are required
	Custumer signature

Please, note that by ordering from marketpublishers.com you are agreeing to our Terms & Conditions at https://marketpublishers.com/docs/terms.html

To place an order via fax simply print this form, fill in the information below and fax the completed form to +44 20 7900 3970