

# Global Three Phase Recloser Market Growth 2024-2030

https://marketpublishers.com/r/G6F870D5E401EN.html

Date: February 2024

Pages: 136

Price: US\$ 3,660.00 (Single User License)

ID: G6F870D5E401EN

#### **Abstracts**

The report requires updating with new data and is sent in 48 hours after order is placed.

According to our LPI (LP Information) latest study, the global Three Phase Recloser market size was valued at US\$ million in 2023. With growing demand in downstream market, the Three Phase Recloser is forecast to a readjusted size of US\$ million by 2030 with a CAGR of % during review period.

The research report highlights the growth potential of the global Three Phase Recloser market. Three Phase Recloser are expected to show stable growth in the future market. However, product differentiation, reducing costs, and supply chain optimization remain crucial for the widespread adoption of Three Phase Recloser. Market players need to invest in research and development, forge strategic partnerships, and align their offerings with evolving consumer preferences to capitalize on the immense opportunities presented by the Three Phase Recloser market.

#### Key Features:

The report on Three Phase Recloser market reflects various aspects and provide valuable insights into the industry.

Market Size and Growth: The research report provide an overview of the current size and growth of the Three Phase Recloser market. It may include historical data, market segmentation by Type (e.g., Electric Recloser, Hydraulic Recloser), and regional breakdowns.

Market Drivers and Challenges: The report can identify and analyse the factors driving



the growth of the Three Phase Recloser market, such as government regulations, environmental concerns, technological advancements, and changing consumer preferences. It can also highlight the challenges faced by the industry, including infrastructure limitations, range anxiety, and high upfront costs.

Competitive Landscape: The research report provides analysis of the competitive landscape within the Three Phase Recloser market. It includes profiles of key players, their market share, strategies, and product offerings. The report can also highlight emerging players and their potential impact on the market.

Technological Developments: The research report can delve into the latest technological developments in the Three Phase Recloser industry. This include advancements in Three Phase Recloser technology, Three Phase Recloser new entrants, Three Phase Recloser new investment, and other innovations that are shaping the future of Three Phase Recloser.

Downstream Procumbent Preference: The report can shed light on customer procumbent behaviour and adoption trends in the Three Phase Recloser market. It includes factors influencing customer ' purchasing decisions, preferences for Three Phase Recloser product.

Government Policies and Incentives: The research report analyse the impact of government policies and incentives on the Three Phase Recloser market. This may include an assessment of regulatory frameworks, subsidies, tax incentives, and other measures aimed at promoting Three Phase Recloser market. The report also evaluates the effectiveness of these policies in driving market growth.

Environmental Impact and Sustainability: The research report assess the environmental impact and sustainability aspects of the Three Phase Recloser market.

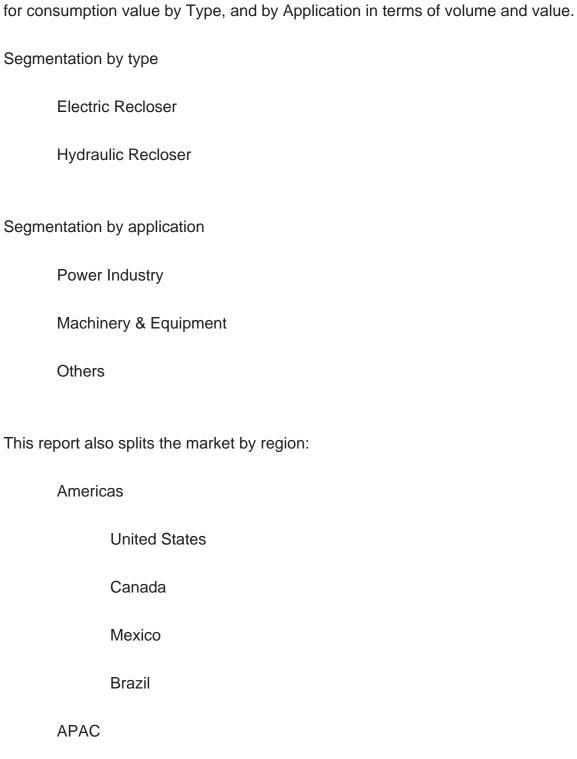
Market Forecasts and Future Outlook: Based on the analysis conducted, the research report provide market forecasts and outlook for the Three Phase Recloser industry. This includes projections of market size, growth rates, regional trends, and predictions on technological advancements and policy developments.

Recommendations and Opportunities: The report conclude with recommendations for industry stakeholders, policymakers, and investors. It highlights potential opportunities for market players to capitalize on emerging trends, overcome challenges, and contribute to the growth and development of the Three Phase Recloser market.



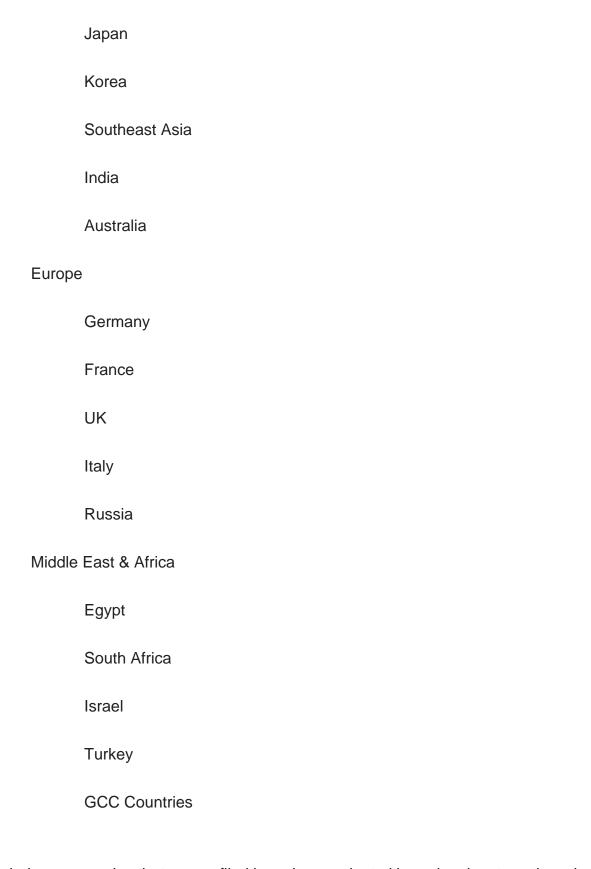
#### Market Segmentation:

Three Phase Recloser market is split by Type and by Application. For the period 2019-2030, the growth among segments provides accurate calculations and forecasts for consumption value by Type, and by Application in terms of volume and value.



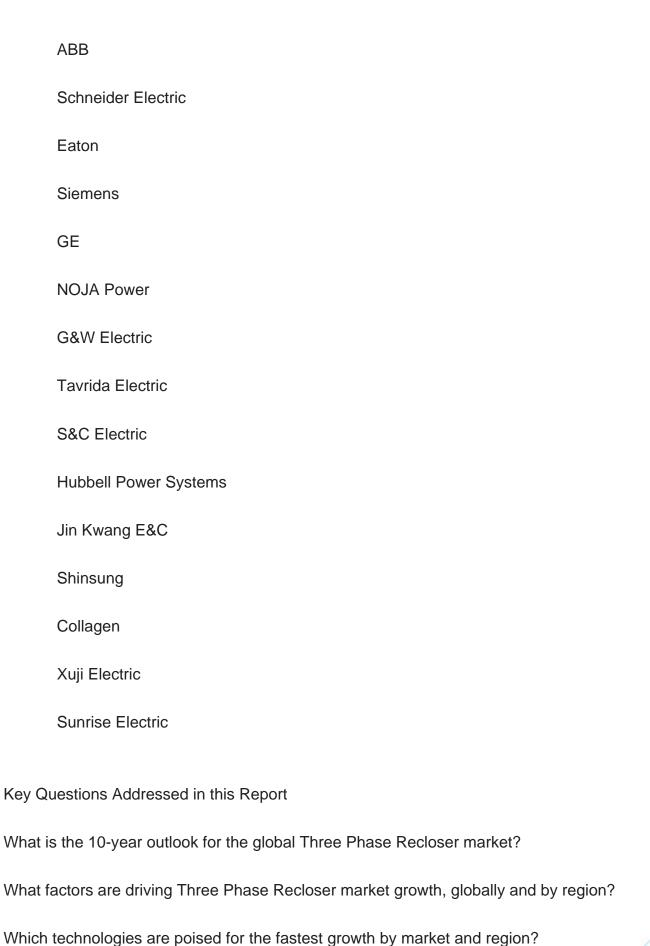
China





The below companies that are profiled have been selected based on inputs gathered from primary experts and analyzing the company's coverage, product portfolio, its market penetration.







How do Three Phase Recloser market opportunities vary by end market size?

How does Three Phase Recloser break out type, application?



#### **Contents**

#### 1 SCOPE OF THE REPORT

- 1.1 Market Introduction
- 1.2 Years Considered
- 1.3 Research Objectives
- 1.4 Market Research Methodology
- 1.5 Research Process and Data Source
- 1.6 Economic Indicators
- 1.7 Currency Considered
- 1.8 Market Estimation Caveats

#### **2 EXECUTIVE SUMMARY**

- 2.1 World Market Overview
  - 2.1.1 Global Three Phase Recloser Annual Sales 2019-2030
- 2.1.2 World Current & Future Analysis for Three Phase Recloser by Geographic Region, 2019, 2023 & 2030
- 2.1.3 World Current & Future Analysis for Three Phase Recloser by Country/Region, 2019, 2023 & 2030
- 2.2 Three Phase Recloser Segment by Type
  - 2.2.1 Electric Recloser
  - 2.2.2 Hydraulic Recloser
- 2.3 Three Phase Recloser Sales by Type
  - 2.3.1 Global Three Phase Recloser Sales Market Share by Type (2019-2024)
  - 2.3.2 Global Three Phase Recloser Revenue and Market Share by Type (2019-2024)
  - 2.3.3 Global Three Phase Recloser Sale Price by Type (2019-2024)
- 2.4 Three Phase Recloser Segment by Application
  - 2.4.1 Power Industry
  - 2.4.2 Machinery & Equipment
  - 2.4.3 Others
- 2.5 Three Phase Recloser Sales by Application
  - 2.5.1 Global Three Phase Recloser Sale Market Share by Application (2019-2024)
- 2.5.2 Global Three Phase Recloser Revenue and Market Share by Application (2019-2024)
  - 2.5.3 Global Three Phase Recloser Sale Price by Application (2019-2024)

#### **3 GLOBAL THREE PHASE RECLOSER BY COMPANY**



- 3.1 Global Three Phase Recloser Breakdown Data by Company
  - 3.1.1 Global Three Phase Recloser Annual Sales by Company (2019-2024)
  - 3.1.2 Global Three Phase Recloser Sales Market Share by Company (2019-2024)
- 3.2 Global Three Phase Recloser Annual Revenue by Company (2019-2024)
  - 3.2.1 Global Three Phase Recloser Revenue by Company (2019-2024)
- 3.2.2 Global Three Phase Recloser Revenue Market Share by Company (2019-2024)
- 3.3 Global Three Phase Recloser Sale Price by Company
- 3.4 Key Manufacturers Three Phase Recloser Producing Area Distribution, Sales Area, Product Type
  - 3.4.1 Key Manufacturers Three Phase Recloser Product Location Distribution
  - 3.4.2 Players Three Phase Recloser Products Offered
- 3.5 Market Concentration Rate Analysis
  - 3.5.1 Competition Landscape Analysis
  - 3.5.2 Concentration Ratio (CR3, CR5 and CR10) & (2019-2024)
- 3.6 New Products and Potential Entrants
- 3.7 Mergers & Acquisitions, Expansion

# 4 WORLD HISTORIC REVIEW FOR THREE PHASE RECLOSER BY GEOGRAPHIC REGION

- 4.1 World Historic Three Phase Recloser Market Size by Geographic Region (2019-2024)
  - 4.1.1 Global Three Phase Recloser Annual Sales by Geographic Region (2019-2024)
- 4.1.2 Global Three Phase Recloser Annual Revenue by Geographic Region (2019-2024)
- 4.2 World Historic Three Phase Recloser Market Size by Country/Region (2019-2024)
- 4.2.1 Global Three Phase Recloser Annual Sales by Country/Region (2019-2024)
- 4.2.2 Global Three Phase Recloser Annual Revenue by Country/Region (2019-2024)
- 4.3 Americas Three Phase Recloser Sales Growth
- 4.4 APAC Three Phase Recloser Sales Growth
- 4.5 Europe Three Phase Recloser Sales Growth
- 4.6 Middle East & Africa Three Phase Recloser Sales Growth

#### **5 AMERICAS**

- 5.1 Americas Three Phase Recloser Sales by Country
- 5.1.1 Americas Three Phase Recloser Sales by Country (2019-2024)
- 5.1.2 Americas Three Phase Recloser Revenue by Country (2019-2024)



- 5.2 Americas Three Phase Recloser Sales by Type
- 5.3 Americas Three Phase Recloser Sales by Application
- 5.4 United States
- 5.5 Canada
- 5.6 Mexico
- 5.7 Brazil

#### 6 APAC

- 6.1 APAC Three Phase Recloser Sales by Region
- 6.1.1 APAC Three Phase Recloser Sales by Region (2019-2024)
- 6.1.2 APAC Three Phase Recloser Revenue by Region (2019-2024)
- 6.2 APAC Three Phase Recloser Sales by Type
- 6.3 APAC Three Phase Recloser Sales by Application
- 6.4 China
- 6.5 Japan
- 6.6 South Korea
- 6.7 Southeast Asia
- 6.8 India
- 6.9 Australia
- 6.10 China Taiwan

#### **7 EUROPE**

- 7.1 Europe Three Phase Recloser by Country
  - 7.1.1 Europe Three Phase Recloser Sales by Country (2019-2024)
  - 7.1.2 Europe Three Phase Recloser Revenue by Country (2019-2024)
- 7.2 Europe Three Phase Recloser Sales by Type
- 7.3 Europe Three Phase Recloser Sales by Application
- 7.4 Germany
- 7.5 France
- 7.6 UK
- 7.7 Italy
- 7.8 Russia

#### **8 MIDDLE EAST & AFRICA**

- 8.1 Middle East & Africa Three Phase Recloser by Country
  - 8.1.1 Middle East & Africa Three Phase Recloser Sales by Country (2019-2024)



- 8.1.2 Middle East & Africa Three Phase Recloser Revenue by Country (2019-2024)
- 8.2 Middle East & Africa Three Phase Recloser Sales by Type
- 8.3 Middle East & Africa Three Phase Recloser Sales by Application
- 8.4 Egypt
- 8.5 South Africa
- 8.6 Israel
- 8.7 Turkey
- 8.8 GCC Countries

#### 9 MARKET DRIVERS, CHALLENGES AND TRENDS

- 9.1 Market Drivers & Growth Opportunities
- 9.2 Market Challenges & Risks
- 9.3 Industry Trends

#### 10 MANUFACTURING COST STRUCTURE ANALYSIS

- 10.1 Raw Material and Suppliers
- 10.2 Manufacturing Cost Structure Analysis of Three Phase Recloser
- 10.3 Manufacturing Process Analysis of Three Phase Recloser
- 10.4 Industry Chain Structure of Three Phase Recloser

### 11 MARKETING, DISTRIBUTORS AND CUSTOMER

- 11.1 Sales Channel
  - 11.1.1 Direct Channels
  - 11.1.2 Indirect Channels
- 11.2 Three Phase Recloser Distributors
- 11.3 Three Phase Recloser Customer

# 12 WORLD FORECAST REVIEW FOR THREE PHASE RECLOSER BY GEOGRAPHIC REGION

- 12.1 Global Three Phase Recloser Market Size Forecast by Region
  - 12.1.1 Global Three Phase Recloser Forecast by Region (2025-2030)
- 12.1.2 Global Three Phase Recloser Annual Revenue Forecast by Region (2025-2030)
- 12.2 Americas Forecast by Country
- 12.3 APAC Forecast by Region



- 12.4 Europe Forecast by Country
- 12.5 Middle East & Africa Forecast by Country
- 12.6 Global Three Phase Recloser Forecast by Type
- 12.7 Global Three Phase Recloser Forecast by Application

#### 13 KEY PLAYERS ANALYSIS

- 13.1 ABB
  - 13.1.1 ABB Company Information
  - 13.1.2 ABB Three Phase Recloser Product Portfolios and Specifications
- 13.1.3 ABB Three Phase Recloser Sales, Revenue, Price and Gross Margin (2019-2024)
  - 13.1.4 ABB Main Business Overview
  - 13.1.5 ABB Latest Developments
- 13.2 Schneider Electric
  - 13.2.1 Schneider Electric Company Information
  - 13.2.2 Schneider Electric Three Phase Recloser Product Portfolios and Specifications
- 13.2.3 Schneider Electric Three Phase Recloser Sales, Revenue, Price and Gross
- Margin (2019-2024)
  - 13.2.4 Schneider Electric Main Business Overview
  - 13.2.5 Schneider Electric Latest Developments
- 13.3 Eaton
  - 13.3.1 Eaton Company Information
  - 13.3.2 Eaton Three Phase Recloser Product Portfolios and Specifications
- 13.3.3 Eaton Three Phase Recloser Sales, Revenue, Price and Gross Margin (2019-2024)
  - 13.3.4 Eaton Main Business Overview
  - 13.3.5 Eaton Latest Developments
- 13.4 Siemens
- 13.4.1 Siemens Company Information
- 13.4.2 Siemens Three Phase Recloser Product Portfolios and Specifications
- 13.4.3 Siemens Three Phase Recloser Sales, Revenue, Price and Gross Margin (2019-2024)
  - 13.4.4 Siemens Main Business Overview
  - 13.4.5 Siemens Latest Developments
- 13.5 GE
- 13.5.1 GE Company Information
- 13.5.2 GE Three Phase Recloser Product Portfolios and Specifications
- 13.5.3 GE Three Phase Recloser Sales, Revenue, Price and Gross Margin



#### (2019-2024)

- 13.5.4 GE Main Business Overview
- 13.5.5 GE Latest Developments
- 13.6 NOJA Power
- 13.6.1 NOJA Power Company Information
- 13.6.2 NOJA Power Three Phase Recloser Product Portfolios and Specifications
- 13.6.3 NOJA Power Three Phase Recloser Sales, Revenue, Price and Gross Margin (2019-2024)
  - 13.6.4 NOJA Power Main Business Overview
  - 13.6.5 NOJA Power Latest Developments
- 13.7 G&W Electric
  - 13.7.1 G&W Electric Company Information
  - 13.7.2 G&W Electric Three Phase Recloser Product Portfolios and Specifications
- 13.7.3 G&W Electric Three Phase Recloser Sales, Revenue, Price and Gross Margin (2019-2024)
- 13.7.4 G&W Electric Main Business Overview
- 13.7.5 G&W Electric Latest Developments
- 13.8 Tavrida Electric
  - 13.8.1 Tavrida Electric Company Information
  - 13.8.2 Tavrida Electric Three Phase Recloser Product Portfolios and Specifications
- 13.8.3 Tavrida Electric Three Phase Recloser Sales, Revenue, Price and Gross Margin (2019-2024)
  - 13.8.4 Tavrida Electric Main Business Overview
  - 13.8.5 Tavrida Electric Latest Developments
- 13.9 S&C Electric
  - 13.9.1 S&C Electric Company Information
  - 13.9.2 S&C Electric Three Phase Recloser Product Portfolios and Specifications
- 13.9.3 S&C Electric Three Phase Recloser Sales, Revenue, Price and Gross Margin (2019-2024)
  - 13.9.4 S&C Electric Main Business Overview
  - 13.9.5 S&C Electric Latest Developments
- 13.10 Hubbell Power Systems
  - 13.10.1 Hubbell Power Systems Company Information
- 13.10.2 Hubbell Power Systems Three Phase Recloser Product Portfolios and Specifications
- 13.10.3 Hubbell Power Systems Three Phase Recloser Sales, Revenue, Price and Gross Margin (2019-2024)
  - 13.10.4 Hubbell Power Systems Main Business Overview
  - 13.10.5 Hubbell Power Systems Latest Developments



- 13.11 Jin Kwang E&C
  - 13.11.1 Jin Kwang E&C Company Information
  - 13.11.2 Jin Kwang E&C Three Phase Recloser Product Portfolios and Specifications
- 13.11.3 Jin Kwang E&C Three Phase Recloser Sales, Revenue, Price and Gross Margin (2019-2024)
  - 13.11.4 Jin Kwang E&C Main Business Overview
- 13.11.5 Jin Kwang E&C Latest Developments
- 13.12 Shinsung
  - 13.12.1 Shinsung Company Information
  - 13.12.2 Shinsung Three Phase Recloser Product Portfolios and Specifications
- 13.12.3 Shinsung Three Phase Recloser Sales, Revenue, Price and Gross Margin (2019-2024)
  - 13.12.4 Shinsung Main Business Overview
  - 13.12.5 Shinsung Latest Developments
- 13.13 Collagen
  - 13.13.1 Collagen Company Information
  - 13.13.2 Collagen Three Phase Recloser Product Portfolios and Specifications
- 13.13.3 Collagen Three Phase Recloser Sales, Revenue, Price and Gross Margin (2019-2024)
  - 13.13.4 Collagen Main Business Overview
  - 13.13.5 Collagen Latest Developments
- 13.14 Xuji Electric
  - 13.14.1 Xuji Electric Company Information
  - 13.14.2 Xuji Electric Three Phase Recloser Product Portfolios and Specifications
- 13.14.3 Xuji Electric Three Phase Recloser Sales, Revenue, Price and Gross Margin (2019-2024)
  - 13.14.4 Xuji Electric Main Business Overview
  - 13.14.5 Xuji Electric Latest Developments
- 13.15 Sunrise Electric
  - 13.15.1 Sunrise Electric Company Information
- 13.15.2 Sunrise Electric Three Phase Recloser Product Portfolios and Specifications
- 13.15.3 Sunrise Electric Three Phase Recloser Sales, Revenue, Price and Gross Margin (2019-2024)
  - 13.15.4 Sunrise Electric Main Business Overview
  - 13.15.5 Sunrise Electric Latest Developments

#### 14 RESEARCH FINDINGS AND CONCLUSION



#### **List Of Tables**

#### LIST OF TABLES

- Table 1. Three Phase Recloser Annual Sales CAGR by Geographic Region (2019,
- 2023 & 2030) & (\$ millions)
- Table 2. Three Phase Recloser Annual Sales CAGR by Country/Region (2019, 2023 &
- 2030) & (\$ millions)
- Table 3. Major Players of Electric Recloser
- Table 4. Major Players of Hydraulic Recloser
- Table 5. Global Three Phase Recloser Sales by Type (2019-2024) & (K Units)
- Table 6. Global Three Phase Recloser Sales Market Share by Type (2019-2024)
- Table 7. Global Three Phase Recloser Revenue by Type (2019-2024) & (\$ million)
- Table 8. Global Three Phase Recloser Revenue Market Share by Type (2019-2024)
- Table 9. Global Three Phase Recloser Sale Price by Type (2019-2024) & (USD/Unit)
- Table 10. Global Three Phase Recloser Sales by Application (2019-2024) & (K Units)
- Table 11. Global Three Phase Recloser Sales Market Share by Application (2019-2024)
- Table 12. Global Three Phase Recloser Revenue by Application (2019-2024)
- Table 13. Global Three Phase Recloser Revenue Market Share by Application (2019-2024)
- Table 14. Global Three Phase Recloser Sale Price by Application (2019-2024) & (USD/Unit)
- Table 15. Global Three Phase Recloser Sales by Company (2019-2024) & (K Units)
- Table 16. Global Three Phase Recloser Sales Market Share by Company (2019-2024)
- Table 17. Global Three Phase Recloser Revenue by Company (2019-2024) (\$ Millions)
- Table 18. Global Three Phase Recloser Revenue Market Share by Company (2019-2024)
- Table 19. Global Three Phase Recloser Sale Price by Company (2019-2024) & (USD/Unit)
- Table 20. Key Manufacturers Three Phase Recloser Producing Area Distribution and Sales Area
- Table 21. Players Three Phase Recloser Products Offered
- Table 22. Three Phase Recloser Concentration Ratio (CR3, CR5 and CR10) & (2019-2024)
- Table 23. New Products and Potential Entrants
- Table 24. Mergers & Acquisitions, Expansion
- Table 25. Global Three Phase Recloser Sales by Geographic Region (2019-2024) & (K Units)
- Table 26. Global Three Phase Recloser Sales Market Share Geographic Region



(2019-2024)

- Table 27. Global Three Phase Recloser Revenue by Geographic Region (2019-2024) & (\$ millions)
- Table 28. Global Three Phase Recloser Revenue Market Share by Geographic Region (2019-2024)
- Table 29. Global Three Phase Recloser Sales by Country/Region (2019-2024) & (K Units)
- Table 30. Global Three Phase Recloser Sales Market Share by Country/Region (2019-2024)
- Table 31. Global Three Phase Recloser Revenue by Country/Region (2019-2024) & (\$ millions)
- Table 32. Global Three Phase Recloser Revenue Market Share by Country/Region (2019-2024)
- Table 33. Americas Three Phase Recloser Sales by Country (2019-2024) & (K Units)
- Table 34. Americas Three Phase Recloser Sales Market Share by Country (2019-2024)
- Table 35. Americas Three Phase Recloser Revenue by Country (2019-2024) & (\$ Millions)
- Table 36. Americas Three Phase Recloser Revenue Market Share by Country (2019-2024)
- Table 37. Americas Three Phase Recloser Sales by Type (2019-2024) & (K Units)
- Table 38. Americas Three Phase Recloser Sales by Application (2019-2024) & (K Units)
- Table 39. APAC Three Phase Recloser Sales by Region (2019-2024) & (K Units)
- Table 40. APAC Three Phase Recloser Sales Market Share by Region (2019-2024)
- Table 41. APAC Three Phase Recloser Revenue by Region (2019-2024) & (\$ Millions)
- Table 42. APAC Three Phase Recloser Revenue Market Share by Region (2019-2024)
- Table 43. APAC Three Phase Recloser Sales by Type (2019-2024) & (K Units)
- Table 44. APAC Three Phase Recloser Sales by Application (2019-2024) & (K Units)
- Table 45. Europe Three Phase Recloser Sales by Country (2019-2024) & (K Units)
- Table 46. Europe Three Phase Recloser Sales Market Share by Country (2019-2024)
- Table 47. Europe Three Phase Recloser Revenue by Country (2019-2024) & (\$ Millions)
- Table 48. Europe Three Phase Recloser Revenue Market Share by Country (2019-2024)
- Table 49. Europe Three Phase Recloser Sales by Type (2019-2024) & (K Units)
- Table 50. Europe Three Phase Recloser Sales by Application (2019-2024) & (K Units)
- Table 51. Middle East & Africa Three Phase Recloser Sales by Country (2019-2024) & (K Units)
- Table 52. Middle East & Africa Three Phase Recloser Sales Market Share by Country (2019-2024)



Table 53. Middle East & Africa Three Phase Recloser Revenue by Country (2019-2024) & (\$ Millions)

Table 54. Middle East & Africa Three Phase Recloser Revenue Market Share by Country (2019-2024)

Table 55. Middle East & Africa Three Phase Recloser Sales by Type (2019-2024) & (K Units)

Table 56. Middle East & Africa Three Phase Recloser Sales by Application (2019-2024) & (K Units)

Table 57. Key Market Drivers & Growth Opportunities of Three Phase Recloser

Table 58. Key Market Challenges & Risks of Three Phase Recloser

Table 59. Key Industry Trends of Three Phase Recloser

Table 60. Three Phase Recloser Raw Material

Table 61. Key Suppliers of Raw Materials

Table 62. Three Phase Recloser Distributors List

Table 63. Three Phase Recloser Customer List

Table 64. Global Three Phase Recloser Sales Forecast by Region (2025-2030) & (K Units)

Table 65. Global Three Phase Recloser Revenue Forecast by Region (2025-2030) & (\$ millions)

Table 66. Americas Three Phase Recloser Sales Forecast by Country (2025-2030) & (K Units)

Table 67. Americas Three Phase Recloser Revenue Forecast by Country (2025-2030) & (\$ millions)

Table 68. APAC Three Phase Recloser Sales Forecast by Region (2025-2030) & (K Units)

Table 69. APAC Three Phase Recloser Revenue Forecast by Region (2025-2030) & (\$ millions)

Table 70. Europe Three Phase Recloser Sales Forecast by Country (2025-2030) & (K Units)

Table 71. Europe Three Phase Recloser Revenue Forecast by Country (2025-2030) & (\$ millions)

Table 72. Middle East & Africa Three Phase Recloser Sales Forecast by Country (2025-2030) & (K Units)

Table 73. Middle East & Africa Three Phase Recloser Revenue Forecast by Country (2025-2030) & (\$ millions)

Table 74. Global Three Phase Recloser Sales Forecast by Type (2025-2030) & (K Units)

Table 75. Global Three Phase Recloser Revenue Forecast by Type (2025-2030) & (\$ Millions)



Table 76. Global Three Phase Recloser Sales Forecast by Application (2025-2030) & (K Units)

Table 77. Global Three Phase Recloser Revenue Forecast by Application (2025-2030) & (\$ Millions)

Table 78. ABB Basic Information, Three Phase Recloser Manufacturing Base, Sales Area and Its Competitors

Table 79. ABB Three Phase Recloser Product Portfolios and Specifications

Table 80. ABB Three Phase Recloser Sales (K Units), Revenue (\$ Million), Price (USD/Unit) and Gross Margin (2019-2024)

Table 81. ABB Main Business

Table 82. ABB Latest Developments

Table 83. Schneider Electric Basic Information, Three Phase Recloser Manufacturing Base, Sales Area and Its Competitors

Table 84. Schneider Electric Three Phase Recloser Product Portfolios and Specifications

Table 85. Schneider Electric Three Phase Recloser Sales (K Units), Revenue (\$ Million), Price (USD/Unit) and Gross Margin (2019-2024)

Table 86. Schneider Electric Main Business

Table 87. Schneider Electric Latest Developments

Table 88. Eaton Basic Information, Three Phase Recloser Manufacturing Base, Sales Area and Its Competitors

Table 89. Eaton Three Phase Recloser Product Portfolios and Specifications

Table 90. Eaton Three Phase Recloser Sales (K Units), Revenue (\$ Million), Price (USD/Unit) and Gross Margin (2019-2024)

Table 91. Eaton Main Business

Table 92. Eaton Latest Developments

Table 93. Siemens Basic Information, Three Phase Recloser Manufacturing Base,

Sales Area and Its Competitors

Table 94. Siemens Three Phase Recloser Product Portfolios and Specifications

Table 95. Siemens Three Phase Recloser Sales (K Units), Revenue (\$ Million), Price (USD/Unit) and Gross Margin (2019-2024)

Table 96. Siemens Main Business

Table 97. Siemens Latest Developments

Table 98. GE Basic Information, Three Phase Recloser Manufacturing Base, Sales Area and Its Competitors

Table 99. GE Three Phase Recloser Product Portfolios and Specifications

Table 100. GE Three Phase Recloser Sales (K Units), Revenue (\$ Million), Price (USD/Unit) and Gross Margin (2019-2024)

Table 101. GE Main Business



Table 102. GE Latest Developments

Table 103. NOJA Power Basic Information, Three Phase Recloser Manufacturing Base,

Sales Area and Its Competitors

Table 104. NOJA Power Three Phase Recloser Product Portfolios and Specifications

Table 105. NOJA Power Three Phase Recloser Sales (K Units), Revenue (\$ Million),

Price (USD/Unit) and Gross Margin (2019-2024)

Table 106. NOJA Power Main Business

Table 107. NOJA Power Latest Developments

Table 108. G&W Electric Basic Information, Three Phase Recloser Manufacturing Base,

Sales Area and Its Competitors

Table 109. G&W Electric Three Phase Recloser Product Portfolios and Specifications

Table 110. G&W Electric Three Phase Recloser Sales (K Units), Revenue (\$ Million),

Price (USD/Unit) and Gross Margin (2019-2024)

Table 111. G&W Electric Main Business

Table 112. G&W Electric Latest Developments

Table 113. Tavrida Electric Basic Information, Three Phase Recloser Manufacturing

Base, Sales Area and Its Competitors

Table 114. Tavrida Electric Three Phase Recloser Product Portfolios and Specifications

Table 115. Tavrida Electric Three Phase Recloser Sales (K Units), Revenue (\$ Million),

Price (USD/Unit) and Gross Margin (2019-2024)

Table 116. Tavrida Electric Main Business

Table 117. Tavrida Electric Latest Developments

Table 118. S&C Electric Basic Information, Three Phase Recloser Manufacturing Base,

Sales Area and Its Competitors

Table 119. S&C Electric Three Phase Recloser Product Portfolios and Specifications

Table 120. S&C Electric Three Phase Recloser Sales (K Units), Revenue (\$ Million),

Price (USD/Unit) and Gross Margin (2019-2024)

Table 121. S&C Electric Main Business

Table 122. S&C Electric Latest Developments

Table 123. Hubbell Power Systems Basic Information, Three Phase Recloser

Manufacturing Base, Sales Area and Its Competitors

Table 124. Hubbell Power Systems Three Phase Recloser Product Portfolios and

Specifications

Table 125. Hubbell Power Systems Three Phase Recloser Sales (K Units), Revenue (\$

Million), Price (USD/Unit) and Gross Margin (2019-2024)

Table 126. Hubbell Power Systems Main Business

Table 127. Hubbell Power Systems Latest Developments

Table 128. Jin Kwang E&C Basic Information, Three Phase Recloser Manufacturing

Base, Sales Area and Its Competitors



Table 129. Jin Kwang E&C Three Phase Recloser Product Portfolios and Specifications

Table 130. Jin Kwang E&C Three Phase Recloser Sales (K Units), Revenue (\$ Million),

Price (USD/Unit) and Gross Margin (2019-2024)

Table 131. Jin Kwang E&C Main Business

Table 132. Jin Kwang E&C Latest Developments

Table 133. Shinsung Basic Information, Three Phase Recloser Manufacturing Base,

Sales Area and Its Competitors

Table 134. Shinsung Three Phase Recloser Product Portfolios and Specifications

Table 135. Shinsung Three Phase Recloser Sales (K Units), Revenue (\$ Million), Price

(USD/Unit) and Gross Margin (2019-2024)

Table 136. Shinsung Main Business

Table 137. Shinsung Latest Developments

Table 138. Collagen Basic Information, Three Phase Recloser Manufacturing Base,

Sales Area and Its Competitors

Table 139. Collagen Three Phase Recloser Product Portfolios and Specifications

Table 140. Collagen Three Phase Recloser Sales (K Units), Revenue (\$ Million), Price

(USD/Unit) and Gross Margin (2019-2024)

Table 141. Collagen Main Business

Table 142. Collagen Latest Developments

Table 143. Xuji Electric Basic Information, Three Phase Recloser Manufacturing Base,

Sales Area and Its Competitors

Table 144. Xuji Electric Three Phase Recloser Product Portfolios and Specifications

Table 145. Xuji Electric Three Phase Recloser Sales (K Units), Revenue (\$ Million),

Price (USD/Unit) and Gross Margin (2019-2024)

Table 146. Xuji Electric Main Business

Table 147. Xuji Electric Latest Developments

Table 148. Sunrise Electric Basic Information, Three Phase Recloser Manufacturing

Base, Sales Area and Its Competitors

Table 149. Sunrise Electric Three Phase Recloser Product Portfolios and Specifications

Table 150. Sunrise Electric Three Phase Recloser Sales (K Units), Revenue (\$ Million),

Price (USD/Unit) and Gross Margin (2019-2024)

Table 151. Sunrise Electric Main Business

Table 152. Sunrise Electric Latest Developments



### **List Of Figures**

#### LIST OF FIGURES

- Figure 1. Picture of Three Phase Recloser
- Figure 2. Three Phase Recloser Report Years Considered
- Figure 3. Research Objectives
- Figure 4. Research Methodology
- Figure 5. Research Process and Data Source
- Figure 6. Global Three Phase Recloser Sales Growth Rate 2019-2030 (K Units)
- Figure 7. Global Three Phase Recloser Revenue Growth Rate 2019-2030 (\$ Millions)
- Figure 8. Three Phase Recloser Sales by Region (2019, 2023 & 2030) & (\$ Millions)
- Figure 9. Product Picture of Electric Recloser
- Figure 10. Product Picture of Hydraulic Recloser
- Figure 11. Global Three Phase Recloser Sales Market Share by Type in 2023
- Figure 12. Global Three Phase Recloser Revenue Market Share by Type (2019-2024)
- Figure 13. Three Phase Recloser Consumed in Power Industry
- Figure 14. Global Three Phase Recloser Market: Power Industry (2019-2024) & (K Units)
- Figure 15. Three Phase Recloser Consumed in Machinery & Equipment
- Figure 16. Global Three Phase Recloser Market: Machinery & Equipment (2019-2024) & (K Units)
- Figure 17. Three Phase Recloser Consumed in Others
- Figure 18. Global Three Phase Recloser Market: Others (2019-2024) & (K Units)
- Figure 19. Global Three Phase Recloser Sales Market Share by Application (2023)
- Figure 20. Global Three Phase Recloser Revenue Market Share by Application in 2023
- Figure 21. Three Phase Recloser Sales Market by Company in 2023 (K Units)
- Figure 22. Global Three Phase Recloser Sales Market Share by Company in 2023
- Figure 23. Three Phase Recloser Revenue Market by Company in 2023 (\$ Million)
- Figure 24. Global Three Phase Recloser Revenue Market Share by Company in 2023
- Figure 25. Global Three Phase Recloser Sales Market Share by Geographic Region (2019-2024)
- Figure 26. Global Three Phase Recloser Revenue Market Share by Geographic Region in 2023
- Figure 27. Americas Three Phase Recloser Sales 2019-2024 (K Units)
- Figure 28. Americas Three Phase Recloser Revenue 2019-2024 (\$ Millions)
- Figure 29. APAC Three Phase Recloser Sales 2019-2024 (K Units)
- Figure 30. APAC Three Phase Recloser Revenue 2019-2024 (\$ Millions)
- Figure 31. Europe Three Phase Recloser Sales 2019-2024 (K Units)



- Figure 32. Europe Three Phase Recloser Revenue 2019-2024 (\$ Millions)
- Figure 33. Middle East & Africa Three Phase Recloser Sales 2019-2024 (K Units)
- Figure 34. Middle East & Africa Three Phase Recloser Revenue 2019-2024 (\$ Millions)
- Figure 35. Americas Three Phase Recloser Sales Market Share by Country in 2023
- Figure 36. Americas Three Phase Recloser Revenue Market Share by Country in 2023
- Figure 37. Americas Three Phase Recloser Sales Market Share by Type (2019-2024)
- Figure 38. Americas Three Phase Recloser Sales Market Share by Application (2019-2024)
- Figure 39. United States Three Phase Recloser Revenue Growth 2019-2024 (\$ Millions)
- Figure 40. Canada Three Phase Recloser Revenue Growth 2019-2024 (\$ Millions)
- Figure 41. Mexico Three Phase Recloser Revenue Growth 2019-2024 (\$ Millions)
- Figure 42. Brazil Three Phase Recloser Revenue Growth 2019-2024 (\$ Millions)
- Figure 43. APAC Three Phase Recloser Sales Market Share by Region in 2023
- Figure 44. APAC Three Phase Recloser Revenue Market Share by Regions in 2023
- Figure 45. APAC Three Phase Recloser Sales Market Share by Type (2019-2024)
- Figure 46. APAC Three Phase Recloser Sales Market Share by Application (2019-2024)
- Figure 47. China Three Phase Recloser Revenue Growth 2019-2024 (\$ Millions)
- Figure 48. Japan Three Phase Recloser Revenue Growth 2019-2024 (\$ Millions)
- Figure 49. South Korea Three Phase Recloser Revenue Growth 2019-2024 (\$ Millions)
- Figure 50. Southeast Asia Three Phase Recloser Revenue Growth 2019-2024 (\$ Millions)
- Figure 51. India Three Phase Recloser Revenue Growth 2019-2024 (\$ Millions)
- Figure 52. Australia Three Phase Recloser Revenue Growth 2019-2024 (\$ Millions)
- Figure 53. China Taiwan Three Phase Recloser Revenue Growth 2019-2024 (\$ Millions)
- Figure 54. Europe Three Phase Recloser Sales Market Share by Country in 2023
- Figure 55. Europe Three Phase Recloser Revenue Market Share by Country in 2023
- Figure 56. Europe Three Phase Recloser Sales Market Share by Type (2019-2024)
- Figure 57. Europe Three Phase Recloser Sales Market Share by Application (2019-2024)
- Figure 58. Germany Three Phase Recloser Revenue Growth 2019-2024 (\$ Millions)
- Figure 59. France Three Phase Recloser Revenue Growth 2019-2024 (\$ Millions)
- Figure 60. UK Three Phase Recloser Revenue Growth 2019-2024 (\$ Millions)
- Figure 61. Italy Three Phase Recloser Revenue Growth 2019-2024 (\$ Millions)
- Figure 62. Russia Three Phase Recloser Revenue Growth 2019-2024 (\$ Millions)
- Figure 63. Middle East & Africa Three Phase Recloser Sales Market Share by Country in 2023
- Figure 64. Middle East & Africa Three Phase Recloser Revenue Market Share by



Country in 2023

Figure 65. Middle East & Africa Three Phase Recloser Sales Market Share by Type (2019-2024)

Figure 66. Middle East & Africa Three Phase Recloser Sales Market Share by Application (2019-2024)

Figure 67. Egypt Three Phase Recloser Revenue Growth 2019-2024 (\$ Millions)

Figure 68. South Africa Three Phase Recloser Revenue Growth 2019-2024 (\$ Millions)

Figure 69. Israel Three Phase Recloser Revenue Growth 2019-2024 (\$ Millions)

Figure 70. Turkey Three Phase Recloser Revenue Growth 2019-2024 (\$ Millions)

Figure 71. GCC Country Three Phase Recloser Revenue Growth 2019-2024 (\$ Millions)

Figure 72. Manufacturing Cost Structure Analysis of Three Phase Recloser in 2023

Figure 73. Manufacturing Process Analysis of Three Phase Recloser

Figure 74. Industry Chain Structure of Three Phase Recloser

Figure 75. Channels of Distribution

Figure 76. Global Three Phase Recloser Sales Market Forecast by Region (2025-2030)

Figure 77. Global Three Phase Recloser Revenue Market Share Forecast by Region (2025-2030)

Figure 78. Global Three Phase Recloser Sales Market Share Forecast by Type (2025-2030)

Figure 79. Global Three Phase Recloser Revenue Market Share Forecast by Type (2025-2030)

Figure 80. Global Three Phase Recloser Sales Market Share Forecast by Application (2025-2030)

Figure 81. Global Three Phase Recloser Revenue Market Share Forecast by Application (2025-2030)



#### I would like to order

Product name: Global Three Phase Recloser Market Growth 2024-2030
Product link: <a href="https://marketpublishers.com/r/G6F870D5E401EN.html">https://marketpublishers.com/r/G6F870D5E401EN.html</a>

Price: US\$ 3,660.00 (Single User License / Electronic Delivery)

If you want to order Corporate License or Hard Copy, please, contact our Customer

Service:

info@marketpublishers.com

## **Payment**

To pay by Credit Card (Visa, MasterCard, American Express, PayPal), please, click button on product page <a href="https://marketpublishers.com/r/G6F870D5E401EN.html">https://marketpublishers.com/r/G6F870D5E401EN.html</a>

To pay by Wire Transfer, please, fill in your contact details in the form below:

First name:	
Last name:	
Email:	
Company:	
Address:	
City:	
Zip code:	
Country:	
Tel:	
Fax:	
Your message:	
	**All fields are required
	Custumer signature

Please, note that by ordering from marketpublishers.com you are agreeing to our Terms & Conditions at <a href="https://marketpublishers.com/docs/terms.html">https://marketpublishers.com/docs/terms.html</a>

To place an order via fax simply print this form, fill in the information below and fax the completed form to +44 20 7900 3970