

Global Three Phase Motor Soft Starter Market Growth 2023-2029

https://marketpublishers.com/r/G6E2FCB6A2AEEN.html

Date: August 2023

Pages: 108

Price: US\$ 3,660.00 (Single User License)

ID: G6E2FCB6A2AEEN

Abstracts

The report requires updating with new data and is sent in 48 hours after order is placed.

According to our (LP Info Research) latest study, the global Three Phase Motor Soft Starter market size was valued at US\$ million in 2022. With growing demand in downstream market and recovery from influence of COVID-19 and the Russia-Ukraine War, the Three Phase Motor Soft Starter is forecast to a readjusted size of US\$ million by 2029 with a CAGR of % during review period.

The research report highlights the growth potential of the global Three Phase Motor Soft Starter market. With recovery from influence of COVID-19 and the Russia-Ukraine War, Three Phase Motor Soft Starter are expected to show stable growth in the future market. However, product differentiation, reducing costs, and supply chain optimization remain crucial for the widespread adoption of Three Phase Motor Soft Starter. Market players need to invest in research and development, forge strategic partnerships, and align their offerings with evolving consumer preferences to capitalize on the immense opportunities presented by the Three Phase Motor Soft Starter market.

Key Features:

The report on Three Phase Motor Soft Starter market reflects various aspects and provide valuable insights into the industry.

Market Size and Growth: The research report provide an overview of the current size and growth of the Three Phase Motor Soft Starter market. It may include historical data, market segmentation by Type (e.g., With Bypass, No Bypass), and regional breakdowns.



Market Drivers and Challenges: The report can identify and analyse the factors driving the growth of the Three Phase Motor Soft Starter market, such as government regulations, environmental concerns, technological advancements, and changing consumer preferences. It can also highlight the challenges faced by the industry, including infrastructure limitations, range anxiety, and high upfront costs.

Competitive Landscape: The research report provides analysis of the competitive landscape within the Three Phase Motor Soft Starter market. It includes profiles of key players, their market share, strategies, and product offerings. The report can also highlight emerging players and their potential impact on the market.

Technological Developments: The research report can delve into the latest technological developments in the Three Phase Motor Soft Starter industry. This include advancements in Three Phase Motor Soft Starter technology, Three Phase Motor Soft Starter new investment, and other innovations that are shaping the future of Three Phase Motor Soft Starter.

Downstream Procumbent Preference: The report can shed light on customer procumbent behaviour and adoption trends in the Three Phase Motor Soft Starter market. It includes factors influencing customer ' purchasing decisions, preferences for Three Phase Motor Soft Starter product.

Government Policies and Incentives: The research report analyse the impact of government policies and incentives on the Three Phase Motor Soft Starter market. This may include an assessment of regulatory frameworks, subsidies, tax incentives, and other measures aimed at promoting Three Phase Motor Soft Starter market. The report also evaluates the effectiveness of these policies in driving market growth.

Environmental Impact and Sustainability: The research report assess the environmental impact and sustainability aspects of the Three Phase Motor Soft Starter market.

Market Forecasts and Future Outlook: Based on the analysis conducted, the research report provide market forecasts and outlook for the Three Phase Motor Soft Starter industry. This includes projections of market size, growth rates, regional trends, and predictions on technological advancements and policy developments.

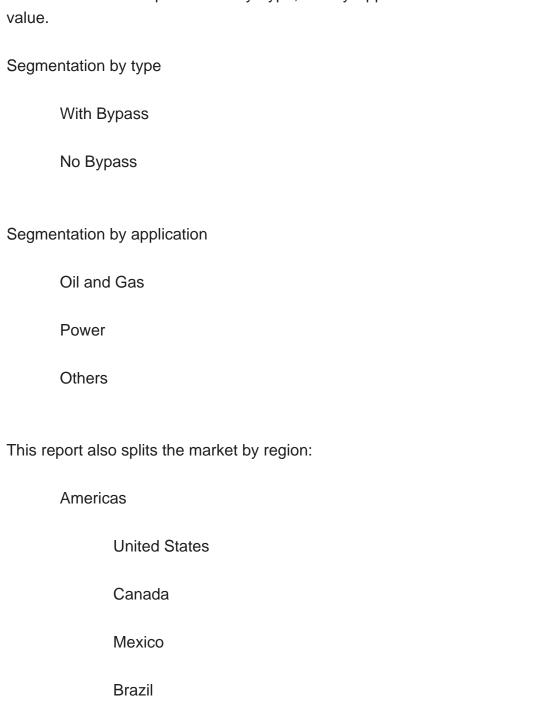
Recommendations and Opportunities: The report conclude with recommendations for industry stakeholders, policymakers, and investors. It highlights potential opportunities



for market players to capitalize on emerging trends, overcome challenges, and contribute to the growth and development of the Three Phase Motor Soft Starter market.

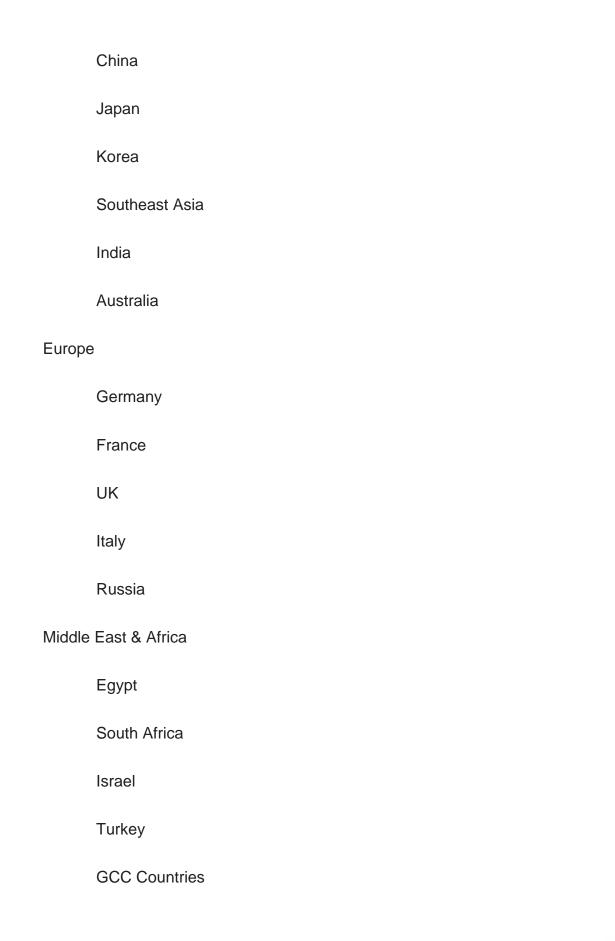
Market Segmentation:

Three Phase Motor Soft Starter market is split by Type and by Application. For the period 2018-2029, the growth among segments provides accurate calculations and forecasts for consumption value by Type, and by Application in terms of volume and value.



APAC

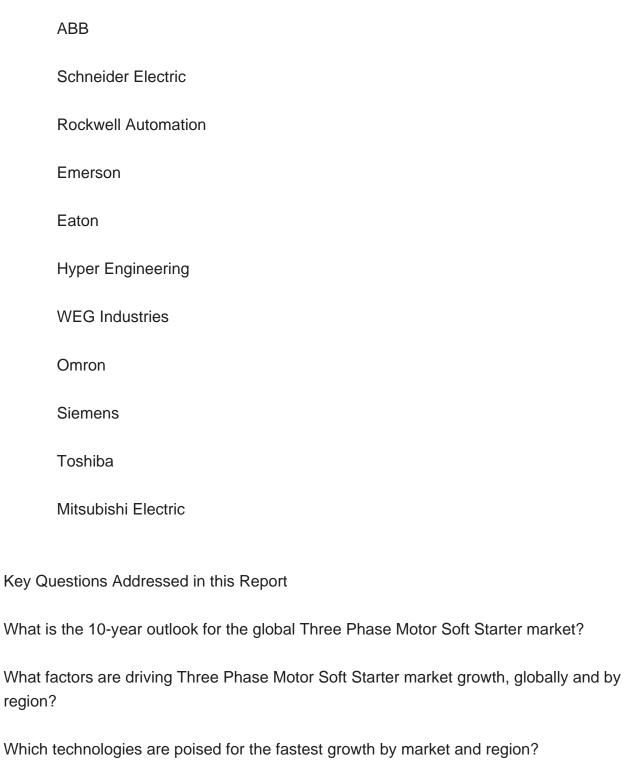




The below companies that are profiled have been selected based on inputs gathered



from primary experts and analyzing the company's coverage, product portfolio, its market penetration.



How do Three Phase Motor Soft Starter market opportunities vary by end market size?

How does Three Phase Motor Soft Starter break out type, application?

Global Three Phase Motor Soft Starter Market Growth 2023-2029



What are the influences of COVID-19 and Russia-Ukraine war?



Contents

1 SCOPE OF THE REPORT

- 1.1 Market Introduction
- 1.2 Years Considered
- 1.3 Research Objectives
- 1.4 Market Research Methodology
- 1.5 Research Process and Data Source
- 1.6 Economic Indicators
- 1.7 Currency Considered
- 1.8 Market Estimation Caveats

2 EXECUTIVE SUMMARY

- 2.1 World Market Overview
 - 2.1.1 Global Three Phase Motor Soft Starter Annual Sales 2018-2029
- 2.1.2 World Current & Future Analysis for Three Phase Motor Soft Starter by Geographic Region, 2018, 2022 & 2029
- 2.1.3 World Current & Future Analysis for Three Phase Motor Soft Starter by Country/Region, 2018, 2022 & 2029
- 2.2 Three Phase Motor Soft Starter Segment by Type
 - 2.2.1 With Bypass
 - 2.2.2 No Bypass
- 2.3 Three Phase Motor Soft Starter Sales by Type
 - 2.3.1 Global Three Phase Motor Soft Starter Sales Market Share by Type (2018-2023)
- 2.3.2 Global Three Phase Motor Soft Starter Revenue and Market Share by Type (2018-2023)
- 2.3.3 Global Three Phase Motor Soft Starter Sale Price by Type (2018-2023)
- 2.4 Three Phase Motor Soft Starter Segment by Application
 - 2.4.1 Oil and Gas
 - 2.4.2 Power
 - 2.4.3 Others
- 2.5 Three Phase Motor Soft Starter Sales by Application
- 2.5.1 Global Three Phase Motor Soft Starter Sale Market Share by Application (2018-2023)
- 2.5.2 Global Three Phase Motor Soft Starter Revenue and Market Share by Application (2018-2023)
 - 2.5.3 Global Three Phase Motor Soft Starter Sale Price by Application (2018-2023)



3 GLOBAL THREE PHASE MOTOR SOFT STARTER BY COMPANY

- 3.1 Global Three Phase Motor Soft Starter Breakdown Data by Company
 - 3.1.1 Global Three Phase Motor Soft Starter Annual Sales by Company (2018-2023)
- 3.1.2 Global Three Phase Motor Soft Starter Sales Market Share by Company (2018-2023)
- 3.2 Global Three Phase Motor Soft Starter Annual Revenue by Company (2018-2023)
 - 3.2.1 Global Three Phase Motor Soft Starter Revenue by Company (2018-2023)
- 3.2.2 Global Three Phase Motor Soft Starter Revenue Market Share by Company (2018-2023)
- 3.3 Global Three Phase Motor Soft Starter Sale Price by Company
- 3.4 Key Manufacturers Three Phase Motor Soft Starter Producing Area Distribution, Sales Area, Product Type
 - 3.4.1 Key Manufacturers Three Phase Motor Soft Starter Product Location Distribution
- 3.4.2 Players Three Phase Motor Soft Starter Products Offered
- 3.5 Market Concentration Rate Analysis
 - 3.5.1 Competition Landscape Analysis
 - 3.5.2 Concentration Ratio (CR3, CR5 and CR10) & (2018-2023)
- 3.6 New Products and Potential Entrants
- 3.7 Mergers & Acquisitions, Expansion

4 WORLD HISTORIC REVIEW FOR THREE PHASE MOTOR SOFT STARTER BY GEOGRAPHIC REGION

- 4.1 World Historic Three Phase Motor Soft Starter Market Size by Geographic Region (2018-2023)
- 4.1.1 Global Three Phase Motor Soft Starter Annual Sales by Geographic Region (2018-2023)
- 4.1.2 Global Three Phase Motor Soft Starter Annual Revenue by Geographic Region (2018-2023)
- 4.2 World Historic Three Phase Motor Soft Starter Market Size by Country/Region (2018-2023)
- 4.2.1 Global Three Phase Motor Soft Starter Annual Sales by Country/Region (2018-2023)
- 4.2.2 Global Three Phase Motor Soft Starter Annual Revenue by Country/Region (2018-2023)
- 4.3 Americas Three Phase Motor Soft Starter Sales Growth
- 4.4 APAC Three Phase Motor Soft Starter Sales Growth



- 4.5 Europe Three Phase Motor Soft Starter Sales Growth
- 4.6 Middle East & Africa Three Phase Motor Soft Starter Sales Growth

5 AMERICAS

- 5.1 Americas Three Phase Motor Soft Starter Sales by Country
- 5.1.1 Americas Three Phase Motor Soft Starter Sales by Country (2018-2023)
- 5.1.2 Americas Three Phase Motor Soft Starter Revenue by Country (2018-2023)
- 5.2 Americas Three Phase Motor Soft Starter Sales by Type
- 5.3 Americas Three Phase Motor Soft Starter Sales by Application
- 5.4 United States
- 5.5 Canada
- 5.6 Mexico
- 5.7 Brazil

6 APAC

- 6.1 APAC Three Phase Motor Soft Starter Sales by Region
 - 6.1.1 APAC Three Phase Motor Soft Starter Sales by Region (2018-2023)
 - 6.1.2 APAC Three Phase Motor Soft Starter Revenue by Region (2018-2023)
- 6.2 APAC Three Phase Motor Soft Starter Sales by Type
- 6.3 APAC Three Phase Motor Soft Starter Sales by Application
- 6.4 China
- 6.5 Japan
- 6.6 South Korea
- 6.7 Southeast Asia
- 6.8 India
- 6.9 Australia
- 6.10 China Taiwan

7 EUROPE

- 7.1 Europe Three Phase Motor Soft Starter by Country
 - 7.1.1 Europe Three Phase Motor Soft Starter Sales by Country (2018-2023)
 - 7.1.2 Europe Three Phase Motor Soft Starter Revenue by Country (2018-2023)
- 7.2 Europe Three Phase Motor Soft Starter Sales by Type
- 7.3 Europe Three Phase Motor Soft Starter Sales by Application
- 7.4 Germany
- 7.5 France



- 7.6 UK
- 7.7 Italy
- 7.8 Russia

8 MIDDLE EAST & AFRICA

- 8.1 Middle East & Africa Three Phase Motor Soft Starter by Country
- 8.1.1 Middle East & Africa Three Phase Motor Soft Starter Sales by Country (2018-2023)
- 8.1.2 Middle East & Africa Three Phase Motor Soft Starter Revenue by Country (2018-2023)
- 8.2 Middle East & Africa Three Phase Motor Soft Starter Sales by Type
- 8.3 Middle East & Africa Three Phase Motor Soft Starter Sales by Application
- 8.4 Egypt
- 8.5 South Africa
- 8.6 Israel
- 8.7 Turkey
- 8.8 GCC Countries

9 MARKET DRIVERS, CHALLENGES AND TRENDS

- 9.1 Market Drivers & Growth Opportunities
- 9.2 Market Challenges & Risks
- 9.3 Industry Trends

10 MANUFACTURING COST STRUCTURE ANALYSIS

- 10.1 Raw Material and Suppliers
- 10.2 Manufacturing Cost Structure Analysis of Three Phase Motor Soft Starter
- 10.3 Manufacturing Process Analysis of Three Phase Motor Soft Starter
- 10.4 Industry Chain Structure of Three Phase Motor Soft Starter

11 MARKETING, DISTRIBUTORS AND CUSTOMER

- 11.1 Sales Channel
 - 11.1.1 Direct Channels
 - 11.1.2 Indirect Channels
- 11.2 Three Phase Motor Soft Starter Distributors
- 11.3 Three Phase Motor Soft Starter Customer



12 WORLD FORECAST REVIEW FOR THREE PHASE MOTOR SOFT STARTER BY GEOGRAPHIC REGION

- 12.1 Global Three Phase Motor Soft Starter Market Size Forecast by Region
- 12.1.1 Global Three Phase Motor Soft Starter Forecast by Region (2024-2029)
- 12.1.2 Global Three Phase Motor Soft Starter Annual Revenue Forecast by Region (2024-2029)
- 12.2 Americas Forecast by Country
- 12.3 APAC Forecast by Region
- 12.4 Europe Forecast by Country
- 12.5 Middle East & Africa Forecast by Country
- 12.6 Global Three Phase Motor Soft Starter Forecast by Type
- 12.7 Global Three Phase Motor Soft Starter Forecast by Application

13 KEY PLAYERS ANALYSIS

- 13.1 ABB
 - 13.1.1 ABB Company Information
 - 13.1.2 ABB Three Phase Motor Soft Starter Product Portfolios and Specifications
- 13.1.3 ABB Three Phase Motor Soft Starter Sales, Revenue, Price and Gross Margin (2018-2023)
 - 13.1.4 ABB Main Business Overview
 - 13.1.5 ABB Latest Developments
- 13.2 Schneider Electric
 - 13.2.1 Schneider Electric Company Information
- 13.2.2 Schneider Electric Three Phase Motor Soft Starter Product Portfolios and Specifications
- 13.2.3 Schneider Electric Three Phase Motor Soft Starter Sales, Revenue, Price and Gross Margin (2018-2023)
 - 13.2.4 Schneider Electric Main Business Overview
 - 13.2.5 Schneider Electric Latest Developments
- 13.3 Rockwell Automation
 - 13.3.1 Rockwell Automation Company Information
- 13.3.2 Rockwell Automation Three Phase Motor Soft Starter Product Portfolios and Specifications
- 13.3.3 Rockwell Automation Three Phase Motor Soft Starter Sales, Revenue, Price and Gross Margin (2018-2023)
 - 13.3.4 Rockwell Automation Main Business Overview



- 13.3.5 Rockwell Automation Latest Developments
- 13.4 Emerson
 - 13.4.1 Emerson Company Information
- 13.4.2 Emerson Three Phase Motor Soft Starter Product Portfolios and Specifications
- 13.4.3 Emerson Three Phase Motor Soft Starter Sales, Revenue, Price and Gross Margin (2018-2023)
 - 13.4.4 Emerson Main Business Overview
 - 13.4.5 Emerson Latest Developments
- 13.5 Eaton
- 13.5.1 Eaton Company Information
- 13.5.2 Eaton Three Phase Motor Soft Starter Product Portfolios and Specifications
- 13.5.3 Eaton Three Phase Motor Soft Starter Sales, Revenue, Price and Gross Margin (2018-2023)
 - 13.5.4 Eaton Main Business Overview
 - 13.5.5 Eaton Latest Developments
- 13.6 Hyper Engineering
 - 13.6.1 Hyper Engineering Company Information
- 13.6.2 Hyper Engineering Three Phase Motor Soft Starter Product Portfolios and Specifications
- 13.6.3 Hyper Engineering Three Phase Motor Soft Starter Sales, Revenue, Price and Gross Margin (2018-2023)
 - 13.6.4 Hyper Engineering Main Business Overview
 - 13.6.5 Hyper Engineering Latest Developments
- 13.7 WEG Industries
 - 13.7.1 WEG Industries Company Information
- 13.7.2 WEG Industries Three Phase Motor Soft Starter Product Portfolios and Specifications
- 13.7.3 WEG Industries Three Phase Motor Soft Starter Sales, Revenue, Price and Gross Margin (2018-2023)
 - 13.7.4 WEG Industries Main Business Overview
 - 13.7.5 WEG Industries Latest Developments
- 13.8 Omron
 - 13.8.1 Omron Company Information
 - 13.8.2 Omron Three Phase Motor Soft Starter Product Portfolios and Specifications
- 13.8.3 Omron Three Phase Motor Soft Starter Sales, Revenue, Price and Gross
- Margin (2018-2023)
 - 13.8.4 Omron Main Business Overview
 - 13.8.5 Omron Latest Developments
- 13.9 Siemens



- 13.9.1 Siemens Company Information
- 13.9.2 Siemens Three Phase Motor Soft Starter Product Portfolios and Specifications
- 13.9.3 Siemens Three Phase Motor Soft Starter Sales, Revenue, Price and Gross Margin (2018-2023)
 - 13.9.4 Siemens Main Business Overview
 - 13.9.5 Siemens Latest Developments
- 13.10 Toshiba
 - 13.10.1 Toshiba Company Information
 - 13.10.2 Toshiba Three Phase Motor Soft Starter Product Portfolios and Specifications
- 13.10.3 Toshiba Three Phase Motor Soft Starter Sales, Revenue, Price and Gross Margin (2018-2023)
 - 13.10.4 Toshiba Main Business Overview
 - 13.10.5 Toshiba Latest Developments
- 13.11 Mitsubishi Electric
 - 13.11.1 Mitsubishi Electric Company Information
- 13.11.2 Mitsubishi Electric Three Phase Motor Soft Starter Product Portfolios and Specifications
- 13.11.3 Mitsubishi Electric Three Phase Motor Soft Starter Sales, Revenue, Price and Gross Margin (2018-2023)
 - 13.11.4 Mitsubishi Electric Main Business Overview
 - 13.11.5 Mitsubishi Electric Latest Developments

14 RESEARCH FINDINGS AND CONCLUSION



List Of Tables

LIST OF TABLES

- Table 1. Three Phase Motor Soft Starter Annual Sales CAGR by Geographic Region (2018, 2022 & 2029) & (\$ millions)
- Table 2. Three Phase Motor Soft Starter Annual Sales CAGR by Country/Region (2018, 2022 & 2029) & (\$ millions)
- Table 3. Major Players of With Bypass
- Table 4. Major Players of No Bypass
- Table 5. Global Three Phase Motor Soft Starter Sales by Type (2018-2023) & (K Units)
- Table 6. Global Three Phase Motor Soft Starter Sales Market Share by Type (2018-2023)
- Table 7. Global Three Phase Motor Soft Starter Revenue by Type (2018-2023) & (\$million)
- Table 8. Global Three Phase Motor Soft Starter Revenue Market Share by Type (2018-2023)
- Table 9. Global Three Phase Motor Soft Starter Sale Price by Type (2018-2023) & (US\$/Unit)
- Table 10. Global Three Phase Motor Soft Starter Sales by Application (2018-2023) & (K Units)
- Table 11. Global Three Phase Motor Soft Starter Sales Market Share by Application (2018-2023)
- Table 12. Global Three Phase Motor Soft Starter Revenue by Application (2018-2023)
- Table 13. Global Three Phase Motor Soft Starter Revenue Market Share by Application (2018-2023)
- Table 14. Global Three Phase Motor Soft Starter Sale Price by Application (2018-2023) & (US\$/Unit)
- Table 15. Global Three Phase Motor Soft Starter Sales by Company (2018-2023) & (K Units)
- Table 16. Global Three Phase Motor Soft Starter Sales Market Share by Company (2018-2023)
- Table 17. Global Three Phase Motor Soft Starter Revenue by Company (2018-2023) (\$ Millions)
- Table 18. Global Three Phase Motor Soft Starter Revenue Market Share by Company (2018-2023)
- Table 19. Global Three Phase Motor Soft Starter Sale Price by Company (2018-2023) & (US\$/Unit)
- Table 20. Key Manufacturers Three Phase Motor Soft Starter Producing Area



Distribution and Sales Area

Table 21. Players Three Phase Motor Soft Starter Products Offered

Table 22. Three Phase Motor Soft Starter Concentration Ratio (CR3, CR5 and CR10) & (2018-2023)

Table 23. New Products and Potential Entrants

Table 24. Mergers & Acquisitions, Expansion

Table 25. Global Three Phase Motor Soft Starter Sales by Geographic Region (2018-2023) & (K Units)

Table 26. Global Three Phase Motor Soft Starter Sales Market Share Geographic Region (2018-2023)

Table 27. Global Three Phase Motor Soft Starter Revenue by Geographic Region (2018-2023) & (\$ millions)

Table 28. Global Three Phase Motor Soft Starter Revenue Market Share by Geographic Region (2018-2023)

Table 29. Global Three Phase Motor Soft Starter Sales by Country/Region (2018-2023) & (K Units)

Table 30. Global Three Phase Motor Soft Starter Sales Market Share by Country/Region (2018-2023)

Table 31. Global Three Phase Motor Soft Starter Revenue by Country/Region (2018-2023) & (\$ millions)

Table 32. Global Three Phase Motor Soft Starter Revenue Market Share by Country/Region (2018-2023)

Table 33. Americas Three Phase Motor Soft Starter Sales by Country (2018-2023) & (K Units)

Table 34. Americas Three Phase Motor Soft Starter Sales Market Share by Country (2018-2023)

Table 35. Americas Three Phase Motor Soft Starter Revenue by Country (2018-2023) & (\$ Millions)

Table 36. Americas Three Phase Motor Soft Starter Revenue Market Share by Country (2018-2023)

Table 37. Americas Three Phase Motor Soft Starter Sales by Type (2018-2023) & (K Units)

Table 38. Americas Three Phase Motor Soft Starter Sales by Application (2018-2023) & (K Units)

Table 39. APAC Three Phase Motor Soft Starter Sales by Region (2018-2023) & (K Units)

Table 40. APAC Three Phase Motor Soft Starter Sales Market Share by Region (2018-2023)

Table 41. APAC Three Phase Motor Soft Starter Revenue by Region (2018-2023) & (\$



Millions)

- Table 42. APAC Three Phase Motor Soft Starter Revenue Market Share by Region (2018-2023)
- Table 43. APAC Three Phase Motor Soft Starter Sales by Type (2018-2023) & (K Units)
- Table 44. APAC Three Phase Motor Soft Starter Sales by Application (2018-2023) & (K Units)
- Table 45. Europe Three Phase Motor Soft Starter Sales by Country (2018-2023) & (K Units)
- Table 46. Europe Three Phase Motor Soft Starter Sales Market Share by Country (2018-2023)
- Table 47. Europe Three Phase Motor Soft Starter Revenue by Country (2018-2023) & (\$ Millions)
- Table 48. Europe Three Phase Motor Soft Starter Revenue Market Share by Country (2018-2023)
- Table 49. Europe Three Phase Motor Soft Starter Sales by Type (2018-2023) & (K Units)
- Table 50. Europe Three Phase Motor Soft Starter Sales by Application (2018-2023) & (K Units)
- Table 51. Middle East & Africa Three Phase Motor Soft Starter Sales by Country (2018-2023) & (K Units)
- Table 52. Middle East & Africa Three Phase Motor Soft Starter Sales Market Share by Country (2018-2023)
- Table 53. Middle East & Africa Three Phase Motor Soft Starter Revenue by Country (2018-2023) & (\$ Millions)
- Table 54. Middle East & Africa Three Phase Motor Soft Starter Revenue Market Share by Country (2018-2023)
- Table 55. Middle East & Africa Three Phase Motor Soft Starter Sales by Type (2018-2023) & (K Units)
- Table 56. Middle East & Africa Three Phase Motor Soft Starter Sales by Application (2018-2023) & (K Units)
- Table 57. Key Market Drivers & Growth Opportunities of Three Phase Motor Soft Starter
- Table 58. Key Market Challenges & Risks of Three Phase Motor Soft Starter
- Table 59. Key Industry Trends of Three Phase Motor Soft Starter
- Table 60. Three Phase Motor Soft Starter Raw Material
- Table 61. Key Suppliers of Raw Materials
- Table 62. Three Phase Motor Soft Starter Distributors List
- Table 63. Three Phase Motor Soft Starter Customer List
- Table 64. Global Three Phase Motor Soft Starter Sales Forecast by Region (2024-2029) & (K Units)



Table 65. Global Three Phase Motor Soft Starter Revenue Forecast by Region (2024-2029) & (\$ millions)

Table 66. Americas Three Phase Motor Soft Starter Sales Forecast by Country (2024-2029) & (K Units)

Table 67. Americas Three Phase Motor Soft Starter Revenue Forecast by Country (2024-2029) & (\$ millions)

Table 68. APAC Three Phase Motor Soft Starter Sales Forecast by Region (2024-2029) & (K Units)

Table 69. APAC Three Phase Motor Soft Starter Revenue Forecast by Region (2024-2029) & (\$ millions)

Table 70. Europe Three Phase Motor Soft Starter Sales Forecast by Country (2024-2029) & (K Units)

Table 71. Europe Three Phase Motor Soft Starter Revenue Forecast by Country (2024-2029) & (\$ millions)

Table 72. Middle East & Africa Three Phase Motor Soft Starter Sales Forecast by Country (2024-2029) & (K Units)

Table 73. Middle East & Africa Three Phase Motor Soft Starter Revenue Forecast by Country (2024-2029) & (\$ millions)

Table 74. Global Three Phase Motor Soft Starter Sales Forecast by Type (2024-2029) & (K Units)

Table 75. Global Three Phase Motor Soft Starter Revenue Forecast by Type (2024-2029) & (\$ Millions)

Table 76. Global Three Phase Motor Soft Starter Sales Forecast by Application (2024-2029) & (K Units)

Table 77. Global Three Phase Motor Soft Starter Revenue Forecast by Application (2024-2029) & (\$ Millions)

Table 78. ABB Basic Information, Three Phase Motor Soft Starter Manufacturing Base, Sales Area and Its Competitors

Table 79. ABB Three Phase Motor Soft Starter Product Portfolios and Specifications

Table 80. ABB Three Phase Motor Soft Starter Sales (K Units), Revenue (\$ Million),

Price (US\$/Unit) and Gross Margin (2018-2023)

Table 81. ABB Main Business

Table 82. ABB Latest Developments

Table 83. Schneider Electric Basic Information, Three Phase Motor Soft Starter Manufacturing Base, Sales Area and Its Competitors

Table 84. Schneider Electric Three Phase Motor Soft Starter Product Portfolios and Specifications

Table 85. Schneider Electric Three Phase Motor Soft Starter Sales (K Units), Revenue (\$ Million), Price (US\$/Unit) and Gross Margin (2018-2023)



Table 86. Schneider Electric Main Business

Table 87. Schneider Electric Latest Developments

Table 88. Rockwell Automation Basic Information, Three Phase Motor Soft Starter

Manufacturing Base, Sales Area and Its Competitors

Table 89. Rockwell Automation Three Phase Motor Soft Starter Product Portfolios and Specifications

Table 90. Rockwell Automation Three Phase Motor Soft Starter Sales (K Units),

Revenue (\$ Million), Price (US\$/Unit) and Gross Margin (2018-2023)

Table 91. Rockwell Automation Main Business

Table 92. Rockwell Automation Latest Developments

Table 93. Emerson Basic Information, Three Phase Motor Soft Starter Manufacturing

Base, Sales Area and Its Competitors

Table 94. Emerson Three Phase Motor Soft Starter Product Portfolios and

Specifications

Table 95. Emerson Three Phase Motor Soft Starter Sales (K Units), Revenue (\$

Million), Price (US\$/Unit) and Gross Margin (2018-2023)

Table 96. Emerson Main Business

Table 97. Emerson Latest Developments

Table 98. Eaton Basic Information, Three Phase Motor Soft Starter Manufacturing Base,

Sales Area and Its Competitors

Table 99. Eaton Three Phase Motor Soft Starter Product Portfolios and Specifications

Table 100. Eaton Three Phase Motor Soft Starter Sales (K Units), Revenue (\$ Million),

Price (US\$/Unit) and Gross Margin (2018-2023)

Table 101. Eaton Main Business

Table 102. Eaton Latest Developments

Table 103. Hyper Engineering Basic Information, Three Phase Motor Soft Starter

Manufacturing Base, Sales Area and Its Competitors

Table 104. Hyper Engineering Three Phase Motor Soft Starter Product Portfolios and

Specifications

Table 105. Hyper Engineering Three Phase Motor Soft Starter Sales (K Units), Revenue

(\$ Million), Price (US\$/Unit) and Gross Margin (2018-2023)

Table 106. Hyper Engineering Main Business

Table 107. Hyper Engineering Latest Developments

Table 108. WEG Industries Basic Information, Three Phase Motor Soft Starter

Manufacturing Base, Sales Area and Its Competitors

Table 109. WEG Industries Three Phase Motor Soft Starter Product Portfolios and

Specifications

Table 110. WEG Industries Three Phase Motor Soft Starter Sales (K Units), Revenue (\$

Million), Price (US\$/Unit) and Gross Margin (2018-2023)



Table 111. WEG Industries Main Business

Table 112. WEG Industries Latest Developments

Table 113. Omron Basic Information, Three Phase Motor Soft Starter Manufacturing

Base, Sales Area and Its Competitors

Table 114. Omron Three Phase Motor Soft Starter Product Portfolios and Specifications

Table 115. Omron Three Phase Motor Soft Starter Sales (K Units), Revenue (\$ Million),

Price (US\$/Unit) and Gross Margin (2018-2023)

Table 116. Omron Main Business

Table 117. Omron Latest Developments

Table 118. Siemens Basic Information, Three Phase Motor Soft Starter Manufacturing

Base, Sales Area and Its Competitors

Table 119. Siemens Three Phase Motor Soft Starter Product Portfolios and

Specifications

Table 120. Siemens Three Phase Motor Soft Starter Sales (K Units), Revenue (\$

Million), Price (US\$/Unit) and Gross Margin (2018-2023)

Table 121. Siemens Main Business

Table 122. Siemens Latest Developments

Table 123. Toshiba Basic Information, Three Phase Motor Soft Starter Manufacturing

Base, Sales Area and Its Competitors

Table 124. Toshiba Three Phase Motor Soft Starter Product Portfolios and

Specifications

Table 125. Toshiba Three Phase Motor Soft Starter Sales (K Units), Revenue (\$

Million), Price (US\$/Unit) and Gross Margin (2018-2023)

Table 126. Toshiba Main Business

Table 127. Toshiba Latest Developments

Table 128. Mitsubishi Electric Basic Information, Three Phase Motor Soft Starter

Manufacturing Base, Sales Area and Its Competitors

Table 129. Mitsubishi Electric Three Phase Motor Soft Starter Product Portfolios and

Specifications

Table 130. Mitsubishi Electric Three Phase Motor Soft Starter Sales (K Units), Revenue

(\$ Million), Price (US\$/Unit) and Gross Margin (2018-2023)

Table 131. Mitsubishi Electric Main Business

Table 132. Mitsubishi Electric Latest Developments



List Of Figures

LIST OF FIGURES

- Figure 1. Picture of Three Phase Motor Soft Starter
- Figure 2. Three Phase Motor Soft Starter Report Years Considered
- Figure 3. Research Objectives
- Figure 4. Research Methodology
- Figure 5. Research Process and Data Source
- Figure 6. Global Three Phase Motor Soft Starter Sales Growth Rate 2018-2029 (K Units)
- Figure 7. Global Three Phase Motor Soft Starter Revenue Growth Rate 2018-2029 (\$ Millions)
- Figure 8. Three Phase Motor Soft Starter Sales by Region (2018, 2022 & 2029) & (\$ Millions)
- Figure 9. Product Picture of With Bypass
- Figure 10. Product Picture of No Bypass
- Figure 11. Global Three Phase Motor Soft Starter Sales Market Share by Type in 2022
- Figure 12. Global Three Phase Motor Soft Starter Revenue Market Share by Type (2018-2023)
- Figure 13. Three Phase Motor Soft Starter Consumed in Oil and Gas
- Figure 14. Global Three Phase Motor Soft Starter Market: Oil and Gas (2018-2023) & (K Units)
- Figure 15. Three Phase Motor Soft Starter Consumed in Power
- Figure 16. Global Three Phase Motor Soft Starter Market: Power (2018-2023) & (K Units)
- Figure 17. Three Phase Motor Soft Starter Consumed in Others
- Figure 18. Global Three Phase Motor Soft Starter Market: Others (2018-2023) & (K Units)
- Figure 19. Global Three Phase Motor Soft Starter Sales Market Share by Application (2022)
- Figure 20. Global Three Phase Motor Soft Starter Revenue Market Share by Application in 2022
- Figure 21. Three Phase Motor Soft Starter Sales Market by Company in 2022 (K Units)
- Figure 22. Global Three Phase Motor Soft Starter Sales Market Share by Company in 2022
- Figure 23. Three Phase Motor Soft Starter Revenue Market by Company in 2022 (\$ Million)
- Figure 24. Global Three Phase Motor Soft Starter Revenue Market Share by Company



in 2022

Figure 25. Global Three Phase Motor Soft Starter Sales Market Share by Geographic Region (2018-2023)

Figure 26. Global Three Phase Motor Soft Starter Revenue Market Share by Geographic Region in 2022

Figure 27. Americas Three Phase Motor Soft Starter Sales 2018-2023 (K Units)

Figure 28. Americas Three Phase Motor Soft Starter Revenue 2018-2023 (\$ Millions)

Figure 29. APAC Three Phase Motor Soft Starter Sales 2018-2023 (K Units)

Figure 30. APAC Three Phase Motor Soft Starter Revenue 2018-2023 (\$ Millions)

Figure 31. Europe Three Phase Motor Soft Starter Sales 2018-2023 (K Units)

Figure 32. Europe Three Phase Motor Soft Starter Revenue 2018-2023 (\$ Millions)

Figure 33. Middle East & Africa Three Phase Motor Soft Starter Sales 2018-2023 (K Units)

Figure 34. Middle East & Africa Three Phase Motor Soft Starter Revenue 2018-2023 (\$ Millions)

Figure 35. Americas Three Phase Motor Soft Starter Sales Market Share by Country in 2022

Figure 36. Americas Three Phase Motor Soft Starter Revenue Market Share by Country in 2022

Figure 37. Americas Three Phase Motor Soft Starter Sales Market Share by Type (2018-2023)

Figure 38. Americas Three Phase Motor Soft Starter Sales Market Share by Application (2018-2023)

Figure 39. United States Three Phase Motor Soft Starter Revenue Growth 2018-2023 (\$ Millions)

Figure 40. Canada Three Phase Motor Soft Starter Revenue Growth 2018-2023 (\$ Millions)

Figure 41. Mexico Three Phase Motor Soft Starter Revenue Growth 2018-2023 (\$ Millions)

Figure 42. Brazil Three Phase Motor Soft Starter Revenue Growth 2018-2023 (\$ Millions)

Figure 43. APAC Three Phase Motor Soft Starter Sales Market Share by Region in 2022

Figure 44. APAC Three Phase Motor Soft Starter Revenue Market Share by Regions in 2022

Figure 45. APAC Three Phase Motor Soft Starter Sales Market Share by Type (2018-2023)

Figure 46. APAC Three Phase Motor Soft Starter Sales Market Share by Application (2018-2023)



- Figure 47. China Three Phase Motor Soft Starter Revenue Growth 2018-2023 (\$ Millions)
- Figure 48. Japan Three Phase Motor Soft Starter Revenue Growth 2018-2023 (\$ Millions)
- Figure 49. South Korea Three Phase Motor Soft Starter Revenue Growth 2018-2023 (\$ Millions)
- Figure 50. Southeast Asia Three Phase Motor Soft Starter Revenue Growth 2018-2023 (\$ Millions)
- Figure 51. India Three Phase Motor Soft Starter Revenue Growth 2018-2023 (\$ Millions)
- Figure 52. Australia Three Phase Motor Soft Starter Revenue Growth 2018-2023 (\$ Millions)
- Figure 53. China Taiwan Three Phase Motor Soft Starter Revenue Growth 2018-2023 (\$ Millions)
- Figure 54. Europe Three Phase Motor Soft Starter Sales Market Share by Country in 2022
- Figure 55. Europe Three Phase Motor Soft Starter Revenue Market Share by Country in 2022
- Figure 56. Europe Three Phase Motor Soft Starter Sales Market Share by Type (2018-2023)
- Figure 57. Europe Three Phase Motor Soft Starter Sales Market Share by Application (2018-2023)
- Figure 58. Germany Three Phase Motor Soft Starter Revenue Growth 2018-2023 (\$ Millions)
- Figure 59. France Three Phase Motor Soft Starter Revenue Growth 2018-2023 (\$ Millions)
- Figure 60. UK Three Phase Motor Soft Starter Revenue Growth 2018-2023 (\$ Millions)
- Figure 61. Italy Three Phase Motor Soft Starter Revenue Growth 2018-2023 (\$ Millions)
- Figure 62. Russia Three Phase Motor Soft Starter Revenue Growth 2018-2023 (\$ Millions)
- Figure 63. Middle East & Africa Three Phase Motor Soft Starter Sales Market Share by Country in 2022
- Figure 64. Middle East & Africa Three Phase Motor Soft Starter Revenue Market Share by Country in 2022
- Figure 65. Middle East & Africa Three Phase Motor Soft Starter Sales Market Share by Type (2018-2023)
- Figure 66. Middle East & Africa Three Phase Motor Soft Starter Sales Market Share by Application (2018-2023)
- Figure 67. Egypt Three Phase Motor Soft Starter Revenue Growth 2018-2023 (\$



Millions)

Figure 68. South Africa Three Phase Motor Soft Starter Revenue Growth 2018-2023 (\$ Millions)

Figure 69. Israel Three Phase Motor Soft Starter Revenue Growth 2018-2023 (\$ Millions)

Figure 70. Turkey Three Phase Motor Soft Starter Revenue Growth 2018-2023 (\$ Millions)

Figure 71. GCC Country Three Phase Motor Soft Starter Revenue Growth 2018-2023 (\$ Millions)

Figure 72. Manufacturing Cost Structure Analysis of Three Phase Motor Soft Starter in 2022

Figure 73. Manufacturing Process Analysis of Three Phase Motor Soft Starter

Figure 74. Industry Chain Structure of Three Phase Motor Soft Starter

Figure 75. Channels of Distribution

Figure 76. Global Three Phase Motor Soft Starter Sales Market Forecast by Region (2024-2029)

Figure 77. Global Three Phase Motor Soft Starter Revenue Market Share Forecast by Region (2024-2029)

Figure 78. Global Three Phase Motor Soft Starter Sales Market Share Forecast by Type (2024-2029)

Figure 79. Global Three Phase Motor Soft Starter Revenue Market Share Forecast by Type (2024-2029)

Figure 80. Global Three Phase Motor Soft Starter Sales Market Share Forecast by Application (2024-2029)

Figure 81. Global Three Phase Motor Soft Starter Revenue Market Share Forecast by Application (2024-2029)



I would like to order

Product name: Global Three Phase Motor Soft Starter Market Growth 2023-2029

Product link: https://marketpublishers.com/r/G6E2FCB6A2AEEN.html

Price: US\$ 3,660.00 (Single User License / Electronic Delivery)

If you want to order Corporate License or Hard Copy, please, contact our Customer

Service:

info@marketpublishers.com

Payment

To pay by Credit Card (Visa, MasterCard, American Express, PayPal), please, click button on product page https://marketpublishers.com/r/G6E2FCB6A2AEEN.html

To pay by Wire Transfer, please, fill in your contact details in the form below:

| First name: | |
|---------------|---------------------------|
| Last name: | |
| Email: | |
| Company: | |
| Address: | |
| City: | |
| Zip code: | |
| Country: | |
| Tel: | |
| Fax: | |
| Your message: | |
| | |
| | |
| | |
| | **All fields are required |
| | Custumer signature |
| | |
| | |

To place an order via fax simply print this form, fill in the information below and fax the completed form to +44 20 7900 3970

& Conditions at https://marketpublishers.com/docs/terms.html

Please, note that by ordering from marketpublishers.com you are agreeing to our Terms