

# Global Three-phase Intelligent Circuit Breaker Market Growth 2023-2029

https://marketpublishers.com/r/GB8C8F6A23BBEN.html

Date: November 2023

Pages: 133

Price: US\$ 3,660.00 (Single User License)

ID: GB8C8F6A23BBEN

# **Abstracts**

The report requires updating with new data and is sent in 48 hours after order is placed.

According to our LPI (LP Information) latest study, the global Three-phase Intelligent Circuit Breaker market size was valued at US\$ million in 2022. With growing demand in downstream market, the Three-phase Intelligent Circuit Breaker is forecast to a readjusted size of US\$ million by 2029 with a CAGR of % during review period.

The research report highlights the growth potential of the global Three-phase Intelligent Circuit Breaker market. Three-phase Intelligent Circuit Breaker are expected to show stable growth in the future market. However, product differentiation, reducing costs, and supply chain optimization remain crucial for the widespread adoption of Three-phase Intelligent Circuit Breaker. Market players need to invest in research and development, forge strategic partnerships, and align their offerings with evolving consumer preferences to capitalize on the immense opportunities presented by the Three-phase Intelligent Circuit Breaker market.

A three-phase smart circuit breaker is an electrical device used to disconnect or connect three-phase circuits to protect electrical equipment, personnel and power systems from damage by overload currents and short-circuit currents.

#### Key Features:

The report on Three-phase Intelligent Circuit Breaker market reflects various aspects and provide valuable insights into the industry.

Market Size and Growth: The research report provide an overview of the current size



and growth of the Three-phase Intelligent Circuit Breaker market. It may include historical data, market segmentation by Type (e.g., High Pressure, Low Pressure), and regional breakdowns.

Market Drivers and Challenges: The report can identify and analyse the factors driving the growth of the Three-phase Intelligent Circuit Breaker market, such as government regulations, environmental concerns, technological advancements, and changing consumer preferences. It can also highlight the challenges faced by the industry, including infrastructure limitations, range anxiety, and high upfront costs.

Competitive Landscape: The research report provides analysis of the competitive landscape within the Three-phase Intelligent Circuit Breaker market. It includes profiles of key players, their market share, strategies, and product offerings. The report can also highlight emerging players and their potential impact on the market.

Technological Developments: The research report can delve into the latest technological developments in the Three-phase Intelligent Circuit Breaker industry. This include advancements in Three-phase Intelligent Circuit Breaker technology, Three-phase Intelligent Circuit Breaker new entrants, Three-phase Intelligent Circuit Breaker new investment, and other innovations that are shaping the future of Three-phase Intelligent Circuit Breaker.

Downstream Procumbent Preference: The report can shed light on customer procumbent behaviour and adoption trends in the Three-phase Intelligent Circuit Breaker market. It includes factors influencing customer 'purchasing decisions, preferences for Three-phase Intelligent Circuit Breaker product.

Government Policies and Incentives: The research report analyse the impact of government policies and incentives on the Three-phase Intelligent Circuit Breaker market. This may include an assessment of regulatory frameworks, subsidies, tax incentives, and other measures aimed at promoting Three-phase Intelligent Circuit Breaker market. The report also evaluates the effectiveness of these policies in driving market growth.

Environmental Impact and Sustainability: The research report assess the environmental impact and sustainability aspects of the Three-phase Intelligent Circuit Breaker market.

Market Forecasts and Future Outlook: Based on the analysis conducted, the research report provide market forecasts and outlook for the Three-phase Intelligent Circuit



Breaker industry. This includes projections of market size, growth rates, regional trends, and predictions on technological advancements and policy developments.

Recommendations and Opportunities: The report conclude with recommendations for industry stakeholders, policymakers, and investors. It highlights potential opportunities for market players to capitalize on emerging trends, overcome challenges, and contribute to the growth and development of the Three-phase Intelligent Circuit Breaker market.

#### Market Segmentation:

Three-phase Intelligent Circuit Breaker market is split by Type and by Application. For the period 2018-2029, the growth among segments provides accurate calculations and forecasts for consumption value by Type, and by Application in terms of volume and

value.

Segmentation by type

High Pressure

Low Pressure

Segmentation by application

Household Use

Commercial Use

This report also splits the market by region:

Americas

**United States** 

Canada

Mexico

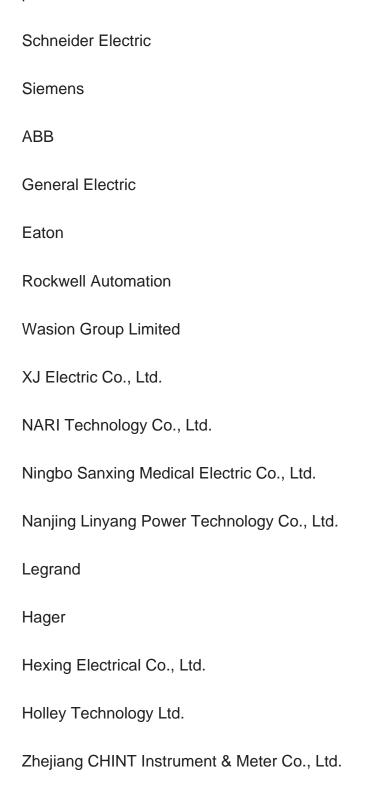


	Brazil	
APAC		
	China	
	Japan	
	Korea	
	Southeast Asia	
	India	
	Australia	
Europe		
	Germany	
	France	
	UK	
	Italy	
	Russia	
Middle East & Africa		
	Egypt	
	South Africa	
	Israel	
	Turkey	



#### **GCC** Countries

The below companies that are profiled have been selected based on inputs gathered from primary experts and analyzing the company's coverage, product portfolio, its market penetration.





# Shandong Lichuang Science and Technology Co., Ltd.

Key Questions Addressed in this Report

What is the 10-year outlook for the global Three-phase Intelligent Circuit Breaker market?

What factors are driving Three-phase Intelligent Circuit Breaker market growth, globally and by region?

Which technologies are poised for the fastest growth by market and region?

How do Three-phase Intelligent Circuit Breaker market opportunities vary by end market size?

How does Three-phase Intelligent Circuit Breaker break out type, application?



## **Contents**

The report requires updating with new data and is sent in 48 hours after order is placed.

According to our LPI (LP Information) latest study, the global Three-phase Intelligent Circuit Breaker market size was valued at US\$ million in 2022. With growing demand in downstream market, the Three-phase Intelligent Circuit Breaker is forecast to a readjusted size of US\$ million by 2029 with a CAGR of % during review period.

The research report highlights the growth potential of the global Three-phase Intelligent Circuit Breaker market. Three-phase Intelligent Circuit Breaker are expected to show stable growth in the future market. However, product differentiation, reducing costs, and supply chain optimization remain crucial for the widespread adoption of Three-phase Intelligent Circuit Breaker. Market players need to invest in research and development, forge strategic partnerships, and align their offerings with evolving consumer preferences to capitalize on the immense opportunities presented by the Three-phase Intelligent Circuit Breaker market.

A three-phase smart circuit breaker is an electrical device used to disconnect or connect three-phase circuits to protect electrical equipment, personnel and power systems from damage by overload currents and short-circuit currents.

#### Key Features:

The report on Three-phase Intelligent Circuit Breaker market reflects various aspects and provide valuable insights into the industry.

Market Size and Growth: The research report provide an overview of the current size and growth of the Three-phase Intelligent Circuit Breaker market. It may include historical data, market segmentation by Type (e.g., High Pressure, Low Pressure), and regional breakdowns.

Market Drivers and Challenges: The report can identify and analyse the factors driving the growth of the Three-phase Intelligent Circuit Breaker market, such as government regulations, environmental concerns, technological advancements, and changing consumer preferences. It can also highlight the challenges faced by the industry, including infrastructure limitations, range anxiety, and high upfront costs.



Competitive Landscape: The research report provides analysis of the competitive landscape within the Three-phase Intelligent Circuit Breaker market. It includes profiles of key players, their market share, strategies, and product offerings. The report can also highlight emerging players and their potential impact on the market.

Technological Developments: The research report can delve into the latest technological developments in the Three-phase Intelligent Circuit Breaker industry. This include advancements in Three-phase Intelligent Circuit Breaker technology, Three-phase Intelligent Circuit Breaker new entrants, Three-phase Intelligent Circuit Breaker new investment, and other innovations that are shaping the future of Three-phase Intelligent Circuit Breaker.

Downstream Procumbent Preference: The report can shed light on customer procumbent behaviour and adoption trends in the Three-phase Intelligent Circuit Breaker market. It includes factors influencing customer 'purchasing decisions, preferences for Three-phase Intelligent Circuit Breaker product.

Government Policies and Incentives: The research report analyse the impact of government policies and incentives on the Three-phase Intelligent Circuit Breaker market. This may include an assessment of regulatory frameworks, subsidies, tax incentives, and other measures aimed at promoting Three-phase Intelligent Circuit Breaker market. The report also evaluates the effectiveness of these policies in driving market growth.

Environmental Impact and Sustainability: The research report assess the environmental impact and sustainability aspects of the Three-phase Intelligent Circuit Breaker market.

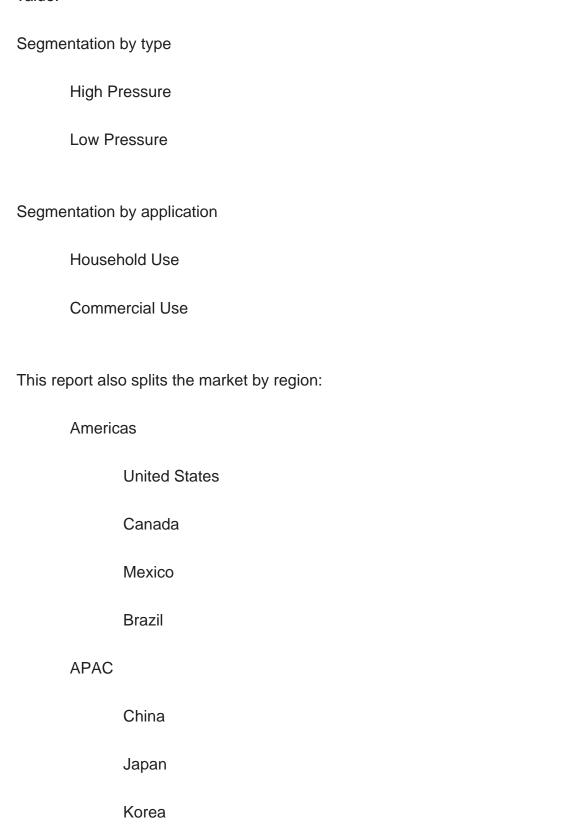
Market Forecasts and Future Outlook: Based on the analysis conducted, the research report provide market forecasts and outlook for the Three-phase Intelligent Circuit Breaker industry. This includes projections of market size, growth rates, regional trends, and predictions on technological advancements and policy developments.

Recommendations and Opportunities: The report conclude with recommendations for industry stakeholders, policymakers, and investors. It highlights potential opportunities for market players to capitalize on emerging trends, overcome challenges, and contribute to the growth and development of the Three-phase Intelligent Circuit Breaker market.


#### Market Segmentation:



Three-phase Intelligent Circuit Breaker market is split by Type and by Application. For the period 2018-2029, the growth among segments provides accurate calculations and forecasts for consumption value by Type, and by Application in terms of volume and value.







The below companies that are profiled have been selected based on inputs gathered from primary experts and analyzing the company's coverage, product portfolio, its market penetration.

Schneider Electric

Siemens



	ABB		
	General Electric		
	Eaton		
	Rockwell Automation		
	Wasion Group Limited		
	XJ Electric Co., Ltd.		
	NARI Technology Co., Ltd.		
	Ningbo Sanxing Medical Electric Co., Ltd.		
	Nanjing Linyang Power Technology Co., Ltd.		
	Legrand		
	Hager		
	Hexing Electrical Co., Ltd.		
	Holley Technology Ltd.		
	Zhejiang CHINT Instrument & Meter Co., Ltd.		
	Shandong Lichuang Science and Technology Co., Ltd.		
Qı	Questions Addressed in this Report		

What factors are driving Three-phase Intelligent Circuit Breaker market growth, globally and by region?

What is the 10-year outlook for the global Three-phase Intelligent Circuit Breaker

Key

market?



Which technologies are poised for the fastest growth by market and region?

How do Three-phase Intelligent Circuit Breaker market opportunities vary by end market size?

How does Three-phase Intelligent Circuit Breaker break out type, application?



## **List Of Tables**

#### LIST OF TABLES

- Table 1. Three-phase Intelligent Circuit Breaker Annual Sales CAGR by Geographic Region (2018, 2022 & 2029) & (\$ millions)
- Table 2. Three-phase Intelligent Circuit Breaker Annual Sales CAGR by Country/Region (2018, 2022 & 2029) & (\$ millions)
- Table 3. Major Players of High Pressure
- Table 4. Major Players of Low Pressure
- Table 5. Global Three-phase Intelligent Circuit Breaker Sales by Type (2018-2023) & (K Units)
- Table 6. Global Three-phase Intelligent Circuit Breaker Sales Market Share by Type (2018-2023)
- Table 7. Global Three-phase Intelligent Circuit Breaker Revenue by Type (2018-2023) & (\$ million)
- Table 8. Global Three-phase Intelligent Circuit Breaker Revenue Market Share by Type (2018-2023)
- Table 9. Global Three-phase Intelligent Circuit Breaker Sale Price by Type (2018-2023) & (US\$/Unit)
- Table 10. Global Three-phase Intelligent Circuit Breaker Sales by Application (2018-2023) & (K Units)
- Table 11. Global Three-phase Intelligent Circuit Breaker Sales Market Share by Application (2018-2023)
- Table 12. Global Three-phase Intelligent Circuit Breaker Revenue by Application (2018-2023)
- Table 13. Global Three-phase Intelligent Circuit Breaker Revenue Market Share by Application (2018-2023)
- Table 14. Global Three-phase Intelligent Circuit Breaker Sale Price by Application (2018-2023) & (US\$/Unit)
- Table 15. Global Three-phase Intelligent Circuit Breaker Sales by Company (2018-2023) & (K Units)
- Table 16. Global Three-phase Intelligent Circuit Breaker Sales Market Share by Company (2018-2023)
- Table 17. Global Three-phase Intelligent Circuit Breaker Revenue by Company (2018-2023) (\$ Millions)
- Table 18. Global Three-phase Intelligent Circuit Breaker Revenue Market Share by Company (2018-2023)
- Table 19. Global Three-phase Intelligent Circuit Breaker Sale Price by Company



(2018-2023) & (US\$/Unit)

Table 20. Key Manufacturers Three-phase Intelligent Circuit Breaker Producing Area Distribution and Sales Area

Table 21. Players Three-phase Intelligent Circuit Breaker Products Offered

Table 22. Three-phase Intelligent Circuit Breaker Concentration Ratio (CR3, CR5 and CR10) & (2018-2023)

Table 23. New Products and Potential Entrants

Table 24. Mergers & Acquisitions, Expansion

Table 25. Global Three-phase Intelligent Circuit Breaker Sales by Geographic Region (2018-2023) & (K Units)

Table 26. Global Three-phase Intelligent Circuit Breaker Sales Market Share Geographic Region (2018-2023)

Table 27. Global Three-phase Intelligent Circuit Breaker Revenue by Geographic Region (2018-2023) & (\$ millions)

Table 28. Global Three-phase Intelligent Circuit Breaker Revenue Market Share by Geographic Region (2018-2023)

Table 29. Global Three-phase Intelligent Circuit Breaker Sales by Country/Region (2018-2023) & (K Units)

Table 30. Global Three-phase Intelligent Circuit Breaker Sales Market Share by Country/Region (2018-2023)

Table 31. Global Three-phase Intelligent Circuit Breaker Revenue by Country/Region (2018-2023) & (\$ millions)

Table 32. Global Three-phase Intelligent Circuit Breaker Revenue Market Share by Country/Region (2018-2023)

Table 33. Americas Three-phase Intelligent Circuit Breaker Sales by Country (2018-2023) & (K Units)

Table 34. Americas Three-phase Intelligent Circuit Breaker Sales Market Share by Country (2018-2023)

Table 35. Americas Three-phase Intelligent Circuit Breaker Revenue by Country (2018-2023) & (\$ Millions)

Table 36. Americas Three-phase Intelligent Circuit Breaker Revenue Market Share by Country (2018-2023)

Table 37. Americas Three-phase Intelligent Circuit Breaker Sales by Type (2018-2023) & (K Units)

Table 38. Americas Three-phase Intelligent Circuit Breaker Sales by Application (2018-2023) & (K Units)

Table 39. APAC Three-phase Intelligent Circuit Breaker Sales by Region (2018-2023) & (K Units)

Table 40. APAC Three-phase Intelligent Circuit Breaker Sales Market Share by Region



(2018-2023)

Table 41. APAC Three-phase Intelligent Circuit Breaker Revenue by Region (2018-2023) & (\$ Millions)

Table 42. APAC Three-phase Intelligent Circuit Breaker Revenue Market Share by Region (2018-2023)

Table 43. APAC Three-phase Intelligent Circuit Breaker Sales by Type (2018-2023) & (K Units)

Table 44. APAC Three-phase Intelligent Circuit Breaker Sales by Application (2018-2023) & (K Units)

Table 45. Europe Three-phase Intelligent Circuit Breaker Sales by Country (2018-2023) & (K Units)

Table 46. Europe Three-phase Intelligent Circuit Breaker Sales Market Share by Country (2018-2023)

Table 47. Europe Three-phase Intelligent Circuit Breaker Revenue by Country (2018-2023) & (\$ Millions)

Table 48. Europe Three-phase Intelligent Circuit Breaker Revenue Market Share by Country (2018-2023)

Table 49. Europe Three-phase Intelligent Circuit Breaker Sales by Type (2018-2023) & (K Units)

Table 50. Europe Three-phase Intelligent Circuit Breaker Sales by Application (2018-2023) & (K Units)

Table 51. Middle East & Africa Three-phase Intelligent Circuit Breaker Sales by Country (2018-2023) & (K Units)

Table 52. Middle East & Africa Three-phase Intelligent Circuit Breaker Sales Market Share by Country (2018-2023)

Table 53. Middle East & Africa Three-phase Intelligent Circuit Breaker Revenue by Country (2018-2023) & (\$ Millions)

Table 54. Middle East & Africa Three-phase Intelligent Circuit Breaker Revenue Market Share by Country (2018-2023)

Table 55. Middle East & Africa Three-phase Intelligent Circuit Breaker Sales by Type (2018-2023) & (K Units)

Table 56. Middle East & Africa Three-phase Intelligent Circuit Breaker Sales by Application (2018-2023) & (K Units)

Table 57. Key Market Drivers & Growth Opportunities of Three-phase Intelligent Circuit Breaker

Table 58. Key Market Challenges & Risks of Three-phase Intelligent Circuit Breaker

Table 59. Key Industry Trends of Three-phase Intelligent Circuit Breaker

Table 60. Three-phase Intelligent Circuit Breaker Raw Material

Table 61. Key Suppliers of Raw Materials



- Table 62. Three-phase Intelligent Circuit Breaker Distributors List
- Table 63. Three-phase Intelligent Circuit Breaker Customer List
- Table 64. Global Three-phase Intelligent Circuit Breaker Sales Forecast by Region (2024-2029) & (K Units)
- Table 65. Global Three-phase Intelligent Circuit Breaker Revenue Forecast by Region (2024-2029) & (\$ millions)
- Table 66. Americas Three-phase Intelligent Circuit Breaker Sales Forecast by Country (2024-2029) & (K Units)
- Table 67. Americas Three-phase Intelligent Circuit Breaker Revenue Forecast by Country (2024-2029) & (\$ millions)
- Table 68. APAC Three-phase Intelligent Circuit Breaker Sales Forecast by Region (2024-2029) & (K Units)
- Table 69. APAC Three-phase Intelligent Circuit Breaker Revenue Forecast by Region (2024-2029) & (\$ millions)
- Table 70. Europe Three-phase Intelligent Circuit Breaker Sales Forecast by Country (2024-2029) & (K Units)
- Table 71. Europe Three-phase Intelligent Circuit Breaker Revenue Forecast by Country (2024-2029) & (\$ millions)
- Table 72. Middle East & Africa Three-phase Intelligent Circuit Breaker Sales Forecast by Country (2024-2029) & (K Units)
- Table 73. Middle East & Africa Three-phase Intelligent Circuit Breaker Revenue Forecast by Country (2024-2029) & (\$ millions)
- Table 74. Global Three-phase Intelligent Circuit Breaker Sales Forecast by Type (2024-2029) & (K Units)
- Table 75. Global Three-phase Intelligent Circuit Breaker Revenue Forecast by Type (2024-2029) & (\$ Millions)
- Table 76. Global Three-phase Intelligent Circuit Breaker Sales Forecast by Application (2024-2029) & (K Units)
- Table 77. Global Three-phase Intelligent Circuit Breaker Revenue Forecast by Application (2024-2029) & (\$ Millions)
- Table 78. Schneider Electric Basic Information, Three-phase Intelligent Circuit Breaker Manufacturing Base, Sales Area and Its Competitors
- Table 79. Schneider Electric Three-phase Intelligent Circuit Breaker Product Portfolios and Specifications
- Table 80. Schneider Electric Three-phase Intelligent Circuit Breaker Sales (K Units),
- Revenue (\$ Million), Price (US\$/Unit) and Gross Margin (2018-2023)
- Table 81. Schneider Electric Main Business
- Table 82. Schneider Electric Latest Developments
- Table 83. Siemens Basic Information, Three-phase Intelligent Circuit Breaker



Manufacturing Base, Sales Area and Its Competitors

Table 84. Siemens Three-phase Intelligent Circuit Breaker Product Portfolios and Specifications

Table 85. Siemens Three-phase Intelligent Circuit Breaker Sales (K Units), Revenue (\$ Million), Price (US\$/Unit) and Gross Margin (2018-2023)

Table 86. Siemens Main Business

Table 87. Siemens Latest Developments

Table 88. ABB Basic Information, Three-phase Intelligent Circuit Breaker Manufacturing Base, Sales Area and Its Competitors

Table 89. ABB Three-phase Intelligent Circuit Breaker Product Portfolios and Specifications

Table 90. ABB Three-phase Intelligent Circuit Breaker Sales (K Units), Revenue (\$ Million), Price (US\$/Unit) and Gross Margin (2018-2023)

Table 91. ABB Main Business

Table 92. ABB Latest Developments

Table 93. General Electric Basic Information, Three-phase Intelligent Circuit Breaker Manufacturing Base, Sales Area and Its Competitors

Table 94. General Electric Three-phase Intelligent Circuit Breaker Product Portfolios and Specifications

Table 95. General Electric Three-phase Intelligent Circuit Breaker Sales (K Units),

Revenue (\$ Million), Price (US\$/Unit) and Gross Margin (2018-2023)

Table 96. General Electric Main Business

Table 97. General Electric Latest Developments

Table 98. Eaton Basic Information, Three-phase Intelligent Circuit Breaker

Manufacturing Base, Sales Area and Its Competitors

Table 99. Eaton Three-phase Intelligent Circuit Breaker Product Portfolios and Specifications

Table 100. Eaton Three-phase Intelligent Circuit Breaker Sales (K Units), Revenue (\$ Million), Price (US\$/Unit) and Gross Margin (2018-2023)

Table 101. Eaton Main Business

Table 102. Eaton Latest Developments

Table 103. Rockwell Automation Basic Information, Three-phase Intelligent Circuit Breaker Manufacturing Base, Sales Area and Its Competitors

Table 104. Rockwell Automation Three-phase Intelligent Circuit Breaker Product Portfolios and Specifications

Table 105. Rockwell Automation Three-phase Intelligent Circuit Breaker Sales (K Units),

Revenue (\$ Million), Price (US\$/Unit) and Gross Margin (2018-2023)

Table 106. Rockwell Automation Main Business

Table 107. Rockwell Automation Latest Developments



Table 108. Wasion Group Limited Basic Information, Three-phase Intelligent Circuit Breaker Manufacturing Base, Sales Area and Its Competitors

Table 109. Wasion Group Limited Three-phase Intelligent Circuit Breaker Product Portfolios and Specifications

Table 110. Wasion Group Limited Three-phase Intelligent Circuit Breaker Sales (K Units), Revenue (\$ Million), Price (US\$/Unit) and Gross Margin (2018-2023)

Table 111. Wasion Group Limited Main Business

Table 112. Wasion Group Limited Latest Developments

Table 113. XJ Electric Co., Ltd. Basic Information, Three-phase Intelligent Circuit Breaker Manufacturing Base, Sales Area and Its Competitors

Table 114. XJ Electric Co., Ltd. Three-phase Intelligent Circuit Breaker Product Portfolios and Specifications

Table 115. XJ Electric Co., Ltd. Three-phase Intelligent Circuit Breaker Sales (K Units), Revenue (\$ Million), Price (US\$/Unit) and Gross Margin (2018-2023)

Table 116. XJ Electric Co., Ltd. Main Business

Table 117. XJ Electric Co., Ltd. Latest Developments

Table 118. NARI Technology Co., Ltd. Basic Information, Three-phase Intelligent Circuit Breaker Manufacturing Base, Sales Area and Its Competitors

Table 119. NARI Technology Co., Ltd. Three-phase Intelligent Circuit Breaker Product Portfolios and Specifications

Table 120. NARI Technology Co., Ltd. Three-phase Intelligent Circuit Breaker Sales (K Units), Revenue (\$ Million), Price (US\$/Unit) and Gross Margin (2018-2023)

Table 121. NARI Technology Co., Ltd. Main Business

Table 122. NARI Technology Co., Ltd. Latest Developments

Table 123. Ningbo Sanxing Medical Electric Co., Ltd. Basic Information, Three-phase Intelligent Circuit Breaker Manufacturing Base, Sales Area and Its Competitors

Table 124. Ningbo Sanxing Medical Electric Co., Ltd. Three-phase Intelligent Circuit Breaker Product Portfolios and Specifications

Table 125. Ningbo Sanxing Medical Electric Co., Ltd. Three-phase Intelligent Circuit Breaker Sales (K Units), Revenue (\$ Million), Price (US\$/Unit) and Gross Margin (2018-2023)

Table 126. Ningbo Sanxing Medical Electric Co., Ltd. Main Business

Table 127. Ningbo Sanxing Medical Electric Co., Ltd. Latest Developments

Table 128. Nanjing Linyang Power Technology Co., Ltd. Basic Information, Threephase Intelligent Circuit Breaker Manufacturing Base, Sales Area and Its Competitors

Table 129. Nanjing Linyang Power Technology Co., Ltd. Three-phase Intelligent Circuit Breaker Product Portfolios and Specifications

Table 130. Nanjing Linyang Power Technology Co., Ltd. Three-phase Intelligent Circuit Breaker Sales (K Units), Revenue (\$ Million), Price (US\$/Unit) and Gross Margin



(2018-2023)

Table 131. Nanjing Linyang Power Technology Co., Ltd. Main Business

Table 132. Nanjing Linyang Power Technology Co., Ltd. Latest Developments

Table 133. Legrand Basic Information, Three-phase Intelligent Circuit Breaker

Manufacturing Base, Sales Area and Its Competitors

Table 134. Legrand Three-phase Intelligent Circuit Breaker Product Portfolios and Specifications

Table 135. Legrand Three-phase Intelligent Circuit Breaker Sales (K Units), Revenue (\$ Million), Price (US\$/Unit) and Gross Margin (2018-2023)

Table 136. Legrand Main Business

Table 137. Legrand Latest Developments

Table 138. Hager Basic Information, Three-phase Intelligent Circuit Breaker

Manufacturing Base, Sales Area and Its Competitors

Table 139. Hager Three-phase Intelligent Circuit Breaker Product Portfolios and Specifications

Table 140. Hager Three-phase Intelligent Circuit Breaker Sales (K Units), Revenue (\$ Million), Price (US\$/Unit) and Gross Margin (2018-2023)

Table 141. Hager Main Business

Table 142. Hager Latest Developments

Table 143. Hexing Electrical Co., Ltd. Basic Information, Three-phase Intelligent Circuit Breaker Manufacturing Base, Sales Area and Its Competitors

Table 144. Hexing Electrical Co., Ltd. Three-phase Intelligent Circuit Breaker Product Portfolios and Specifications

Table 145. Hexing Electrical Co., Ltd. Three-phase Intelligent Circuit Breaker Sales (K Units), Revenue (\$ Million), Price (US\$/Unit) and Gross Margin (2018-2023)

Table 146. Hexing Electrical Co., Ltd. Main Business

Table 147. Hexing Electrical Co., Ltd. Latest Developments

Table 148. Holley Technology Ltd. Basic Information, Three-phase Intelligent Circuit Breaker Manufacturing Base, Sales Area and Its Competitors

Table 149. Holley Technology Ltd. Three-phase Intelligent Circuit Breaker Product Portfolios and Specifications

Table 150. Holley Technology Ltd. Three-phase Intelligent Circuit Breaker Sales (K Units), Revenue (\$ Million), Price (US\$/Unit) and Gross Margin (2018-2023)

Table 151. Holley Technology Ltd. Main Business

Table 152. Holley Technology Ltd. Latest Developments

Table 153. Zhejiang CHINT Instrument & Meter Co., Ltd. Basic Information, Three-phase Intelligent Circuit Breaker Manufacturing Base, Sales Area and Its Competitors Table 154. Zhejiang CHINT Instrument & Meter Co., Ltd. Three-phase Intelligent Circuit Breaker Product Portfolios and Specifications



Table 155. Zhejiang CHINT Instrument & Meter Co., Ltd. Three-phase Intelligent Circuit Breaker Sales (K Units), Revenue (\$ Million), Price (US\$/Unit) and Gross Margin (2018-2023)

Table 156. Zhejiang CHINT Instrument & Meter Co., Ltd. Main Business

Table 157. Zhejiang CHINT Instrument & Meter Co., Ltd. Latest Developments

Table 158. Shandong Lichuang Science and Technology Co., Ltd. Basic Information,

Three-phase Intelligent Circuit Breaker Manufacturing Base, Sales Area and Its Competitors

Table 159. Shandong Lichuang Science and Technology Co., Ltd. Three-phase Intelligent Circuit Breaker Product Portfolios and Specifications

Table 160. Shandong Lichuang Science and Technology Co., Ltd. Three-phase Intelligent Circuit Breaker Sales (K Units), Revenue (\$ Million), Price (US\$/Unit) and Gross Margin (2018-2023)

Table 161. Shandong Lichuang Science and Technology Co., Ltd. Main Business

Table 162. Shandong Lichuang Science and Technology Co., Ltd. Latest Developments



# **List Of Figures**

#### LIST OF FIGURES

- Figure 1. Picture of Three-phase Intelligent Circuit Breaker
- Figure 2. Three-phase Intelligent Circuit Breaker Report Years Considered
- Figure 3. Research Objectives
- Figure 4. Research Methodology
- Figure 5. Research Process and Data Source
- Figure 6. Global Three-phase Intelligent Circuit Breaker Sales Growth Rate 2018-2029 (K Units)
- Figure 7. Global Three-phase Intelligent Circuit Breaker Revenue Growth Rate 2018-2029 (\$ Millions)
- Figure 8. Three-phase Intelligent Circuit Breaker Sales by Region (2018, 2022 & 2029) & (\$ Millions)
- Figure 9. Product Picture of High Pressure
- Figure 10. Product Picture of Low Pressure
- Figure 11. Global Three-phase Intelligent Circuit Breaker Sales Market Share by Type in 2022
- Figure 12. Global Three-phase Intelligent Circuit Breaker Revenue Market Share by Type (2018-2023)
- Figure 13. Three-phase Intelligent Circuit Breaker Consumed in Household Use
- Figure 14. Global Three-phase Intelligent Circuit Breaker Market: Household Use (2018-2023) & (K Units)
- Figure 15. Three-phase Intelligent Circuit Breaker Consumed in Commercial Use
- Figure 16. Global Three-phase Intelligent Circuit Breaker Market: Commercial Use (2018-2023) & (K Units)
- Figure 17. Global Three-phase Intelligent Circuit Breaker Sales Market Share by Application (2022)
- Figure 18. Global Three-phase Intelligent Circuit Breaker Revenue Market Share by Application in 2022
- Figure 19. Three-phase Intelligent Circuit Breaker Sales Market by Company in 2022 (K Units)
- Figure 20. Global Three-phase Intelligent Circuit Breaker Sales Market Share by Company in 2022
- Figure 21. Three-phase Intelligent Circuit Breaker Revenue Market by Company in 2022 (\$ Million)
- Figure 22. Global Three-phase Intelligent Circuit Breaker Revenue Market Share by Company in 2022



- Figure 23. Global Three-phase Intelligent Circuit Breaker Sales Market Share by Geographic Region (2018-2023)
- Figure 24. Global Three-phase Intelligent Circuit Breaker Revenue Market Share by Geographic Region in 2022
- Figure 25. Americas Three-phase Intelligent Circuit Breaker Sales 2018-2023 (K Units)
- Figure 26. Americas Three-phase Intelligent Circuit Breaker Revenue 2018-2023 (\$ Millions)
- Figure 27. APAC Three-phase Intelligent Circuit Breaker Sales 2018-2023 (K Units)
- Figure 28. APAC Three-phase Intelligent Circuit Breaker Revenue 2018-2023 (\$ Millions)
- Figure 29. Europe Three-phase Intelligent Circuit Breaker Sales 2018-2023 (K Units)
- Figure 30. Europe Three-phase Intelligent Circuit Breaker Revenue 2018-2023 (\$ Millions)
- Figure 31. Middle East & Africa Three-phase Intelligent Circuit Breaker Sales 2018-2023 (K Units)
- Figure 32. Middle East & Africa Three-phase Intelligent Circuit Breaker Revenue 2018-2023 (\$ Millions)
- Figure 33. Americas Three-phase Intelligent Circuit Breaker Sales Market Share by Country in 2022
- Figure 34. Americas Three-phase Intelligent Circuit Breaker Revenue Market Share by Country in 2022
- Figure 35. Americas Three-phase Intelligent Circuit Breaker Sales Market Share by Type (2018-2023)
- Figure 36. Americas Three-phase Intelligent Circuit Breaker Sales Market Share by Application (2018-2023)
- Figure 37. United States Three-phase Intelligent Circuit Breaker Revenue Growth 2018-2023 (\$ Millions)
- Figure 38. Canada Three-phase Intelligent Circuit Breaker Revenue Growth 2018-2023 (\$ Millions)
- Figure 39. Mexico Three-phase Intelligent Circuit Breaker Revenue Growth 2018-2023 (\$ Millions)
- Figure 40. Brazil Three-phase Intelligent Circuit Breaker Revenue Growth 2018-2023 (\$ Millions)
- Figure 41. APAC Three-phase Intelligent Circuit Breaker Sales Market Share by Region in 2022
- Figure 42. APAC Three-phase Intelligent Circuit Breaker Revenue Market Share by Regions in 2022
- Figure 43. APAC Three-phase Intelligent Circuit Breaker Sales Market Share by Type (2018-2023)



- Figure 44. APAC Three-phase Intelligent Circuit Breaker Sales Market Share by Application (2018-2023)
- Figure 45. China Three-phase Intelligent Circuit Breaker Revenue Growth 2018-2023 (\$ Millions)
- Figure 46. Japan Three-phase Intelligent Circuit Breaker Revenue Growth 2018-2023 (\$ Millions)
- Figure 47. South Korea Three-phase Intelligent Circuit Breaker Revenue Growth 2018-2023 (\$ Millions)
- Figure 48. Southeast Asia Three-phase Intelligent Circuit Breaker Revenue Growth 2018-2023 (\$ Millions)
- Figure 49. India Three-phase Intelligent Circuit Breaker Revenue Growth 2018-2023 (\$ Millions)
- Figure 50. Australia Three-phase Intelligent Circuit Breaker Revenue Growth 2018-2023 (\$ Millions)
- Figure 51. China Taiwan Three-phase Intelligent Circuit Breaker Revenue Growth 2018-2023 (\$ Millions)
- Figure 52. Europe Three-phase Intelligent Circuit Breaker Sales Market Share by Country in 2022
- Figure 53. Europe Three-phase Intelligent Circuit Breaker Revenue Market Share by Country in 2022
- Figure 54. Europe Three-phase Intelligent Circuit Breaker Sales Market Share by Type (2018-2023)
- Figure 55. Europe Three-phase Intelligent Circuit Breaker Sales Market Share by Application (2018-2023)
- Figure 56. Germany Three-phase Intelligent Circuit Breaker Revenue Growth 2018-2023 (\$ Millions)
- Figure 57. France Three-phase Intelligent Circuit Breaker Revenue Growth 2018-2023 (\$ Millions)
- Figure 58. UK Three-phase Intelligent Circuit Breaker Revenue Growth 2018-2023 (\$ Millions)
- Figure 59. Italy Three-phase Intelligent Circuit Breaker Revenue Growth 2018-2023 (\$ Millions)
- Figure 60. Russia Three-phase Intelligent Circuit Breaker Revenue Growth 2018-2023 (\$ Millions)
- Figure 61. Middle East & Africa Three-phase Intelligent Circuit Breaker Sales Market Share by Country in 2022
- Figure 62. Middle East & Africa Three-phase Intelligent Circuit Breaker Revenue Market Share by Country in 2022
- Figure 63. Middle East & Africa Three-phase Intelligent Circuit Breaker Sales Market



Share by Type (2018-2023)

Figure 64. Middle East & Africa Three-phase Intelligent Circuit Breaker Sales Market Share by Application (2018-2023)

Figure 65. Egypt Three-phase Intelligent Circuit Breaker Revenue Growth 2018-2023 (\$ Millions)

Figure 66. South Africa Three-phase Intelligent Circuit Breaker Revenue Growth 2018-2023 (\$ Millions)

Figure 67. Israel Three-phase Intelligent Circuit Breaker Revenue Growth 2018-2023 (\$ Millions)

Figure 68. Turkey Three-phase Intelligent Circuit Breaker Revenue Growth 2018-2023 (\$ Millions)

Figure 69. GCC Country Three-phase Intelligent Circuit Breaker Revenue Growth 2018-2023 (\$ Millions)

Figure 70. Manufacturing Cost Structure Analysis of Three-phase Intelligent Circuit Breaker in 2022

Figure 71. Manufacturing Process Analysis of Three-phase Intelligent Circuit Breaker

Figure 72. Industry Chain Structure of Three-phase Intelligent Circuit Breaker

Figure 73. Channels of Distribution

Figure 74. Global Three-phase Intelligent Circuit Breaker Sales Market Forecast by Region (2024-2029)

Figure 75. Global Three-phase Intelligent Circuit Breaker Revenue Market Share Forecast by Region (2024-2029)

Figure 76. Global Three-phase Intelligent Circuit Breaker Sales Market Share Forecast by Type (2024-2029)

Figure 77. Global Three-phase Intelligent Circuit Breaker Revenue Market Share Forecast by Type (2024-2029)

Figure 78. Global Three-phase Intelligent Circuit Breaker Sales Market Share Forecast by Application (2024-2029)

Figure 79. Global Three-phase Intelligent Circuit Breaker Revenue Market Share Forecast by Application (2024-2029)



#### I would like to order

Product name: Global Three-phase Intelligent Circuit Breaker Market Growth 2023-2029

Product link: https://marketpublishers.com/r/GB8C8F6A23BBEN.html

Price: US\$ 3,660.00 (Single User License / Electronic Delivery)

If you want to order Corporate License or Hard Copy, please, contact our Customer

Service:

info@marketpublishers.com

# **Payment**

First name: Last name:

To pay by Credit Card (Visa, MasterCard, American Express, PayPal), please, click button on product page <a href="https://marketpublishers.com/r/GB8C8F6A23BBEN.html">https://marketpublishers.com/r/GB8C8F6A23BBEN.html</a>

To pay by Wire Transfer, please, fill in your contact details in the form below:

Email:	
Company:	
Address:	
City:	
Zip code:	
Country:	
Tel:	
Fax:	
Your message:	
	**All fields are required
	Custumer signature

Please, note that by ordering from marketpublishers.com you are agreeing to our Terms & Conditions at <a href="https://marketpublishers.com/docs/terms.html">https://marketpublishers.com/docs/terms.html</a>

To place an order via fax simply print this form, fill in the information below and fax the completed form to +44 20 7900 3970