

# Global Three Phase Four Wire Meter Market Growth 2023-2029

https://marketpublishers.com/r/G1DEE3CDC254EN.html

Date: October 2023

Pages: 111

Price: US\$ 3,660.00 (Single User License)

ID: G1DEE3CDC254EN

# **Abstracts**

The report requires updating with new data and is sent in 757 hours after order is placed.

According to our LPI (LP Information) latest study, the global Three Phase Four Wire Meter market size was valued at US\$ million in 2022. With growing demand in downstream market and recovery from influence of COVID-19 and the Russia-Ukraine War, the Three Phase Four Wire Meter is forecast to a readjusted size of US\$ million by 2029 with a CAGR of % during review period.

The research report highlights the growth potential of the global Three Phase Four Wire Meter market. With recovery from influence of COVID-19 and the Russia-Ukraine War, Three Phase Four Wire Meter are expected to show stable growth in the future market. However, product differentiation, reducing costs, and supply chain optimization remain crucial for the widespread adoption of Three Phase Four Wire Meter. Market players need to invest in research and development, forge strategic partnerships, and align their offerings with evolving consumer preferences to capitalize on the immense opportunities presented by the Three Phase Four Wire Meter market.

The Three Phase Four Wire Meter is an electrical measuring device used to monitor and record electricity consumption in systems with three-phase power supply. It operates by measuring the energy consumption across all three phases and the neutral wire. This type of meter is commonly used in industrial and commercial settings where heavy electrical loads are present. It accurately measures the total energy consumption of the system, allowing for effective monitoring and billing. The meter's four-wire configuration ensures accurate measurement of power flow in both directions, providing a comprehensive view of electricity usage. Overall, the Three Phase Four Wire Meter is a vital tool for managing energy consumption and ensuring efficient allocation of



#### electrical resources.

The market prospects for Three Phase Four Wire Meters are promising. With increasing industrialization and commercialization, there is a growing demand for accurate and reliable energy monitoring systems. Three-phase power supply is widely used in various sectors, including manufacturing, construction, and commercial buildings, creating a significant market for these meters. The ability to accurately measure electricity consumption across all phases and the neutral wire is essential for effective energy management and billing accuracy. Moreover, the emphasis on energy efficiency and cost reduction further drives the demand for such meters. As a result, the market potential for Three Phase Four Wire Meters is expected to remain strong in the coming years.

# Key Features:

The report on Three Phase Four Wire Meter market reflects various aspects and provide valuable insights into the industry.

Market Size and Growth: The research report provide an overview of the current size and growth of the Three Phase Four Wire Meter market. It may include historical data, market segmentation by Type (e.g., High-Voltage Meter, Low-Voltage Meter), and regional breakdowns.

Market Drivers and Challenges: The report can identify and analyse the factors driving the growth of the Three Phase Four Wire Meter market, such as government regulations, environmental concerns, technological advancements, and changing consumer preferences. It can also highlight the challenges faced by the industry, including infrastructure limitations, range anxiety, and high upfront costs.

Competitive Landscape: The research report provides analysis of the competitive landscape within the Three Phase Four Wire Meter market. It includes profiles of key players, their market share, strategies, and product offerings. The report can also highlight emerging players and their potential impact on the market.

Technological Developments: The research report can delve into the latest technological developments in the Three Phase Four Wire Meter industry. This include advancements in Three Phase Four Wire Meter technology, Three Phase Four Wire Meter new investment, and other innovations that are shaping the future of Three Phase Four Wire Meter.



Downstream Procumbent Preference: The report can shed light on customer procumbent behaviour and adoption trends in the Three Phase Four Wire Meter market. It includes factors influencing customer 'purchasing decisions, preferences for Three Phase Four Wire Meter product.

Government Policies and Incentives: The research report analyse the impact of government policies and incentives on the Three Phase Four Wire Meter market. This may include an assessment of regulatory frameworks, subsidies, tax incentives, and other measures aimed at promoting Three Phase Four Wire Meter market. The report also evaluates the effectiveness of these policies in driving market growth.

Environmental Impact and Sustainability: The research report assess the environmental impact and sustainability aspects of the Three Phase Four Wire Meter market.

Market Forecasts and Future Outlook: Based on the analysis conducted, the research report provide market forecasts and outlook for the Three Phase Four Wire Meter industry. This includes projections of market size, growth rates, regional trends, and predictions on technological advancements and policy developments.

Recommendations and Opportunities: The report conclude with recommendations for industry stakeholders, policymakers, and investors. It highlights potential opportunities for market players to capitalize on emerging trends, overcome challenges, and contribute to the growth and development of the Three Phase Four Wire Meter market.

Market Segmentation:

Three Phase Four Wire Meter market is split by Type and by Application. For the period 2018-2029, the growth among segments provides accurate calculations and forecasts for consumption value by Type, and by Application in terms of volume and value.


Segmentation by type

High-Voltage Meter

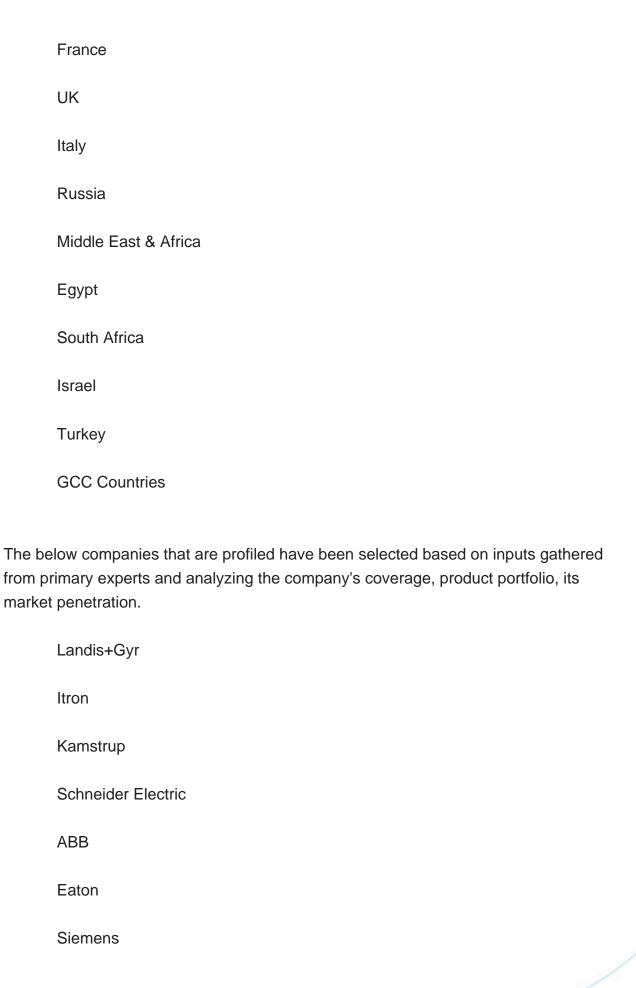
Low-Voltage Meter

Segmentation by application

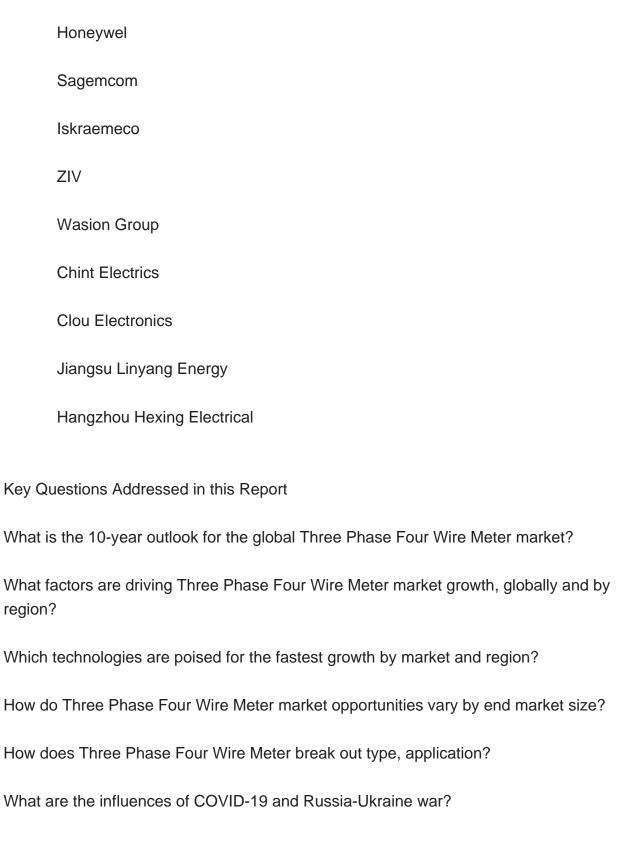














# **Contents**

#### 1 SCOPE OF THE REPORT

- 1.1 Market Introduction
- 1.2 Years Considered
- 1.3 Research Objectives
- 1.4 Market Research Methodology
- 1.5 Research Process and Data Source
- 1.6 Economic Indicators
- 1.7 Currency Considered
- 1.8 Market Estimation Caveats

#### **2 EXECUTIVE SUMMARY**

- 2.1 World Market Overview
  - 2.1.1 Global Three Phase Four Wire Meter Annual Sales 2018-2029
- 2.1.2 World Current & Future Analysis for Three Phase Four Wire Meter by Geographic Region, 2018, 2022 & 2029
- 2.1.3 World Current & Future Analysis for Three Phase Four Wire Meter by Country/Region, 2018, 2022 & 2029
- 2.2 Three Phase Four Wire Meter Segment by Type
  - 2.2.1 High-Voltage Meter
  - 2.2.2 Low-Voltage Meter
- 2.3 Three Phase Four Wire Meter Sales by Type
  - 2.3.1 Global Three Phase Four Wire Meter Sales Market Share by Type (2018-2023)
- 2.3.2 Global Three Phase Four Wire Meter Revenue and Market Share by Type (2018-2023)
- 2.3.3 Global Three Phase Four Wire Meter Sale Price by Type (2018-2023)
- 2.4 Three Phase Four Wire Meter Segment by Application
  - 2.4.1 Power System
  - 2.4.2 Transmission System
  - 2.4.3 Distribution System
  - 2.4.4 Substation System
- 2.5 Three Phase Four Wire Meter Sales by Application
- 2.5.1 Global Three Phase Four Wire Meter Sale Market Share by Application (2018-2023)
- 2.5.2 Global Three Phase Four Wire Meter Revenue and Market Share by Application (2018-2023)



2.5.3 Global Three Phase Four Wire Meter Sale Price by Application (2018-2023)

#### 3 GLOBAL THREE PHASE FOUR WIRE METER BY COMPANY

- 3.1 Global Three Phase Four Wire Meter Breakdown Data by Company
- 3.1.1 Global Three Phase Four Wire Meter Annual Sales by Company (2018-2023)
- 3.1.2 Global Three Phase Four Wire Meter Sales Market Share by Company (2018-2023)
- 3.2 Global Three Phase Four Wire Meter Annual Revenue by Company (2018-2023)
- 3.2.1 Global Three Phase Four Wire Meter Revenue by Company (2018-2023)
- 3.2.2 Global Three Phase Four Wire Meter Revenue Market Share by Company (2018-2023)
- 3.3 Global Three Phase Four Wire Meter Sale Price by Company
- 3.4 Key Manufacturers Three Phase Four Wire Meter Producing Area Distribution, Sales Area, Product Type
- 3.4.1 Key Manufacturers Three Phase Four Wire Meter Product Location Distribution
- 3.4.2 Players Three Phase Four Wire Meter Products Offered
- 3.5 Market Concentration Rate Analysis
  - 3.5.1 Competition Landscape Analysis
  - 3.5.2 Concentration Ratio (CR3, CR5 and CR10) & (2018-2023)
- 3.6 New Products and Potential Entrants
- 3.7 Mergers & Acquisitions, Expansion

# 4 WORLD HISTORIC REVIEW FOR THREE PHASE FOUR WIRE METER BY GEOGRAPHIC REGION

- 4.1 World Historic Three Phase Four Wire Meter Market Size by Geographic Region (2018-2023)
- 4.1.1 Global Three Phase Four Wire Meter Annual Sales by Geographic Region (2018-2023)
- 4.1.2 Global Three Phase Four Wire Meter Annual Revenue by Geographic Region (2018-2023)
- 4.2 World Historic Three Phase Four Wire Meter Market Size by Country/Region (2018-2023)
- 4.2.1 Global Three Phase Four Wire Meter Annual Sales by Country/Region (2018-2023)
- 4.2.2 Global Three Phase Four Wire Meter Annual Revenue by Country/Region (2018-2023)
- 4.3 Americas Three Phase Four Wire Meter Sales Growth



- 4.4 APAC Three Phase Four Wire Meter Sales Growth
- 4.5 Europe Three Phase Four Wire Meter Sales Growth
- 4.6 Middle East & Africa Three Phase Four Wire Meter Sales Growth

#### **5 AMERICAS**

- 5.1 Americas Three Phase Four Wire Meter Sales by Country
  - 5.1.1 Americas Three Phase Four Wire Meter Sales by Country (2018-2023)
  - 5.1.2 Americas Three Phase Four Wire Meter Revenue by Country (2018-2023)
- 5.2 Americas Three Phase Four Wire Meter Sales by Type
- 5.3 Americas Three Phase Four Wire Meter Sales by Application
- 5.4 United States
- 5.5 Canada
- 5.6 Mexico
- 5.7 Brazil

#### 6 APAC

- 6.1 APAC Three Phase Four Wire Meter Sales by Region
  - 6.1.1 APAC Three Phase Four Wire Meter Sales by Region (2018-2023)
  - 6.1.2 APAC Three Phase Four Wire Meter Revenue by Region (2018-2023)
- 6.2 APAC Three Phase Four Wire Meter Sales by Type
- 6.3 APAC Three Phase Four Wire Meter Sales by Application
- 6.4 China
- 6.5 Japan
- 6.6 South Korea
- 6.7 Southeast Asia
- 6.8 India
- 6.9 Australia
- 6.10 China Taiwan

#### **7 EUROPE**

- 7.1 Europe Three Phase Four Wire Meter by Country
  - 7.1.1 Europe Three Phase Four Wire Meter Sales by Country (2018-2023)
  - 7.1.2 Europe Three Phase Four Wire Meter Revenue by Country (2018-2023)
- 7.2 Europe Three Phase Four Wire Meter Sales by Type
- 7.3 Europe Three Phase Four Wire Meter Sales by Application
- 7.4 Germany



- 7.5 France
- 7.6 UK
- 7.7 Italy
- 7.8 Russia

#### **8 MIDDLE EAST & AFRICA**

- 8.1 Middle East & Africa Three Phase Four Wire Meter by Country
- 8.1.1 Middle East & Africa Three Phase Four Wire Meter Sales by Country (2018-2023)
- 8.1.2 Middle East & Africa Three Phase Four Wire Meter Revenue by Country (2018-2023)
- 8.2 Middle East & Africa Three Phase Four Wire Meter Sales by Type
- 8.3 Middle East & Africa Three Phase Four Wire Meter Sales by Application
- 8.4 Egypt
- 8.5 South Africa
- 8.6 Israel
- 8.7 Turkey
- 8.8 GCC Countries

# 9 MARKET DRIVERS, CHALLENGES AND TRENDS

- 9.1 Market Drivers & Growth Opportunities
- 9.2 Market Challenges & Risks
- 9.3 Industry Trends

# 10 MANUFACTURING COST STRUCTURE ANALYSIS

- 10.1 Raw Material and Suppliers
- 10.2 Manufacturing Cost Structure Analysis of Three Phase Four Wire Meter
- 10.3 Manufacturing Process Analysis of Three Phase Four Wire Meter
- 10.4 Industry Chain Structure of Three Phase Four Wire Meter

# 11 MARKETING, DISTRIBUTORS AND CUSTOMER

- 11.1 Sales Channel
  - 11.1.1 Direct Channels
  - 11.1.2 Indirect Channels
- 11.2 Three Phase Four Wire Meter Distributors



# 11.3 Three Phase Four Wire Meter Customer

# 12 WORLD FORECAST REVIEW FOR THREE PHASE FOUR WIRE METER BY GEOGRAPHIC REGION

- 12.1 Global Three Phase Four Wire Meter Market Size Forecast by Region
- 12.1.1 Global Three Phase Four Wire Meter Forecast by Region (2024-2029)
- 12.1.2 Global Three Phase Four Wire Meter Annual Revenue Forecast by Region (2024-2029)
- 12.2 Americas Forecast by Country
- 12.3 APAC Forecast by Region
- 12.4 Europe Forecast by Country
- 12.5 Middle East & Africa Forecast by Country
- 12.6 Global Three Phase Four Wire Meter Forecast by Type
- 12.7 Global Three Phase Four Wire Meter Forecast by Application

#### 13 KEY PLAYERS ANALYSIS

- 13.1 Landis+Gyr
  - 13.1.1 Landis+Gyr Company Information
  - 13.1.2 Landis+Gyr Three Phase Four Wire Meter Product Portfolios and Specifications
- 13.1.3 Landis+Gyr Three Phase Four Wire Meter Sales, Revenue, Price and Gross Margin (2018-2023)
  - 13.1.4 Landis+Gyr Main Business Overview
  - 13.1.5 Landis+Gyr Latest Developments
- 13.2 Itron
  - 13.2.1 Itron Company Information
  - 13.2.2 Itron Three Phase Four Wire Meter Product Portfolios and Specifications
- 13.2.3 Itron Three Phase Four Wire Meter Sales, Revenue, Price and Gross Margin (2018-2023)
  - 13.2.4 Itron Main Business Overview
  - 13.2.5 Itron Latest Developments
- 13.3 Kamstrup
  - 13.3.1 Kamstrup Company Information
  - 13.3.2 Kamstrup Three Phase Four Wire Meter Product Portfolios and Specifications
- 13.3.3 Kamstrup Three Phase Four Wire Meter Sales, Revenue, Price and Gross Margin (2018-2023)
  - 13.3.4 Kamstrup Main Business Overview
  - 13.3.5 Kamstrup Latest Developments



- 13.4 Schneider Electric
  - 13.4.1 Schneider Electric Company Information
- 13.4.2 Schneider Electric Three Phase Four Wire Meter Product Portfolios and Specifications
- 13.4.3 Schneider Electric Three Phase Four Wire Meter Sales, Revenue, Price and Gross Margin (2018-2023)
  - 13.4.4 Schneider Electric Main Business Overview
  - 13.4.5 Schneider Electric Latest Developments
- 13.5 ABB
- 13.5.1 ABB Company Information
- 13.5.2 ABB Three Phase Four Wire Meter Product Portfolios and Specifications
- 13.5.3 ABB Three Phase Four Wire Meter Sales, Revenue, Price and Gross Margin (2018-2023)
  - 13.5.4 ABB Main Business Overview
  - 13.5.5 ABB Latest Developments
- 13.6 Eaton
  - 13.6.1 Eaton Company Information
  - 13.6.2 Eaton Three Phase Four Wire Meter Product Portfolios and Specifications
- 13.6.3 Eaton Three Phase Four Wire Meter Sales, Revenue, Price and Gross Margin (2018-2023)
  - 13.6.4 Eaton Main Business Overview
  - 13.6.5 Eaton Latest Developments
- 13.7 Siemens
  - 13.7.1 Siemens Company Information
  - 13.7.2 Siemens Three Phase Four Wire Meter Product Portfolios and Specifications
- 13.7.3 Siemens Three Phase Four Wire Meter Sales, Revenue, Price and Gross Margin (2018-2023)
  - 13.7.4 Siemens Main Business Overview
  - 13.7.5 Siemens Latest Developments
- 13.8 Honeywel
  - 13.8.1 Honeywel Company Information
  - 13.8.2 Honeywel Three Phase Four Wire Meter Product Portfolios and Specifications
- 13.8.3 Honeywel Three Phase Four Wire Meter Sales, Revenue, Price and Gross Margin (2018-2023)
  - 13.8.4 Honeywel Main Business Overview
  - 13.8.5 Honeywel Latest Developments
- 13.9 Sagemcom
- 13.9.1 Sagemcom Company Information
- 13.9.2 Sagemcom Three Phase Four Wire Meter Product Portfolios and Specifications



- 13.9.3 Sagemcom Three Phase Four Wire Meter Sales, Revenue, Price and Gross Margin (2018-2023)
  - 13.9.4 Sagemcom Main Business Overview
  - 13.9.5 Sagemcom Latest Developments
- 13.10 Iskraemeco
  - 13.10.1 Iskraemeco Company Information
- 13.10.2 Iskraemeco Three Phase Four Wire Meter Product Portfolios and Specifications
- 13.10.3 Iskraemeco Three Phase Four Wire Meter Sales, Revenue, Price and Gross Margin (2018-2023)
  - 13.10.4 Iskraemeco Main Business Overview
  - 13.10.5 Iskraemeco Latest Developments
- 13.11 ZIV
  - 13.11.1 ZIV Company Information
  - 13.11.2 ZIV Three Phase Four Wire Meter Product Portfolios and Specifications
- 13.11.3 ZIV Three Phase Four Wire Meter Sales, Revenue, Price and Gross Margin (2018-2023)
  - 13.11.4 ZIV Main Business Overview
  - 13.11.5 ZIV Latest Developments
- 13.12 Wasion Group
  - 13.12.1 Wasion Group Company Information
- 13.12.2 Wasion Group Three Phase Four Wire Meter Product Portfolios and Specifications
- 13.12.3 Wasion Group Three Phase Four Wire Meter Sales, Revenue, Price and Gross Margin (2018-2023)
  - 13.12.4 Wasion Group Main Business Overview
  - 13.12.5 Wasion Group Latest Developments
- 13.13 Chint Electrics
  - 13.13.1 Chint Electrics Company Information
- 13.13.2 Chint Electrics Three Phase Four Wire Meter Product Portfolios and Specifications
- 13.13.3 Chint Electrics Three Phase Four Wire Meter Sales, Revenue, Price and Gross Margin (2018-2023)
  - 13.13.4 Chint Electrics Main Business Overview
  - 13.13.5 Chint Electrics Latest Developments
- 13.14 Clou Electronics
  - 13.14.1 Clou Electronics Company Information
- 13.14.2 Clou Electronics Three Phase Four Wire Meter Product Portfolios and Specifications



- 13.14.3 Clou Electronics Three Phase Four Wire Meter Sales, Revenue, Price and Gross Margin (2018-2023)
  - 13.14.4 Clou Electronics Main Business Overview
  - 13.14.5 Clou Electronics Latest Developments
- 13.15 Jiangsu Linyang Energy
  - 13.15.1 Jiangsu Linyang Energy Company Information
- 13.15.2 Jiangsu Linyang Energy Three Phase Four Wire Meter Product Portfolios and Specifications
- 13.15.3 Jiangsu Linyang Energy Three Phase Four Wire Meter Sales, Revenue, Price and Gross Margin (2018-2023)
  - 13.15.4 Jiangsu Linyang Energy Main Business Overview
  - 13.15.5 Jiangsu Linyang Energy Latest Developments
- 13.16 Hangzhou Hexing Electrical
- 13.16.1 Hangzhou Hexing Electrical Company Information
- 13.16.2 Hangzhou Hexing Electrical Three Phase Four Wire Meter Product Portfolios and Specifications
- 13.16.3 Hangzhou Hexing Electrical Three Phase Four Wire Meter Sales, Revenue, Price and Gross Margin (2018-2023)
  - 13.16.4 Hangzhou Hexing Electrical Main Business Overview
  - 13.16.5 Hangzhou Hexing Electrical Latest Developments

### 14 RESEARCH FINDINGS AND CONCLUSION



# **List Of Tables**

#### LIST OF TABLES

- Table 1. Three Phase Four Wire Meter Annual Sales CAGR by Geographic Region (2018, 2022 & 2029) & (\$ millions)
- Table 2. Three Phase Four Wire Meter Annual Sales CAGR by Country/Region (2018, 2022 & 2029) & (\$ millions)
- Table 3. Major Players of High-Voltage Meter
- Table 4. Major Players of Low-Voltage Meter
- Table 5. Global Three Phase Four Wire Meter Sales by Type (2018-2023) & (K Units)
- Table 6. Global Three Phase Four Wire Meter Sales Market Share by Type (2018-2023)
- Table 7. Global Three Phase Four Wire Meter Revenue by Type (2018-2023) & (\$ million)
- Table 8. Global Three Phase Four Wire Meter Revenue Market Share by Type (2018-2023)
- Table 9. Global Three Phase Four Wire Meter Sale Price by Type (2018-2023) & (US\$/Unit)
- Table 10. Global Three Phase Four Wire Meter Sales by Application (2018-2023) & (K Units)
- Table 11. Global Three Phase Four Wire Meter Sales Market Share by Application (2018-2023)
- Table 12. Global Three Phase Four Wire Meter Revenue by Application (2018-2023)
- Table 13. Global Three Phase Four Wire Meter Revenue Market Share by Application (2018-2023)
- Table 14. Global Three Phase Four Wire Meter Sale Price by Application (2018-2023) & (US\$/Unit)
- Table 15. Global Three Phase Four Wire Meter Sales by Company (2018-2023) & (K Units)
- Table 16. Global Three Phase Four Wire Meter Sales Market Share by Company (2018-2023)
- Table 17. Global Three Phase Four Wire Meter Revenue by Company (2018-2023) (\$ Millions)
- Table 18. Global Three Phase Four Wire Meter Revenue Market Share by Company (2018-2023)
- Table 19. Global Three Phase Four Wire Meter Sale Price by Company (2018-2023) & (US\$/Unit)
- Table 20. Key Manufacturers Three Phase Four Wire Meter Producing Area Distribution and Sales Area



- Table 21. Players Three Phase Four Wire Meter Products Offered
- Table 22. Three Phase Four Wire Meter Concentration Ratio (CR3, CR5 and CR10) & (2018-2023)
- Table 23. New Products and Potential Entrants
- Table 24. Mergers & Acquisitions, Expansion
- Table 25. Global Three Phase Four Wire Meter Sales by Geographic Region (2018-2023) & (K Units)
- Table 26. Global Three Phase Four Wire Meter Sales Market Share Geographic Region (2018-2023)
- Table 27. Global Three Phase Four Wire Meter Revenue by Geographic Region (2018-2023) & (\$ millions)
- Table 28. Global Three Phase Four Wire Meter Revenue Market Share by Geographic Region (2018-2023)
- Table 29. Global Three Phase Four Wire Meter Sales by Country/Region (2018-2023) & (K Units)
- Table 30. Global Three Phase Four Wire Meter Sales Market Share by Country/Region (2018-2023)
- Table 31. Global Three Phase Four Wire Meter Revenue by Country/Region (2018-2023) & (\$ millions)
- Table 32. Global Three Phase Four Wire Meter Revenue Market Share by Country/Region (2018-2023)
- Table 33. Americas Three Phase Four Wire Meter Sales by Country (2018-2023) & (K Units)
- Table 34. Americas Three Phase Four Wire Meter Sales Market Share by Country (2018-2023)
- Table 35. Americas Three Phase Four Wire Meter Revenue by Country (2018-2023) & (\$ Millions)
- Table 36. Americas Three Phase Four Wire Meter Revenue Market Share by Country (2018-2023)
- Table 37. Americas Three Phase Four Wire Meter Sales by Type (2018-2023) & (K Units)
- Table 38. Americas Three Phase Four Wire Meter Sales by Application (2018-2023) & (K Units)
- Table 39. APAC Three Phase Four Wire Meter Sales by Region (2018-2023) & (K Units)
- Table 40. APAC Three Phase Four Wire Meter Sales Market Share by Region (2018-2023)
- Table 41. APAC Three Phase Four Wire Meter Revenue by Region (2018-2023) & (\$ Millions)



- Table 42. APAC Three Phase Four Wire Meter Revenue Market Share by Region (2018-2023)
- Table 43. APAC Three Phase Four Wire Meter Sales by Type (2018-2023) & (K Units)
- Table 44. APAC Three Phase Four Wire Meter Sales by Application (2018-2023) & (K Units)
- Table 45. Europe Three Phase Four Wire Meter Sales by Country (2018-2023) & (K Units)
- Table 46. Europe Three Phase Four Wire Meter Sales Market Share by Country (2018-2023)
- Table 47. Europe Three Phase Four Wire Meter Revenue by Country (2018-2023) & (\$ Millions)
- Table 48. Europe Three Phase Four Wire Meter Revenue Market Share by Country (2018-2023)
- Table 49. Europe Three Phase Four Wire Meter Sales by Type (2018-2023) & (K Units)
- Table 50. Europe Three Phase Four Wire Meter Sales by Application (2018-2023) & (K Units)
- Table 51. Middle East & Africa Three Phase Four Wire Meter Sales by Country (2018-2023) & (K Units)
- Table 52. Middle East & Africa Three Phase Four Wire Meter Sales Market Share by Country (2018-2023)
- Table 53. Middle East & Africa Three Phase Four Wire Meter Revenue by Country (2018-2023) & (\$ Millions)
- Table 54. Middle East & Africa Three Phase Four Wire Meter Revenue Market Share by Country (2018-2023)
- Table 55. Middle East & Africa Three Phase Four Wire Meter Sales by Type (2018-2023) & (K Units)
- Table 56. Middle East & Africa Three Phase Four Wire Meter Sales by Application (2018-2023) & (K Units)
- Table 57. Key Market Drivers & Growth Opportunities of Three Phase Four Wire Meter
- Table 58. Key Market Challenges & Risks of Three Phase Four Wire Meter
- Table 59. Key Industry Trends of Three Phase Four Wire Meter
- Table 60. Three Phase Four Wire Meter Raw Material
- Table 61. Key Suppliers of Raw Materials
- Table 62. Three Phase Four Wire Meter Distributors List
- Table 63. Three Phase Four Wire Meter Customer List
- Table 64. Global Three Phase Four Wire Meter Sales Forecast by Region (2024-2029) & (K Units)
- Table 65. Global Three Phase Four Wire Meter Revenue Forecast by Region (2024-2029) & (\$ millions)



Table 66. Americas Three Phase Four Wire Meter Sales Forecast by Country (2024-2029) & (K Units)

Table 67. Americas Three Phase Four Wire Meter Revenue Forecast by Country (2024-2029) & (\$ millions)

Table 68. APAC Three Phase Four Wire Meter Sales Forecast by Region (2024-2029) & (K Units)

Table 69. APAC Three Phase Four Wire Meter Revenue Forecast by Region (2024-2029) & (\$ millions)

Table 70. Europe Three Phase Four Wire Meter Sales Forecast by Country (2024-2029) & (K Units)

Table 71. Europe Three Phase Four Wire Meter Revenue Forecast by Country (2024-2029) & (\$ millions)

Table 72. Middle East & Africa Three Phase Four Wire Meter Sales Forecast by Country (2024-2029) & (K Units)

Table 73. Middle East & Africa Three Phase Four Wire Meter Revenue Forecast by Country (2024-2029) & (\$ millions)

Table 74. Global Three Phase Four Wire Meter Sales Forecast by Type (2024-2029) & (K Units)

Table 75. Global Three Phase Four Wire Meter Revenue Forecast by Type (2024-2029) & (\$ Millions)

Table 76. Global Three Phase Four Wire Meter Sales Forecast by Application (2024-2029) & (K Units)

Table 77. Global Three Phase Four Wire Meter Revenue Forecast by Application (2024-2029) & (\$ Millions)

Table 78. Landis+Gyr Basic Information, Three Phase Four Wire Meter Manufacturing Base, Sales Area and Its Competitors

Table 79. Landis+Gyr Three Phase Four Wire Meter Product Portfolios and Specifications

Table 80. Landis+Gyr Three Phase Four Wire Meter Sales (K Units), Revenue (\$ Million), Price (US\$/Unit) and Gross Margin (2018-2023)

Table 81. Landis+Gyr Main Business

Table 82. Landis+Gyr Latest Developments

Table 83. Itron Basic Information, Three Phase Four Wire Meter Manufacturing Base, Sales Area and Its Competitors

Table 84. Itron Three Phase Four Wire Meter Product Portfolios and Specifications

Table 85. Itron Three Phase Four Wire Meter Sales (K Units), Revenue (\$ Million), Price (US\$/Unit) and Gross Margin (2018-2023)

Table 86. Itron Main Business

Table 87. Itron Latest Developments



Table 88. Kamstrup Basic Information, Three Phase Four Wire Meter Manufacturing Base, Sales Area and Its Competitors

Table 89. Kamstrup Three Phase Four Wire Meter Product Portfolios and Specifications

Table 90. Kamstrup Three Phase Four Wire Meter Sales (K Units), Revenue (\$ Million),

Price (US\$/Unit) and Gross Margin (2018-2023)

Table 91. Kamstrup Main Business

Table 92. Kamstrup Latest Developments

Table 93. Schneider Electric Basic Information, Three Phase Four Wire Meter

Manufacturing Base, Sales Area and Its Competitors

Table 94. Schneider Electric Three Phase Four Wire Meter Product Portfolios and Specifications

Table 95. Schneider Electric Three Phase Four Wire Meter Sales (K Units), Revenue (\$ Million), Price (US\$/Unit) and Gross Margin (2018-2023)

Table 96. Schneider Electric Main Business

Table 97. Schneider Electric Latest Developments

Table 98. ABB Basic Information, Three Phase Four Wire Meter Manufacturing Base,

Sales Area and Its Competitors

Table 99. ABB Three Phase Four Wire Meter Product Portfolios and Specifications

Table 100. ABB Three Phase Four Wire Meter Sales (K Units), Revenue (\$ Million),

Price (US\$/Unit) and Gross Margin (2018-2023)

Table 101. ABB Main Business

Table 102. ABB Latest Developments

Table 103. Eaton Basic Information, Three Phase Four Wire Meter Manufacturing Base,

Sales Area and Its Competitors

Table 104. Eaton Three Phase Four Wire Meter Product Portfolios and Specifications

Table 105. Eaton Three Phase Four Wire Meter Sales (K Units), Revenue (\$ Million),

Price (US\$/Unit) and Gross Margin (2018-2023)

Table 106. Eaton Main Business

Table 107. Eaton Latest Developments

Table 108. Siemens Basic Information, Three Phase Four Wire Meter Manufacturing

Base, Sales Area and Its Competitors

Table 109. Siemens Three Phase Four Wire Meter Product Portfolios and Specifications

Table 110. Siemens Three Phase Four Wire Meter Sales (K Units), Revenue (\$ Million),

Price (US\$/Unit) and Gross Margin (2018-2023)

Table 111. Siemens Main Business

Table 112. Siemens Latest Developments

Table 113. Honeywel Basic Information, Three Phase Four Wire Meter Manufacturing

Base, Sales Area and Its Competitors

Table 114. Honeywel Three Phase Four Wire Meter Product Portfolios and



# Specifications

Table 115. Honeywel Three Phase Four Wire Meter Sales (K Units), Revenue (\$

Million), Price (US\$/Unit) and Gross Margin (2018-2023)

Table 116. Honeywel Main Business

Table 117. Honeywel Latest Developments

Table 118. Sagemcom Basic Information, Three Phase Four Wire Meter Manufacturing

Base, Sales Area and Its Competitors

Table 119. Sagemcom Three Phase Four Wire Meter Product Portfolios and

Specifications

Table 120. Sagemcom Three Phase Four Wire Meter Sales (K Units), Revenue (\$

Million), Price (US\$/Unit) and Gross Margin (2018-2023)

Table 121. Sagemcom Main Business

Table 122. Sagemcom Latest Developments

Table 123. Iskraemeco Basic Information, Three Phase Four Wire Meter Manufacturing

Base, Sales Area and Its Competitors

Table 124. Iskraemeco Three Phase Four Wire Meter Product Portfolios and

Specifications

Table 125. Iskraemeco Three Phase Four Wire Meter Sales (K Units), Revenue (\$

Million), Price (US\$/Unit) and Gross Margin (2018-2023)

Table 126. Iskraemeco Main Business

Table 127. Iskraemeco Latest Developments

Table 128. ZIV Basic Information, Three Phase Four Wire Meter Manufacturing Base,

Sales Area and Its Competitors

Table 129. ZIV Three Phase Four Wire Meter Product Portfolios and Specifications

Table 130. ZIV Three Phase Four Wire Meter Sales (K Units), Revenue (\$ Million),

Price (US\$/Unit) and Gross Margin (2018-2023)

Table 131. ZIV Main Business

Table 132. ZIV Latest Developments

Table 133. Wasion Group Basic Information, Three Phase Four Wire Meter

Manufacturing Base, Sales Area and Its Competitors

Table 134. Wasion Group Three Phase Four Wire Meter Product Portfolios and

Specifications

Table 135. Wasion Group Three Phase Four Wire Meter Sales (K Units), Revenue (\$

Million), Price (US\$/Unit) and Gross Margin (2018-2023)

Table 136. Wasion Group Main Business

Table 137. Wasion Group Latest Developments

Table 138. Chint Electrics Basic Information, Three Phase Four Wire Meter

Manufacturing Base, Sales Area and Its Competitors

Table 139. Chint Electrics Three Phase Four Wire Meter Product Portfolios and



# **Specifications**

Table 140. Chint Electrics Three Phase Four Wire Meter Sales (K Units), Revenue (\$ Million), Price (US\$/Unit) and Gross Margin (2018-2023)

Table 141. Chint Electrics Main Business

Table 142. Chint Electrics Latest Developments

Table 143. Clou Electronics Basic Information, Three Phase Four Wire Meter

Manufacturing Base, Sales Area and Its Competitors

Table 144. Clou Electronics Three Phase Four Wire Meter Product Portfolios and Specifications

Table 145. Clou Electronics Three Phase Four Wire Meter Sales (K Units), Revenue (\$ Million), Price (US\$/Unit) and Gross Margin (2018-2023)

Table 146. Clou Electronics Main Business

Table 147. Clou Electronics Latest Developments

Table 148. Jiangsu Linyang Energy Basic Information, Three Phase Four Wire Meter Manufacturing Base, Sales Area and Its Competitors

Table 149. Jiangsu Linyang Energy Three Phase Four Wire Meter Product Portfolios and Specifications

Table 150. Jiangsu Linyang Energy Three Phase Four Wire Meter Sales (K Units),

Revenue (\$ Million), Price (US\$/Unit) and Gross Margin (2018-2023)

Table 151. Jiangsu Linyang Energy Main Business

Table 152. Jiangsu Linyang Energy Latest Developments

Table 153. Hangzhou Hexing Electrical Basic Information, Three Phase Four Wire

Meter Manufacturing Base, Sales Area and Its Competitors

Table 154. Hangzhou Hexing Electrical Three Phase Four Wire Meter Product Portfolios and Specifications

Table 155. Hangzhou Hexing Electrical Three Phase Four Wire Meter Sales (K Units),

Revenue (\$ Million), Price (US\$/Unit) and Gross Margin (2018-2023)

Table 156. Hangzhou Hexing Electrical Main Business

Table 157. Hangzhou Hexing Electrical Latest Developments



# **List Of Figures**

#### **LIST OF FIGURES**

- Figure 1. Picture of Three Phase Four Wire Meter
- Figure 2. Three Phase Four Wire Meter Report Years Considered
- Figure 3. Research Objectives
- Figure 4. Research Methodology
- Figure 5. Research Process and Data Source
- Figure 6. Global Three Phase Four Wire Meter Sales Growth Rate 2018-2029 (K Units)
- Figure 7. Global Three Phase Four Wire Meter Revenue Growth Rate 2018-2029 (\$ Millions)
- Figure 8. Three Phase Four Wire Meter Sales by Region (2018, 2022 & 2029) & (\$ Millions)
- Figure 9. Product Picture of High-Voltage Meter
- Figure 10. Product Picture of Low-Voltage Meter
- Figure 11. Global Three Phase Four Wire Meter Sales Market Share by Type in 2022
- Figure 12. Global Three Phase Four Wire Meter Revenue Market Share by Type (2018-2023)
- Figure 13. Three Phase Four Wire Meter Consumed in Power System
- Figure 14. Global Three Phase Four Wire Meter Market: Power System (2018-2023) & (K Units)
- Figure 15. Three Phase Four Wire Meter Consumed in Transmission System
- Figure 16. Global Three Phase Four Wire Meter Market: Transmission System (2018-2023) & (K Units)
- Figure 17. Three Phase Four Wire Meter Consumed in Distribution System
- Figure 18. Global Three Phase Four Wire Meter Market: Distribution System (2018-2023) & (K Units)
- Figure 19. Three Phase Four Wire Meter Consumed in Substation System
- Figure 20. Global Three Phase Four Wire Meter Market: Substation System (2018-2023) & (K Units)
- Figure 21. Global Three Phase Four Wire Meter Sales Market Share by Application (2022)
- Figure 22. Global Three Phase Four Wire Meter Revenue Market Share by Application in 2022
- Figure 23. Three Phase Four Wire Meter Sales Market by Company in 2022 (K Units)
- Figure 24. Global Three Phase Four Wire Meter Sales Market Share by Company in 2022
- Figure 25. Three Phase Four Wire Meter Revenue Market by Company in 2022 (\$



# Million)

- Figure 26. Global Three Phase Four Wire Meter Revenue Market Share by Company in 2022
- Figure 27. Global Three Phase Four Wire Meter Sales Market Share by Geographic Region (2018-2023)
- Figure 28. Global Three Phase Four Wire Meter Revenue Market Share by Geographic Region in 2022
- Figure 29. Americas Three Phase Four Wire Meter Sales 2018-2023 (K Units)
- Figure 30. Americas Three Phase Four Wire Meter Revenue 2018-2023 (\$ Millions)
- Figure 31. APAC Three Phase Four Wire Meter Sales 2018-2023 (K Units)
- Figure 32. APAC Three Phase Four Wire Meter Revenue 2018-2023 (\$ Millions)
- Figure 33. Europe Three Phase Four Wire Meter Sales 2018-2023 (K Units)
- Figure 34. Europe Three Phase Four Wire Meter Revenue 2018-2023 (\$ Millions)
- Figure 35. Middle East & Africa Three Phase Four Wire Meter Sales 2018-2023 (K Units)
- Figure 36. Middle East & Africa Three Phase Four Wire Meter Revenue 2018-2023 (\$ Millions)
- Figure 37. Americas Three Phase Four Wire Meter Sales Market Share by Country in 2022
- Figure 38. Americas Three Phase Four Wire Meter Revenue Market Share by Country in 2022
- Figure 39. Americas Three Phase Four Wire Meter Sales Market Share by Type (2018-2023)
- Figure 40. Americas Three Phase Four Wire Meter Sales Market Share by Application (2018-2023)
- Figure 41. United States Three Phase Four Wire Meter Revenue Growth 2018-2023 (\$ Millions)
- Figure 42. Canada Three Phase Four Wire Meter Revenue Growth 2018-2023 (\$ Millions)
- Figure 43. Mexico Three Phase Four Wire Meter Revenue Growth 2018-2023 (\$ Millions)
- Figure 44. Brazil Three Phase Four Wire Meter Revenue Growth 2018-2023 (\$ Millions)
- Figure 45. APAC Three Phase Four Wire Meter Sales Market Share by Region in 2022
- Figure 46. APAC Three Phase Four Wire Meter Revenue Market Share by Regions in 2022
- Figure 47. APAC Three Phase Four Wire Meter Sales Market Share by Type (2018-2023)
- Figure 48. APAC Three Phase Four Wire Meter Sales Market Share by Application (2018-2023)



- Figure 49. China Three Phase Four Wire Meter Revenue Growth 2018-2023 (\$ Millions)
- Figure 50. Japan Three Phase Four Wire Meter Revenue Growth 2018-2023 (\$ Millions)
- Figure 51. South Korea Three Phase Four Wire Meter Revenue Growth 2018-2023 (\$ Millions)
- Figure 52. Southeast Asia Three Phase Four Wire Meter Revenue Growth 2018-2023 (\$ Millions)
- Figure 53. India Three Phase Four Wire Meter Revenue Growth 2018-2023 (\$ Millions)
- Figure 54. Australia Three Phase Four Wire Meter Revenue Growth 2018-2023 (\$ Millions)
- Figure 55. China Taiwan Three Phase Four Wire Meter Revenue Growth 2018-2023 (\$ Millions)
- Figure 56. Europe Three Phase Four Wire Meter Sales Market Share by Country in 2022
- Figure 57. Europe Three Phase Four Wire Meter Revenue Market Share by Country in 2022
- Figure 58. Europe Three Phase Four Wire Meter Sales Market Share by Type (2018-2023)
- Figure 59. Europe Three Phase Four Wire Meter Sales Market Share by Application (2018-2023)
- Figure 60. Germany Three Phase Four Wire Meter Revenue Growth 2018-2023 (\$ Millions)
- Figure 61. France Three Phase Four Wire Meter Revenue Growth 2018-2023 (\$ Millions)
- Figure 62. UK Three Phase Four Wire Meter Revenue Growth 2018-2023 (\$ Millions)
- Figure 63. Italy Three Phase Four Wire Meter Revenue Growth 2018-2023 (\$ Millions)
- Figure 64. Russia Three Phase Four Wire Meter Revenue Growth 2018-2023 (\$ Millions)
- Figure 65. Middle East & Africa Three Phase Four Wire Meter Sales Market Share by Country in 2022
- Figure 66. Middle East & Africa Three Phase Four Wire Meter Revenue Market Share by Country in 2022
- Figure 67. Middle East & Africa Three Phase Four Wire Meter Sales Market Share by Type (2018-2023)
- Figure 68. Middle East & Africa Three Phase Four Wire Meter Sales Market Share by Application (2018-2023)
- Figure 69. Egypt Three Phase Four Wire Meter Revenue Growth 2018-2023 (\$ Millions)
- Figure 70. South Africa Three Phase Four Wire Meter Revenue Growth 2018-2023 (\$ Millions)
- Figure 71. Israel Three Phase Four Wire Meter Revenue Growth 2018-2023 (\$ Millions)



Figure 72. Turkey Three Phase Four Wire Meter Revenue Growth 2018-2023 (\$ Millions)

Figure 73. GCC Country Three Phase Four Wire Meter Revenue Growth 2018-2023 (\$ Millions)

Figure 74. Manufacturing Cost Structure Analysis of Three Phase Four Wire Meter in 2022

Figure 75. Manufacturing Process Analysis of Three Phase Four Wire Meter

Figure 76. Industry Chain Structure of Three Phase Four Wire Meter

Figure 77. Channels of Distribution

Figure 78. Global Three Phase Four Wire Meter Sales Market Forecast by Region (2024-2029)

Figure 79. Global Three Phase Four Wire Meter Revenue Market Share Forecast by Region (2024-2029)

Figure 80. Global Three Phase Four Wire Meter Sales Market Share Forecast by Type (2024-2029)

Figure 81. Global Three Phase Four Wire Meter Revenue Market Share Forecast by Type (2024-2029)

Figure 82. Global Three Phase Four Wire Meter Sales Market Share Forecast by Application (2024-2029)

Figure 83. Global Three Phase Four Wire Meter Revenue Market Share Forecast by Application (2024-2029)



# I would like to order

Product name: Global Three Phase Four Wire Meter Market Growth 2023-2029

Product link: <a href="https://marketpublishers.com/r/G1DEE3CDC254EN.html">https://marketpublishers.com/r/G1DEE3CDC254EN.html</a>

Price: US\$ 3,660.00 (Single User License / Electronic Delivery)

If you want to order Corporate License or Hard Copy, please, contact our Customer

Service:

info@marketpublishers.com

# **Payment**

To pay by Credit Card (Visa, MasterCard, American Express, PayPal), please, click button on product page <a href="https://marketpublishers.com/r/G1DEE3CDC254EN.html">https://marketpublishers.com/r/G1DEE3CDC254EN.html</a>

To pay by Wire Transfer, please, fill in your contact details in the form below:

First name:	
Last name:	
Email:	
Company:	
Address:	
City:	
Zip code:	
Country:	
Tel:	
Fax:	
Your message:	
	**All fields are required
	Custumer signature

Please, note that by ordering from marketpublishers.com you are agreeing to our Terms & Conditions at <a href="https://marketpublishers.com/docs/terms.html">https://marketpublishers.com/docs/terms.html</a>

To place an order via fax simply print this form, fill in the information below and fax the completed form to +44 20 7900 3970