

Global Thermoplastic Styrene Block Copolymer (TPS) Market Growth 2023-2029

https://marketpublishers.com/r/G7588A82F7DAEN.html

Date: March 2023

Pages: 101

Price: US\$ 3,660.00 (Single User License)

ID: G7588A82F7DAEN

Abstracts

The report requires updating with new data and is sent in 48 hours after order is placed.

TPS is a TPE based on styrene block copolymers (SBC). Thermoplastic styrenic elastomers (TPS) are the most rubber-like of TPEs, having outstanding flexibility and elasticity.

LPI (LP Information)' newest research report, the "Thermoplastic Styrene Block Copolymer (TPS) Industry Forecast" looks at past sales and reviews total world Thermoplastic Styrene Block Copolymer (TPS) sales in 2022, providing a comprehensive analysis by region and market sector of projected Thermoplastic Styrene Block Copolymer (TPS) sales for 2023 through 2029. With Thermoplastic Styrene Block Copolymer (TPS) sales broken down by region, market sector and subsector, this report provides a detailed analysis in US\$ millions of the world Thermoplastic Styrene Block Copolymer (TPS) industry.

This Insight Report provides a comprehensive analysis of the global Thermoplastic Styrene Block Copolymer (TPS) landscape and highlights key trends related to product segmentation, company formation, revenue, and market share, latest development, and M&A activity. This report also analyzes the strategies of leading global companies with a focus on Thermoplastic Styrene Block Copolymer (TPS) portfolios and capabilities, market entry strategies, market positions, and geographic footprints, to better understand these firms' unique position in an accelerating global Thermoplastic Styrene Block Copolymer (TPS) market.

This Insight Report evaluates the key market trends, drivers, and affecting factors shaping the global outlook for Thermoplastic Styrene Block Copolymer (TPS) and



breaks down the forecast by type, by application, geography, and market size to highlight emerging pockets of opportunity. With a transparent methodology based on hundreds of bottom-up qualitative and quantitative market inputs, this study forecast offers a highly nuanced view of the current state and future trajectory in the global Thermoplastic Styrene Block Copolymer (TPS).

The global Thermoplastic Styrene Block Copolymer (TPS) market size is projected to grow from US\$ million in 2022 to US\$ million in 2029; it is expected to grow at a CAGR of % from 2023 to 2029.

United States market for Thermoplastic Styrene Block Copolymer (TPS) is estimated to increase from US\$ million in 2022 to US\$ million by 2029, at a CAGR of % from 2023 through 2029.

China market for Thermoplastic Styrene Block Copolymer (TPS) is estimated to increase from US\$ million in 2022 to US\$ million by 2029, at a CAGR of % from 2023 through 2029.

Europe market for Thermoplastic Styrene Block Copolymer (TPS) is estimated to increase from US\$ million in 2022 to US\$ million by 2029, at a CAGR of % from 2023 through 2029.

Global key Thermoplastic Styrene Block Copolymer (TPS) players cover Asahi Kasei Corporation, Avient Corporation, SINOPEC, INEOS, JSR Corporation, Kraton Corporation, Kuraray, LCY Group and LG Chem, etc. In terms of revenue, the global two largest companies occupied for a share nearly % in 2022.

This report presents a comprehensive overview, market shares, and growth opportunities of Thermoplastic Styrene Block Copolymer (TPS) market by product type, application, key manufacturers and key regions and countries.

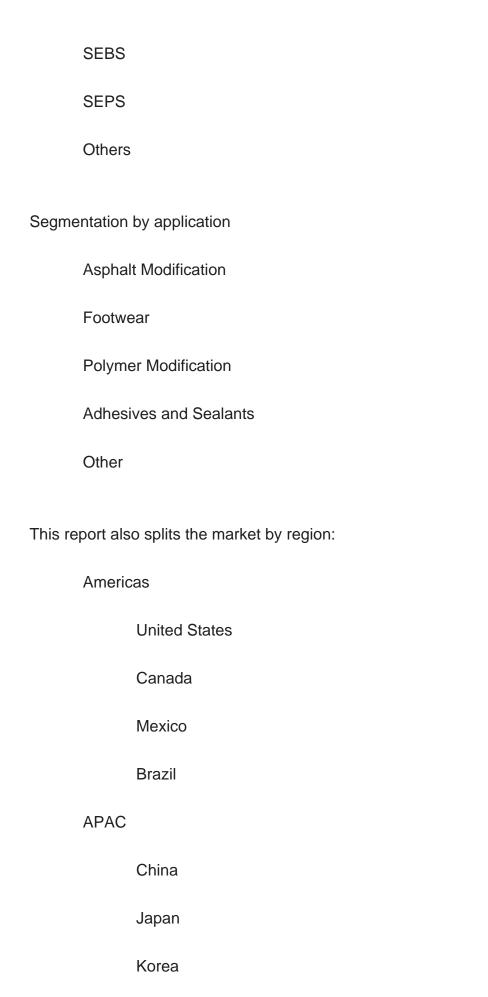
Market Segmentation:

Segmentation by type


Styrene-Butadiene-Styrene (SBS)

Styrene-Isoprene-Styrene (SIS)







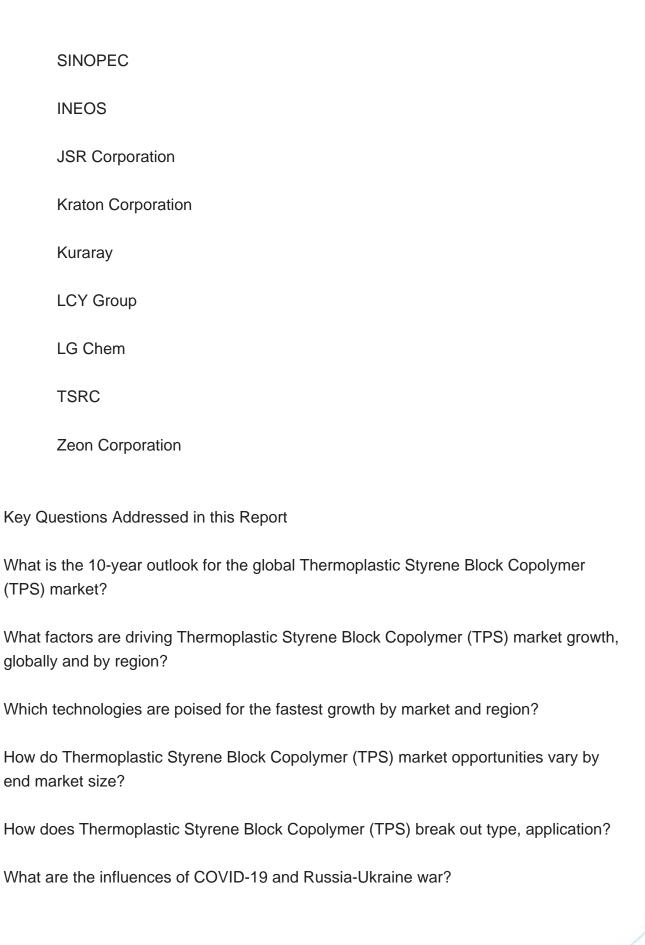


The below companies that are profiled have been selected based on inputs gathered from primary experts and analyzing the company's coverage, product portfolio, its market penetration.

Asahi Kasei Corporation

Avient Corporation







Contents

1 SCOPE OF THE REPORT

- 1.1 Market Introduction
- 1.2 Years Considered
- 1.3 Research Objectives
- 1.4 Market Research Methodology
- 1.5 Research Process and Data Source
- 1.6 Economic Indicators
- 1.7 Currency Considered
- 1.8 Market Estimation Caveats

2 EXECUTIVE SUMMARY

- 2.1 World Market Overview
 - 2.1.1 Global Thermoplastic Styrene Block Copolymer (TPS) Annual Sales 2018-2029
- 2.1.2 World Current & Future Analysis for Thermoplastic Styrene Block Copolymer (TPS) by Geographic Region, 2018, 2022 & 2029
- 2.1.3 World Current & Future Analysis for Thermoplastic Styrene Block Copolymer (TPS) by Country/Region, 2018, 2022 & 2029
- 2.2 Thermoplastic Styrene Block Copolymer (TPS) Segment by Type
 - 2.2.1 Styrene-Butadiene-Styrene (SBS)
 - 2.2.2 Styrene-Isoprene-Styrene (SIS)
 - 2.2.3 SEBS
 - 2.2.4 SEPS
 - 2.2.5 Others
- 2.3 Thermoplastic Styrene Block Copolymer (TPS) Sales by Type
- 2.3.1 Global Thermoplastic Styrene Block Copolymer (TPS) Sales Market Share by Type (2018-2023)
- 2.3.2 Global Thermoplastic Styrene Block Copolymer (TPS) Revenue and Market Share by Type (2018-2023)
- 2.3.3 Global Thermoplastic Styrene Block Copolymer (TPS) Sale Price by Type (2018-2023)
- 2.4 Thermoplastic Styrene Block Copolymer (TPS) Segment by Application
 - 2.4.1 Asphalt Modification
 - 2.4.2 Footwear
 - 2.4.3 Polymer Modification
 - 2.4.4 Adhesives and Sealants



- 2.4.5 Other
- 2.5 Thermoplastic Styrene Block Copolymer (TPS) Sales by Application
- 2.5.1 Global Thermoplastic Styrene Block Copolymer (TPS) Sale Market Share by Application (2018-2023)
- 2.5.2 Global Thermoplastic Styrene Block Copolymer (TPS) Revenue and Market Share by Application (2018-2023)
- 2.5.3 Global Thermoplastic Styrene Block Copolymer (TPS) Sale Price by Application (2018-2023)

3 GLOBAL THERMOPLASTIC STYRENE BLOCK COPOLYMER (TPS) BY COMPANY

- 3.1 Global Thermoplastic Styrene Block Copolymer (TPS) Breakdown Data by Company
- 3.1.1 Global Thermoplastic Styrene Block Copolymer (TPS) Annual Sales by Company (2018-2023)
- 3.1.2 Global Thermoplastic Styrene Block Copolymer (TPS) Sales Market Share by Company (2018-2023)
- 3.2 Global Thermoplastic Styrene Block Copolymer (TPS) Annual Revenue by Company (2018-2023)
- 3.2.1 Global Thermoplastic Styrene Block Copolymer (TPS) Revenue by Company (2018-2023)
- 3.2.2 Global Thermoplastic Styrene Block Copolymer (TPS) Revenue Market Share by Company (2018-2023)
- 3.3 Global Thermoplastic Styrene Block Copolymer (TPS) Sale Price by Company
- 3.4 Key Manufacturers Thermoplastic Styrene Block Copolymer (TPS) Producing Area Distribution, Sales Area, Product Type
- 3.4.1 Key Manufacturers Thermoplastic Styrene Block Copolymer (TPS) Product Location Distribution
- 3.4.2 Players Thermoplastic Styrene Block Copolymer (TPS) Products Offered
- 3.5 Market Concentration Rate Analysis
 - 3.5.1 Competition Landscape Analysis
 - 3.5.2 Concentration Ratio (CR3, CR5 and CR10) & (2018-2023)
- 3.6 New Products and Potential Entrants
- 3.7 Mergers & Acquisitions, Expansion

4 WORLD HISTORIC REVIEW FOR THERMOPLASTIC STYRENE BLOCK COPOLYMER (TPS) BY GEOGRAPHIC REGION



- 4.1 World Historic Thermoplastic Styrene Block Copolymer (TPS) Market Size by Geographic Region (2018-2023)
- 4.1.1 Global Thermoplastic Styrene Block Copolymer (TPS) Annual Sales by Geographic Region (2018-2023)
- 4.1.2 Global Thermoplastic Styrene Block Copolymer (TPS) Annual Revenue by Geographic Region (2018-2023)
- 4.2 World Historic Thermoplastic Styrene Block Copolymer (TPS) Market Size by Country/Region (2018-2023)
- 4.2.1 Global Thermoplastic Styrene Block Copolymer (TPS) Annual Sales by Country/Region (2018-2023)
- 4.2.2 Global Thermoplastic Styrene Block Copolymer (TPS) Annual Revenue by Country/Region (2018-2023)
- 4.3 Americas Thermoplastic Styrene Block Copolymer (TPS) Sales Growth
- 4.4 APAC Thermoplastic Styrene Block Copolymer (TPS) Sales Growth
- 4.5 Europe Thermoplastic Styrene Block Copolymer (TPS) Sales Growth
- 4.6 Middle East & Africa Thermoplastic Styrene Block Copolymer (TPS) Sales Growth

5 AMERICAS

- 5.1 Americas Thermoplastic Styrene Block Copolymer (TPS) Sales by Country
- 5.1.1 Americas Thermoplastic Styrene Block Copolymer (TPS) Sales by Country (2018-2023)
- 5.1.2 Americas Thermoplastic Styrene Block Copolymer (TPS) Revenue by Country (2018-2023)
- 5.2 Americas Thermoplastic Styrene Block Copolymer (TPS) Sales by Type
- 5.3 Americas Thermoplastic Styrene Block Copolymer (TPS) Sales by Application
- 5.4 United States
- 5.5 Canada
- 5.6 Mexico
- 5.7 Brazil

6 APAC

- 6.1 APAC Thermoplastic Styrene Block Copolymer (TPS) Sales by Region
- 6.1.1 APAC Thermoplastic Styrene Block Copolymer (TPS) Sales by Region (2018-2023)
- 6.1.2 APAC Thermoplastic Styrene Block Copolymer (TPS) Revenue by Region (2018-2023)
- 6.2 APAC Thermoplastic Styrene Block Copolymer (TPS) Sales by Type



- 6.3 APAC Thermoplastic Styrene Block Copolymer (TPS) Sales by Application
- 6.4 China
- 6.5 Japan
- 6.6 South Korea
- 6.7 Southeast Asia
- 6.8 India
- 6.9 Australia
- 6.10 China Taiwan

7 EUROPE

- 7.1 Europe Thermoplastic Styrene Block Copolymer (TPS) by Country
- 7.1.1 Europe Thermoplastic Styrene Block Copolymer (TPS) Sales by Country (2018-2023)
- 7.1.2 Europe Thermoplastic Styrene Block Copolymer (TPS) Revenue by Country (2018-2023)
- 7.2 Europe Thermoplastic Styrene Block Copolymer (TPS) Sales by Type
- 7.3 Europe Thermoplastic Styrene Block Copolymer (TPS) Sales by Application
- 7.4 Germany
- 7.5 France
- 7.6 UK
- 7.7 Italy
- 7.8 Russia

8 MIDDLE EAST & AFRICA

- 8.1 Middle East & Africa Thermoplastic Styrene Block Copolymer (TPS) by Country
- 8.1.1 Middle East & Africa Thermoplastic Styrene Block Copolymer (TPS) Sales by Country (2018-2023)
- 8.1.2 Middle East & Africa Thermoplastic Styrene Block Copolymer (TPS) Revenue by Country (2018-2023)
- 8.2 Middle East & Africa Thermoplastic Styrene Block Copolymer (TPS) Sales by Type
- 8.3 Middle East & Africa Thermoplastic Styrene Block Copolymer (TPS) Sales by Application
- 8.4 Egypt
- 8.5 South Africa
- 8.6 Israel
- 8.7 Turkey
- 8.8 GCC Countries



9 MARKET DRIVERS, CHALLENGES AND TRENDS

- 9.1 Market Drivers & Growth Opportunities
- 9.2 Market Challenges & Risks
- 9.3 Industry Trends

10 MANUFACTURING COST STRUCTURE ANALYSIS

- 10.1 Raw Material and Suppliers
- 10.2 Manufacturing Cost Structure Analysis of Thermoplastic Styrene Block Copolymer (TPS)
- 10.3 Manufacturing Process Analysis of Thermoplastic Styrene Block Copolymer (TPS)
- 10.4 Industry Chain Structure of Thermoplastic Styrene Block Copolymer (TPS)

11 MARKETING, DISTRIBUTORS AND CUSTOMER

- 11.1 Sales Channel
 - 11.1.1 Direct Channels
 - 11.1.2 Indirect Channels
- 11.2 Thermoplastic Styrene Block Copolymer (TPS) Distributors
- 11.3 Thermoplastic Styrene Block Copolymer (TPS) Customer

12 WORLD FORECAST REVIEW FOR THERMOPLASTIC STYRENE BLOCK COPOLYMER (TPS) BY GEOGRAPHIC REGION

- 12.1 Global Thermoplastic Styrene Block Copolymer (TPS) Market Size Forecast by Region
- 12.1.1 Global Thermoplastic Styrene Block Copolymer (TPS) Forecast by Region (2024-2029)
- 12.1.2 Global Thermoplastic Styrene Block Copolymer (TPS) Annual Revenue Forecast by Region (2024-2029)
- 12.2 Americas Forecast by Country
- 12.3 APAC Forecast by Region
- 12.4 Europe Forecast by Country
- 12.5 Middle East & Africa Forecast by Country
- 12.6 Global Thermoplastic Styrene Block Copolymer (TPS) Forecast by Type
- 12.7 Global Thermoplastic Styrene Block Copolymer (TPS) Forecast by Application



13 KEY PLAYERS ANALYSIS

- 13.1 Asahi Kasei Corporation
 - 13.1.1 Asahi Kasei Corporation Company Information
 - 13.1.2 Asahi Kasei Corporation Thermoplastic Styrene Block Copolymer (TPS)

Product Portfolios and Specifications

13.1.3 Asahi Kasei Corporation Thermoplastic Styrene Block Copolymer (TPS) Sales,

Revenue, Price and Gross Margin (2018-2023)

- 13.1.4 Asahi Kasei Corporation Main Business Overview
- 13.1.5 Asahi Kasei Corporation Latest Developments
- 13.2 Avient Corporation
- 13.2.1 Avient Corporation Company Information
- 13.2.2 Avient Corporation Thermoplastic Styrene Block Copolymer (TPS) Product Portfolios and Specifications
- 13.2.3 Avient Corporation Thermoplastic Styrene Block Copolymer (TPS) Sales,

Revenue, Price and Gross Margin (2018-2023)

- 13.2.4 Avient Corporation Main Business Overview
- 13.2.5 Avient Corporation Latest Developments
- 13.3 SINOPEC
 - 13.3.1 SINOPEC Company Information
- 13.3.2 SINOPEC Thermoplastic Styrene Block Copolymer (TPS) Product Portfolios and Specifications
 - 13.3.3 SINOPEC Thermoplastic Styrene Block Copolymer (TPS) Sales, Revenue,

Price and Gross Margin (2018-2023)

- 13.3.4 SINOPEC Main Business Overview
- 13.3.5 SINOPEC Latest Developments
- **13.4 INEOS**
 - 13.4.1 INEOS Company Information
- 13.4.2 INEOS Thermoplastic Styrene Block Copolymer (TPS) Product Portfolios and Specifications
- 13.4.3 INEOS Thermoplastic Styrene Block Copolymer (TPS) Sales, Revenue, Price and Gross Margin (2018-2023)
 - 13.4.4 INEOS Main Business Overview
 - 13.4.5 INEOS Latest Developments
- 13.5 JSR Corporation
 - 13.5.1 JSR Corporation Company Information
- 13.5.2 JSR Corporation Thermoplastic Styrene Block Copolymer (TPS) Product Portfolios and Specifications
- 13.5.3 JSR Corporation Thermoplastic Styrene Block Copolymer (TPS) Sales,



Revenue, Price and Gross Margin (2018-2023)

13.5.4 JSR Corporation Main Business Overview

13.5.5 JSR Corporation Latest Developments

13.6 Kraton Corporation

13.6.1 Kraton Corporation Company Information

13.6.2 Kraton Corporation Thermoplastic Styrene Block Copolymer (TPS) Product Portfolios and Specifications

13.6.3 Kraton Corporation Thermoplastic Styrene Block Copolymer (TPS) Sales,

Revenue, Price and Gross Margin (2018-2023)

13.6.4 Kraton Corporation Main Business Overview

13.6.5 Kraton Corporation Latest Developments

13.7 Kuraray

13.7.1 Kuraray Company Information

13.7.2 Kuraray Thermoplastic Styrene Block Copolymer (TPS) Product Portfolios and Specifications

13.7.3 Kuraray Thermoplastic Styrene Block Copolymer (TPS) Sales, Revenue, Price and Gross Margin (2018-2023)

13.7.4 Kuraray Main Business Overview

13.7.5 Kuraray Latest Developments

13.8 LCY Group

13.8.1 LCY Group Company Information

13.8.2 LCY Group Thermoplastic Styrene Block Copolymer (TPS) Product Portfolios and Specifications

13.8.3 LCY Group Thermoplastic Styrene Block Copolymer (TPS) Sales, Revenue, Price and Gross Margin (2018-2023)

13.8.4 LCY Group Main Business Overview

13.8.5 LCY Group Latest Developments

13.9 LG Chem

13.9.1 LG Chem Company Information

13.9.2 LG Chem Thermoplastic Styrene Block Copolymer (TPS) Product Portfolios and Specifications

13.9.3 LG Chem Thermoplastic Styrene Block Copolymer (TPS) Sales, Revenue, Price and Gross Margin (2018-2023)

13.9.4 LG Chem Main Business Overview

13.9.5 LG Chem Latest Developments

13.10 TSRC

13.10.1 TSRC Company Information

13.10.2 TSRC Thermoplastic Styrene Block Copolymer (TPS) Product Portfolios and Specifications



- 13.10.3 TSRC Thermoplastic Styrene Block Copolymer (TPS) Sales, Revenue, Price and Gross Margin (2018-2023)
 - 13.10.4 TSRC Main Business Overview
 - 13.10.5 TSRC Latest Developments
- 13.11 Zeon Corporation
 - 13.11.1 Zeon Corporation Company Information
- 13.11.2 Zeon Corporation Thermoplastic Styrene Block Copolymer (TPS) Product Portfolios and Specifications
- 13.11.3 Zeon Corporation Thermoplastic Styrene Block Copolymer (TPS) Sales, Revenue, Price and Gross Margin (2018-2023)
 - 13.11.4 Zeon Corporation Main Business Overview
 - 13.11.5 Zeon Corporation Latest Developments

14 RESEARCH FINDINGS AND CONCLUSION



List Of Tables

LIST OF TABLES

Table 1. Thermoplastic Styrene Block Copolymer (TPS) Annual Sales CAGR by Geographic Region (2018, 2022 & 2029) & (\$ millions)

Table 2. Thermoplastic Styrene Block Copolymer (TPS) Annual Sales CAGR by Country/Region (2018, 2022 & 2029) & (\$ millions)

Table 3. Major Players of Styrene-Butadiene-Styrene (SBS)

Table 4. Major Players of Styrene-Isoprene-Styrene (SIS)

Table 5. Major Players of SEBS

Table 6. Major Players of SEPS

Table 7. Major Players of Others

Table 8. Global Thermoplastic Styrene Block Copolymer (TPS) Sales by Type (2018-2023) & (Kiloton)

Table 9. Global Thermoplastic Styrene Block Copolymer (TPS) Sales Market Share by Type (2018-2023)

Table 10. Global Thermoplastic Styrene Block Copolymer (TPS) Revenue by Type (2018-2023) & (\$ million)

Table 11. Global Thermoplastic Styrene Block Copolymer (TPS) Revenue Market Share by Type (2018-2023)

Table 12. Global Thermoplastic Styrene Block Copolymer (TPS) Sale Price by Type (2018-2023) & (US\$/Ton)

Table 13. Global Thermoplastic Styrene Block Copolymer (TPS) Sales by Application (2018-2023) & (Kiloton)

Table 14. Global Thermoplastic Styrene Block Copolymer (TPS) Sales Market Share by Application (2018-2023)

Table 15. Global Thermoplastic Styrene Block Copolymer (TPS) Revenue by Application (2018-2023)

Table 16. Global Thermoplastic Styrene Block Copolymer (TPS) Revenue Market Share by Application (2018-2023)

Table 17. Global Thermoplastic Styrene Block Copolymer (TPS) Sale Price by Application (2018-2023) & (US\$/Ton)

Table 18. Global Thermoplastic Styrene Block Copolymer (TPS) Sales by Company (2018-2023) & (Kiloton)

Table 19. Global Thermoplastic Styrene Block Copolymer (TPS) Sales Market Share by Company (2018-2023)

Table 20. Global Thermoplastic Styrene Block Copolymer (TPS) Revenue by Company (2018-2023) (\$ Millions)



Table 21. Global Thermoplastic Styrene Block Copolymer (TPS) Revenue Market Share by Company (2018-2023)

Table 22. Global Thermoplastic Styrene Block Copolymer (TPS) Sale Price by Company (2018-2023) & (US\$/Ton)

Table 23. Key Manufacturers Thermoplastic Styrene Block Copolymer (TPS) Producing Area Distribution and Sales Area

Table 24. Players Thermoplastic Styrene Block Copolymer (TPS) Products Offered

Table 25. Thermoplastic Styrene Block Copolymer (TPS) Concentration Ratio (CR3, CR5 and CR10) & (2018-2023)

Table 26. New Products and Potential Entrants

Table 27. Mergers & Acquisitions, Expansion

Table 28. Global Thermoplastic Styrene Block Copolymer (TPS) Sales by Geographic Region (2018-2023) & (Kiloton)

Table 29. Global Thermoplastic Styrene Block Copolymer (TPS) Sales Market Share Geographic Region (2018-2023)

Table 30. Global Thermoplastic Styrene Block Copolymer (TPS) Revenue by Geographic Region (2018-2023) & (\$ millions)

Table 31. Global Thermoplastic Styrene Block Copolymer (TPS) Revenue Market Share by Geographic Region (2018-2023)

Table 32. Global Thermoplastic Styrene Block Copolymer (TPS) Sales by Country/Region (2018-2023) & (Kiloton)

Table 33. Global Thermoplastic Styrene Block Copolymer (TPS) Sales Market Share by Country/Region (2018-2023)

Table 34. Global Thermoplastic Styrene Block Copolymer (TPS) Revenue by Country/Region (2018-2023) & (\$ millions)

Table 35. Global Thermoplastic Styrene Block Copolymer (TPS) Revenue Market Share by Country/Region (2018-2023)

Table 36. Americas Thermoplastic Styrene Block Copolymer (TPS) Sales by Country (2018-2023) & (Kiloton)

Table 37. Americas Thermoplastic Styrene Block Copolymer (TPS) Sales Market Share by Country (2018-2023)

Table 38. Americas Thermoplastic Styrene Block Copolymer (TPS) Revenue by Country (2018-2023) & (\$ Millions)

Table 39. Americas Thermoplastic Styrene Block Copolymer (TPS) Revenue Market Share by Country (2018-2023)

Table 40. Americas Thermoplastic Styrene Block Copolymer (TPS) Sales by Type (2018-2023) & (Kiloton)

Table 41. Americas Thermoplastic Styrene Block Copolymer (TPS) Sales by Application (2018-2023) & (Kiloton)



- Table 42. APAC Thermoplastic Styrene Block Copolymer (TPS) Sales by Region (2018-2023) & (Kiloton)
- Table 43. APAC Thermoplastic Styrene Block Copolymer (TPS) Sales Market Share by Region (2018-2023)
- Table 44. APAC Thermoplastic Styrene Block Copolymer (TPS) Revenue by Region (2018-2023) & (\$ Millions)
- Table 45. APAC Thermoplastic Styrene Block Copolymer (TPS) Revenue Market Share by Region (2018-2023)
- Table 46. APAC Thermoplastic Styrene Block Copolymer (TPS) Sales by Type (2018-2023) & (Kiloton)
- Table 47. APAC Thermoplastic Styrene Block Copolymer (TPS) Sales by Application (2018-2023) & (Kiloton)
- Table 48. Europe Thermoplastic Styrene Block Copolymer (TPS) Sales by Country (2018-2023) & (Kiloton)
- Table 49. Europe Thermoplastic Styrene Block Copolymer (TPS) Sales Market Share by Country (2018-2023)
- Table 50. Europe Thermoplastic Styrene Block Copolymer (TPS) Revenue by Country (2018-2023) & (\$ Millions)
- Table 51. Europe Thermoplastic Styrene Block Copolymer (TPS) Revenue Market Share by Country (2018-2023)
- Table 52. Europe Thermoplastic Styrene Block Copolymer (TPS) Sales by Type (2018-2023) & (Kiloton)
- Table 53. Europe Thermoplastic Styrene Block Copolymer (TPS) Sales by Application (2018-2023) & (Kiloton)
- Table 54. Middle East & Africa Thermoplastic Styrene Block Copolymer (TPS) Sales by Country (2018-2023) & (Kiloton)
- Table 55. Middle East & Africa Thermoplastic Styrene Block Copolymer (TPS) Sales Market Share by Country (2018-2023)
- Table 56. Middle East & Africa Thermoplastic Styrene Block Copolymer (TPS) Revenue by Country (2018-2023) & (\$ Millions)
- Table 57. Middle East & Africa Thermoplastic Styrene Block Copolymer (TPS) Revenue Market Share by Country (2018-2023)
- Table 58. Middle East & Africa Thermoplastic Styrene Block Copolymer (TPS) Sales by Type (2018-2023) & (Kiloton)
- Table 59. Middle East & Africa Thermoplastic Styrene Block Copolymer (TPS) Sales by Application (2018-2023) & (Kiloton)
- Table 60. Key Market Drivers & Growth Opportunities of Thermoplastic Styrene Block Copolymer (TPS)
- Table 61. Key Market Challenges & Risks of Thermoplastic Styrene Block Copolymer



(TPS)

- Table 62. Key Industry Trends of Thermoplastic Styrene Block Copolymer (TPS)
- Table 63. Thermoplastic Styrene Block Copolymer (TPS) Raw Material
- Table 64. Key Suppliers of Raw Materials
- Table 65. Thermoplastic Styrene Block Copolymer (TPS) Distributors List
- Table 66. Thermoplastic Styrene Block Copolymer (TPS) Customer List
- Table 67. Global Thermoplastic Styrene Block Copolymer (TPS) Sales Forecast by Region (2024-2029) & (Kiloton)
- Table 68. Global Thermoplastic Styrene Block Copolymer (TPS) Revenue Forecast by Region (2024-2029) & (\$ millions)
- Table 69. Americas Thermoplastic Styrene Block Copolymer (TPS) Sales Forecast by Country (2024-2029) & (Kiloton)
- Table 70. Americas Thermoplastic Styrene Block Copolymer (TPS) Revenue Forecast by Country (2024-2029) & (\$ millions)
- Table 71. APAC Thermoplastic Styrene Block Copolymer (TPS) Sales Forecast by Region (2024-2029) & (Kiloton)
- Table 72. APAC Thermoplastic Styrene Block Copolymer (TPS) Revenue Forecast by Region (2024-2029) & (\$ millions)
- Table 73. Europe Thermoplastic Styrene Block Copolymer (TPS) Sales Forecast by Country (2024-2029) & (Kiloton)
- Table 74. Europe Thermoplastic Styrene Block Copolymer (TPS) Revenue Forecast by Country (2024-2029) & (\$ millions)
- Table 75. Middle East & Africa Thermoplastic Styrene Block Copolymer (TPS) Sales Forecast by Country (2024-2029) & (Kiloton)
- Table 76. Middle East & Africa Thermoplastic Styrene Block Copolymer (TPS) Revenue Forecast by Country (2024-2029) & (\$ millions)
- Table 77. Global Thermoplastic Styrene Block Copolymer (TPS) Sales Forecast by Type (2024-2029) & (Kiloton)
- Table 78. Global Thermoplastic Styrene Block Copolymer (TPS) Revenue Forecast by Type (2024-2029) & (\$ Millions)
- Table 79. Global Thermoplastic Styrene Block Copolymer (TPS) Sales Forecast by Application (2024-2029) & (Kiloton)
- Table 80. Global Thermoplastic Styrene Block Copolymer (TPS) Revenue Forecast by Application (2024-2029) & (\$ Millions)
- Table 81. Asahi Kasei Corporation Basic Information, Thermoplastic Styrene Block Copolymer (TPS) Manufacturing Base, Sales Area and Its Competitors
- Table 82. Asahi Kasei Corporation Thermoplastic Styrene Block Copolymer (TPS) Product Portfolios and Specifications
- Table 83. Asahi Kasei Corporation Thermoplastic Styrene Block Copolymer (TPS)



Sales (Kiloton), Revenue (\$ Million), Price (US\$/Ton) and Gross Margin (2018-2023)

Table 84. Asahi Kasei Corporation Main Business

Table 85. Asahi Kasei Corporation Latest Developments

Table 86. Avient Corporation Basic Information, Thermoplastic Styrene Block

Copolymer (TPS) Manufacturing Base, Sales Area and Its Competitors

Table 87. Avient Corporation Thermoplastic Styrene Block Copolymer (TPS) Product Portfolios and Specifications

Table 88. Avient Corporation Thermoplastic Styrene Block Copolymer (TPS) Sales

(Kiloton), Revenue (\$ Million), Price (US\$/Ton) and Gross Margin (2018-2023)

Table 89. Avient Corporation Main Business

Table 90. Avient Corporation Latest Developments

Table 91. SINOPEC Basic Information, Thermoplastic Styrene Block Copolymer (TPS)

Manufacturing Base, Sales Area and Its Competitors

Table 92. SINOPEC Thermoplastic Styrene Block Copolymer (TPS) Product Portfolios and Specifications

Table 93. SINOPEC Thermoplastic Styrene Block Copolymer (TPS) Sales (Kiloton),

Revenue (\$ Million), Price (US\$/Ton) and Gross Margin (2018-2023)

Table 94. SINOPEC Main Business

Table 95. SINOPEC Latest Developments

Table 96. INEOS Basic Information, Thermoplastic Styrene Block Copolymer (TPS)

Manufacturing Base, Sales Area and Its Competitors

Table 97. INEOS Thermoplastic Styrene Block Copolymer (TPS) Product Portfolios and Specifications

Table 98. INEOS Thermoplastic Styrene Block Copolymer (TPS) Sales (Kiloton),

Revenue (\$ Million), Price (US\$/Ton) and Gross Margin (2018-2023)

Table 99. INEOS Main Business

Table 100. INEOS Latest Developments

Table 101. JSR Corporation Basic Information, Thermoplastic Styrene Block Copolymer

(TPS) Manufacturing Base, Sales Area and Its Competitors

Table 102. JSR Corporation Thermoplastic Styrene Block Copolymer (TPS) Product

Portfolios and Specifications

Table 103. JSR Corporation Thermoplastic Styrene Block Copolymer (TPS) Sales

(Kiloton), Revenue (\$ Million), Price (US\$/Ton) and Gross Margin (2018-2023)

Table 104. JSR Corporation Main Business

Table 105. JSR Corporation Latest Developments

Table 106. Kraton Corporation Basic Information, Thermoplastic Styrene Block

Copolymer (TPS) Manufacturing Base, Sales Area and Its Competitors

Table 107. Kraton Corporation Thermoplastic Styrene Block Copolymer (TPS) Product Portfolios and Specifications



Table 108. Kraton Corporation Thermoplastic Styrene Block Copolymer (TPS) Sales (Kiloton), Revenue (\$ Million), Price (US\$/Ton) and Gross Margin (2018-2023)

Table 109. Kraton Corporation Main Business

Table 110. Kraton Corporation Latest Developments

Table 111. Kuraray Basic Information, Thermoplastic Styrene Block Copolymer (TPS) Manufacturing Base, Sales Area and Its Competitors

Table 112. Kuraray Thermoplastic Styrene Block Copolymer (TPS) Product Portfolios and Specifications

Table 113. Kuraray Thermoplastic Styrene Block Copolymer (TPS) Sales (Kiloton),

Revenue (\$ Million), Price (US\$/Ton) and Gross Margin (2018-2023)

Table 114. Kuraray Main Business

Table 115. Kuraray Latest Developments

Table 116. LCY Group Basic Information, Thermoplastic Styrene Block Copolymer (TPS) Manufacturing Base, Sales Area and Its Competitors

Table 117. LCY Group Thermoplastic Styrene Block Copolymer (TPS) Product Portfolios and Specifications

Table 118. LCY Group Thermoplastic Styrene Block Copolymer (TPS) Sales (Kiloton), Revenue (\$ Million), Price (US\$/Ton) and Gross Margin (2018-2023)

Table 119. LCY Group Main Business

Table 120. LCY Group Latest Developments

Table 121. LG Chem Basic Information, Thermoplastic Styrene Block Copolymer (TPS) Manufacturing Base, Sales Area and Its Competitors

Table 122. LG Chem Thermoplastic Styrene Block Copolymer (TPS) Product Portfolios and Specifications

Table 123. LG Chem Thermoplastic Styrene Block Copolymer (TPS) Sales (Kiloton),

Revenue (\$ Million), Price (US\$/Ton) and Gross Margin (2018-2023)

Table 124. LG Chem Main Business

Table 125. LG Chem Latest Developments

Table 126. TSRC Basic Information, Thermoplastic Styrene Block Copolymer (TPS)

Manufacturing Base, Sales Area and Its Competitors

Table 127. TSRC Thermoplastic Styrene Block Copolymer (TPS) Product Portfolios and Specifications

Table 128. TSRC Thermoplastic Styrene Block Copolymer (TPS) Sales (Kiloton),

Revenue (\$ Million), Price (US\$/Ton) and Gross Margin (2018-2023)

Table 129. TSRC Main Business

Table 130. TSRC Latest Developments

Table 131. Zeon Corporation Basic Information, Thermoplastic Styrene Block

Copolymer (TPS) Manufacturing Base, Sales Area and Its Competitors

Table 132. Zeon Corporation Thermoplastic Styrene Block Copolymer (TPS) Product



Portfolios and Specifications

Table 133. Zeon Corporation Thermoplastic Styrene Block Copolymer (TPS) Sales (Kiloton), Revenue (\$ Million), Price (US\$/Ton) and Gross Margin (2018-2023)

Table 134. Zeon Corporation Main Business

Table 135. Zeon Corporation Latest Developments



List Of Figures

LIST OF FIGURES

- Figure 1. Picture of Thermoplastic Styrene Block Copolymer (TPS)
- Figure 2. Thermoplastic Styrene Block Copolymer (TPS) Report Years Considered
- Figure 3. Research Objectives
- Figure 4. Research Methodology
- Figure 5. Research Process and Data Source
- Figure 6. Global Thermoplastic Styrene Block Copolymer (TPS) Sales Growth Rate 2018-2029 (Kiloton)
- Figure 7. Global Thermoplastic Styrene Block Copolymer (TPS) Revenue Growth Rate 2018-2029 (\$ Millions)
- Figure 8. Thermoplastic Styrene Block Copolymer (TPS) Sales by Region (2018, 2022 & 2029) & (\$ Millions)
- Figure 9. Product Picture of Styrene-Butadiene-Styrene (SBS)
- Figure 10. Product Picture of Styrene-Isoprene-Styrene (SIS)
- Figure 11. Product Picture of SEBS
- Figure 12. Product Picture of SEPS
- Figure 13. Product Picture of Others
- Figure 14. Global Thermoplastic Styrene Block Copolymer (TPS) Sales Market Share by Type in 2022
- Figure 15. Global Thermoplastic Styrene Block Copolymer (TPS) Revenue Market Share by Type (2018-2023)
- Figure 16. Thermoplastic Styrene Block Copolymer (TPS) Consumed in Asphalt Modification
- Figure 17. Global Thermoplastic Styrene Block Copolymer (TPS) Market: Asphalt Modification (2018-2023) & (Kiloton)
- Figure 18. Thermoplastic Styrene Block Copolymer (TPS) Consumed in Footwear
- Figure 19. Global Thermoplastic Styrene Block Copolymer (TPS) Market: Footwear (2018-2023) & (Kiloton)
- Figure 20. Thermoplastic Styrene Block Copolymer (TPS) Consumed in Polymer Modification
- Figure 21. Global Thermoplastic Styrene Block Copolymer (TPS) Market: Polymer Modification (2018-2023) & (Kiloton)
- Figure 22. Thermoplastic Styrene Block Copolymer (TPS) Consumed in Adhesives and Sealants
- Figure 23. Global Thermoplastic Styrene Block Copolymer (TPS) Market: Adhesives and Sealants (2018-2023) & (Kiloton)



- Figure 24. Thermoplastic Styrene Block Copolymer (TPS) Consumed in Other
- Figure 25. Global Thermoplastic Styrene Block Copolymer (TPS) Market: Other (2018-2023) & (Kiloton)
- Figure 26. Global Thermoplastic Styrene Block Copolymer (TPS) Sales Market Share by Application (2022)
- Figure 27. Global Thermoplastic Styrene Block Copolymer (TPS) Revenue Market Share by Application in 2022
- Figure 28. Thermoplastic Styrene Block Copolymer (TPS) Sales Market by Company in 2022 (Kiloton)
- Figure 29. Global Thermoplastic Styrene Block Copolymer (TPS) Sales Market Share by Company in 2022
- Figure 30. Thermoplastic Styrene Block Copolymer (TPS) Revenue Market by Company in 2022 (\$ Million)
- Figure 31. Global Thermoplastic Styrene Block Copolymer (TPS) Revenue Market Share by Company in 2022
- Figure 32. Global Thermoplastic Styrene Block Copolymer (TPS) Sales Market Share by Geographic Region (2018-2023)
- Figure 33. Global Thermoplastic Styrene Block Copolymer (TPS) Revenue Market Share by Geographic Region in 2022
- Figure 34. Americas Thermoplastic Styrene Block Copolymer (TPS) Sales 2018-2023 (Kiloton)
- Figure 35. Americas Thermoplastic Styrene Block Copolymer (TPS) Revenue 2018-2023 (\$ Millions)
- Figure 36. APAC Thermoplastic Styrene Block Copolymer (TPS) Sales 2018-2023 (Kiloton)
- Figure 37. APAC Thermoplastic Styrene Block Copolymer (TPS) Revenue 2018-2023 (\$ Millions)
- Figure 38. Europe Thermoplastic Styrene Block Copolymer (TPS) Sales 2018-2023 (Kiloton)
- Figure 39. Europe Thermoplastic Styrene Block Copolymer (TPS) Revenue 2018-2023 (\$ Millions)
- Figure 40. Middle East & Africa Thermoplastic Styrene Block Copolymer (TPS) Sales 2018-2023 (Kiloton)
- Figure 41. Middle East & Africa Thermoplastic Styrene Block Copolymer (TPS) Revenue 2018-2023 (\$ Millions)
- Figure 42. Americas Thermoplastic Styrene Block Copolymer (TPS) Sales Market Share by Country in 2022
- Figure 43. Americas Thermoplastic Styrene Block Copolymer (TPS) Revenue Market Share by Country in 2022



Figure 44. Americas Thermoplastic Styrene Block Copolymer (TPS) Sales Market Share by Type (2018-2023)

Figure 45. Americas Thermoplastic Styrene Block Copolymer (TPS) Sales Market Share by Application (2018-2023)

Figure 46. United States Thermoplastic Styrene Block Copolymer (TPS) Revenue Growth 2018-2023 (\$ Millions)

Figure 47. Canada Thermoplastic Styrene Block Copolymer (TPS) Revenue Growth 2018-2023 (\$ Millions)

Figure 48. Mexico Thermoplastic Styrene Block Copolymer (TPS) Revenue Growth 2018-2023 (\$ Millions)

Figure 49. Brazil Thermoplastic Styrene Block Copolymer (TPS) Revenue Growth 2018-2023 (\$ Millions)

Figure 50. APAC Thermoplastic Styrene Block Copolymer (TPS) Sales Market Share by Region in 2022

Figure 51. APAC Thermoplastic Styrene Block Copolymer (TPS) Revenue Market Share by Regions in 2022

Figure 52. APAC Thermoplastic Styrene Block Copolymer (TPS) Sales Market Share by Type (2018-2023)

Figure 53. APAC Thermoplastic Styrene Block Copolymer (TPS) Sales Market Share by Application (2018-2023)

Figure 54. China Thermoplastic Styrene Block Copolymer (TPS) Revenue Growth 2018-2023 (\$ Millions)

Figure 55. Japan Thermoplastic Styrene Block Copolymer (TPS) Revenue Growth 2018-2023 (\$ Millions)

Figure 56. South Korea Thermoplastic Styrene Block Copolymer (TPS) Revenue Growth 2018-2023 (\$ Millions)

Figure 57. Southeast Asia Thermoplastic Styrene Block Copolymer (TPS) Revenue Growth 2018-2023 (\$ Millions)

Figure 58. India Thermoplastic Styrene Block Copolymer (TPS) Revenue Growth 2018-2023 (\$ Millions)

Figure 59. Australia Thermoplastic Styrene Block Copolymer (TPS) Revenue Growth 2018-2023 (\$ Millions)

Figure 60. China Taiwan Thermoplastic Styrene Block Copolymer (TPS) Revenue Growth 2018-2023 (\$ Millions)

Figure 61. Europe Thermoplastic Styrene Block Copolymer (TPS) Sales Market Share by Country in 2022

Figure 62. Europe Thermoplastic Styrene Block Copolymer (TPS) Revenue Market Share by Country in 2022

Figure 63. Europe Thermoplastic Styrene Block Copolymer (TPS) Sales Market Share



by Type (2018-2023)

Figure 64. Europe Thermoplastic Styrene Block Copolymer (TPS) Sales Market Share by Application (2018-2023)

Figure 65. Germany Thermoplastic Styrene Block Copolymer (TPS) Revenue Growth 2018-2023 (\$ Millions)

Figure 66. France Thermoplastic Styrene Block Copolymer (TPS) Revenue Growth 2018-2023 (\$ Millions)

Figure 67. UK Thermoplastic Styrene Block Copolymer (TPS) Revenue Growth 2018-2023 (\$ Millions)

Figure 68. Italy Thermoplastic Styrene Block Copolymer (TPS) Revenue Growth 2018-2023 (\$ Millions)

Figure 69. Russia Thermoplastic Styrene Block Copolymer (TPS) Revenue Growth 2018-2023 (\$ Millions)

Figure 70. Middle East & Africa Thermoplastic Styrene Block Copolymer (TPS) Sales Market Share by Country in 2022

Figure 71. Middle East & Africa Thermoplastic Styrene Block Copolymer (TPS) Revenue Market Share by Country in 2022

Figure 72. Middle East & Africa Thermoplastic Styrene Block Copolymer (TPS) Sales Market Share by Type (2018-2023)

Figure 73. Middle East & Africa Thermoplastic Styrene Block Copolymer (TPS) Sales Market Share by Application (2018-2023)

Figure 74. Egypt Thermoplastic Styrene Block Copolymer (TPS) Revenue Growth 2018-2023 (\$ Millions)

Figure 75. South Africa Thermoplastic Styrene Block Copolymer (TPS) Revenue Growth 2018-2023 (\$ Millions)

Figure 76. Israel Thermoplastic Styrene Block Copolymer (TPS) Revenue Growth 2018-2023 (\$ Millions)

Figure 77. Turkey Thermoplastic Styrene Block Copolymer (TPS) Revenue Growth 2018-2023 (\$ Millions)

Figure 78. GCC Country Thermoplastic Styrene Block Copolymer (TPS) Revenue Growth 2018-2023 (\$ Millions)

Figure 79. Manufacturing Cost Structure Analysis of Thermoplastic Styrene Block Copolymer (TPS) in 2022

Figure 80. Manufacturing Process Analysis of Thermoplastic Styrene Block Copolymer (TPS)

Figure 81. Industry Chain Structure of Thermoplastic Styrene Block Copolymer (TPS)

Figure 82. Channels of Distribution

Figure 83. Global Thermoplastic Styrene Block Copolymer (TPS) Sales Market Forecast by Region (2024-2029)



Figure 84. Global Thermoplastic Styrene Block Copolymer (TPS) Revenue Market Share Forecast by Region (2024-2029)

Figure 85. Global Thermoplastic Styrene Block Copolymer (TPS) Sales Market Share Forecast by Type (2024-2029)

Figure 86. Global Thermoplastic Styrene Block Copolymer (TPS) Revenue Market Share Forecast by Type (2024-2029)

Figure 87. Global Thermoplastic Styrene Block Copolymer (TPS) Sales Market Share Forecast by Application (2024-2029)

Figure 88. Global Thermoplastic Styrene Block Copolymer (TPS) Revenue Market Share Forecast by Application (2024-2029)



I would like to order

Product name: Global Thermoplastic Styrene Block Copolymer (TPS) Market Growth 2023-2029

Product link: https://marketpublishers.com/r/G7588A82F7DAEN.html

Price: US\$ 3,660.00 (Single User License / Electronic Delivery)

If you want to order Corporate License or Hard Copy, please, contact our Customer

Service:

info@marketpublishers.com

Payment

To pay by Credit Card (Visa, MasterCard, American Express, PayPal), please, click button on product page https://marketpublishers.com/r/G7588A82F7DAEN.html

To pay by Wire Transfer, please, fill in your contact details in the form below:

First name:		
Last name:		
Email:		
Company:		
Address:		
City:		
Zip code:		
Country:		
Tel:		
Fax:		
Your message:		
	**All fields are required	
	Custumer signature	

Please, note that by ordering from marketpublishers.com you are agreeing to our Terms & Conditions at https://marketpublishers.com/docs/terms.html

To place an order via fax simply print this form, fill in the information below and fax the completed form to +44 20 7900 3970