

Global Thermoplastic Carbon Fiber Prepreg Market Growth 2024-2030

https://marketpublishers.com/r/GF2E06FC46C4EN.html

Date: June 2024

Pages: 121

Price: US\$ 3,660.00 (Single User License)

ID: GF2E06FC46C4EN

Abstracts

The report requires updating with new data and is sent in 48 hours after order is placed.

Thermoplastic carbon fiber prepreg refers to a composite material composed of carbon fiber reinforcements pre-impregnated with a thermoplastic polymer resin. This type of prepreg differs from traditional thermosetting carbon fiber prepreg, which uses a resin that cures irreversibly when heated.

The global Thermoplastic Carbon Fiber Prepreg market size is projected to grow from US\$ million in 2024 to US\$ million in 2030; it is expected to grow at a CAGR of %from 2024 to 2030.

LP Information, Inc. (LPI) 'newest research report, the "Thermoplastic Carbon Fiber Prepreg Industry Forecast" looks at past sales and reviews total world Thermoplastic Carbon Fiber Prepreg sales in 2023, providing a comprehensive analysis by region and market sector of projected Thermoplastic Carbon Fiber Prepreg sales for 2024 through 2030. With Thermoplastic Carbon Fiber Prepreg sales broken down by region, market sector and sub-sector, this report provides a detailed analysis in US\$ millions of the world Thermoplastic Carbon Fiber Prepreg industry.

This Insight Report provides a comprehensive analysis of the global Thermoplastic Carbon Fiber Prepreg landscape and highlights key trends related to product segmentation, company formation, revenue, and market share, latest development, and M&A activity. This report also analyzes the strategies of leading global companies with a focus on Thermoplastic Carbon Fiber Prepreg portfolios and capabilities, market entry strategies, market positions, and geographic footprints, to better understand these firms' unique position in an accelerating global Thermoplastic Carbon Fiber Prepreg



market.

This Insight Report evaluates the key market trends, drivers, and affecting factors shaping the global outlook for Thermoplastic Carbon Fiber Prepreg and breaks down the forecast by Type, by Application, geography, and market size to highlight emerging pockets of opportunity. With a transparent methodology based on hundreds of bottom-up qualitative and quantitative market inputs, this study forecast offers a highly nuanced view of the current state and future trajectory in the global Thermoplastic Carbon Fiber Prepreg.

United States market for Thermoplastic Carbon Fiber Prepreg is estimated to increase from US\$ million in 2023 to US\$ million by 2030, at a CAGR of % from 2024 through 2030.

China market for Thermoplastic Carbon Fiber Prepreg is estimated to increase from US\$ million in 2023 to US\$ million by 2030, at a CAGR of % from 2024 through 2030.

Europe market for Thermoplastic Carbon Fiber Prepreg is estimated to increase from US\$ million in 2023 to US\$ million by 2030, at a CAGR of % from 2024 through 2030.

Global key Thermoplastic Carbon Fiber Prepreg players cover Mitsubishi Chemical, Solvay, Teijin, Toray, Hexcel, etc. In terms of revenue, the global two largest companies occupied for a share nearly

% in 2023.

This report presents a comprehensive overview, market shares, and growth opportunities of Thermoplastic Carbon Fiber Prepreg market by product type, application, key manufacturers and key regions and countries.

Segmentation by Type:

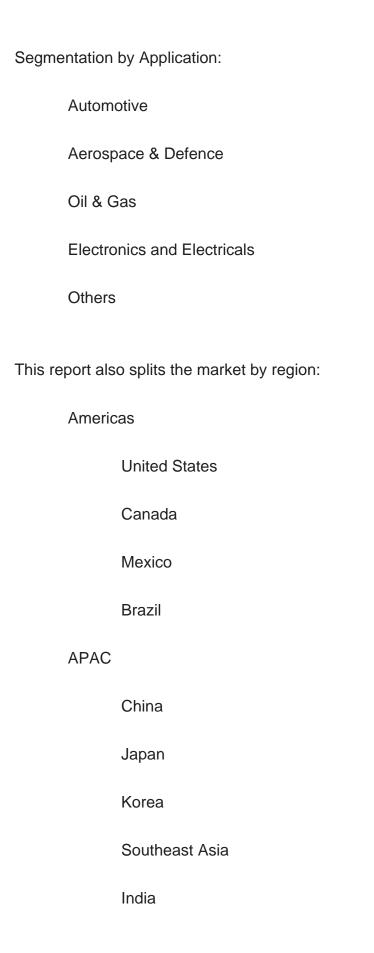
Polyetheretherketone (PEEK)

Polyetherketoneketone (PEKK)

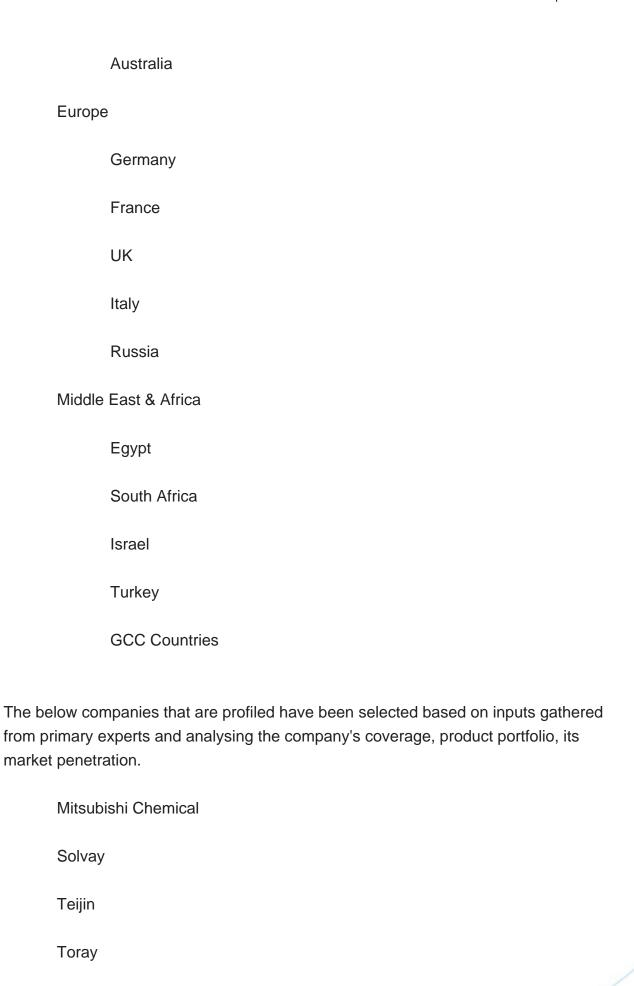
Polyphenylene sulfide (PPS)

Others

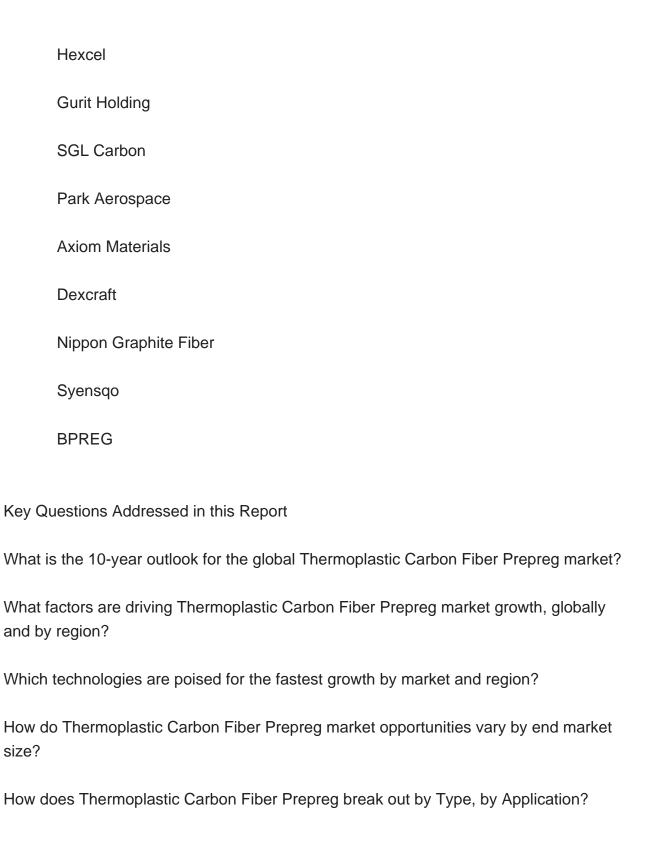














Contents

1 SCOPE OF THE REPORT

- 1.1 Market Introduction
- 1.2 Years Considered
- 1.3 Research Objectives
- 1.4 Market Research Methodology
- 1.5 Research Process and Data Source
- 1.6 Economic Indicators
- 1.7 Currency Considered
- 1.8 Market Estimation Caveats

2 EXECUTIVE SUMMARY

- 2.1 World Market Overview
 - 2.1.1 Global Thermoplastic Carbon Fiber Prepreg Annual Sales 2019-2030
- 2.1.2 World Current & Future Analysis for Thermoplastic Carbon Fiber Prepreg by Geographic Region, 2019, 2023 & 2030
- 2.1.3 World Current & Future Analysis for Thermoplastic Carbon Fiber Prepreg by Country/Region, 2019, 2023 & 2030
- 2.2 Thermoplastic Carbon Fiber Prepreg Segment by Type
 - 2.2.1 Polyetheretherketone (PEEK)
 - 2.2.2 Polyetherketoneketone (PEKK)
 - 2.2.3 Polyphenylene sulfide (PPS)
 - 2.2.4 Others
- 2.3 Thermoplastic Carbon Fiber Prepreg Sales by Type
- 2.3.1 Global Thermoplastic Carbon Fiber Prepreg Sales Market Share by Type (2019-2024)
- 2.3.2 Global Thermoplastic Carbon Fiber Prepreg Revenue and Market Share by Type (2019-2024)
- 2.3.3 Global Thermoplastic Carbon Fiber Prepreg Sale Price by Type (2019-2024)
- 2.4 Thermoplastic Carbon Fiber Prepreg Segment by Application
 - 2.4.1 Automotive
 - 2.4.2 Aerospace & Defence
 - 2.4.3 Oil & Gas
 - 2.4.4 Electronics and Electricals
 - 2.4.5 Others
- 2.5 Thermoplastic Carbon Fiber Prepreg Sales by Application



- 2.5.1 Global Thermoplastic Carbon Fiber Prepreg Sale Market Share by Application (2019-2024)
- 2.5.2 Global Thermoplastic Carbon Fiber Prepreg Revenue and Market Share by Application (2019-2024)
- 2.5.3 Global Thermoplastic Carbon Fiber Prepreg Sale Price by Application (2019-2024)

3 GLOBAL BY COMPANY

- 3.1 Global Thermoplastic Carbon Fiber Prepreg Breakdown Data by Company
- 3.1.1 Global Thermoplastic Carbon Fiber Prepreg Annual Sales by Company (2019-2024)
- 3.1.2 Global Thermoplastic Carbon Fiber Prepreg Sales Market Share by Company (2019-2024)
- 3.2 Global Thermoplastic Carbon Fiber Prepreg Annual Revenue by Company (2019-2024)
 - 3.2.1 Global Thermoplastic Carbon Fiber Prepreg Revenue by Company (2019-2024)
- 3.2.2 Global Thermoplastic Carbon Fiber Prepreg Revenue Market Share by Company (2019-2024)
- 3.3 Global Thermoplastic Carbon Fiber Prepreg Sale Price by Company
- 3.4 Key Manufacturers Thermoplastic Carbon Fiber Prepreg Producing Area Distribution, Sales Area, Product Type
- 3.4.1 Key Manufacturers Thermoplastic Carbon Fiber Prepreg Product Location Distribution
- 3.4.2 Players Thermoplastic Carbon Fiber Prepreg Products Offered
- 3.5 Market Concentration Rate Analysis
 - 3.5.1 Competition Landscape Analysis
 - 3.5.2 Concentration Ratio (CR3, CR5 and CR10) & (2019-2024)
- 3.6 New Products and Potential Entrants
- 3.7 Market M&A Activity & Strategy

4 WORLD HISTORIC REVIEW FOR THERMOPLASTIC CARBON FIBER PREPREG BY GEOGRAPHIC REGION

- 4.1 World Historic Thermoplastic Carbon Fiber Prepreg Market Size by Geographic Region (2019-2024)
- 4.1.1 Global Thermoplastic Carbon Fiber Prepreg Annual Sales by Geographic Region (2019-2024)
- 4.1.2 Global Thermoplastic Carbon Fiber Prepreg Annual Revenue by Geographic



Region (2019-2024)

- 4.2 World Historic Thermoplastic Carbon Fiber Prepreg Market Size by Country/Region (2019-2024)
- 4.2.1 Global Thermoplastic Carbon Fiber Prepreg Annual Sales by Country/Region (2019-2024)
- 4.2.2 Global Thermoplastic Carbon Fiber Prepreg Annual Revenue by Country/Region (2019-2024)
- 4.3 Americas Thermoplastic Carbon Fiber Prepreg Sales Growth
- 4.4 APAC Thermoplastic Carbon Fiber Prepreg Sales Growth
- 4.5 Europe Thermoplastic Carbon Fiber Prepreg Sales Growth
- 4.6 Middle East & Africa Thermoplastic Carbon Fiber Prepreg Sales Growth

5 AMERICAS

- 5.1 Americas Thermoplastic Carbon Fiber Prepreg Sales by Country
 - 5.1.1 Americas Thermoplastic Carbon Fiber Prepreg Sales by Country (2019-2024)
 - 5.1.2 Americas Thermoplastic Carbon Fiber Prepreg Revenue by Country (2019-2024)
- 5.2 Americas Thermoplastic Carbon Fiber Prepreg Sales by Type (2019-2024)
- 5.3 Americas Thermoplastic Carbon Fiber Prepreg Sales by Application (2019-2024)
- 5.4 United States
- 5.5 Canada
- 5.6 Mexico
- 5.7 Brazil

6 APAC

- 6.1 APAC Thermoplastic Carbon Fiber Prepreg Sales by Region
 - 6.1.1 APAC Thermoplastic Carbon Fiber Prepreg Sales by Region (2019-2024)
 - 6.1.2 APAC Thermoplastic Carbon Fiber Prepreg Revenue by Region (2019-2024)
- 6.2 APAC Thermoplastic Carbon Fiber Prepreg Sales by Type (2019-2024)
- 6.3 APAC Thermoplastic Carbon Fiber Prepreg Sales by Application (2019-2024)
- 6.4 China
- 6.5 Japan
- 6.6 South Korea
- 6.7 Southeast Asia
- 6.8 India
- 6.9 Australia
- 6.10 China Taiwan



7 EUROPE

- 7.1 Europe Thermoplastic Carbon Fiber Prepreg by Country
 - 7.1.1 Europe Thermoplastic Carbon Fiber Prepreg Sales by Country (2019-2024)
 - 7.1.2 Europe Thermoplastic Carbon Fiber Prepreg Revenue by Country (2019-2024)
- 7.2 Europe Thermoplastic Carbon Fiber Prepreg Sales by Type (2019-2024)
- 7.3 Europe Thermoplastic Carbon Fiber Prepreg Sales by Application (2019-2024)
- 7.4 Germany
- 7.5 France
- 7.6 UK
- 7.7 Italy
- 7.8 Russia

8 MIDDLE EAST & AFRICA

- 8.1 Middle East & Africa Thermoplastic Carbon Fiber Prepreg by Country
- 8.1.1 Middle East & Africa Thermoplastic Carbon Fiber Prepreg Sales by Country (2019-2024)
- 8.1.2 Middle East & Africa Thermoplastic Carbon Fiber Prepreg Revenue by Country (2019-2024)
- 8.2 Middle East & Africa Thermoplastic Carbon Fiber Prepreg Sales by Type (2019-2024)
- 8.3 Middle East & Africa Thermoplastic Carbon Fiber Prepreg Sales by Application (2019-2024)
- 8.4 Egypt
- 8.5 South Africa
- 8.6 Israel
- 8.7 Turkey
- 8.8 GCC Countries

9 MARKET DRIVERS, CHALLENGES AND TRENDS

- 9.1 Market Drivers & Growth Opportunities
- 9.2 Market Challenges & Risks
- 9.3 Industry Trends

10 MANUFACTURING COST STRUCTURE ANALYSIS

10.1 Raw Material and Suppliers



- 10.2 Manufacturing Cost Structure Analysis of Thermoplastic Carbon Fiber Prepreg
- 10.3 Manufacturing Process Analysis of Thermoplastic Carbon Fiber Prepreg
- 10.4 Industry Chain Structure of Thermoplastic Carbon Fiber Prepreg

11 MARKETING, DISTRIBUTORS AND CUSTOMER

- 11.1 Sales Channel
 - 11.1.1 Direct Channels
 - 11.1.2 Indirect Channels
- 11.2 Thermoplastic Carbon Fiber Prepreg Distributors
- 11.3 Thermoplastic Carbon Fiber Prepreg Customer

12 WORLD FORECAST REVIEW FOR THERMOPLASTIC CARBON FIBER PREPREG BY GEOGRAPHIC REGION

- 12.1 Global Thermoplastic Carbon Fiber Prepreg Market Size Forecast by Region
 - 12.1.1 Global Thermoplastic Carbon Fiber Prepreg Forecast by Region (2025-2030)
- 12.1.2 Global Thermoplastic Carbon Fiber Prepreg Annual Revenue Forecast by Region (2025-2030)
- 12.2 Americas Forecast by Country (2025-2030)
- 12.3 APAC Forecast by Region (2025-2030)
- 12.4 Europe Forecast by Country (2025-2030)
- 12.5 Middle East & Africa Forecast by Country (2025-2030)
- 12.6 Global Thermoplastic Carbon Fiber Prepreg Forecast by Type (2025-2030)
- 12.7 Global Thermoplastic Carbon Fiber Prepreg Forecast by Application (2025-2030)

13 KEY PLAYERS ANALYSIS

- 13.1 Mitsubishi Chemical
 - 13.1.1 Mitsubishi Chemical Company Information
- 13.1.2 Mitsubishi Chemical Thermoplastic Carbon Fiber Prepreg Product Portfolios and Specifications
- 13.1.3 Mitsubishi Chemical Thermoplastic Carbon Fiber Prepreg Sales, Revenue, Price and Gross Margin (2019-2024)
 - 13.1.4 Mitsubishi Chemical Main Business Overview
 - 13.1.5 Mitsubishi Chemical Latest Developments
- 13.2 Solvay
 - 13.2.1 Solvay Company Information
 - 13.2.2 Solvay Thermoplastic Carbon Fiber Prepreg Product Portfolios and



Specifications

- 13.2.3 Solvay Thermoplastic Carbon Fiber Prepreg Sales, Revenue, Price and Gross Margin (2019-2024)
 - 13.2.4 Solvay Main Business Overview
 - 13.2.5 Solvay Latest Developments
- 13.3 Teijin
 - 13.3.1 Teijin Company Information
- 13.3.2 Teijin Thermoplastic Carbon Fiber Prepreg Product Portfolios and Specifications
- 13.3.3 Teijin Thermoplastic Carbon Fiber Prepreg Sales, Revenue, Price and Gross Margin (2019-2024)
 - 13.3.4 Teijin Main Business Overview
 - 13.3.5 Teijin Latest Developments
- 13.4 Toray
 - 13.4.1 Toray Company Information
- 13.4.2 Toray Thermoplastic Carbon Fiber Prepreg Product Portfolios and Specifications
- 13.4.3 Toray Thermoplastic Carbon Fiber Prepreg Sales, Revenue, Price and Gross Margin (2019-2024)
 - 13.4.4 Toray Main Business Overview
 - 13.4.5 Toray Latest Developments
- 13.5 Hexcel
 - 13.5.1 Hexcel Company Information
- 13.5.2 Hexcel Thermoplastic Carbon Fiber Prepreg Product Portfolios and Specifications
- 13.5.3 Hexcel Thermoplastic Carbon Fiber Prepreg Sales, Revenue, Price and Gross Margin (2019-2024)
 - 13.5.4 Hexcel Main Business Overview
 - 13.5.5 Hexcel Latest Developments
- 13.6 Gurit Holding
 - 13.6.1 Gurit Holding Company Information
- 13.6.2 Gurit Holding Thermoplastic Carbon Fiber Prepreg Product Portfolios and Specifications
- 13.6.3 Gurit Holding Thermoplastic Carbon Fiber Prepreg Sales, Revenue, Price and Gross Margin (2019-2024)
 - 13.6.4 Gurit Holding Main Business Overview
 - 13.6.5 Gurit Holding Latest Developments
- 13.7 SGL Carbon
- 13.7.1 SGL Carbon Company Information



- 13.7.2 SGL Carbon Thermoplastic Carbon Fiber Prepreg Product Portfolios and Specifications
- 13.7.3 SGL Carbon Thermoplastic Carbon Fiber Prepreg Sales, Revenue, Price and Gross Margin (2019-2024)
 - 13.7.4 SGL Carbon Main Business Overview
 - 13.7.5 SGL Carbon Latest Developments
- 13.8 Park Aerospace
 - 13.8.1 Park Aerospace Company Information
- 13.8.2 Park Aerospace Thermoplastic Carbon Fiber Prepreg Product Portfolios and Specifications
- 13.8.3 Park Aerospace Thermoplastic Carbon Fiber Prepreg Sales, Revenue, Price and Gross Margin (2019-2024)
 - 13.8.4 Park Aerospace Main Business Overview
 - 13.8.5 Park Aerospace Latest Developments
- 13.9 Axiom Materials
- 13.9.1 Axiom Materials Company Information
- 13.9.2 Axiom Materials Thermoplastic Carbon Fiber Prepreg Product Portfolios and Specifications
- 13.9.3 Axiom Materials Thermoplastic Carbon Fiber Prepreg Sales, Revenue, Price and Gross Margin (2019-2024)
 - 13.9.4 Axiom Materials Main Business Overview
 - 13.9.5 Axiom Materials Latest Developments
- 13.10 Dexcraft
 - 13.10.1 Dexcraft Company Information
- 13.10.2 Dexcraft Thermoplastic Carbon Fiber Prepreg Product Portfolios and Specifications
- 13.10.3 Dexcraft Thermoplastic Carbon Fiber Prepreg Sales, Revenue, Price and Gross Margin (2019-2024)
 - 13.10.4 Dexcraft Main Business Overview
 - 13.10.5 Dexcraft Latest Developments
- 13.11 Nippon Graphite Fiber
 - 13.11.1 Nippon Graphite Fiber Company Information
- 13.11.2 Nippon Graphite Fiber Thermoplastic Carbon Fiber Prepreg Product Portfolios and Specifications
- 13.11.3 Nippon Graphite Fiber Thermoplastic Carbon Fiber Prepreg Sales, Revenue, Price and Gross Margin (2019-2024)
 - 13.11.4 Nippon Graphite Fiber Main Business Overview
 - 13.11.5 Nippon Graphite Fiber Latest Developments
- 13.12 Syensqo



- 13.12.1 Syensqo Company Information
- 13.12.2 Syensqo Thermoplastic Carbon Fiber Prepreg Product Portfolios and Specifications
- 13.12.3 Syensqo Thermoplastic Carbon Fiber Prepreg Sales, Revenue, Price and Gross Margin (2019-2024)
 - 13.12.4 Syensqo Main Business Overview
 - 13.12.5 Syensqo Latest Developments
- 13.13 BPREG
 - 13.13.1 BPREG Company Information
- 13.13.2 BPREG Thermoplastic Carbon Fiber Prepreg Product Portfolios and Specifications
- 13.13.3 BPREG Thermoplastic Carbon Fiber Prepreg Sales, Revenue, Price and Gross Margin (2019-2024)
 - 13.13.4 BPREG Main Business Overview
 - 13.13.5 BPREG Latest Developments

14 RESEARCH FINDINGS AND CONCLUSION



List Of Tables

LIST OF TABLES

- Table 1. Thermoplastic Carbon Fiber Prepreg Annual Sales CAGR by Geographic Region (2019, 2023 & 2030) & (\$ millions)
- Table 2. Thermoplastic Carbon Fiber Prepreg Annual Sales CAGR by Country/Region (2019, 2023 & 2030) & (\$ millions)
- Table 3. Major Players of Polyetheretherketone (PEEK)
- Table 4. Major Players of Polyetherketoneketone (PEKK)
- Table 5. Major Players of Polyphenylene sulfide (PPS)
- Table 6. Major Players of Others
- Table 7. Global Thermoplastic Carbon Fiber Prepreg Sales by Type (2019-2024) & (Tons)
- Table 8. Global Thermoplastic Carbon Fiber Prepreg Sales Market Share by Type (2019-2024)
- Table 9. Global Thermoplastic Carbon Fiber Prepreg Revenue by Type (2019-2024) & (\$ million)
- Table 10. Global Thermoplastic Carbon Fiber Prepreg Revenue Market Share by Type (2019-2024)
- Table 11. Global Thermoplastic Carbon Fiber Prepreg Sale Price by Type (2019-2024) & (US\$/Ton)
- Table 12. Global Thermoplastic Carbon Fiber Prepreg Sale by Application (2019-2024) & (Tons)
- Table 13. Global Thermoplastic Carbon Fiber Prepreg Sale Market Share by Application (2019-2024)
- Table 14. Global Thermoplastic Carbon Fiber Prepreg Revenue by Application (2019-2024) & (\$ million)
- Table 15. Global Thermoplastic Carbon Fiber Prepreg Revenue Market Share by Application (2019-2024)
- Table 16. Global Thermoplastic Carbon Fiber Prepreg Sale Price by Application (2019-2024) & (US\$/Ton)
- Table 17. Global Thermoplastic Carbon Fiber Prepreg Sales by Company (2019-2024) & (Tons)
- Table 18. Global Thermoplastic Carbon Fiber Prepreg Sales Market Share by Company (2019-2024)
- Table 19. Global Thermoplastic Carbon Fiber Prepreg Revenue by Company (2019-2024) & (\$ millions)
- Table 20. Global Thermoplastic Carbon Fiber Prepreg Revenue Market Share by



Company (2019-2024)

Table 21. Global Thermoplastic Carbon Fiber Prepreg Sale Price by Company (2019-2024) & (US\$/Ton)

Table 22. Key Manufacturers Thermoplastic Carbon Fiber Prepreg Producing Area Distribution and Sales Area

Table 23. Players Thermoplastic Carbon Fiber Prepreg Products Offered

Table 24. Thermoplastic Carbon Fiber Prepreg Concentration Ratio (CR3, CR5 and CR10) & (2019-2024)

Table 25. New Products and Potential Entrants

Table 26. Market M&A Activity & Strategy

Table 27. Global Thermoplastic Carbon Fiber Prepreg Sales by Geographic Region (2019-2024) & (Tons)

Table 28. Global Thermoplastic Carbon Fiber Prepreg Sales Market Share Geographic Region (2019-2024)

Table 29. Global Thermoplastic Carbon Fiber Prepreg Revenue by Geographic Region (2019-2024) & (\$ millions)

Table 30. Global Thermoplastic Carbon Fiber Prepreg Revenue Market Share by Geographic Region (2019-2024)

Table 31. Global Thermoplastic Carbon Fiber Prepreg Sales by Country/Region (2019-2024) & (Tons)

Table 32. Global Thermoplastic Carbon Fiber Prepreg Sales Market Share by Country/Region (2019-2024)

Table 33. Global Thermoplastic Carbon Fiber Prepreg Revenue by Country/Region (2019-2024) & (\$ millions)

Table 34. Global Thermoplastic Carbon Fiber Prepreg Revenue Market Share by Country/Region (2019-2024)

Table 35. Americas Thermoplastic Carbon Fiber Prepreg Sales by Country (2019-2024) & (Tons)

Table 36. Americas Thermoplastic Carbon Fiber Prepreg Sales Market Share by Country (2019-2024)

Table 37. Americas Thermoplastic Carbon Fiber Prepreg Revenue by Country (2019-2024) & (\$ millions)

Table 38. Americas Thermoplastic Carbon Fiber Prepreg Sales by Type (2019-2024) & (Tons)

Table 39. Americas Thermoplastic Carbon Fiber Prepreg Sales by Application (2019-2024) & (Tons)

Table 40. APAC Thermoplastic Carbon Fiber Prepreg Sales by Region (2019-2024) & (Tons)

Table 41. APAC Thermoplastic Carbon Fiber Prepreg Sales Market Share by Region



(2019-2024)

Table 42. APAC Thermoplastic Carbon Fiber Prepreg Revenue by Region (2019-2024) & (\$ millions)

Table 43. APAC Thermoplastic Carbon Fiber Prepreg Sales by Type (2019-2024) & (Tons)

Table 44. APAC Thermoplastic Carbon Fiber Prepreg Sales by Application (2019-2024) & (Tons)

Table 45. Europe Thermoplastic Carbon Fiber Prepreg Sales by Country (2019-2024) & (Tons)

Table 46. Europe Thermoplastic Carbon Fiber Prepreg Revenue by Country (2019-2024) & (\$ millions)

Table 47. Europe Thermoplastic Carbon Fiber Prepreg Sales by Type (2019-2024) & (Tons)

Table 48. Europe Thermoplastic Carbon Fiber Prepreg Sales by Application (2019-2024) & (Tons)

Table 49. Middle East & Africa Thermoplastic Carbon Fiber Prepreg Sales by Country (2019-2024) & (Tons)

Table 50. Middle East & Africa Thermoplastic Carbon Fiber Prepreg Revenue Market Share by Country (2019-2024)

Table 51. Middle East & Africa Thermoplastic Carbon Fiber Prepreg Sales by Type (2019-2024) & (Tons)

Table 52. Middle East & Africa Thermoplastic Carbon Fiber Prepreg Sales by Application (2019-2024) & (Tons)

Table 53. Key Market Drivers & Growth Opportunities of Thermoplastic Carbon Fiber Prepreg

Table 54. Key Market Challenges & Risks of Thermoplastic Carbon Fiber Prepreg

Table 55. Key Industry Trends of Thermoplastic Carbon Fiber Prepreg

Table 56. Thermoplastic Carbon Fiber Prepreg Raw Material

Table 57. Key Suppliers of Raw Materials

Table 58. Thermoplastic Carbon Fiber Prepreg Distributors List

Table 59. Thermoplastic Carbon Fiber Prepreg Customer List

Table 60. Global Thermoplastic Carbon Fiber Prepreg Sales Forecast by Region (2025-2030) & (Tons)

Table 61. Global Thermoplastic Carbon Fiber Prepreg Revenue Forecast by Region (2025-2030) & (\$ millions)

Table 62. Americas Thermoplastic Carbon Fiber Prepreg Sales Forecast by Country (2025-2030) & (Tons)

Table 63. Americas Thermoplastic Carbon Fiber Prepreg Annual Revenue Forecast by Country (2025-2030) & (\$ millions)



Table 64. APAC Thermoplastic Carbon Fiber Prepreg Sales Forecast by Region (2025-2030) & (Tons)

Table 65. APAC Thermoplastic Carbon Fiber Prepreg Annual Revenue Forecast by Region (2025-2030) & (\$ millions)

Table 66. Europe Thermoplastic Carbon Fiber Prepreg Sales Forecast by Country (2025-2030) & (Tons)

Table 67. Europe Thermoplastic Carbon Fiber Prepreg Revenue Forecast by Country (2025-2030) & (\$ millions)

Table 68. Middle East & Africa Thermoplastic Carbon Fiber Prepreg Sales Forecast by Country (2025-2030) & (Tons)

Table 69. Middle East & Africa Thermoplastic Carbon Fiber Prepreg Revenue Forecast by Country (2025-2030) & (\$ millions)

Table 70. Global Thermoplastic Carbon Fiber Prepreg Sales Forecast by Type (2025-2030) & (Tons)

Table 71. Global Thermoplastic Carbon Fiber Prepreg Revenue Forecast by Type (2025-2030) & (\$ millions)

Table 72. Global Thermoplastic Carbon Fiber Prepreg Sales Forecast by Application (2025-2030) & (Tons)

Table 73. Global Thermoplastic Carbon Fiber Prepreg Revenue Forecast by Application (2025-2030) & (\$ millions)

Table 74. Mitsubishi Chemical Basic Information, Thermoplastic Carbon Fiber Prepreg Manufacturing Base, Sales Area and Its Competitors

Table 75. Mitsubishi Chemical Thermoplastic Carbon Fiber Prepreg Product Portfolios and Specifications

Table 76. Mitsubishi Chemical Thermoplastic Carbon Fiber Prepreg Sales (Tons),

Revenue (\$ Million), Price (US\$/Ton) and Gross Margin (2019-2024)

Table 77. Mitsubishi Chemical Main Business

Table 78. Mitsubishi Chemical Latest Developments

Table 79. Solvay Basic Information, Thermoplastic Carbon Fiber Prepreg Manufacturing Base, Sales Area and Its Competitors

Table 80. Solvay Thermoplastic Carbon Fiber Prepreg Product Portfolios and Specifications

Table 81. Solvay Thermoplastic Carbon Fiber Prepreg Sales (Tons), Revenue (\$ Million), Price (US\$/Ton) and Gross Margin (2019-2024)

Table 82. Solvay Main Business

Table 83. Solvay Latest Developments

Table 84. Teijin Basic Information, Thermoplastic Carbon Fiber Prepreg Manufacturing Base, Sales Area and Its Competitors

Table 85. Teijin Thermoplastic Carbon Fiber Prepreg Product Portfolios and



Specifications

Table 86. Teijin Thermoplastic Carbon Fiber Prepreg Sales (Tons), Revenue (\$ Million),

Price (US\$/Ton) and Gross Margin (2019-2024)

Table 87. Teijin Main Business

Table 88. Teijin Latest Developments

Table 89. Toray Basic Information, Thermoplastic Carbon Fiber Prepreg Manufacturing

Base, Sales Area and Its Competitors

Table 90. Toray Thermoplastic Carbon Fiber Prepreg Product Portfolios and

Specifications

Table 91. Toray Thermoplastic Carbon Fiber Prepreg Sales (Tons), Revenue (\$ Million),

Price (US\$/Ton) and Gross Margin (2019-2024)

Table 92. Toray Main Business

Table 93. Toray Latest Developments

Table 94. Hexcel Basic Information, Thermoplastic Carbon Fiber Prepreg Manufacturing

Base, Sales Area and Its Competitors

Table 95. Hexcel Thermoplastic Carbon Fiber Prepreg Product Portfolios and

Specifications

Table 96. Hexcel Thermoplastic Carbon Fiber Prepreg Sales (Tons), Revenue (\$

Million), Price (US\$/Ton) and Gross Margin (2019-2024)

Table 97. Hexcel Main Business

Table 98. Hexcel Latest Developments

Table 99. Gurit Holding Basic Information, Thermoplastic Carbon Fiber Prepreg

Manufacturing Base, Sales Area and Its Competitors

Table 100. Gurit Holding Thermoplastic Carbon Fiber Prepreg Product Portfolios and

Specifications

Table 101. Gurit Holding Thermoplastic Carbon Fiber Prepreg Sales (Tons), Revenue

(\$ Million), Price (US\$/Ton) and Gross Margin (2019-2024)

Table 102. Gurit Holding Main Business

Table 103. Gurit Holding Latest Developments

Table 104. SGL Carbon Basic Information, Thermoplastic Carbon Fiber Prepreg

Manufacturing Base, Sales Area and Its Competitors

Table 105. SGL Carbon Thermoplastic Carbon Fiber Prepreg Product Portfolios and

Specifications

Table 106. SGL Carbon Thermoplastic Carbon Fiber Prepreg Sales (Tons), Revenue (\$

Million), Price (US\$/Ton) and Gross Margin (2019-2024)

Table 107. SGL Carbon Main Business

Table 108. SGL Carbon Latest Developments

Table 109. Park Aerospace Basic Information, Thermoplastic Carbon Fiber Prepreg

Manufacturing Base, Sales Area and Its Competitors



Table 110. Park Aerospace Thermoplastic Carbon Fiber Prepreg Product Portfolios and Specifications

Table 111. Park Aerospace Thermoplastic Carbon Fiber Prepreg Sales (Tons),

Revenue (\$ Million), Price (US\$/Ton) and Gross Margin (2019-2024)

Table 112. Park Aerospace Main Business

Table 113. Park Aerospace Latest Developments

Table 114. Axiom Materials Basic Information, Thermoplastic Carbon Fiber Prepreg

Manufacturing Base, Sales Area and Its Competitors

Table 115. Axiom Materials Thermoplastic Carbon Fiber Prepreg Product Portfolios and Specifications

Table 116. Axiom Materials Thermoplastic Carbon Fiber Prepreg Sales (Tons),

Revenue (\$ Million), Price (US\$/Ton) and Gross Margin (2019-2024)

Table 117. Axiom Materials Main Business

Table 118. Axiom Materials Latest Developments

Table 119. Dexcraft Basic Information, Thermoplastic Carbon Fiber Prepreg

Manufacturing Base, Sales Area and Its Competitors

Table 120. Dexcraft Thermoplastic Carbon Fiber Prepreg Product Portfolios and Specifications

Table 121. Dexcraft Thermoplastic Carbon Fiber Prepreg Sales (Tons), Revenue (\$

Million), Price (US\$/Ton) and Gross Margin (2019-2024)

Table 122. Dexcraft Main Business

Table 123. Dexcraft Latest Developments

Table 124. Nippon Graphite Fiber Basic Information, Thermoplastic Carbon Fiber

Prepreg Manufacturing Base, Sales Area and Its Competitors

Table 125. Nippon Graphite Fiber Thermoplastic Carbon Fiber Prepreg Product Portfolios and Specifications

Table 126. Nippon Graphite Fiber Thermoplastic Carbon Fiber Prepreg Sales (Tons),

Revenue (\$ Million), Price (US\$/Ton) and Gross Margin (2019-2024)

Table 127. Nippon Graphite Fiber Main Business

Table 128. Nippon Graphite Fiber Latest Developments

Table 129. Syensqo Basic Information, Thermoplastic Carbon Fiber Prepreg

Manufacturing Base, Sales Area and Its Competitors

Table 130. Syensqo Thermoplastic Carbon Fiber Prepreg Product Portfolios and Specifications

Table 131. Syensqo Thermoplastic Carbon Fiber Prepreg Sales (Tons), Revenue (\$

Million), Price (US\$/Ton) and Gross Margin (2019-2024)

Table 132. Syensqo Main Business

Table 133. Syensqo Latest Developments

Table 134. BPREG Basic Information, Thermoplastic Carbon Fiber Prepreg



Manufacturing Base, Sales Area and Its Competitors

Table 135. BPREG Thermoplastic Carbon Fiber Prepreg Product Portfolios and Specifications

Table 136. BPREG Thermoplastic Carbon Fiber Prepreg Sales (Tons), Revenue (\$ Million), Price (US\$/Ton) and Gross Margin (2019-2024)

Table 137. BPREG Main Business

Table 138. BPREG Latest Developments



List Of Figures

LIST OF FIGURES

- Figure 1. Picture of Thermoplastic Carbon Fiber Prepreg
- Figure 2. Thermoplastic Carbon Fiber Prepreg Report Years Considered
- Figure 3. Research Objectives
- Figure 4. Research Methodology
- Figure 5. Research Process and Data Source
- Figure 6. Global Thermoplastic Carbon Fiber Prepreg Sales Growth Rate 2019-2030 (Tons)
- Figure 7. Global Thermoplastic Carbon Fiber Prepreg Revenue Growth Rate 2019-2030 (\$ millions)
- Figure 8. Thermoplastic Carbon Fiber Prepreg Sales by Geographic Region (2019, 2023 & 2030) & (\$ millions)
- Figure 9. Thermoplastic Carbon Fiber Prepreg Sales Market Share by Country/Region (2023)
- Figure 10. Thermoplastic Carbon Fiber Prepreg Sales Market Share by Country/Region (2019, 2023 & 2030)
- Figure 11. Product Picture of Polyetheretherketone (PEEK)
- Figure 12. Product Picture of Polyetherketoneketone (PEKK)
- Figure 13. Product Picture of Polyphenylene sulfide (PPS)
- Figure 14. Product Picture of Others
- Figure 15. Global Thermoplastic Carbon Fiber Prepreg Sales Market Share by Type in 2023
- Figure 16. Global Thermoplastic Carbon Fiber Prepreg Revenue Market Share by Type (2019-2024)
- Figure 17. Thermoplastic Carbon Fiber Prepreg Consumed in Automotive
- Figure 18. Global Thermoplastic Carbon Fiber Prepreg Market: Automotive (2019-2024) & (Tons)
- Figure 19. Thermoplastic Carbon Fiber Prepreg Consumed in Aerospace & Defence
- Figure 20. Global Thermoplastic Carbon Fiber Prepreg Market: Aerospace & Defence (2019-2024) & (Tons)
- Figure 21. Thermoplastic Carbon Fiber Prepreg Consumed in Oil & Gas
- Figure 22. Global Thermoplastic Carbon Fiber Prepreg Market: Oil & Gas (2019-2024) & (Tons)
- Figure 23. Thermoplastic Carbon Fiber Prepreg Consumed in Electronics and Electricals
- Figure 24. Global Thermoplastic Carbon Fiber Prepreg Market: Electronics and



- Electricals (2019-2024) & (Tons)
- Figure 25. Thermoplastic Carbon Fiber Prepreg Consumed in Others
- Figure 26. Global Thermoplastic Carbon Fiber Prepreg Market: Others (2019-2024) & (Tons)
- Figure 27. Global Thermoplastic Carbon Fiber Prepreg Sale Market Share by Application (2023)
- Figure 28. Global Thermoplastic Carbon Fiber Prepreg Revenue Market Share by Application in 2023
- Figure 29. Thermoplastic Carbon Fiber Prepreg Sales by Company in 2023 (Tons)
- Figure 30. Global Thermoplastic Carbon Fiber Prepreg Sales Market Share by Company in 2023
- Figure 31. Thermoplastic Carbon Fiber Prepreg Revenue by Company in 2023 (\$ millions)
- Figure 32. Global Thermoplastic Carbon Fiber Prepreg Revenue Market Share by Company in 2023
- Figure 33. Global Thermoplastic Carbon Fiber Prepreg Sales Market Share by Geographic Region (2019-2024)
- Figure 34. Global Thermoplastic Carbon Fiber Prepreg Revenue Market Share by Geographic Region in 2023
- Figure 35. Americas Thermoplastic Carbon Fiber Prepreg Sales 2019-2024 (Tons)
- Figure 36. Americas Thermoplastic Carbon Fiber Prepreg Revenue 2019-2024 (\$ millions)
- Figure 37. APAC Thermoplastic Carbon Fiber Prepreg Sales 2019-2024 (Tons)
- Figure 38. APAC Thermoplastic Carbon Fiber Prepreg Revenue 2019-2024 (\$ millions)
- Figure 39. Europe Thermoplastic Carbon Fiber Prepreg Sales 2019-2024 (Tons)
- Figure 40. Europe Thermoplastic Carbon Fiber Prepreg Revenue 2019-2024 (\$ millions)
- Figure 41. Middle East & Africa Thermoplastic Carbon Fiber Prepreg Sales 2019-2024 (Tons)
- Figure 42. Middle East & Africa Thermoplastic Carbon Fiber Prepreg Revenue 2019-2024 (\$ millions)
- Figure 43. Americas Thermoplastic Carbon Fiber Prepreg Sales Market Share by Country in 2023
- Figure 44. Americas Thermoplastic Carbon Fiber Prepreg Revenue Market Share by Country (2019-2024)
- Figure 45. Americas Thermoplastic Carbon Fiber Prepreg Sales Market Share by Type (2019-2024)
- Figure 46. Americas Thermoplastic Carbon Fiber Prepreg Sales Market Share by Application (2019-2024)
- Figure 47. United States Thermoplastic Carbon Fiber Prepreg Revenue Growth



2019-2024 (\$ millions)

Figure 48. Canada Thermoplastic Carbon Fiber Prepreg Revenue Growth 2019-2024 (\$ millions)

Figure 49. Mexico Thermoplastic Carbon Fiber Prepreg Revenue Growth 2019-2024 (\$ millions)

Figure 50. Brazil Thermoplastic Carbon Fiber Prepreg Revenue Growth 2019-2024 (\$ millions)

Figure 51. APAC Thermoplastic Carbon Fiber Prepreg Sales Market Share by Region in 2023

Figure 52. APAC Thermoplastic Carbon Fiber Prepreg Revenue Market Share by Region (2019-2024)

Figure 53. APAC Thermoplastic Carbon Fiber Prepreg Sales Market Share by Type (2019-2024)

Figure 54. APAC Thermoplastic Carbon Fiber Prepreg Sales Market Share by Application (2019-2024)

Figure 55. China Thermoplastic Carbon Fiber Prepreg Revenue Growth 2019-2024 (\$ millions)

Figure 56. Japan Thermoplastic Carbon Fiber Prepreg Revenue Growth 2019-2024 (\$ millions)

Figure 57. South Korea Thermoplastic Carbon Fiber Prepreg Revenue Growth 2019-2024 (\$ millions)

Figure 58. Southeast Asia Thermoplastic Carbon Fiber Prepreg Revenue Growth 2019-2024 (\$ millions)

Figure 59. India Thermoplastic Carbon Fiber Prepreg Revenue Growth 2019-2024 (\$ millions)

Figure 60. Australia Thermoplastic Carbon Fiber Prepreg Revenue Growth 2019-2024 (\$ millions)

Figure 61. China Taiwan Thermoplastic Carbon Fiber Prepreg Revenue Growth 2019-2024 (\$ millions)

Figure 62. Europe Thermoplastic Carbon Fiber Prepreg Sales Market Share by Country in 2023

Figure 63. Europe Thermoplastic Carbon Fiber Prepreg Revenue Market Share by Country (2019-2024)

Figure 64. Europe Thermoplastic Carbon Fiber Prepreg Sales Market Share by Type (2019-2024)

Figure 65. Europe Thermoplastic Carbon Fiber Prepreg Sales Market Share by Application (2019-2024)

Figure 66. Germany Thermoplastic Carbon Fiber Prepreg Revenue Growth 2019-2024 (\$ millions)



- Figure 67. France Thermoplastic Carbon Fiber Prepreg Revenue Growth 2019-2024 (\$ millions)
- Figure 68. UK Thermoplastic Carbon Fiber Prepreg Revenue Growth 2019-2024 (\$ millions)
- Figure 69. Italy Thermoplastic Carbon Fiber Prepreg Revenue Growth 2019-2024 (\$ millions)
- Figure 70. Russia Thermoplastic Carbon Fiber Prepreg Revenue Growth 2019-2024 (\$ millions)
- Figure 71. Middle East & Africa Thermoplastic Carbon Fiber Prepreg Sales Market Share by Country (2019-2024)
- Figure 72. Middle East & Africa Thermoplastic Carbon Fiber Prepreg Sales Market Share by Type (2019-2024)
- Figure 73. Middle East & Africa Thermoplastic Carbon Fiber Prepreg Sales Market Share by Application (2019-2024)
- Figure 74. Egypt Thermoplastic Carbon Fiber Prepreg Revenue Growth 2019-2024 (\$ millions)
- Figure 75. South Africa Thermoplastic Carbon Fiber Prepreg Revenue Growth 2019-2024 (\$ millions)
- Figure 76. Israel Thermoplastic Carbon Fiber Prepreg Revenue Growth 2019-2024 (\$ millions)
- Figure 77. Turkey Thermoplastic Carbon Fiber Prepreg Revenue Growth 2019-2024 (\$ millions)
- Figure 78. GCC Countries Thermoplastic Carbon Fiber Prepreg Revenue Growth 2019-2024 (\$ millions)
- Figure 79. Manufacturing Cost Structure Analysis of Thermoplastic Carbon Fiber Prepreg in 2023
- Figure 80. Manufacturing Process Analysis of Thermoplastic Carbon Fiber Prepreg
- Figure 81. Industry Chain Structure of Thermoplastic Carbon Fiber Prepreg
- Figure 82. Channels of Distribution
- Figure 83. Global Thermoplastic Carbon Fiber Prepreg Sales Market Forecast by Region (2025-2030)
- Figure 84. Global Thermoplastic Carbon Fiber Prepreg Revenue Market Share Forecast by Region (2025-2030)
- Figure 85. Global Thermoplastic Carbon Fiber Prepreg Sales Market Share Forecast by Type (2025-2030)
- Figure 86. Global Thermoplastic Carbon Fiber Prepreg Revenue Market Share Forecast by Type (2025-2030)
- Figure 87. Global Thermoplastic Carbon Fiber Prepreg Sales Market Share Forecast by Application (2025-2030)



Figure 88. Global Thermoplastic Carbon Fiber Prepreg Revenue Market Share Forecast by Application (2025-2030)



I would like to order

Product name: Global Thermoplastic Carbon Fiber Prepreg Market Growth 2024-2030

Product link: https://marketpublishers.com/r/GF2E06FC46C4EN.html

Price: US\$ 3,660.00 (Single User License / Electronic Delivery)

If you want to order Corporate License or Hard Copy, please, contact our Customer

Service:

info@marketpublishers.com

Payment

To pay by Credit Card (Visa, MasterCard, American Express, PayPal), please, click button on product page https://marketpublishers.com/r/GF2E06FC46C4EN.html

To pay by Wire Transfer, please, fill in your contact details in the form below:

First name:	
Last name:	
Email:	
Company:	
Address:	
City:	
Zip code:	
Country:	
Tel:	
Fax:	
Your message:	
	**All fields are required
	Custumer signature

Please, note that by ordering from marketpublishers.com you are agreeing to our Terms & Conditions at https://marketpublishers.com/docs/terms.html

To place an order via fax simply print this form, fill in the information below and fax the completed form to +44 20 7900 3970