

Global Thermally Conductive RTV Silicone Sealant Market Growth 2023-2029

https://marketpublishers.com/r/G1A84853A497EN.html

Date: November 2023

Pages: 115

Price: US\$ 3,660.00 (Single User License)

ID: G1A84853A497EN

Abstracts

The report requires updating with new data and is sent in 48 hours after order is placed.

According to our LPI (LP Information) latest study, the global Thermally Conductive RTV Silicone Sealant market size was valued at US\$ million in 2022. With growing demand in downstream market, the Thermally Conductive RTV Silicone Sealant is forecast to a readjusted size of US\$ million by 2029 with a CAGR of % during review period.

The research report highlights the growth potential of the global Thermally Conductive RTV Silicone Sealant market. Thermally Conductive RTV Silicone Sealant are expected to show stable growth in the future market. However, product differentiation, reducing costs, and supply chain optimization remain crucial for the widespread adoption of Thermally Conductive RTV Silicone Sealant. Market players need to invest in research and development, forge strategic partnerships, and align their offerings with evolving consumer preferences to capitalize on the immense opportunities presented by the Thermally Conductive RTV Silicone Sealant market.

Thermally conductive RTV (Room Temperature Vulcanizing) silicone sealant is a specialized type of adhesive or sealant that is designed to have good thermal conductivity properties. It is commonly used in electronic and electrical applications where heat dissipation is important. This silicone sealant is formulated with thermally conductive fillers or particles, such as metal oxides or ceramics, which allow it to transfer heat efficiently. It has a high thermal conductivity value, typically ranging from 0.5 to 3.0 W/m·K, which is much higher than standard silicone sealants.

Key Features:



The report on Thermally Conductive RTV Silicone Sealant market reflects various aspects and provide valuable insights into the industry.

Market Size and Growth: The research report provide an overview of the current size and growth of the Thermally Conductive RTV Silicone Sealant market. It may include historical data, market segmentation by Type (e.g., 1.0-1.5W/m.k, 1.5-2.0W/m.k), and regional breakdowns.

Market Drivers and Challenges: The report can identify and analyse the factors driving the growth of the Thermally Conductive RTV Silicone Sealant market, such as government regulations, environmental concerns, technological advancements, and changing consumer preferences. It can also highlight the challenges faced by the industry, including infrastructure limitations, range anxiety, and high upfront costs.

Competitive Landscape: The research report provides analysis of the competitive landscape within the Thermally Conductive RTV Silicone Sealant market. It includes profiles of key players, their market share, strategies, and product offerings. The report can also highlight emerging players and their potential impact on the market.

Technological Developments: The research report can delve into the latest technological developments in the Thermally Conductive RTV Silicone Sealant industry. This include advancements in Thermally Conductive RTV Silicone Sealant technology, Thermally Conductive RTV Silicone Sealant new entrants, Thermally Conductive RTV Silicone Sealant new investment, and other innovations that are shaping the future of Thermally Conductive RTV Silicone Sealant.

Downstream Procumbent Preference: The report can shed light on customer procumbent behaviour and adoption trends in the Thermally Conductive RTV Silicone Sealant market. It includes factors influencing customer ' purchasing decisions, preferences for Thermally Conductive RTV Silicone Sealant product.

Government Policies and Incentives: The research report analyse the impact of government policies and incentives on the Thermally Conductive RTV Silicone Sealant market. This may include an assessment of regulatory frameworks, subsidies, tax incentives, and other measures aimed at promoting Thermally Conductive RTV Silicone Sealant market. The report also evaluates the effectiveness of these policies in driving market growth.

Environmental Impact and Sustainability: The research report assess the environmental



impact and sustainability aspects of the Thermally Conductive RTV Silicone Sealant market.

Market Forecasts and Future Outlook: Based on the analysis conducted, the research report provide market forecasts and outlook for the Thermally Conductive RTV Silicone Sealant industry. This includes projections of market size, growth rates, regional trends, and predictions on technological advancements and policy developments.

Recommendations and Opportunities: The report conclude with recommendations for industry stakeholders, policymakers, and investors. It highlights potential opportunities for market players to capitalize on emerging trends, overcome challenges, and contribute to the growth and development of the Thermally Conductive RTV Silicone Sealant market.

Market Segmentation:

Thermally Conductive RTV Silicone Sealant market is split by Type and by Application. For the period 2018-2029, the growth among segments provides accurate calculations and forecasts for consumption value by Type, and by Application in terms of volume and value.

Segmentation by type

1.0-1.5W/m.k

1.5-2.0W/m.k

Above 2.0W/m.k

Segmentation by application

Semiconductor

LED

Solar Energy

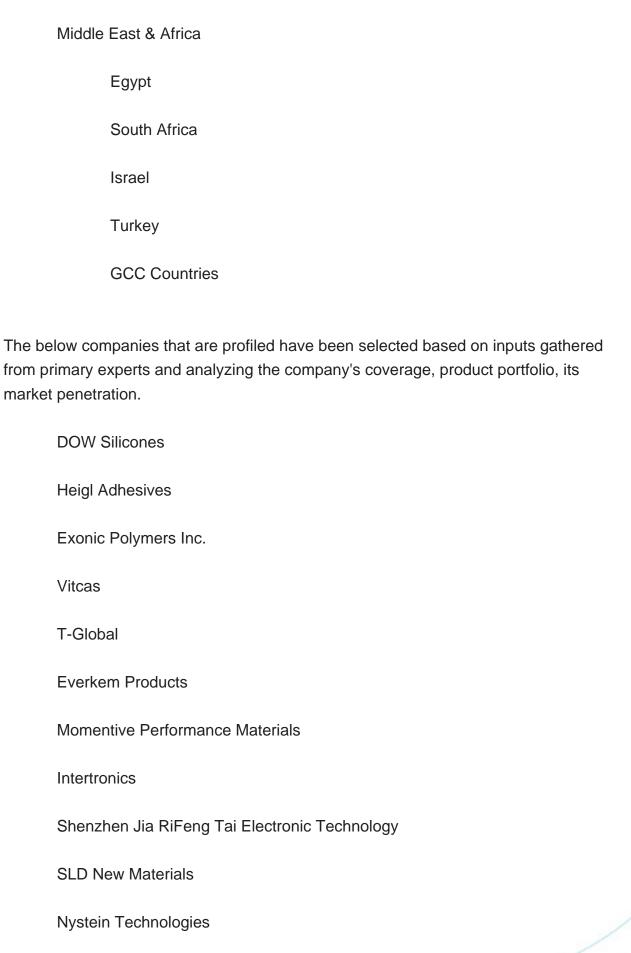
Other



This report also splits the market by region:

eport also splits the market by region:		
Americas		
	United States	
	Canada	
	Mexico	
	Brazil	
APAC		
	China	
	Japan	
	Korea	
	Southeast Asia	
	India	
	Australia	
Europe		
	Germany	
	France	
	UK	
	Italy	
	Russia	







Key Questions Addressed in this Report

What is the 10-year outlook for the global Thermally Conductive RTV Silicone Sealant market?

What factors are driving Thermally Conductive RTV Silicone Sealant market growth, globally and by region?

Which technologies are poised for the fastest growth by market and region?

How do Thermally Conductive RTV Silicone Sealant market opportunities vary by end market size?

How does Thermally Conductive RTV Silicone Sealant break out type, application?



Contents

The report requires updating with new data and is sent in 48 hours after order is placed.

According to our LPI (LP Information) latest study, the global Thermally Conductive RTV Silicone Sealant market size was valued at US\$ million in 2022. With growing demand in downstream market, the Thermally Conductive RTV Silicone Sealant is forecast to a readjusted size of US\$ million by 2029 with a CAGR of % during review period.

The research report highlights the growth potential of the global Thermally Conductive RTV Silicone Sealant market. Thermally Conductive RTV Silicone Sealant are expected to show stable growth in the future market. However, product differentiation, reducing costs, and supply chain optimization remain crucial for the widespread adoption of Thermally Conductive RTV Silicone Sealant. Market players need to invest in research and development, forge strategic partnerships, and align their offerings with evolving consumer preferences to capitalize on the immense opportunities presented by the Thermally Conductive RTV Silicone Sealant market.

Thermally conductive RTV (Room Temperature Vulcanizing) silicone sealant is a specialized type of adhesive or sealant that is designed to have good thermal conductivity properties. It is commonly used in electronic and electrical applications where heat dissipation is important. This silicone sealant is formulated with thermally conductive fillers or particles, such as metal oxides or ceramics, which allow it to transfer heat efficiently. It has a high thermal conductivity value, typically ranging from 0.5 to 3.0 W/m·K, which is much higher than standard silicone sealants.

Key Features:

The report on Thermally Conductive RTV Silicone Sealant market reflects various aspects and provide valuable insights into the industry.

Market Size and Growth: The research report provide an overview of the current size and growth of the Thermally Conductive RTV Silicone Sealant market. It may include historical data, market segmentation by Type (e.g., 1.0-1.5W/m.k, 1.5-2.0W/m.k), and regional breakdowns.

Market Drivers and Challenges: The report can identify and analyse the factors driving the growth of the Thermally Conductive RTV Silicone Sealant market, such as



government regulations, environmental concerns, technological advancements, and changing consumer preferences. It can also highlight the challenges faced by the industry, including infrastructure limitations, range anxiety, and high upfront costs.

Competitive Landscape: The research report provides analysis of the competitive landscape within the Thermally Conductive RTV Silicone Sealant market. It includes profiles of key players, their market share, strategies, and product offerings. The report can also highlight emerging players and their potential impact on the market.

Technological Developments: The research report can delve into the latest technological developments in the Thermally Conductive RTV Silicone Sealant industry. This include advancements in Thermally Conductive RTV Silicone Sealant technology, Thermally Conductive RTV Silicone Sealant new entrants, Thermally Conductive RTV Silicone Sealant new investment, and other innovations that are shaping the future of Thermally Conductive RTV Silicone Sealant.

Downstream Procumbent Preference: The report can shed light on customer procumbent behaviour and adoption trends in the Thermally Conductive RTV Silicone Sealant market. It includes factors influencing customer ' purchasing decisions, preferences for Thermally Conductive RTV Silicone Sealant product.

Government Policies and Incentives: The research report analyse the impact of government policies and incentives on the Thermally Conductive RTV Silicone Sealant market. This may include an assessment of regulatory frameworks, subsidies, tax incentives, and other measures aimed at promoting Thermally Conductive RTV Silicone Sealant market. The report also evaluates the effectiveness of these policies in driving market growth.

Environmental Impact and Sustainability: The research report assess the environmental impact and sustainability aspects of the Thermally Conductive RTV Silicone Sealant market.

Market Forecasts and Future Outlook: Based on the analysis conducted, the research report provide market forecasts and outlook for the Thermally Conductive RTV Silicone Sealant industry. This includes projections of market size, growth rates, regional trends, and predictions on technological advancements and policy developments.

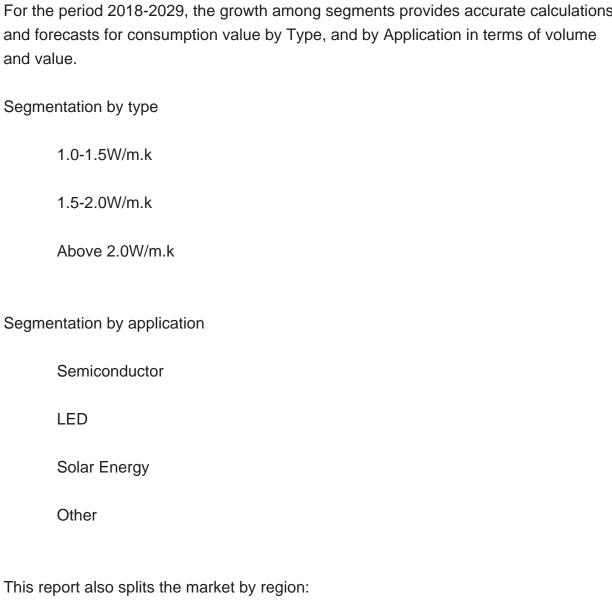
Recommendations and Opportunities: The report conclude with recommendations for industry stakeholders, policymakers, and investors. It highlights potential opportunities



for market players to capitalize on emerging trends, overcome challenges, and contribute to the growth and development of the Thermally Conductive RTV Silicone Sealant market.

Market Segmentation:

Thermally Conductive RTV Silicone Sealant market is split by Type and by Application. For the period 2018-2029, the growth among segments provides accurate calculations



Americas

United States

Canada

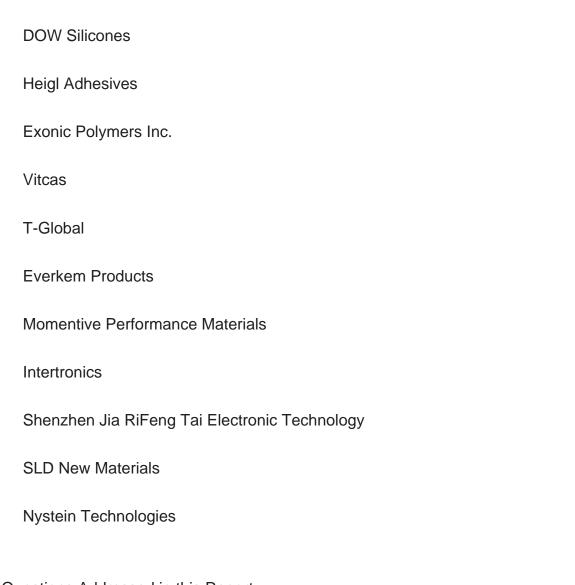


	Mexico	
	Brazil	
APAC		
	China	
	Japan	
	Korea	
	Southeast Asia	
	India	
	Australia	
Europ	e	
	Germany	
	France	
	UK	
	Italy	
	Russia	
Middle East & Africa		
	Egypt	
	South Africa	
	Israel	
	Turkey	



GCC Countries

The below companies that are profiled have been selected based on inputs gathered from primary experts and analyzing the company's coverage, product portfolio, its market penetration.



Key Questions Addressed in this Report

What is the 10-year outlook for the global Thermally Conductive RTV Silicone Sealant market?

What factors are driving Thermally Conductive RTV Silicone Sealant market growth, globally and by region?



Which technologies are poised for the fastest growth by market and region?

How do Thermally Conductive RTV Silicone Sealant market opportunities vary by end market size?

How does Thermally Conductive RTV Silicone Sealant break out type, application?



List Of Tables

LIST OF TABLES

Table 1. Thermally Conductive RTV Silicone Sealant Annual Sales CAGR by Geographic Region (2018, 2022 & 2029) & (\$ millions)

Table 2. Thermally Conductive RTV Silicone Sealant Annual Sales CAGR by Country/Region (2018, 2022 & 2029) & (\$ millions)

Table 3. Major Players of 1.0-1.5W/m.k

Table 4. Major Players of 1.5-2.0W/m.k

Table 5. Major Players of Above 2.0W/m.k

Table 6. Global Thermally Conductive RTV Silicone Sealant Sales by Type (2018-2023) & (Tons)

Table 7. Global Thermally Conductive RTV Silicone Sealant Sales Market Share by Type (2018-2023)

Table 8. Global Thermally Conductive RTV Silicone Sealant Revenue by Type (2018-2023) & (\$ million)

Table 9. Global Thermally Conductive RTV Silicone Sealant Revenue Market Share by Type (2018-2023)

Table 10. Global Thermally Conductive RTV Silicone Sealant Sale Price by Type (2018-2023) & (US\$/Ton)

Table 11. Global Thermally Conductive RTV Silicone Sealant Sales by Application (2018-2023) & (Tons)

Table 12. Global Thermally Conductive RTV Silicone Sealant Sales Market Share by Application (2018-2023)

Table 13. Global Thermally Conductive RTV Silicone Sealant Revenue by Application (2018-2023)

Table 14. Global Thermally Conductive RTV Silicone Sealant Revenue Market Share by Application (2018-2023)

Table 15. Global Thermally Conductive RTV Silicone Sealant Sale Price by Application (2018-2023) & (US\$/Ton)

Table 16. Global Thermally Conductive RTV Silicone Sealant Sales by Company (2018-2023) & (Tons)

Table 17. Global Thermally Conductive RTV Silicone Sealant Sales Market Share by Company (2018-2023)

Table 18. Global Thermally Conductive RTV Silicone Sealant Revenue by Company (2018-2023) (\$ Millions)

Table 19. Global Thermally Conductive RTV Silicone Sealant Revenue Market Share by Company (2018-2023)



- Table 20. Global Thermally Conductive RTV Silicone Sealant Sale Price by Company (2018-2023) & (US\$/Ton)
- Table 21. Key Manufacturers Thermally Conductive RTV Silicone Sealant Producing Area Distribution and Sales Area
- Table 22. Players Thermally Conductive RTV Silicone Sealant Products Offered
- Table 23. Thermally Conductive RTV Silicone Sealant Concentration Ratio (CR3, CR5 and CR10) & (2018-2023)
- Table 24. New Products and Potential Entrants
- Table 25. Mergers & Acquisitions, Expansion
- Table 26. Global Thermally Conductive RTV Silicone Sealant Sales by Geographic Region (2018-2023) & (Tons)
- Table 27. Global Thermally Conductive RTV Silicone Sealant Sales Market Share Geographic Region (2018-2023)
- Table 28. Global Thermally Conductive RTV Silicone Sealant Revenue by Geographic Region (2018-2023) & (\$ millions)
- Table 29. Global Thermally Conductive RTV Silicone Sealant Revenue Market Share by Geographic Region (2018-2023)
- Table 30. Global Thermally Conductive RTV Silicone Sealant Sales by Country/Region (2018-2023) & (Tons)
- Table 31. Global Thermally Conductive RTV Silicone Sealant Sales Market Share by Country/Region (2018-2023)
- Table 32. Global Thermally Conductive RTV Silicone Sealant Revenue by Country/Region (2018-2023) & (\$ millions)
- Table 33. Global Thermally Conductive RTV Silicone Sealant Revenue Market Share by Country/Region (2018-2023)
- Table 34. Americas Thermally Conductive RTV Silicone Sealant Sales by Country (2018-2023) & (Tons)
- Table 35. Americas Thermally Conductive RTV Silicone Sealant Sales Market Share by Country (2018-2023)
- Table 36. Americas Thermally Conductive RTV Silicone Sealant Revenue by Country (2018-2023) & (\$ Millions)
- Table 37. Americas Thermally Conductive RTV Silicone Sealant Revenue Market Share by Country (2018-2023)
- Table 38. Americas Thermally Conductive RTV Silicone Sealant Sales by Type (2018-2023) & (Tons)
- Table 39. Americas Thermally Conductive RTV Silicone Sealant Sales by Application (2018-2023) & (Tons)
- Table 40. APAC Thermally Conductive RTV Silicone Sealant Sales by Region (2018-2023) & (Tons)



Table 41. APAC Thermally Conductive RTV Silicone Sealant Sales Market Share by Region (2018-2023)

Table 42. APAC Thermally Conductive RTV Silicone Sealant Revenue by Region (2018-2023) & (\$ Millions)

Table 43. APAC Thermally Conductive RTV Silicone Sealant Revenue Market Share by Region (2018-2023)

Table 44. APAC Thermally Conductive RTV Silicone Sealant Sales by Type (2018-2023) & (Tons)

Table 45. APAC Thermally Conductive RTV Silicone Sealant Sales by Application (2018-2023) & (Tons)

Table 46. Europe Thermally Conductive RTV Silicone Sealant Sales by Country (2018-2023) & (Tons)

Table 47. Europe Thermally Conductive RTV Silicone Sealant Sales Market Share by Country (2018-2023)

Table 48. Europe Thermally Conductive RTV Silicone Sealant Revenue by Country (2018-2023) & (\$ Millions)

Table 49. Europe Thermally Conductive RTV Silicone Sealant Revenue Market Share by Country (2018-2023)

Table 50. Europe Thermally Conductive RTV Silicone Sealant Sales by Type (2018-2023) & (Tons)

Table 51. Europe Thermally Conductive RTV Silicone Sealant Sales by Application (2018-2023) & (Tons)

Table 52. Middle East & Africa Thermally Conductive RTV Silicone Sealant Sales by Country (2018-2023) & (Tons)

Table 53. Middle East & Africa Thermally Conductive RTV Silicone Sealant Sales Market Share by Country (2018-2023)

Table 54. Middle East & Africa Thermally Conductive RTV Silicone Sealant Revenue by Country (2018-2023) & (\$ Millions)

Table 55. Middle East & Africa Thermally Conductive RTV Silicone Sealant Revenue Market Share by Country (2018-2023)

Table 56. Middle East & Africa Thermally Conductive RTV Silicone Sealant Sales by Type (2018-2023) & (Tons)

Table 57. Middle East & Africa Thermally Conductive RTV Silicone Sealant Sales by Application (2018-2023) & (Tons)

Table 58. Key Market Drivers & Growth Opportunities of Thermally Conductive RTV Silicone Sealant

Table 59. Key Market Challenges & Risks of Thermally Conductive RTV Silicone Sealant

Table 60. Key Industry Trends of Thermally Conductive RTV Silicone Sealant



- Table 61. Thermally Conductive RTV Silicone Sealant Raw Material
- Table 62. Key Suppliers of Raw Materials
- Table 63. Thermally Conductive RTV Silicone Sealant Distributors List
- Table 64. Thermally Conductive RTV Silicone Sealant Customer List
- Table 65. Global Thermally Conductive RTV Silicone Sealant Sales Forecast by Region (2024-2029) & (Tons)
- Table 66. Global Thermally Conductive RTV Silicone Sealant Revenue Forecast by Region (2024-2029) & (\$ millions)
- Table 67. Americas Thermally Conductive RTV Silicone Sealant Sales Forecast by Country (2024-2029) & (Tons)
- Table 68. Americas Thermally Conductive RTV Silicone Sealant Revenue Forecast by Country (2024-2029) & (\$ millions)
- Table 69. APAC Thermally Conductive RTV Silicone Sealant Sales Forecast by Region (2024-2029) & (Tons)
- Table 70. APAC Thermally Conductive RTV Silicone Sealant Revenue Forecast by Region (2024-2029) & (\$ millions)
- Table 71. Europe Thermally Conductive RTV Silicone Sealant Sales Forecast by Country (2024-2029) & (Tons)
- Table 72. Europe Thermally Conductive RTV Silicone Sealant Revenue Forecast by Country (2024-2029) & (\$ millions)
- Table 73. Middle East & Africa Thermally Conductive RTV Silicone Sealant Sales Forecast by Country (2024-2029) & (Tons)
- Table 74. Middle East & Africa Thermally Conductive RTV Silicone Sealant Revenue Forecast by Country (2024-2029) & (\$ millions)
- Table 75. Global Thermally Conductive RTV Silicone Sealant Sales Forecast by Type (2024-2029) & (Tons)
- Table 76. Global Thermally Conductive RTV Silicone Sealant Revenue Forecast by Type (2024-2029) & (\$ Millions)
- Table 77. Global Thermally Conductive RTV Silicone Sealant Sales Forecast by Application (2024-2029) & (Tons)
- Table 78. Global Thermally Conductive RTV Silicone Sealant Revenue Forecast by Application (2024-2029) & (\$ Millions)
- Table 79. DOW Silicones Basic Information, Thermally Conductive RTV Silicone Sealant Manufacturing Base, Sales Area and Its Competitors
- Table 80. DOW Silicones Thermally Conductive RTV Silicone Sealant Product Portfolios and Specifications
- Table 81. DOW Silicones Thermally Conductive RTV Silicone Sealant Sales (Tons),
- Revenue (\$ Million), Price (US\$/Ton) and Gross Margin (2018-2023)
- Table 82. DOW Silicones Main Business



Table 83. DOW Silicones Latest Developments

Table 84. Heigl Adhesives Basic Information, Thermally Conductive RTV Silicone

Sealant Manufacturing Base, Sales Area and Its Competitors

Table 85. Heigl Adhesives Thermally Conductive RTV Silicone Sealant Product Portfolios and Specifications

Table 86. Heigl Adhesives Thermally Conductive RTV Silicone Sealant Sales (Tons),

Revenue (\$ Million), Price (US\$/Ton) and Gross Margin (2018-2023)

Table 87. Heigl Adhesives Main Business

Table 88. Heigl Adhesives Latest Developments

Table 89. Exonic Polymers Inc. Basic Information, Thermally Conductive RTV Silicone

Sealant Manufacturing Base, Sales Area and Its Competitors

Table 90. Exonic Polymers Inc. Thermally Conductive RTV Silicone Sealant Product

Portfolios and Specifications

Table 91. Exonic Polymers Inc. Thermally Conductive RTV Silicone Sealant Sales

(Tons), Revenue (\$ Million), Price (US\$/Ton) and Gross Margin (2018-2023)

Table 92. Exonic Polymers Inc. Main Business

Table 93. Exonic Polymers Inc. Latest Developments

Table 94. Vitcas Basic Information, Thermally Conductive RTV Silicone Sealant

Manufacturing Base, Sales Area and Its Competitors

Table 95. Vitcas Thermally Conductive RTV Silicone Sealant Product Portfolios and

Specifications

Table 96. Vitcas Thermally Conductive RTV Silicone Sealant Sales (Tons), Revenue (\$

Million), Price (US\$/Ton) and Gross Margin (2018-2023)

Table 97. Vitcas Main Business

Table 98. Vitcas Latest Developments

Table 99. T-Global Basic Information, Thermally Conductive RTV Silicone Sealant

Manufacturing Base, Sales Area and Its Competitors

Table 100. T-Global Thermally Conductive RTV Silicone Sealant Product Portfolios and

Specifications

Table 101. T-Global Thermally Conductive RTV Silicone Sealant Sales (Tons),

Revenue (\$ Million), Price (US\$/Ton) and Gross Margin (2018-2023)

Table 102. T-Global Main Business

Table 103. T-Global Latest Developments

Table 104. Everkem Products Basic Information, Thermally Conductive RTV Silicone

Sealant Manufacturing Base, Sales Area and Its Competitors

Table 105. Everkem Products Thermally Conductive RTV Silicone Sealant Product

Portfolios and Specifications

Table 106. Everkem Products Thermally Conductive RTV Silicone Sealant Sales

(Tons), Revenue (\$ Million), Price (US\$/Ton) and Gross Margin (2018-2023)



- Table 107. Everkem Products Main Business
- Table 108. Everkem Products Latest Developments
- Table 109. Momentive Performance Materials Basic Information, Thermally Conductive

RTV Silicone Sealant Manufacturing Base, Sales Area and Its Competitors

Table 110. Momentive Performance Materials Thermally Conductive RTV Silicone Sealant Product Portfolios and Specifications

Table 111. Momentive Performance Materials Thermally Conductive RTV Silicone Sealant Sales (Tons), Revenue (\$ Million), Price (US\$/Ton) and Gross Margin (2018-2023)

- Table 112. Momentive Performance Materials Main Business
- Table 113. Momentive Performance Materials Latest Developments
- Table 114. Intertronics Basic Information, Thermally Conductive RTV Silicone Sealant Manufacturing Base, Sales Area and Its Competitors
- Table 115. Intertronics Thermally Conductive RTV Silicone Sealant Product Portfolios and Specifications
- Table 116. Intertronics Thermally Conductive RTV Silicone Sealant Sales (Tons),

Revenue (\$ Million), Price (US\$/Ton) and Gross Margin (2018-2023)

- Table 117. Intertronics Main Business
- Table 118. Intertronics Latest Developments
- Table 119. Shenzhen Jia RiFeng Tai Electronic Technology Basic Information,

Thermally Conductive RTV Silicone Sealant Manufacturing Base, Sales Area and Its Competitors

Table 120. Shenzhen Jia RiFeng Tai Electronic Technology Thermally Conductive RTV Silicone Sealant Product Portfolios and Specifications

Table 121. Shenzhen Jia RiFeng Tai Electronic Technology Thermally Conductive RTV Silicone Sealant Sales (Tons), Revenue (\$ Million), Price (US\$/Ton) and Gross Margin (2018-2023)

- Table 122. Shenzhen Jia RiFeng Tai Electronic Technology Main Business
- Table 123. Shenzhen Jia RiFeng Tai Electronic Technology Latest Developments
- Table 124. SLD New Materials Basic Information, Thermally Conductive RTV Silicone Sealant Manufacturing Base, Sales Area and Its Competitors
- Table 125. SLD New Materials Thermally Conductive RTV Silicone Sealant Product Portfolios and Specifications
- Table 126. SLD New Materials Thermally Conductive RTV Silicone Sealant Sales (Tons), Revenue (\$ Million), Price (US\$/Ton) and Gross Margin (2018-2023)
- Table 127. SLD New Materials Main Business
- Table 128. SLD New Materials Latest Developments
- Table 129. Nystein Technologies Basic Information, Thermally Conductive RTV Silicone Sealant Manufacturing Base, Sales Area and Its Competitors



Table 130. Nystein Technologies Thermally Conductive RTV Silicone Sealant Product Portfolios and Specifications

Table 131. Nystein Technologies Thermally Conductive RTV Silicone Sealant Sales (Tons), Revenue (\$ Million), Price (US\$/Ton) and Gross Margin (2018-2023)

Table 132. Nystein Technologies Main Business

Table 133. Nystein Technologies Latest Developments



List Of Figures

LIST OF FIGURES

- Figure 1. Picture of Thermally Conductive RTV Silicone Sealant
- Figure 2. Thermally Conductive RTV Silicone Sealant Report Years Considered
- Figure 3. Research Objectives
- Figure 4. Research Methodology
- Figure 5. Research Process and Data Source
- Figure 6. Global Thermally Conductive RTV Silicone Sealant Sales Growth Rate 2018-2029 (Tons)
- Figure 7. Global Thermally Conductive RTV Silicone Sealant Revenue Growth Rate 2018-2029 (\$ Millions)
- Figure 8. Thermally Conductive RTV Silicone Sealant Sales by Region (2018, 2022 & 2029) & (\$ Millions)
- Figure 9. Product Picture of 1.0-1.5W/m.k
- Figure 10. Product Picture of 1.5-2.0W/m.k
- Figure 11. Product Picture of Above 2.0W/m.k
- Figure 12. Global Thermally Conductive RTV Silicone Sealant Sales Market Share by Type in 2022
- Figure 13. Global Thermally Conductive RTV Silicone Sealant Revenue Market Share by Type (2018-2023)
- Figure 14. Thermally Conductive RTV Silicone Sealant Consumed in Semiconductor
- Figure 15. Global Thermally Conductive RTV Silicone Sealant Market: Semiconductor (2018-2023) & (Tons)
- Figure 16. Thermally Conductive RTV Silicone Sealant Consumed in LED
- Figure 17. Global Thermally Conductive RTV Silicone Sealant Market: LED (2018-2023) & (Tons)
- Figure 18. Thermally Conductive RTV Silicone Sealant Consumed in Solar Energy
- Figure 19. Global Thermally Conductive RTV Silicone Sealant Market: Solar Energy (2018-2023) & (Tons)
- Figure 20. Thermally Conductive RTV Silicone Sealant Consumed in Other
- Figure 21. Global Thermally Conductive RTV Silicone Sealant Market: Other (2018-2023) & (Tons)
- Figure 22. Global Thermally Conductive RTV Silicone Sealant Sales Market Share by Application (2022)
- Figure 23. Global Thermally Conductive RTV Silicone Sealant Revenue Market Share by Application in 2022
- Figure 24. Thermally Conductive RTV Silicone Sealant Sales Market by Company in



2022 (Tons)

Figure 25. Global Thermally Conductive RTV Silicone Sealant Sales Market Share by Company in 2022

Figure 26. Thermally Conductive RTV Silicone Sealant Revenue Market by Company in 2022 (\$ Million)

Figure 27. Global Thermally Conductive RTV Silicone Sealant Revenue Market Share by Company in 2022

Figure 28. Global Thermally Conductive RTV Silicone Sealant Sales Market Share by Geographic Region (2018-2023)

Figure 29. Global Thermally Conductive RTV Silicone Sealant Revenue Market Share by Geographic Region in 2022

Figure 30. Americas Thermally Conductive RTV Silicone Sealant Sales 2018-2023 (Tons)

Figure 31. Americas Thermally Conductive RTV Silicone Sealant Revenue 2018-2023 (\$ Millions)

Figure 32. APAC Thermally Conductive RTV Silicone Sealant Sales 2018-2023 (Tons)

Figure 33. APAC Thermally Conductive RTV Silicone Sealant Revenue 2018-2023 (\$ Millions)

Figure 34. Europe Thermally Conductive RTV Silicone Sealant Sales 2018-2023 (Tons)

Figure 35. Europe Thermally Conductive RTV Silicone Sealant Revenue 2018-2023 (\$ Millions)

Figure 36. Middle East & Africa Thermally Conductive RTV Silicone Sealant Sales 2018-2023 (Tons)

Figure 37. Middle East & Africa Thermally Conductive RTV Silicone Sealant Revenue 2018-2023 (\$ Millions)

Figure 38. Americas Thermally Conductive RTV Silicone Sealant Sales Market Share by Country in 2022

Figure 39. Americas Thermally Conductive RTV Silicone Sealant Revenue Market Share by Country in 2022

Figure 40. Americas Thermally Conductive RTV Silicone Sealant Sales Market Share by Type (2018-2023)

Figure 41. Americas Thermally Conductive RTV Silicone Sealant Sales Market Share by Application (2018-2023)

Figure 42. United States Thermally Conductive RTV Silicone Sealant Revenue Growth 2018-2023 (\$ Millions)

Figure 43. Canada Thermally Conductive RTV Silicone Sealant Revenue Growth 2018-2023 (\$ Millions)

Figure 44. Mexico Thermally Conductive RTV Silicone Sealant Revenue Growth 2018-2023 (\$ Millions)



Figure 45. Brazil Thermally Conductive RTV Silicone Sealant Revenue Growth 2018-2023 (\$ Millions)

Figure 46. APAC Thermally Conductive RTV Silicone Sealant Sales Market Share by Region in 2022

Figure 47. APAC Thermally Conductive RTV Silicone Sealant Revenue Market Share by Regions in 2022

Figure 48. APAC Thermally Conductive RTV Silicone Sealant Sales Market Share by Type (2018-2023)

Figure 49. APAC Thermally Conductive RTV Silicone Sealant Sales Market Share by Application (2018-2023)

Figure 50. China Thermally Conductive RTV Silicone Sealant Revenue Growth 2018-2023 (\$ Millions)

Figure 51. Japan Thermally Conductive RTV Silicone Sealant Revenue Growth 2018-2023 (\$ Millions)

Figure 52. South Korea Thermally Conductive RTV Silicone Sealant Revenue Growth 2018-2023 (\$ Millions)

Figure 53. Southeast Asia Thermally Conductive RTV Silicone Sealant Revenue Growth 2018-2023 (\$ Millions)

Figure 54. India Thermally Conductive RTV Silicone Sealant Revenue Growth 2018-2023 (\$ Millions)

Figure 55. Australia Thermally Conductive RTV Silicone Sealant Revenue Growth 2018-2023 (\$ Millions)

Figure 56. China Taiwan Thermally Conductive RTV Silicone Sealant Revenue Growth 2018-2023 (\$ Millions)

Figure 57. Europe Thermally Conductive RTV Silicone Sealant Sales Market Share by Country in 2022

Figure 58. Europe Thermally Conductive RTV Silicone Sealant Revenue Market Share by Country in 2022

Figure 59. Europe Thermally Conductive RTV Silicone Sealant Sales Market Share by Type (2018-2023)

Figure 60. Europe Thermally Conductive RTV Silicone Sealant Sales Market Share by Application (2018-2023)

Figure 61. Germany Thermally Conductive RTV Silicone Sealant Revenue Growth 2018-2023 (\$ Millions)

Figure 62. France Thermally Conductive RTV Silicone Sealant Revenue Growth 2018-2023 (\$ Millions)

Figure 63. UK Thermally Conductive RTV Silicone Sealant Revenue Growth 2018-2023 (\$ Millions)

Figure 64. Italy Thermally Conductive RTV Silicone Sealant Revenue Growth



2018-2023 (\$ Millions)

Figure 65. Russia Thermally Conductive RTV Silicone Sealant Revenue Growth 2018-2023 (\$ Millions)

Figure 66. Middle East & Africa Thermally Conductive RTV Silicone Sealant Sales Market Share by Country in 2022

Figure 67. Middle East & Africa Thermally Conductive RTV Silicone Sealant Revenue Market Share by Country in 2022

Figure 68. Middle East & Africa Thermally Conductive RTV Silicone Sealant Sales Market Share by Type (2018-2023)

Figure 69. Middle East & Africa Thermally Conductive RTV Silicone Sealant Sales Market Share by Application (2018-2023)

Figure 70. Egypt Thermally Conductive RTV Silicone Sealant Revenue Growth 2018-2023 (\$ Millions)

Figure 71. South Africa Thermally Conductive RTV Silicone Sealant Revenue Growth 2018-2023 (\$ Millions)

Figure 72. Israel Thermally Conductive RTV Silicone Sealant Revenue Growth 2018-2023 (\$ Millions)

Figure 73. Turkey Thermally Conductive RTV Silicone Sealant Revenue Growth 2018-2023 (\$ Millions)

Figure 74. GCC Country Thermally Conductive RTV Silicone Sealant Revenue Growth 2018-2023 (\$ Millions)

Figure 75. Manufacturing Cost Structure Analysis of Thermally Conductive RTV Silicone Sealant in 2022

Figure 76. Manufacturing Process Analysis of Thermally Conductive RTV Silicone Sealant

Figure 77. Industry Chain Structure of Thermally Conductive RTV Silicone Sealant

Figure 78. Channels of Distribution

Figure 79. Global Thermally Conductive RTV Silicone Sealant Sales Market Forecast by Region (2024-2029)

Figure 80. Global Thermally Conductive RTV Silicone Sealant Revenue Market Share Forecast by Region (2024-2029)

Figure 81. Global Thermally Conductive RTV Silicone Sealant Sales Market Share Forecast by Type (2024-2029)

Figure 82. Global Thermally Conductive RTV Silicone Sealant Revenue Market Share Forecast by Type (2024-2029)

Figure 83. Global Thermally Conductive RTV Silicone Sealant Sales Market Share Forecast by Application (2024-2029)

Figure 84. Global Thermally Conductive RTV Silicone Sealant Revenue Market Share Forecast by Application (2024-2029)



I would like to order

Product name: Global Thermally Conductive RTV Silicone Sealant Market Growth 2023-2029

Product link: https://marketpublishers.com/r/G1A84853A497EN.html

Price: US\$ 3,660.00 (Single User License / Electronic Delivery)

If you want to order Corporate License or Hard Copy, please, contact our Customer

Service:

info@marketpublishers.com

Payment

To pay by Credit Card (Visa, MasterCard, American Express, PayPal), please, click button on product page https://marketpublishers.com/r/G1A84853A497EN.html

To pay by Wire Transfer, please, fill in your contact details in the form below:

First name:	
Last name:	
Email:	
Company:	
Address:	
City:	
Zip code:	
Country:	
Tel:	
Fax:	
Your message:	
	**All fields are required
	Custumer signature

Please, note that by ordering from marketpublishers.com you are agreeing to our Terms & Conditions at https://marketpublishers.com/docs/terms.html

To place an order via fax simply print this form, fill in the information below and fax the completed form to +44 20 7900 3970