

# Global Thermal Printer Paper Market Growth 2024-2030

https://marketpublishers.com/r/G4076161A97BEN.html

Date: June 2024

Pages: 109

Price: US\$ 3,660.00 (Single User License)

ID: G4076161A97BEN

# **Abstracts**

The report requires updating with new data and is sent in 48 hours after order is placed.

According to our LPI (LP Information) latest study, the global Thermal Printer Paper market size was valued at US\$ 2239.7 million in 2023. With growing demand in downstream market, the Thermal Printer Paper is forecast to a readjusted size of US\$ 2495.3 million by 2030 with a CAGR of 1.6% during review period.

The research report highlights the growth potential of the global Thermal Printer Paper market. Thermal Printer Paper are expected to show stable growth in the future market. However, product differentiation, reducing costs, and supply chain optimization remain crucial for the widespread adoption of Thermal Printer Paper. Market players need to invest in research and development, forge strategic partnerships, and align their offerings with evolving consumer preferences to capitalize on the immense opportunities presented by the Thermal Printer Paper market.

#### Key Features:

The report on Thermal Printer Paper market reflects various aspects and provide valuable insights into the industry.

Market Size and Growth: The research report provide an overview of the current size and growth of the Thermal Printer Paper market. It may include historical data, market segmentation by Type (e.g., BPA, BPA Free), and regional breakdowns.

Market Drivers and Challenges: The report can identify and analyse the factors driving the growth of the Thermal Printer Paper market, such as government regulations,



environmental concerns, technological advancements, and changing consumer preferences. It can also highlight the challenges faced by the industry, including infrastructure limitations, range anxiety, and high upfront costs.

Competitive Landscape: The research report provides analysis of the competitive landscape within the Thermal Printer Paper market. It includes profiles of key players, their market share, strategies, and product offerings. The report can also highlight emerging players and their potential impact on the market.

Technological Developments: The research report can delve into the latest technological developments in the Thermal Printer Paper industry. This include advancements in Thermal Printer Paper technology, Thermal Printer Paper new entrants, Thermal Printer Paper new investment, and other innovations that are shaping the future of Thermal Printer Paper.

Downstream Procumbent Preference: The report can shed light on customer procumbent behaviour and adoption trends in the Thermal Printer Paper market. It includes factors influencing customer 'purchasing decisions, preferences for Thermal Printer Paper product.

Government Policies and Incentives: The research report analyse the impact of government policies and incentives on the Thermal Printer Paper market. This may include an assessment of regulatory frameworks, subsidies, tax incentives, and other measures aimed at promoting Thermal Printer Paper market. The report also evaluates the effectiveness of these policies in driving market growth.

Environmental Impact and Sustainability: The research report assess the environmental impact and sustainability aspects of the Thermal Printer Paper market.

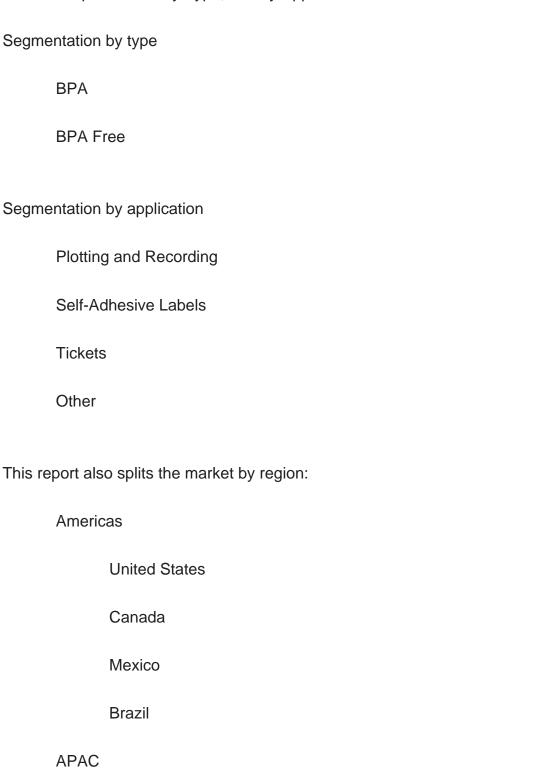
Market Forecasts and Future Outlook: Based on the analysis conducted, the research report provide market forecasts and outlook for the Thermal Printer Paper industry. This includes projections of market size, growth rates, regional trends, and predictions on technological advancements and policy developments.

Recommendations and Opportunities: The report conclude with recommendations for industry stakeholders, policymakers, and investors. It highlights potential opportunities for market players to capitalize on emerging trends, overcome challenges, and contribute to the growth and development of the Thermal Printer Paper market.



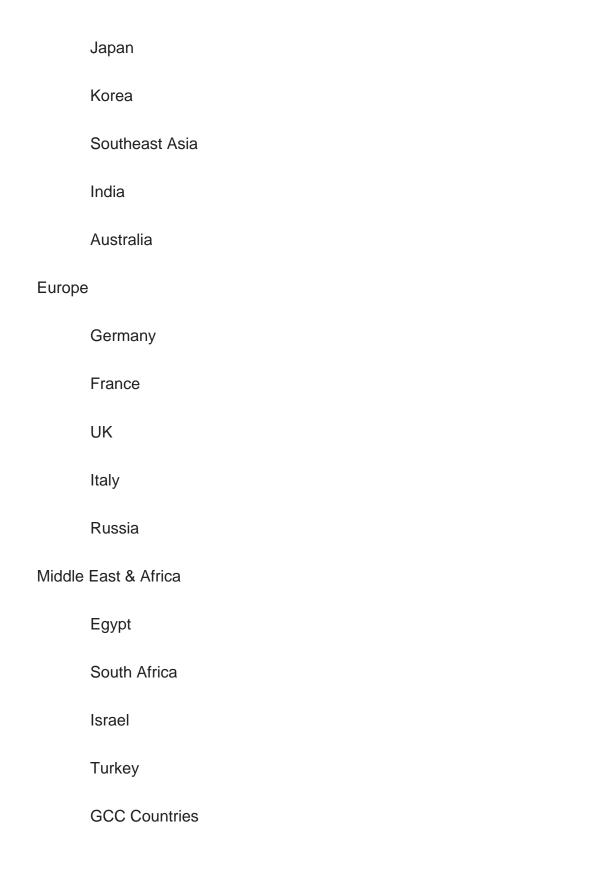
# Market Segmentation:

Thermal Printer Paper market is split by Type and by Application. For the period 2019-2030, the growth among segments provides accurate calculations and forecasts for consumption value by Type, and by Application in terms of volume and value.



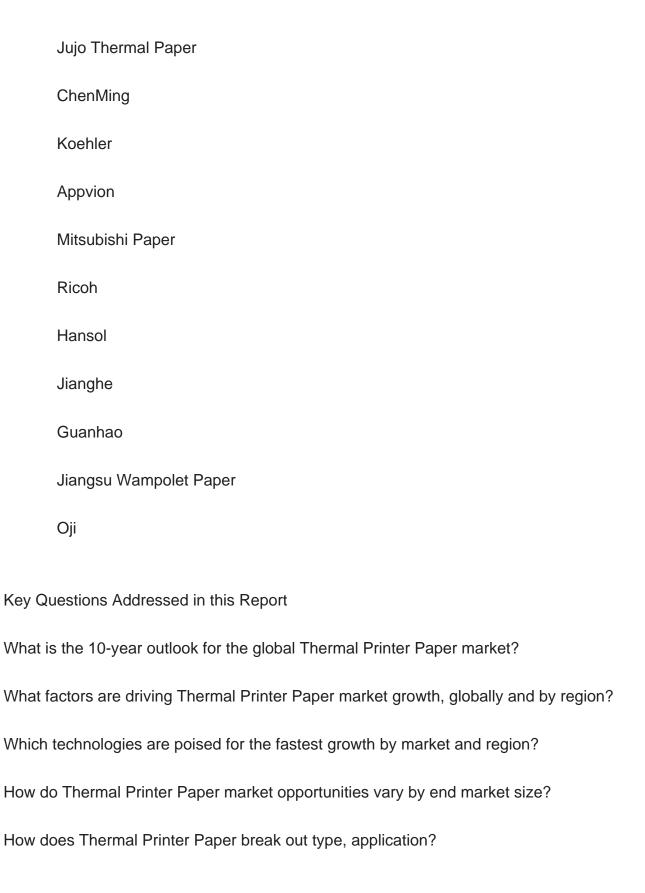
China





The below companies that are profiled have been selected based on inputs gathered from primary experts and analyzing the company's coverage, product portfolio, its market penetration.







### **Contents**

#### 1 SCOPE OF THE REPORT

- 1.1 Market Introduction
- 1.2 Years Considered
- 1.3 Research Objectives
- 1.4 Market Research Methodology
- 1.5 Research Process and Data Source
- 1.6 Economic Indicators
- 1.7 Currency Considered
- 1.8 Market Estimation Caveats

#### **2 EXECUTIVE SUMMARY**

- 2.1 World Market Overview
- 2.1.1 Global Thermal Printer Paper Annual Sales 2019-2030
- 2.1.2 World Current & Future Analysis for Thermal Printer Paper by Geographic Region, 2019, 2023 & 2030
- 2.1.3 World Current & Future Analysis for Thermal Printer Paper by Country/Region, 2019, 2023 & 2030
- 2.2 Thermal Printer Paper Segment by Type
  - 2.2.1 BPA
  - 2.2.2 BPA Free
- 2.3 Thermal Printer Paper Sales by Type
  - 2.3.1 Global Thermal Printer Paper Sales Market Share by Type (2019-2024)
  - 2.3.2 Global Thermal Printer Paper Revenue and Market Share by Type (2019-2024)
  - 2.3.3 Global Thermal Printer Paper Sale Price by Type (2019-2024)
- 2.4 Thermal Printer Paper Segment by Application
  - 2.4.1 Plotting and Recording
  - 2.4.2 Self-Adhesive Labels
  - 2.4.3 Tickets
  - 2.4.4 Other
- 2.5 Thermal Printer Paper Sales by Application
- 2.5.1 Global Thermal Printer Paper Sale Market Share by Application (2019-2024)
- 2.5.2 Global Thermal Printer Paper Revenue and Market Share by Application (2019-2024)
  - 2.5.3 Global Thermal Printer Paper Sale Price by Application (2019-2024)



#### 3 GLOBAL THERMAL PRINTER PAPER BY COMPANY

- 3.1 Global Thermal Printer Paper Breakdown Data by Company
  - 3.1.1 Global Thermal Printer Paper Annual Sales by Company (2019-2024)
  - 3.1.2 Global Thermal Printer Paper Sales Market Share by Company (2019-2024)
- 3.2 Global Thermal Printer Paper Annual Revenue by Company (2019-2024)
- 3.2.1 Global Thermal Printer Paper Revenue by Company (2019-2024)
- 3.2.2 Global Thermal Printer Paper Revenue Market Share by Company (2019-2024)
- 3.3 Global Thermal Printer Paper Sale Price by Company
- 3.4 Key Manufacturers Thermal Printer Paper Producing Area Distribution, Sales Area, Product Type
  - 3.4.1 Key Manufacturers Thermal Printer Paper Product Location Distribution
  - 3.4.2 Players Thermal Printer Paper Products Offered
- 3.5 Market Concentration Rate Analysis
  - 3.5.1 Competition Landscape Analysis
  - 3.5.2 Concentration Ratio (CR3, CR5 and CR10) & (2019-2024)
- 3.6 New Products and Potential Entrants
- 3.7 Mergers & Acquisitions, Expansion

# 4 WORLD HISTORIC REVIEW FOR THERMAL PRINTER PAPER BY GEOGRAPHIC REGION

- 4.1 World Historic Thermal Printer Paper Market Size by Geographic Region (2019-2024)
  - 4.1.1 Global Thermal Printer Paper Annual Sales by Geographic Region (2019-2024)
- 4.1.2 Global Thermal Printer Paper Annual Revenue by Geographic Region (2019-2024)
- 4.2 World Historic Thermal Printer Paper Market Size by Country/Region (2019-2024)
  - 4.2.1 Global Thermal Printer Paper Annual Sales by Country/Region (2019-2024)
- 4.2.2 Global Thermal Printer Paper Annual Revenue by Country/Region (2019-2024)
- 4.3 Americas Thermal Printer Paper Sales Growth
- 4.4 APAC Thermal Printer Paper Sales Growth
- 4.5 Europe Thermal Printer Paper Sales Growth
- 4.6 Middle East & Africa Thermal Printer Paper Sales Growth

#### **5 AMERICAS**

- 5.1 Americas Thermal Printer Paper Sales by Country
  - 5.1.1 Americas Thermal Printer Paper Sales by Country (2019-2024)



- 5.1.2 Americas Thermal Printer Paper Revenue by Country (2019-2024)
- 5.2 Americas Thermal Printer Paper Sales by Type
- 5.3 Americas Thermal Printer Paper Sales by Application
- 5.4 United States
- 5.5 Canada
- 5.6 Mexico
- 5.7 Brazil

#### 6 APAC

- 6.1 APAC Thermal Printer Paper Sales by Region
- 6.1.1 APAC Thermal Printer Paper Sales by Region (2019-2024)
- 6.1.2 APAC Thermal Printer Paper Revenue by Region (2019-2024)
- 6.2 APAC Thermal Printer Paper Sales by Type
- 6.3 APAC Thermal Printer Paper Sales by Application
- 6.4 China
- 6.5 Japan
- 6.6 South Korea
- 6.7 Southeast Asia
- 6.8 India
- 6.9 Australia
- 6.10 China Taiwan

#### **7 EUROPE**

- 7.1 Europe Thermal Printer Paper by Country
  - 7.1.1 Europe Thermal Printer Paper Sales by Country (2019-2024)
  - 7.1.2 Europe Thermal Printer Paper Revenue by Country (2019-2024)
- 7.2 Europe Thermal Printer Paper Sales by Type
- 7.3 Europe Thermal Printer Paper Sales by Application
- 7.4 Germany
- 7.5 France
- 7.6 UK
- 7.7 Italy
- 7.8 Russia

#### **8 MIDDLE EAST & AFRICA**

8.1 Middle East & Africa Thermal Printer Paper by Country



- 8.1.1 Middle East & Africa Thermal Printer Paper Sales by Country (2019-2024)
- 8.1.2 Middle East & Africa Thermal Printer Paper Revenue by Country (2019-2024)
- 8.2 Middle East & Africa Thermal Printer Paper Sales by Type
- 8.3 Middle East & Africa Thermal Printer Paper Sales by Application
- 8.4 Egypt
- 8.5 South Africa
- 8.6 Israel
- 8.7 Turkey
- 8.8 GCC Countries

### 9 MARKET DRIVERS, CHALLENGES AND TRENDS

- 9.1 Market Drivers & Growth Opportunities
- 9.2 Market Challenges & Risks
- 9.3 Industry Trends

#### 10 MANUFACTURING COST STRUCTURE ANALYSIS

- 10.1 Raw Material and Suppliers
- 10.2 Manufacturing Cost Structure Analysis of Thermal Printer Paper
- 10.3 Manufacturing Process Analysis of Thermal Printer Paper
- 10.4 Industry Chain Structure of Thermal Printer Paper

#### 11 MARKETING, DISTRIBUTORS AND CUSTOMER

- 11.1 Sales Channel
  - 11.1.1 Direct Channels
  - 11.1.2 Indirect Channels
- 11.2 Thermal Printer Paper Distributors
- 11.3 Thermal Printer Paper Customer

# 12 WORLD FORECAST REVIEW FOR THERMAL PRINTER PAPER BY GEOGRAPHIC REGION

- 12.1 Global Thermal Printer Paper Market Size Forecast by Region
  - 12.1.1 Global Thermal Printer Paper Forecast by Region (2025-2030)
  - 12.1.2 Global Thermal Printer Paper Annual Revenue Forecast by Region (2025-2030)
- 12.2 Americas Forecast by Country
- 12.3 APAC Forecast by Region



- 12.4 Europe Forecast by Country
- 12.5 Middle East & Africa Forecast by Country
- 12.6 Global Thermal Printer Paper Forecast by Type
- 12.7 Global Thermal Printer Paper Forecast by Application

#### 13 KEY PLAYERS ANALYSIS

- 13.1 Jujo Thermal Paper
  - 13.1.1 Jujo Thermal Paper Company Information
- 13.1.2 Jujo Thermal Paper Thermal Printer Paper Product Portfolios and Specifications
- 13.1.3 Jujo Thermal Paper Thermal Printer Paper Sales, Revenue, Price and Gross Margin (2019-2024)
  - 13.1.4 Jujo Thermal Paper Main Business Overview
  - 13.1.5 Jujo Thermal Paper Latest Developments
- 13.2 ChenMing
  - 13.2.1 ChenMing Company Information
  - 13.2.2 ChenMing Thermal Printer Paper Product Portfolios and Specifications
- 13.2.3 ChenMing Thermal Printer Paper Sales, Revenue, Price and Gross Margin (2019-2024)
  - 13.2.4 ChenMing Main Business Overview
  - 13.2.5 ChenMing Latest Developments
- 13.3 Koehler
  - 13.3.1 Koehler Company Information
  - 13.3.2 Koehler Thermal Printer Paper Product Portfolios and Specifications
- 13.3.3 Koehler Thermal Printer Paper Sales, Revenue, Price and Gross Margin (2019-2024)
  - 13.3.4 Koehler Main Business Overview
  - 13.3.5 Koehler Latest Developments
- 13.4 Appvion
  - 13.4.1 Appvion Company Information
  - 13.4.2 Appvion Thermal Printer Paper Product Portfolios and Specifications
- 13.4.3 Appvion Thermal Printer Paper Sales, Revenue, Price and Gross Margin (2019-2024)
  - 13.4.4 Appvion Main Business Overview
  - 13.4.5 Appvion Latest Developments
- 13.5 Mitsubishi Paper
- 13.5.1 Mitsubishi Paper Company Information
- 13.5.2 Mitsubishi Paper Thermal Printer Paper Product Portfolios and Specifications



- 13.5.3 Mitsubishi Paper Thermal Printer Paper Sales, Revenue, Price and Gross Margin (2019-2024)
  - 13.5.4 Mitsubishi Paper Main Business Overview
  - 13.5.5 Mitsubishi Paper Latest Developments
- 13.6 Ricoh
  - 13.6.1 Ricoh Company Information
  - 13.6.2 Ricoh Thermal Printer Paper Product Portfolios and Specifications
- 13.6.3 Ricoh Thermal Printer Paper Sales, Revenue, Price and Gross Margin (2019-2024)
  - 13.6.4 Ricoh Main Business Overview
  - 13.6.5 Ricoh Latest Developments
- 13.7 Hansol
- 13.7.1 Hansol Company Information
- 13.7.2 Hansol Thermal Printer Paper Product Portfolios and Specifications
- 13.7.3 Hansol Thermal Printer Paper Sales, Revenue, Price and Gross Margin (2019-2024)
  - 13.7.4 Hansol Main Business Overview
  - 13.7.5 Hansol Latest Developments
- 13.8 Jianghe
  - 13.8.1 Jianghe Company Information
  - 13.8.2 Jianghe Thermal Printer Paper Product Portfolios and Specifications
- 13.8.3 Jianghe Thermal Printer Paper Sales, Revenue, Price and Gross Margin (2019-2024)
  - 13.8.4 Jianghe Main Business Overview
  - 13.8.5 Jianghe Latest Developments
- 13.9 Guanhao
  - 13.9.1 Guanhao Company Information
  - 13.9.2 Guanhao Thermal Printer Paper Product Portfolios and Specifications
- 13.9.3 Guanhao Thermal Printer Paper Sales, Revenue, Price and Gross Margin (2019-2024)
  - 13.9.4 Guanhao Main Business Overview
  - 13.9.5 Guanhao Latest Developments
- 13.10 Jiangsu Wampolet Paper
  - 13.10.1 Jiangsu Wampolet Paper Company Information
- 13.10.2 Jiangsu Wampolet Paper Thermal Printer Paper Product Portfolios and Specifications
- 13.10.3 Jiangsu Wampolet Paper Thermal Printer Paper Sales, Revenue, Price and Gross Margin (2019-2024)
  - 13.10.4 Jiangsu Wampolet Paper Main Business Overview



13.10.5 Jiangsu Wampolet Paper Latest Developments

13.11 Oji

13.11.1 Oji Company Information

13.11.2 Oji Thermal Printer Paper Product Portfolios and Specifications

13.11.3 Oji Thermal Printer Paper Sales, Revenue, Price and Gross Margin

(2019-2024)

13.11.4 Oji Main Business Overview

13.11.5 Oji Latest Developments

### 14 RESEARCH FINDINGS AND CONCLUSION



# **List Of Tables**

#### LIST OF TABLES

- Table 1. Thermal Printer Paper Annual Sales CAGR by Geographic Region (2019, 2023 & 2030) & (\$ millions)
- Table 2. Thermal Printer Paper Annual Sales CAGR by Country/Region (2019, 2023 & 2030) & (\$ millions)
- Table 3. Major Players of BPA
- Table 4. Major Players of BPA Free
- Table 5. Global Thermal Printer Paper Sales by Type (2019-2024) & (Kiloton)
- Table 6. Global Thermal Printer Paper Sales Market Share by Type (2019-2024)
- Table 7. Global Thermal Printer Paper Revenue by Type (2019-2024) & (\$ million)
- Table 8. Global Thermal Printer Paper Revenue Market Share by Type (2019-2024)
- Table 9. Global Thermal Printer Paper Sale Price by Type (2019-2024) & (US\$/Ton)
- Table 10. Global Thermal Printer Paper Sales by Application (2019-2024) & (Kiloton)
- Table 11. Global Thermal Printer Paper Sales Market Share by Application (2019-2024)
- Table 12. Global Thermal Printer Paper Revenue by Application (2019-2024)
- Table 13. Global Thermal Printer Paper Revenue Market Share by Application (2019-2024)
- Table 14. Global Thermal Printer Paper Sale Price by Application (2019-2024) & (US\$/Ton)
- Table 15. Global Thermal Printer Paper Sales by Company (2019-2024) & (Kiloton)
- Table 16. Global Thermal Printer Paper Sales Market Share by Company (2019-2024)
- Table 17. Global Thermal Printer Paper Revenue by Company (2019-2024) (\$ Millions)
- Table 18. Global Thermal Printer Paper Revenue Market Share by Company (2019-2024)
- Table 19. Global Thermal Printer Paper Sale Price by Company (2019-2024) & (US\$/Ton)
- Table 20. Key Manufacturers Thermal Printer Paper Producing Area Distribution and Sales Area
- Table 21. Players Thermal Printer Paper Products Offered
- Table 22. Thermal Printer Paper Concentration Ratio (CR3, CR5 and CR10) & (2019-2024)
- Table 23. New Products and Potential Entrants
- Table 24. Mergers & Acquisitions, Expansion
- Table 25. Global Thermal Printer Paper Sales by Geographic Region (2019-2024) & (Kiloton)
- Table 26. Global Thermal Printer Paper Sales Market Share Geographic Region



(2019-2024)

- Table 27. Global Thermal Printer Paper Revenue by Geographic Region (2019-2024) & (\$ millions)
- Table 28. Global Thermal Printer Paper Revenue Market Share by Geographic Region (2019-2024)
- Table 29. Global Thermal Printer Paper Sales by Country/Region (2019-2024) & (Kiloton)
- Table 30. Global Thermal Printer Paper Sales Market Share by Country/Region (2019-2024)
- Table 31. Global Thermal Printer Paper Revenue by Country/Region (2019-2024) & (\$ millions)
- Table 32. Global Thermal Printer Paper Revenue Market Share by Country/Region (2019-2024)
- Table 33. Americas Thermal Printer Paper Sales by Country (2019-2024) & (Kiloton)
- Table 34. Americas Thermal Printer Paper Sales Market Share by Country (2019-2024)
- Table 35. Americas Thermal Printer Paper Revenue by Country (2019-2024) & (\$ Millions)
- Table 36. Americas Thermal Printer Paper Revenue Market Share by Country (2019-2024)
- Table 37. Americas Thermal Printer Paper Sales by Type (2019-2024) & (Kiloton)
- Table 38. Americas Thermal Printer Paper Sales by Application (2019-2024) & (Kiloton)
- Table 39. APAC Thermal Printer Paper Sales by Region (2019-2024) & (Kiloton)
- Table 40. APAC Thermal Printer Paper Sales Market Share by Region (2019-2024)
- Table 41. APAC Thermal Printer Paper Revenue by Region (2019-2024) & (\$ Millions)
- Table 42. APAC Thermal Printer Paper Revenue Market Share by Region (2019-2024)
- Table 43. APAC Thermal Printer Paper Sales by Type (2019-2024) & (Kiloton)
- Table 44. APAC Thermal Printer Paper Sales by Application (2019-2024) & (Kiloton)
- Table 45. Europe Thermal Printer Paper Sales by Country (2019-2024) & (Kiloton)
- Table 46. Europe Thermal Printer Paper Sales Market Share by Country (2019-2024)
- Table 47. Europe Thermal Printer Paper Revenue by Country (2019-2024) & (\$ Millions)
- Table 48. Europe Thermal Printer Paper Revenue Market Share by Country (2019-2024)
- Table 49. Europe Thermal Printer Paper Sales by Type (2019-2024) & (Kiloton)
- Table 50. Europe Thermal Printer Paper Sales by Application (2019-2024) & (Kiloton)
- Table 51. Middle East & Africa Thermal Printer Paper Sales by Country (2019-2024) & (Kiloton)
- Table 52. Middle East & Africa Thermal Printer Paper Sales Market Share by Country (2019-2024)
- Table 53. Middle East & Africa Thermal Printer Paper Revenue by Country (2019-2024)



- & (\$ Millions)
- Table 54. Middle East & Africa Thermal Printer Paper Revenue Market Share by Country (2019-2024)
- Table 55. Middle East & Africa Thermal Printer Paper Sales by Type (2019-2024) & (Kiloton)
- Table 56. Middle East & Africa Thermal Printer Paper Sales by Application (2019-2024) & (Kiloton)
- Table 57. Key Market Drivers & Growth Opportunities of Thermal Printer Paper
- Table 58. Key Market Challenges & Risks of Thermal Printer Paper
- Table 59. Key Industry Trends of Thermal Printer Paper
- Table 60. Thermal Printer Paper Raw Material
- Table 61. Key Suppliers of Raw Materials
- Table 62. Thermal Printer Paper Distributors List
- Table 63. Thermal Printer Paper Customer List
- Table 64. Global Thermal Printer Paper Sales Forecast by Region (2025-2030) & (Kiloton)
- Table 65. Global Thermal Printer Paper Revenue Forecast by Region (2025-2030) & (\$ millions)
- Table 66. Americas Thermal Printer Paper Sales Forecast by Country (2025-2030) & (Kiloton)
- Table 67. Americas Thermal Printer Paper Revenue Forecast by Country (2025-2030) & (\$ millions)
- Table 68. APAC Thermal Printer Paper Sales Forecast by Region (2025-2030) & (Kiloton)
- Table 69. APAC Thermal Printer Paper Revenue Forecast by Region (2025-2030) & (\$ millions)
- Table 70. Europe Thermal Printer Paper Sales Forecast by Country (2025-2030) & (Kiloton)
- Table 71. Europe Thermal Printer Paper Revenue Forecast by Country (2025-2030) & (\$ millions)
- Table 72. Middle East & Africa Thermal Printer Paper Sales Forecast by Country (2025-2030) & (Kiloton)
- Table 73. Middle East & Africa Thermal Printer Paper Revenue Forecast by Country (2025-2030) & (\$ millions)
- Table 74. Global Thermal Printer Paper Sales Forecast by Type (2025-2030) & (Kiloton)
- Table 75. Global Thermal Printer Paper Revenue Forecast by Type (2025-2030) & (\$ Millions)
- Table 76. Global Thermal Printer Paper Sales Forecast by Application (2025-2030) & (Kiloton)



Table 77. Global Thermal Printer Paper Revenue Forecast by Application (2025-2030) & (\$ Millions)

Table 78. Jujo Thermal Paper Basic Information, Thermal Printer Paper Manufacturing Base, Sales Area and Its Competitors

Table 79. Jujo Thermal Paper Thermal Printer Paper Product Portfolios and Specifications

Table 80. Jujo Thermal Paper Thermal Printer Paper Sales (Kiloton), Revenue (\$ Million), Price (US\$/Ton) and Gross Margin (2019-2024)

Table 81. Jujo Thermal Paper Main Business

Table 82. Jujo Thermal Paper Latest Developments

Table 83. ChenMing Basic Information, Thermal Printer Paper Manufacturing Base,

Sales Area and Its Competitors

Table 84. ChenMing Thermal Printer Paper Product Portfolios and Specifications

Table 85. ChenMing Thermal Printer Paper Sales (Kiloton), Revenue (\$ Million), Price (US\$/Ton) and Gross Margin (2019-2024)

Table 86. ChenMing Main Business

Table 87. ChenMing Latest Developments

Table 88. Koehler Basic Information, Thermal Printer Paper Manufacturing Base, Sales Area and Its Competitors

Table 89. Koehler Thermal Printer Paper Product Portfolios and Specifications

Table 90. Koehler Thermal Printer Paper Sales (Kiloton), Revenue (\$ Million), Price (US\$/Ton) and Gross Margin (2019-2024)

Table 91. Koehler Main Business

Table 92. Koehler Latest Developments

Table 93. Appvion Basic Information, Thermal Printer Paper Manufacturing Base, Sales Area and Its Competitors

Table 94. Appvion Thermal Printer Paper Product Portfolios and Specifications

Table 95. Appvion Thermal Printer Paper Sales (Kiloton), Revenue (\$ Million), Price (US\$/Ton) and Gross Margin (2019-2024)

Table 96. Appvion Main Business

Table 97. Appvion Latest Developments

Table 98. Mitsubishi Paper Basic Information, Thermal Printer Paper Manufacturing

Base, Sales Area and Its Competitors

Table 99. Mitsubishi Paper Thermal Printer Paper Product Portfolios and Specifications

Table 100. Mitsubishi Paper Thermal Printer Paper Sales (Kiloton), Revenue (\$ Million),

Price (US\$/Ton) and Gross Margin (2019-2024)

Table 101. Mitsubishi Paper Main Business

Table 102. Mitsubishi Paper Latest Developments

Table 103. Ricoh Basic Information, Thermal Printer Paper Manufacturing Base, Sales



Area and Its Competitors

Table 104. Ricoh Thermal Printer Paper Product Portfolios and Specifications

Table 105. Ricoh Thermal Printer Paper Sales (Kiloton), Revenue (\$ Million), Price

(US\$/Ton) and Gross Margin (2019-2024)

Table 106. Ricoh Main Business

Table 107. Ricoh Latest Developments

Table 108. Hansol Basic Information, Thermal Printer Paper Manufacturing Base, Sales

Area and Its Competitors

Table 109. Hansol Thermal Printer Paper Product Portfolios and Specifications

Table 110. Hansol Thermal Printer Paper Sales (Kiloton), Revenue (\$ Million), Price

(US\$/Ton) and Gross Margin (2019-2024)

Table 111. Hansol Main Business

Table 112. Hansol Latest Developments

Table 113. Jianghe Basic Information, Thermal Printer Paper Manufacturing Base,

Sales Area and Its Competitors

Table 114. Jianghe Thermal Printer Paper Product Portfolios and Specifications

Table 115. Jianghe Thermal Printer Paper Sales (Kiloton), Revenue (\$ Million), Price

(US\$/Ton) and Gross Margin (2019-2024)

Table 116. Jianghe Main Business

Table 117. Jianghe Latest Developments

Table 118. Guanhao Basic Information, Thermal Printer Paper Manufacturing Base,

Sales Area and Its Competitors

Table 119. Guanhao Thermal Printer Paper Product Portfolios and Specifications

Table 120. Guanhao Thermal Printer Paper Sales (Kiloton), Revenue (\$ Million), Price

(US\$/Ton) and Gross Margin (2019-2024)

Table 121. Guanhao Main Business

Table 122. Guanhao Latest Developments

Table 123. Jiangsu Wampolet Paper Basic Information, Thermal Printer Paper

Manufacturing Base, Sales Area and Its Competitors

Table 124. Jiangsu Wampolet Paper Thermal Printer Paper Product Portfolios and

Specifications

Table 125. Jiangsu Wampolet Paper Thermal Printer Paper Sales (Kiloton), Revenue (\$

Million), Price (US\$/Ton) and Gross Margin (2019-2024)

Table 126. Jiangsu Wampolet Paper Main Business

Table 127. Jiangsu Wampolet Paper Latest Developments

Table 128. Oji Basic Information, Thermal Printer Paper Manufacturing Base, Sales

Area and Its Competitors

Table 129. Oji Thermal Printer Paper Product Portfolios and Specifications

Table 130. Oji Thermal Printer Paper Sales (Kiloton), Revenue (\$ Million), Price



(US\$/Ton) and Gross Margin (2019-2024)

Table 131. Oji Main Business

Table 132. Oji Latest Developments



# **List Of Figures**

#### **LIST OF FIGURES**

- Figure 1. Picture of Thermal Printer Paper
- Figure 2. Thermal Printer Paper Report Years Considered
- Figure 3. Research Objectives
- Figure 4. Research Methodology
- Figure 5. Research Process and Data Source
- Figure 6. Global Thermal Printer Paper Sales Growth Rate 2019-2030 (Kiloton)
- Figure 7. Global Thermal Printer Paper Revenue Growth Rate 2019-2030 (\$ Millions)
- Figure 8. Thermal Printer Paper Sales by Region (2019, 2023 & 2030) & (\$ Millions)
- Figure 9. Product Picture of BPA
- Figure 10. Product Picture of BPA Free
- Figure 11. Global Thermal Printer Paper Sales Market Share by Type in 2023
- Figure 12. Global Thermal Printer Paper Revenue Market Share by Type (2019-2024)
- Figure 13. Thermal Printer Paper Consumed in Plotting and Recording
- Figure 14. Global Thermal Printer Paper Market: Plotting and Recording (2019-2024) & (Kiloton)
- Figure 15. Thermal Printer Paper Consumed in Self-Adhesive Labels
- Figure 16. Global Thermal Printer Paper Market: Self-Adhesive Labels (2019-2024) & (Kiloton)
- Figure 17. Thermal Printer Paper Consumed in Tickets
- Figure 18. Global Thermal Printer Paper Market: Tickets (2019-2024) & (Kiloton)
- Figure 19. Thermal Printer Paper Consumed in Other
- Figure 20. Global Thermal Printer Paper Market: Other (2019-2024) & (Kiloton)
- Figure 21. Global Thermal Printer Paper Sales Market Share by Application (2023)
- Figure 22. Global Thermal Printer Paper Revenue Market Share by Application in 2023
- Figure 23. Thermal Printer Paper Sales Market by Company in 2023 (Kiloton)
- Figure 24. Global Thermal Printer Paper Sales Market Share by Company in 2023
- Figure 25. Thermal Printer Paper Revenue Market by Company in 2023 (\$ Million)
- Figure 26. Global Thermal Printer Paper Revenue Market Share by Company in 2023
- Figure 27. Global Thermal Printer Paper Sales Market Share by Geographic Region (2019-2024)
- Figure 28. Global Thermal Printer Paper Revenue Market Share by Geographic Region in 2023
- Figure 29. Americas Thermal Printer Paper Sales 2019-2024 (Kiloton)
- Figure 30. Americas Thermal Printer Paper Revenue 2019-2024 (\$ Millions)
- Figure 31. APAC Thermal Printer Paper Sales 2019-2024 (Kiloton)



- Figure 32. APAC Thermal Printer Paper Revenue 2019-2024 (\$ Millions)
- Figure 33. Europe Thermal Printer Paper Sales 2019-2024 (Kiloton)
- Figure 34. Europe Thermal Printer Paper Revenue 2019-2024 (\$ Millions)
- Figure 35. Middle East & Africa Thermal Printer Paper Sales 2019-2024 (Kiloton)
- Figure 36. Middle East & Africa Thermal Printer Paper Revenue 2019-2024 (\$ Millions)
- Figure 37. Americas Thermal Printer Paper Sales Market Share by Country in 2023
- Figure 38. Americas Thermal Printer Paper Revenue Market Share by Country in 2023
- Figure 39. Americas Thermal Printer Paper Sales Market Share by Type (2019-2024)
- Figure 40. Americas Thermal Printer Paper Sales Market Share by Application (2019-2024)
- Figure 41. United States Thermal Printer Paper Revenue Growth 2019-2024 (\$ Millions)
- Figure 42. Canada Thermal Printer Paper Revenue Growth 2019-2024 (\$ Millions)
- Figure 43. Mexico Thermal Printer Paper Revenue Growth 2019-2024 (\$ Millions)
- Figure 44. Brazil Thermal Printer Paper Revenue Growth 2019-2024 (\$ Millions)
- Figure 45. APAC Thermal Printer Paper Sales Market Share by Region in 2023
- Figure 46. APAC Thermal Printer Paper Revenue Market Share by Regions in 2023
- Figure 47. APAC Thermal Printer Paper Sales Market Share by Type (2019-2024)
- Figure 48. APAC Thermal Printer Paper Sales Market Share by Application (2019-2024)
- Figure 49. China Thermal Printer Paper Revenue Growth 2019-2024 (\$ Millions)
- Figure 50. Japan Thermal Printer Paper Revenue Growth 2019-2024 (\$ Millions)
- Figure 51. South Korea Thermal Printer Paper Revenue Growth 2019-2024 (\$ Millions)
- Figure 52. Southeast Asia Thermal Printer Paper Revenue Growth 2019-2024 (\$ Millions)
- Figure 53. India Thermal Printer Paper Revenue Growth 2019-2024 (\$ Millions)
- Figure 54. Australia Thermal Printer Paper Revenue Growth 2019-2024 (\$ Millions)
- Figure 55. China Taiwan Thermal Printer Paper Revenue Growth 2019-2024 (\$ Millions)
- Figure 56. Europe Thermal Printer Paper Sales Market Share by Country in 2023
- Figure 57. Europe Thermal Printer Paper Revenue Market Share by Country in 2023
- Figure 58. Europe Thermal Printer Paper Sales Market Share by Type (2019-2024)
- Figure 59. Europe Thermal Printer Paper Sales Market Share by Application (2019-2024)
- Figure 60. Germany Thermal Printer Paper Revenue Growth 2019-2024 (\$ Millions)
- Figure 61. France Thermal Printer Paper Revenue Growth 2019-2024 (\$ Millions)
- Figure 62. UK Thermal Printer Paper Revenue Growth 2019-2024 (\$ Millions)
- Figure 63. Italy Thermal Printer Paper Revenue Growth 2019-2024 (\$ Millions)
- Figure 64. Russia Thermal Printer Paper Revenue Growth 2019-2024 (\$ Millions)
- Figure 65. Middle East & Africa Thermal Printer Paper Sales Market Share by Country in 2023
- Figure 66. Middle East & Africa Thermal Printer Paper Revenue Market Share by



Country in 2023

Figure 67. Middle East & Africa Thermal Printer Paper Sales Market Share by Type (2019-2024)

Figure 68. Middle East & Africa Thermal Printer Paper Sales Market Share by Application (2019-2024)

Figure 69. Egypt Thermal Printer Paper Revenue Growth 2019-2024 (\$ Millions)

Figure 70. South Africa Thermal Printer Paper Revenue Growth 2019-2024 (\$ Millions)

Figure 71. Israel Thermal Printer Paper Revenue Growth 2019-2024 (\$ Millions)

Figure 72. Turkey Thermal Printer Paper Revenue Growth 2019-2024 (\$ Millions)

Figure 73. GCC Country Thermal Printer Paper Revenue Growth 2019-2024 (\$ Millions)

Figure 74. Manufacturing Cost Structure Analysis of Thermal Printer Paper in 2023

Figure 75. Manufacturing Process Analysis of Thermal Printer Paper

Figure 76. Industry Chain Structure of Thermal Printer Paper

Figure 77. Channels of Distribution

Figure 78. Global Thermal Printer Paper Sales Market Forecast by Region (2025-2030)

Figure 79. Global Thermal Printer Paper Revenue Market Share Forecast by Region (2025-2030)

Figure 80. Global Thermal Printer Paper Sales Market Share Forecast by Type (2025-2030)

Figure 81. Global Thermal Printer Paper Revenue Market Share Forecast by Type (2025-2030)

Figure 82. Global Thermal Printer Paper Sales Market Share Forecast by Application (2025-2030)

Figure 83. Global Thermal Printer Paper Revenue Market Share Forecast by Application (2025-2030)



#### I would like to order

Product name: Global Thermal Printer Paper Market Growth 2024-2030
Product link: <a href="https://marketpublishers.com/r/G4076161A97BEN.html">https://marketpublishers.com/r/G4076161A97BEN.html</a>

Price: US\$ 3,660.00 (Single User License / Electronic Delivery)

If you want to order Corporate License or Hard Copy, please, contact our Customer

Service:

info@marketpublishers.com

# **Payment**

First name: Last name:

To pay by Credit Card (Visa, MasterCard, American Express, PayPal), please, click button on product page <a href="https://marketpublishers.com/r/G4076161A97BEN.html">https://marketpublishers.com/r/G4076161A97BEN.html</a>

Please, note that by ordering from marketpublishers.com you are agreeing to our Terms

# To pay by Wire Transfer, please, fill in your contact details in the form below:

Email:	
Company:	
Address:	
City:	
Zip code:	
Country:	
Tel:	
Fax:	
Your message:	
	**All fields are required
	Custumer signature

& Conditions at https://marketpublishers.com/docs/terms.html

and fax the completed form to +44 20 7900 3970

To place an order via fax simply print this form, fill in the information below