

# Global Thapsigargin Market Growth 2024-2030

https://marketpublishers.com/r/GB80B4ABBD02EN.html

Date: June 2024

Pages: 133

Price: US\$ 3,660.00 (Single User License)

ID: GB80B4ABBD02EN

# **Abstracts**

The report requires updating with new data and is sent in 48 hours after order is placed.

According to our LPI (LP Information) latest study, the global Thapsigargin market size was valued at US\$ million in 2023. With growing demand in downstream market, the Thapsigargin is forecast to a readjusted size of US\$ million by 2030 with a CAGR of % during review period.

The research report highlights the growth potential of the global Thapsigargin market. Thapsigargin are expected to show stable growth in the future market. However, product differentiation, reducing costs, and supply chain optimization remain crucial for the widespread adoption of Thapsigargin. Market players need to invest in research and development, forge strategic partnerships, and align their offerings with evolving consumer preferences to capitalize on the immense opportunities presented by the Thapsigargin market.

Thapsigargin is derived from the plant Thapsia garganica that produces tumor promoters. This effect is a result of emptying the intracellular calcium stores, which leads to a chain of events that causes apoptosis.

# Key Features:

The report on Thapsigargin market reflects various aspects and provide valuable insights into the industry.

Market Size and Growth: The research report provide an overview of the current size and growth of the Thapsigargin market. It may include historical data, market segmentation by Type (e.g., Min Purity Less Than 98%, Min Purity 98%-99%), and regional breakdowns.



Market Drivers and Challenges: The report can identify and analyse the factors driving the growth of the Thapsigargin market, such as government regulations, environmental concerns, technological advancements, and changing consumer preferences. It can also highlight the challenges faced by the industry, including infrastructure limitations, range anxiety, and high upfront costs.

Competitive Landscape: The research report provides analysis of the competitive landscape within the Thapsigargin market. It includes profiles of key players, their market share, strategies, and product offerings. The report can also highlight emerging players and their potential impact on the market.

Technological Developments: The research report can delve into the latest technological developments in the Thapsigargin industry. This include advancements in Thapsigargin technology, Thapsigargin new entrants, Thapsigargin new investment, and other innovations that are shaping the future of Thapsigargin.

Downstream Procumbent Preference: The report can shed light on customer procumbent behaviour and adoption trends in the Thapsigargin market. It includes factors influencing customer 'purchasing decisions, preferences for Thapsigargin product.

Government Policies and Incentives: The research report analyse the impact of government policies and incentives on the Thapsigargin market. This may include an assessment of regulatory frameworks, subsidies, tax incentives, and other measures aimed at promoting Thapsigargin market. The report also evaluates the effectiveness of these policies in driving market growth.

Environmental Impact and Sustainability: The research report assess the environmental impact and sustainability aspects of the Thapsigargin market.

Market Forecasts and Future Outlook: Based on the analysis conducted, the research report provide market forecasts and outlook for the Thapsigargin industry. This includes projections of market size, growth rates, regional trends, and predictions on technological advancements and policy developments.

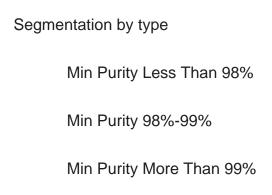
Recommendations and Opportunities: The report conclude with recommendations for industry stakeholders, policymakers, and investors. It highlights potential opportunities for market players to capitalize on emerging trends, overcome challenges, and



contribute to the growth and development of the Thapsigargin market.

Market Segmentation:

Thapsigargin market is split by Type and by Application. For the period 2019-2030, the growth among segments provides accurate calculations and forecasts for consumption value by Type, and by Application in terms of volume and value.



Segmentation by application

Research

Medical

This report also splits the market by region:

Americas

**United States** 

Canada

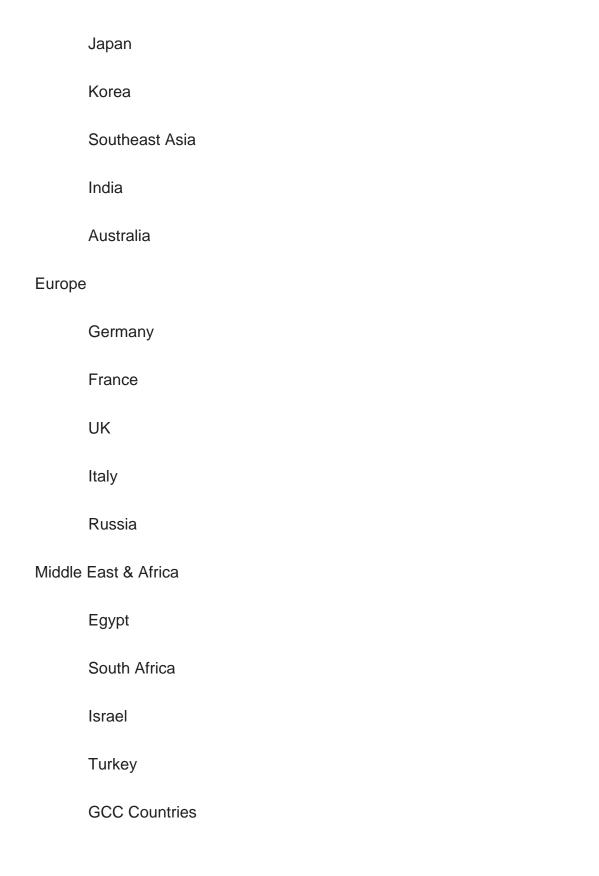
Mexico

Brazil

**APAC** 

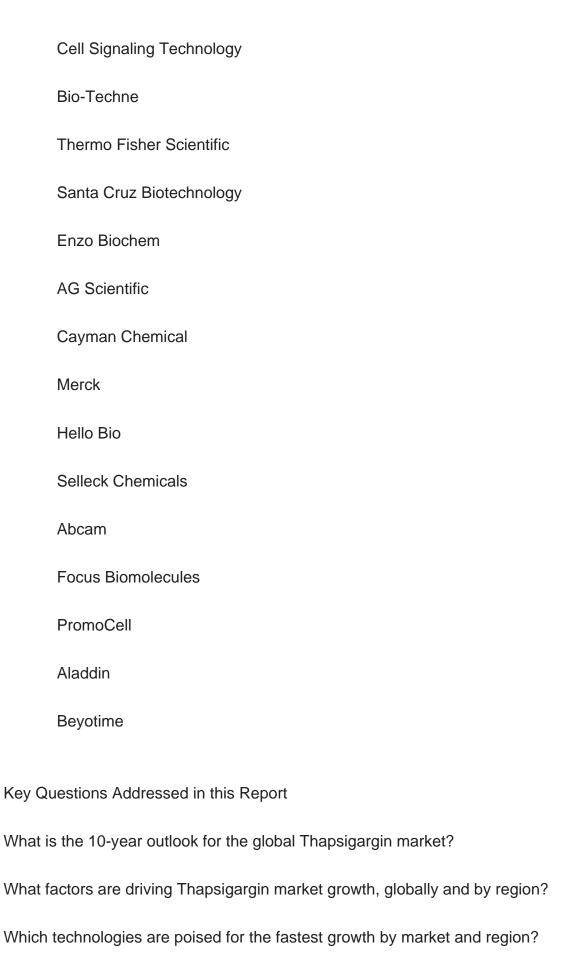
China





The below companies that are profiled have been selected based on inputs gathered from primary experts and analyzing the company's coverage, product portfolio, its market penetration.







How do Thapsigargin market opportunities vary by end market size?

How does Thapsigargin break out type, application?



# **Contents**

#### 1 SCOPE OF THE REPORT

- 1.1 Market Introduction
- 1.2 Years Considered
- 1.3 Research Objectives
- 1.4 Market Research Methodology
- 1.5 Research Process and Data Source
- 1.6 Economic Indicators
- 1.7 Currency Considered
- 1.8 Market Estimation Caveats

#### 2 EXECUTIVE SUMMARY

- 2.1 World Market Overview
  - 2.1.1 Global Thapsigargin Annual Sales 2019-2030
- 2.1.2 World Current & Future Analysis for Thapsigargin by Geographic Region, 2019, 2023 & 2030
- 2.1.3 World Current & Future Analysis for Thapsigargin by Country/Region, 2019, 2023 & 2030
- 2.2 Thapsigargin Segment by Type
  - 2.2.1 Min Purity Less Than 98%
  - 2.2.2 Min Purity 98%-99%
  - 2.2.3 Min Purity More Than 99%
- 2.3 Thapsigargin Sales by Type
  - 2.3.1 Global Thapsigargin Sales Market Share by Type (2019-2024)
  - 2.3.2 Global Thapsigargin Revenue and Market Share by Type (2019-2024)
  - 2.3.3 Global Thapsigargin Sale Price by Type (2019-2024)
- 2.4 Thapsigargin Segment by Application
  - 2.4.1 Research
  - 2.4.2 Medical
- 2.5 Thapsigargin Sales by Application
  - 2.5.1 Global Thapsigargin Sale Market Share by Application (2019-2024)
  - 2.5.2 Global Thapsigargin Revenue and Market Share by Application (2019-2024)
  - 2.5.3 Global Thapsigargin Sale Price by Application (2019-2024)

# **3 GLOBAL THAPSIGARGIN BY COMPANY**



- 3.1 Global Thapsigargin Breakdown Data by Company
  - 3.1.1 Global Thapsigargin Annual Sales by Company (2019-2024)
  - 3.1.2 Global Thapsigargin Sales Market Share by Company (2019-2024)
- 3.2 Global Thapsigargin Annual Revenue by Company (2019-2024)
  - 3.2.1 Global Thapsigargin Revenue by Company (2019-2024)
  - 3.2.2 Global Thapsigargin Revenue Market Share by Company (2019-2024)
- 3.3 Global Thapsigargin Sale Price by Company
- 3.4 Key Manufacturers Thapsigargin Producing Area Distribution, Sales Area, Product Type
  - 3.4.1 Key Manufacturers Thapsigargin Product Location Distribution
  - 3.4.2 Players Thapsigargin Products Offered
- 3.5 Market Concentration Rate Analysis
  - 3.5.1 Competition Landscape Analysis
  - 3.5.2 Concentration Ratio (CR3, CR5 and CR10) & (2019-2024)
- 3.6 New Products and Potential Entrants
- 3.7 Mergers & Acquisitions, Expansion

### 4 WORLD HISTORIC REVIEW FOR THAPSIGARGIN BY GEOGRAPHIC REGION

- 4.1 World Historic Thapsigargin Market Size by Geographic Region (2019-2024)
- 4.1.1 Global Thapsigargin Annual Sales by Geographic Region (2019-2024)
- 4.1.2 Global Thapsigargin Annual Revenue by Geographic Region (2019-2024)
- 4.2 World Historic Thapsigargin Market Size by Country/Region (2019-2024)
  - 4.2.1 Global Thapsigargin Annual Sales by Country/Region (2019-2024)
  - 4.2.2 Global Thapsigargin Annual Revenue by Country/Region (2019-2024)
- 4.3 Americas Thapsigargin Sales Growth
- 4.4 APAC Thapsigargin Sales Growth
- 4.5 Europe Thapsigargin Sales Growth
- 4.6 Middle East & Africa Thapsigargin Sales Growth

#### **5 AMERICAS**

- 5.1 Americas Thapsigargin Sales by Country
  - 5.1.1 Americas Thapsigargin Sales by Country (2019-2024)
  - 5.1.2 Americas Thapsigargin Revenue by Country (2019-2024)
- 5.2 Americas Thapsigargin Sales by Type
- 5.3 Americas Thapsigargin Sales by Application
- 5.4 United States
- 5.5 Canada



- 5.6 Mexico
- 5.7 Brazil

### 6 APAC

- 6.1 APAC Thapsigargin Sales by Region
  - 6.1.1 APAC Thapsigargin Sales by Region (2019-2024)
- 6.1.2 APAC Thapsigargin Revenue by Region (2019-2024)
- 6.2 APAC Thapsigargin Sales by Type
- 6.3 APAC Thapsigargin Sales by Application
- 6.4 China
- 6.5 Japan
- 6.6 South Korea
- 6.7 Southeast Asia
- 6.8 India
- 6.9 Australia
- 6.10 China Taiwan

#### **7 EUROPE**

- 7.1 Europe Thapsigargin by Country
  - 7.1.1 Europe Thapsigargin Sales by Country (2019-2024)
  - 7.1.2 Europe Thapsigargin Revenue by Country (2019-2024)
- 7.2 Europe Thapsigargin Sales by Type
- 7.3 Europe Thapsigargin Sales by Application
- 7.4 Germany
- 7.5 France
- 7.6 UK
- 7.7 Italy
- 7.8 Russia

#### **8 MIDDLE EAST & AFRICA**

- 8.1 Middle East & Africa Thapsigargin by Country
  - 8.1.1 Middle East & Africa Thapsigargin Sales by Country (2019-2024)
  - 8.1.2 Middle East & Africa Thapsigargin Revenue by Country (2019-2024)
- 8.2 Middle East & Africa Thapsigargin Sales by Type
- 8.3 Middle East & Africa Thapsigargin Sales by Application
- 8.4 Egypt



- 8.5 South Africa
- 8.6 Israel
- 8.7 Turkey
- 8.8 GCC Countries

# 9 MARKET DRIVERS, CHALLENGES AND TRENDS

- 9.1 Market Drivers & Growth Opportunities
- 9.2 Market Challenges & Risks
- 9.3 Industry Trends

#### 10 MANUFACTURING COST STRUCTURE ANALYSIS

- 10.1 Raw Material and Suppliers
- 10.2 Manufacturing Cost Structure Analysis of Thapsigargin
- 10.3 Manufacturing Process Analysis of Thapsigargin
- 10.4 Industry Chain Structure of Thapsigargin

# 11 MARKETING, DISTRIBUTORS AND CUSTOMER

- 11.1 Sales Channel
  - 11.1.1 Direct Channels
  - 11.1.2 Indirect Channels
- 11.2 Thapsigargin Distributors
- 11.3 Thapsigargin Customer

# 12 WORLD FORECAST REVIEW FOR THAPSIGARGIN BY GEOGRAPHIC REGION

- 12.1 Global Thapsigargin Market Size Forecast by Region
  - 12.1.1 Global Thapsigargin Forecast by Region (2025-2030)
  - 12.1.2 Global Thapsigargin Annual Revenue Forecast by Region (2025-2030)
- 12.2 Americas Forecast by Country
- 12.3 APAC Forecast by Region
- 12.4 Europe Forecast by Country
- 12.5 Middle East & Africa Forecast by Country
- 12.6 Global Thapsigargin Forecast by Type
- 12.7 Global Thapsigargin Forecast by Application

#### 13 KEY PLAYERS ANALYSIS



- 13.1 Cell Signaling Technology
  - 13.1.1 Cell Signaling Technology Company Information
  - 13.1.2 Cell Signaling Technology Thapsigargin Product Portfolios and Specifications
- 13.1.3 Cell Signaling Technology Thapsigargin Sales, Revenue, Price and Gross Margin (2019-2024)
  - 13.1.4 Cell Signaling Technology Main Business Overview
  - 13.1.5 Cell Signaling Technology Latest Developments
- 13.2 Bio-Techne
  - 13.2.1 Bio-Techne Company Information
  - 13.2.2 Bio-Techne Thapsigargin Product Portfolios and Specifications
  - 13.2.3 Bio-Techne Thapsigargin Sales, Revenue, Price and Gross Margin (2019-2024)
  - 13.2.4 Bio-Techne Main Business Overview
  - 13.2.5 Bio-Techne Latest Developments
- 13.3 Thermo Fisher Scientific
  - 13.3.1 Thermo Fisher Scientific Company Information
  - 13.3.2 Thermo Fisher Scientific Thapsigargin Product Portfolios and Specifications
- 13.3.3 Thermo Fisher Scientific Thapsigargin Sales, Revenue, Price and Gross Margin (2019-2024)
  - 13.3.4 Thermo Fisher Scientific Main Business Overview
  - 13.3.5 Thermo Fisher Scientific Latest Developments
- 13.4 Santa Cruz Biotechnology
  - 13.4.1 Santa Cruz Biotechnology Company Information
- 13.4.2 Santa Cruz Biotechnology Thapsigargin Product Portfolios and Specifications
- 13.4.3 Santa Cruz Biotechnology Thapsigargin Sales, Revenue, Price and Gross Margin (2019-2024)
  - 13.4.4 Santa Cruz Biotechnology Main Business Overview
  - 13.4.5 Santa Cruz Biotechnology Latest Developments
- 13.5 Enzo Biochem
  - 13.5.1 Enzo Biochem Company Information
- 13.5.2 Enzo Biochem Thapsigargin Product Portfolios and Specifications
- 13.5.3 Enzo Biochem Thapsigargin Sales, Revenue, Price and Gross Margin (2019-2024)
  - 13.5.4 Enzo Biochem Main Business Overview
  - 13.5.5 Enzo Biochem Latest Developments
- 13.6 AG Scientific
  - 13.6.1 AG Scientific Company Information
  - 13.6.2 AG Scientific Thapsigargin Product Portfolios and Specifications
  - 13.6.3 AG Scientific Thapsigargin Sales, Revenue, Price and Gross Margin



### (2019-2024)

- 13.6.4 AG Scientific Main Business Overview
- 13.6.5 AG Scientific Latest Developments
- 13.7 Cayman Chemical
- 13.7.1 Cayman Chemical Company Information
- 13.7.2 Cayman Chemical Thapsigargin Product Portfolios and Specifications
- 13.7.3 Cayman Chemical Thapsigargin Sales, Revenue, Price and Gross Margin (2019-2024)
  - 13.7.4 Cayman Chemical Main Business Overview
  - 13.7.5 Cayman Chemical Latest Developments
- 13.8 Merck
  - 13.8.1 Merck Company Information
  - 13.8.2 Merck Thapsigargin Product Portfolios and Specifications
  - 13.8.3 Merck Thapsigargin Sales, Revenue, Price and Gross Margin (2019-2024)
  - 13.8.4 Merck Main Business Overview
  - 13.8.5 Merck Latest Developments
- 13.9 Hello Bio
  - 13.9.1 Hello Bio Company Information
  - 13.9.2 Hello Bio Thapsigargin Product Portfolios and Specifications
  - 13.9.3 Hello Bio Thapsigargin Sales, Revenue, Price and Gross Margin (2019-2024)
  - 13.9.4 Hello Bio Main Business Overview
  - 13.9.5 Hello Bio Latest Developments
- 13.10 Selleck Chemicals
  - 13.10.1 Selleck Chemicals Company Information
  - 13.10.2 Selleck Chemicals Thapsigargin Product Portfolios and Specifications
- 13.10.3 Selleck Chemicals Thapsigargin Sales, Revenue, Price and Gross Margin (2019-2024)
  - 13.10.4 Selleck Chemicals Main Business Overview
  - 13.10.5 Selleck Chemicals Latest Developments
- 13.11 Abcam
  - 13.11.1 Abcam Company Information
  - 13.11.2 Abcam Thapsigargin Product Portfolios and Specifications
  - 13.11.3 Abcam Thapsigargin Sales, Revenue, Price and Gross Margin (2019-2024)
  - 13.11.4 Abcam Main Business Overview
  - 13.11.5 Abcam Latest Developments
- 13.12 Focus Biomolecules
  - 13.12.1 Focus Biomolecules Company Information
  - 13.12.2 Focus Biomolecules Thapsigargin Product Portfolios and Specifications
  - 13.12.3 Focus Biomolecules Thapsigargin Sales, Revenue, Price and Gross Margin



# (2019-2024)

- 13.12.4 Focus Biomolecules Main Business Overview
- 13.12.5 Focus Biomolecules Latest Developments
- 13.13 PromoCell
- 13.13.1 PromoCell Company Information
- 13.13.2 PromoCell Thapsigargin Product Portfolios and Specifications
- 13.13.3 PromoCell Thapsigargin Sales, Revenue, Price and Gross Margin (2019-2024)
  - 13.13.4 PromoCell Main Business Overview
  - 13.13.5 PromoCell Latest Developments
- 13.14 Aladdin
  - 13.14.1 Aladdin Company Information
  - 13.14.2 Aladdin Thapsigargin Product Portfolios and Specifications
- 13.14.3 Aladdin Thapsigargin Sales, Revenue, Price and Gross Margin (2019-2024)
- 13.14.4 Aladdin Main Business Overview
- 13.14.5 Aladdin Latest Developments
- 13.15 Beyotime
  - 13.15.1 Beyotime Company Information
  - 13.15.2 Beyotime Thapsigargin Product Portfolios and Specifications
  - 13.15.3 Beyotime Thapsigargin Sales, Revenue, Price and Gross Margin (2019-2024)
  - 13.15.4 Beyotime Main Business Overview
  - 13.15.5 Beyotime Latest Developments

## 14 RESEARCH FINDINGS AND CONCLUSION



# **List Of Tables**

#### LIST OF TABLES

- Table 1. Thapsigargin Annual Sales CAGR by Geographic Region (2019, 2023 & 2030) & (\$ millions)
- Table 2. Thapsigargin Annual Sales CAGR by Country/Region (2019, 2023 & 2030) & (\$ millions)
- Table 3. Major Players of Min Purity Less Than 98%
- Table 4. Major Players of Min Purity 98%-99%
- Table 5. Major Players of Min Purity More Than 99%
- Table 6. Global Thapsigargin Sales by Type (2019-2024) & (Kg)
- Table 7. Global Thapsigargin Sales Market Share by Type (2019-2024)
- Table 8. Global Thapsigargin Revenue by Type (2019-2024) & (\$ million)
- Table 9. Global Thapsigargin Revenue Market Share by Type (2019-2024)
- Table 10. Global Thapsigargin Sale Price by Type (2019-2024) & (K USD/Kg)
- Table 11. Global Thapsigargin Sales by Application (2019-2024) & (Kg)
- Table 12. Global Thapsigargin Sales Market Share by Application (2019-2024)
- Table 13. Global Thapsigargin Revenue by Application (2019-2024)
- Table 14. Global Thapsigargin Revenue Market Share by Application (2019-2024)
- Table 15. Global Thapsigargin Sale Price by Application (2019-2024) & (K USD/Kg)
- Table 16. Global Thapsigargin Sales by Company (2019-2024) & (Kg)
- Table 17. Global Thapsigargin Sales Market Share by Company (2019-2024)
- Table 18. Global Thapsigargin Revenue by Company (2019-2024) (\$ Millions)
- Table 19. Global Thapsigargin Revenue Market Share by Company (2019-2024)
- Table 20. Global Thapsigargin Sale Price by Company (2019-2024) & (K USD/Kg)
- Table 21. Key Manufacturers Thapsigargin Producing Area Distribution and Sales Area
- Table 22. Players Thapsigargin Products Offered
- Table 23. Thapsigargin Concentration Ratio (CR3, CR5 and CR10) & (2019-2024)
- Table 24. New Products and Potential Entrants
- Table 25. Mergers & Acquisitions, Expansion
- Table 26. Global Thapsigargin Sales by Geographic Region (2019-2024) & (Kg)
- Table 27. Global Thapsigargin Sales Market Share Geographic Region (2019-2024)
- Table 28. Global Thapsigargin Revenue by Geographic Region (2019-2024) & (\$ millions)
- Table 29. Global Thapsigargin Revenue Market Share by Geographic Region (2019-2024)
- Table 30. Global Thapsigargin Sales by Country/Region (2019-2024) & (Kg)
- Table 31. Global Thapsigargin Sales Market Share by Country/Region (2019-2024)



- Table 32. Global Thapsigargin Revenue by Country/Region (2019-2024) & (\$ millions)
- Table 33. Global Thapsigargin Revenue Market Share by Country/Region (2019-2024)
- Table 34. Americas Thapsigargin Sales by Country (2019-2024) & (Kg)
- Table 35. Americas Thapsigargin Sales Market Share by Country (2019-2024)
- Table 36. Americas Thapsigargin Revenue by Country (2019-2024) & (\$ Millions)
- Table 37. Americas Thapsigargin Revenue Market Share by Country (2019-2024)
- Table 38. Americas Thapsigargin Sales by Type (2019-2024) & (Kg)
- Table 39. Americas Thapsigargin Sales by Application (2019-2024) & (Kg)
- Table 40. APAC Thapsigargin Sales by Region (2019-2024) & (Kg)
- Table 41. APAC Thapsigargin Sales Market Share by Region (2019-2024)
- Table 42. APAC Thapsigargin Revenue by Region (2019-2024) & (\$ Millions)
- Table 43. APAC Thapsigargin Revenue Market Share by Region (2019-2024)
- Table 44. APAC Thapsigargin Sales by Type (2019-2024) & (Kg)
- Table 45. APAC Thapsigargin Sales by Application (2019-2024) & (Kg)
- Table 46. Europe Thapsigargin Sales by Country (2019-2024) & (Kg)
- Table 47. Europe Thapsigargin Sales Market Share by Country (2019-2024)
- Table 48. Europe Thapsigargin Revenue by Country (2019-2024) & (\$ Millions)
- Table 49. Europe Thapsigargin Revenue Market Share by Country (2019-2024)
- Table 50. Europe Thapsigargin Sales by Type (2019-2024) & (Kg)
- Table 51. Europe Thapsigargin Sales by Application (2019-2024) & (Kg)
- Table 52. Middle East & Africa Thapsigargin Sales by Country (2019-2024) & (Kg)
- Table 53. Middle East & Africa Thapsigargin Sales Market Share by Country (2019-2024)
- Table 54. Middle East & Africa Thapsigargin Revenue by Country (2019-2024) & (\$ Millions)
- Table 55. Middle East & Africa Thapsigargin Revenue Market Share by Country (2019-2024)
- Table 56. Middle East & Africa Thapsigargin Sales by Type (2019-2024) & (Kg)
- Table 57. Middle East & Africa Thapsigargin Sales by Application (2019-2024) & (Kg)
- Table 58. Key Market Drivers & Growth Opportunities of Thapsigargin
- Table 59. Key Market Challenges & Risks of Thapsigargin
- Table 60. Key Industry Trends of Thapsigargin
- Table 61. Thapsigargin Raw Material
- Table 62. Key Suppliers of Raw Materials
- Table 63. Thapsigargin Distributors List
- Table 64. Thapsigargin Customer List
- Table 65. Global Thapsigargin Sales Forecast by Region (2025-2030) & (Kg)
- Table 66. Global Thapsigargin Revenue Forecast by Region (2025-2030) & (\$ millions)
- Table 67. Americas Thapsigargin Sales Forecast by Country (2025-2030) & (Kg)



- Table 68. Americas Thapsigargin Revenue Forecast by Country (2025-2030) & (\$ millions)
- Table 69. APAC Thapsigargin Sales Forecast by Region (2025-2030) & (Kg)
- Table 70. APAC Thapsigargin Revenue Forecast by Region (2025-2030) & (\$ millions)
- Table 71. Europe Thapsigargin Sales Forecast by Country (2025-2030) & (Kg)
- Table 72. Europe Thapsigargin Revenue Forecast by Country (2025-2030) & (\$ millions)
- Table 73. Middle East & Africa Thapsigargin Sales Forecast by Country (2025-2030) & (Kg)
- Table 74. Middle East & Africa Thapsigargin Revenue Forecast by Country (2025-2030) & (\$ millions)
- Table 75. Global Thapsigargin Sales Forecast by Type (2025-2030) & (Kg)
- Table 76. Global Thapsigargin Revenue Forecast by Type (2025-2030) & (\$ Millions)
- Table 77. Global Thapsigargin Sales Forecast by Application (2025-2030) & (Kg)
- Table 78. Global Thapsigargin Revenue Forecast by Application (2025-2030) & (\$ Millions)
- Table 79. Cell Signaling Technology Basic Information, Thapsigargin Manufacturing Base, Sales Area and Its Competitors
- Table 80. Cell Signaling Technology Thapsigargin Product Portfolios and Specifications
- Table 81. Cell Signaling Technology Thapsigargin Sales (Kg), Revenue (\$ Million),
- Price (K USD/Kg) and Gross Margin (2019-2024)
- Table 82. Cell Signaling Technology Main Business
- Table 83. Cell Signaling Technology Latest Developments
- Table 84. Bio-Techne Basic Information, Thapsigargin Manufacturing Base, Sales Area and Its Competitors
- Table 85. Bio-Techne Thapsigargin Product Portfolios and Specifications
- Table 86. Bio-Techne Thapsigargin Sales (Kg), Revenue (\$ Million), Price (K USD/Kg) and Gross Margin (2019-2024)
- Table 87. Bio-Techne Main Business
- Table 88. Bio-Techne Latest Developments
- Table 89. Thermo Fisher Scientific Basic Information, Thapsigargin Manufacturing
- Base, Sales Area and Its Competitors
- Table 90. Thermo Fisher Scientific Thapsigargin Product Portfolios and Specifications
- Table 91. Thermo Fisher Scientific Thapsigargin Sales (Kg), Revenue (\$ Million), Price (K USD/Kg) and Gross Margin (2019-2024)
- Table 92. Thermo Fisher Scientific Main Business
- Table 93. Thermo Fisher Scientific Latest Developments
- Table 94. Santa Cruz Biotechnology Basic Information, Thapsigargin Manufacturing
- Base, Sales Area and Its Competitors



Table 95. Santa Cruz Biotechnology Thapsigargin Product Portfolios and Specifications

Table 96. Santa Cruz Biotechnology Thapsigargin Sales (Kg), Revenue (\$ Million),

Price (K USD/Kg) and Gross Margin (2019-2024)

Table 97. Santa Cruz Biotechnology Main Business

Table 98. Santa Cruz Biotechnology Latest Developments

Table 99. Enzo Biochem Basic Information, Thapsigargin Manufacturing Base, Sales Area and Its Competitors

Table 100. Enzo Biochem Thapsigargin Product Portfolios and Specifications

Table 101. Enzo Biochem Thapsigargin Sales (Kg), Revenue (\$ Million), Price (K

USD/Kg) and Gross Margin (2019-2024)

Table 102. Enzo Biochem Main Business

Table 103. Enzo Biochem Latest Developments

Table 104. AG Scientific Basic Information, Thapsigargin Manufacturing Base, Sales Area and Its Competitors

Table 105. AG Scientific Thapsigargin Product Portfolios and Specifications

Table 106. AG Scientific Thapsigargin Sales (Kg), Revenue (\$ Million), Price (K

USD/Kg) and Gross Margin (2019-2024)

Table 107. AG Scientific Main Business

Table 108. AG Scientific Latest Developments

Table 109. Cayman Chemical Basic Information, Thapsigargin Manufacturing Base,

Sales Area and Its Competitors

Table 110. Cayman Chemical Thapsigargin Product Portfolios and Specifications

Table 111. Cayman Chemical Thapsigargin Sales (Kg), Revenue (\$ Million), Price (K

USD/Kg) and Gross Margin (2019-2024)

Table 112. Cayman Chemical Main Business

Table 113. Cayman Chemical Latest Developments

Table 114. Merck Basic Information, Thapsigargin Manufacturing Base, Sales Area and Its Competitors

Table 115. Merck Thapsigargin Product Portfolios and Specifications

Table 116. Merck Thapsigargin Sales (Kg), Revenue (\$ Million), Price (K USD/Kg) and Gross Margin (2019-2024)

Table 117. Merck Main Business

Table 118. Merck Latest Developments

Table 119. Hello Bio Basic Information, Thapsigargin Manufacturing Base, Sales Area and Its Competitors

Table 120. Hello Bio Thapsigargin Product Portfolios and Specifications

Table 121. Hello Bio Thapsigargin Sales (Kg), Revenue (\$ Million), Price (K USD/Kg) and Gross Margin (2019-2024)

Table 122. Hello Bio Main Business



- Table 123. Hello Bio Latest Developments
- Table 124. Selleck Chemicals Basic Information, Thapsigargin Manufacturing Base,

Sales Area and Its Competitors

- Table 125. Selleck Chemicals Thapsigargin Product Portfolios and Specifications
- Table 126. Selleck Chemicals Thapsigargin Sales (Kg), Revenue (\$ Million), Price (K

USD/Kg) and Gross Margin (2019-2024)

- Table 127. Selleck Chemicals Main Business
- Table 128. Selleck Chemicals Latest Developments
- Table 129. Abcam Basic Information, Thapsigargin Manufacturing Base, Sales Area and Its Competitors
- Table 130. Abcam Thapsigargin Product Portfolios and Specifications
- Table 131. Abcam Thapsigargin Sales (Kg), Revenue (\$ Million), Price (K USD/Kg) and Gross Margin (2019-2024)
- Table 132. Abcam Main Business
- Table 133. Abcam Latest Developments
- Table 134. Focus Biomolecules Basic Information, Thapsigargin Manufacturing Base,

Sales Area and Its Competitors

- Table 135. Focus Biomolecules Thapsigargin Product Portfolios and Specifications
- Table 136. Focus Biomolecules Thapsigargin Sales (Kg), Revenue (\$ Million), Price (K USD/Kg) and Gross Margin (2019-2024)
- Table 137. Focus Biomolecules Main Business
- Table 138. Focus Biomolecules Latest Developments
- Table 139. PromoCell Basic Information, Thapsigargin Manufacturing Base, Sales Area and Its Competitors
- Table 140. PromoCell Thapsigargin Product Portfolios and Specifications
- Table 141. PromoCell Thapsigargin Sales (Kg), Revenue (\$ Million), Price (K USD/Kg) and Gross Margin (2019-2024)
- Table 142. PromoCell Main Business
- Table 143. PromoCell Latest Developments
- Table 144. Aladdin Basic Information, Thapsigargin Manufacturing Base, Sales Area and Its Competitors
- Table 145. Aladdin Thapsigargin Product Portfolios and Specifications
- Table 146. Aladdin Thapsigargin Sales (Kg), Revenue (\$ Million), Price (K USD/Kg) and Gross Margin (2019-2024)
- Table 147. Aladdin Main Business
- Table 148. Aladdin Latest Developments
- Table 149. Beyotime Basic Information, Thapsigargin Manufacturing Base, Sales Area and Its Competitors
- Table 150. Beyotime Thapsigargin Product Portfolios and Specifications



Table 151. Beyotime Thapsigargin Sales (Kg), Revenue (\$ Million), Price (K USD/Kg) and Gross Margin (2019-2024)

Table 152. Beyotime Main Business

Table 153. Beyotime Latest Developments



# **List Of Figures**

#### **LIST OF FIGURES**

- Figure 1. Picture of Thapsigargin
- Figure 2. Thapsigargin Report Years Considered
- Figure 3. Research Objectives
- Figure 4. Research Methodology
- Figure 5. Research Process and Data Source
- Figure 6. Global Thapsigargin Sales Growth Rate 2019-2030 (Kg)
- Figure 7. Global Thapsigargin Revenue Growth Rate 2019-2030 (\$ Millions)
- Figure 8. Thapsigargin Sales by Region (2019, 2023 & 2030) & (\$ Millions)
- Figure 9. Product Picture of Min Purity Less Than 98%
- Figure 10. Product Picture of Min Purity 98%-99%
- Figure 11. Product Picture of Min Purity More Than 99%
- Figure 12. Global Thapsigargin Sales Market Share by Type in 2023
- Figure 13. Global Thapsigargin Revenue Market Share by Type (2019-2024)
- Figure 14. Thapsigargin Consumed in Research
- Figure 15. Global Thapsigargin Market: Research (2019-2024) & (Kg)
- Figure 16. Thapsigargin Consumed in Medical
- Figure 17. Global Thapsigargin Market: Medical (2019-2024) & (Kg)
- Figure 18. Global Thapsigargin Sales Market Share by Application (2023)
- Figure 19. Global Thapsigargin Revenue Market Share by Application in 2023
- Figure 20. Thapsigargin Sales Market by Company in 2023 (Kg)
- Figure 21. Global Thapsigargin Sales Market Share by Company in 2023
- Figure 22. Thapsigargin Revenue Market by Company in 2023 (\$ Million)
- Figure 23. Global Thapsigargin Revenue Market Share by Company in 2023
- Figure 24. Global Thapsigargin Sales Market Share by Geographic Region (2019-2024)
- Figure 25. Global Thapsigargin Revenue Market Share by Geographic Region in 2023
- Figure 26. Americas Thapsigargin Sales 2019-2024 (Kg)
- Figure 27. Americas Thapsigargin Revenue 2019-2024 (\$ Millions)
- Figure 28. APAC Thapsigargin Sales 2019-2024 (Kg)
- Figure 29. APAC Thapsigargin Revenue 2019-2024 (\$ Millions)
- Figure 30. Europe Thapsigargin Sales 2019-2024 (Kg)
- Figure 31. Europe Thapsigargin Revenue 2019-2024 (\$ Millions)
- Figure 32. Middle East & Africa Thapsigargin Sales 2019-2024 (Kg)
- Figure 33. Middle East & Africa Thapsigargin Revenue 2019-2024 (\$ Millions)
- Figure 34. Americas Thapsigargin Sales Market Share by Country in 2023
- Figure 35. Americas Thapsigargin Revenue Market Share by Country in 2023



- Figure 36. Americas Thapsigargin Sales Market Share by Type (2019-2024)
- Figure 37. Americas Thapsigargin Sales Market Share by Application (2019-2024)
- Figure 38. United States Thapsigargin Revenue Growth 2019-2024 (\$ Millions)
- Figure 39. Canada Thapsigargin Revenue Growth 2019-2024 (\$ Millions)
- Figure 40. Mexico Thapsigargin Revenue Growth 2019-2024 (\$ Millions)
- Figure 41. Brazil Thapsigargin Revenue Growth 2019-2024 (\$ Millions)
- Figure 42. APAC Thapsigargin Sales Market Share by Region in 2023
- Figure 43. APAC Thapsigargin Revenue Market Share by Regions in 2023
- Figure 44. APAC Thapsigargin Sales Market Share by Type (2019-2024)
- Figure 45. APAC Thapsigargin Sales Market Share by Application (2019-2024)
- Figure 46. China Thapsigargin Revenue Growth 2019-2024 (\$ Millions)
- Figure 47. Japan Thapsigargin Revenue Growth 2019-2024 (\$ Millions)
- Figure 48. South Korea Thapsigargin Revenue Growth 2019-2024 (\$ Millions)
- Figure 49. Southeast Asia Thapsigargin Revenue Growth 2019-2024 (\$ Millions)
- Figure 50. India Thapsigargin Revenue Growth 2019-2024 (\$ Millions)
- Figure 51. Australia Thapsigargin Revenue Growth 2019-2024 (\$ Millions)
- Figure 52. China Taiwan Thapsigargin Revenue Growth 2019-2024 (\$ Millions)
- Figure 53. Europe Thapsigargin Sales Market Share by Country in 2023
- Figure 54. Europe Thapsigargin Revenue Market Share by Country in 2023
- Figure 55. Europe Thapsigargin Sales Market Share by Type (2019-2024)
- Figure 56. Europe Thapsigargin Sales Market Share by Application (2019-2024)
- Figure 57. Germany Thapsigargin Revenue Growth 2019-2024 (\$ Millions)
- Figure 58. France Thapsigargin Revenue Growth 2019-2024 (\$ Millions)
- Figure 59. UK Thapsigargin Revenue Growth 2019-2024 (\$ Millions)
- Figure 60. Italy Thapsigargin Revenue Growth 2019-2024 (\$ Millions)
- Figure 61. Russia Thapsigargin Revenue Growth 2019-2024 (\$ Millions)
- Figure 62. Middle East & Africa Thapsigargin Sales Market Share by Country in 2023
- Figure 63. Middle East & Africa Thapsigargin Revenue Market Share by Country in 2023
- Figure 64. Middle East & Africa Thapsigargin Sales Market Share by Type (2019-2024)
- Figure 65. Middle East & Africa Thapsigargin Sales Market Share by Application (2019-2024)
- Figure 66. Egypt Thapsigargin Revenue Growth 2019-2024 (\$ Millions)
- Figure 67. South Africa Thapsigargin Revenue Growth 2019-2024 (\$ Millions)
- Figure 68. Israel Thapsigargin Revenue Growth 2019-2024 (\$ Millions)
- Figure 69. Turkey Thapsigargin Revenue Growth 2019-2024 (\$ Millions)
- Figure 70. GCC Country Thapsigargin Revenue Growth 2019-2024 (\$ Millions)
- Figure 71. Manufacturing Cost Structure Analysis of Thapsigargin in 2023
- Figure 72. Manufacturing Process Analysis of Thapsigargin



- Figure 73. Industry Chain Structure of Thapsigargin
- Figure 74. Channels of Distribution
- Figure 75. Global Thapsigargin Sales Market Forecast by Region (2025-2030)
- Figure 76. Global Thapsigargin Revenue Market Share Forecast by Region (2025-2030)
- Figure 77. Global Thapsigargin Sales Market Share Forecast by Type (2025-2030)
- Figure 78. Global Thapsigargin Revenue Market Share Forecast by Type (2025-2030)
- Figure 79. Global Thapsigargin Sales Market Share Forecast by Application (2025-2030)
- Figure 80. Global Thapsigargin Revenue Market Share Forecast by Application (2025-2030)



# I would like to order

Product name: Global Thapsigargin Market Growth 2024-2030

Product link: <a href="https://marketpublishers.com/r/GB80B4ABBD02EN.html">https://marketpublishers.com/r/GB80B4ABBD02EN.html</a>

Price: US\$ 3,660.00 (Single User License / Electronic Delivery)

If you want to order Corporate License or Hard Copy, please, contact our Customer

Service:

info@marketpublishers.com

# **Payment**

First name: Last name:

To pay by Credit Card (Visa, MasterCard, American Express, PayPal), please, click button on product page <a href="https://marketpublishers.com/r/GB80B4ABBD02EN.html">https://marketpublishers.com/r/GB80B4ABBD02EN.html</a>

To pay by Wire Transfer, please, fill in your contact details in the form below:

Email:	
Company:	
Address:	
City:	
Zip code:	
Country:	
Tel:	
Fax:	
Your message:	
	**All fields are required
	Custumer signature

Please, note that by ordering from marketpublishers.com you are agreeing to our Terms & Conditions at <a href="https://marketpublishers.com/docs/terms.html">https://marketpublishers.com/docs/terms.html</a>

To place an order via fax simply print this form, fill in the information below and fax the completed form to +44 20 7900 3970