

# Global Tetrakis(Acetonitrile)Copper(I) Hexafluorophosphate Market Growth 2024-2030

https://marketpublishers.com/r/GEC5F5CF1B54EN.html

Date: June 2024

Pages: 140

Price: US\$ 3,660.00 (Single User License)

ID: GEC5F5CF1B54EN

## **Abstracts**

The report requires updating with new data and is sent in 48 hours after order is placed.

According to our LPI (LP Information) latest study, the global Tetrakis(Acetonitrile)Copper(I) Hexafluorophosphate market size was valued at US\$ 62 million in 2023. With growing demand in downstream market, the Tetrakis(Acetonitrile)Copper(I) Hexafluorophosphate is forecast to a readjusted size of US\$ 100.7 million by 2030 with a CAGR of 7.3% during review period.

The research report highlights the growth potential of the global Tetrakis(Acetonitrile)Copper(I) Hexafluorophosphate market.

Tetrakis(Acetonitrile)Copper(I) Hexafluorophosphate are expected to show stable growth in the future market. However, product differentiation, reducing costs, and supply chain optimization remain crucial for the widespread adoption of Tetrakis(Acetonitrile)Copper(I) Hexafluorophosphate. Market players need to invest in research and development, forge strategic partnerships, and align their offerings with evolving consumer preferences to capitalize on the immense opportunities presented by the Tetrakis(Acetonitrile)Copper(I) Hexafluorophosphate market.

Tetrakis(Acetonitrile)Copper(I) Hexafluorophosphate has high purity, submicron and nano powder forms. chemical formula is CuPF6(CH3CN)4, CAS: 64443-05-6, colourless or blue-tinged crystalline powder. The Synonyms are Copper(I) tetrakis(acetonitrile) hexafluorophosphate, Cuprous tetrakis(acetonitrile) hexafluorophosphate; Copper(1+) hexafluorophosphate - acetonitrile (1:1:4). It can be used in catalytic synthesis, medical treatment, biochemistry, energy conversion and storage.



The Tetrakis(Acetonitrile)Copper(I) Hexafluorophosphate market is experiencing growth due to its crucial role in various chemical processes, especially in coordination chemistry and catalysis. This complex compound, known for its unique properties, is used as a catalyst or reagent in a wide range of chemical reactions, particularly in organic synthesis and coordination chemistry. It offers versatility in promoting various transformations and plays a pivotal role in the development of specialized materials and fine chemicals. Regions like North America, Europe, and Asia-Pacific are significant contributors to the market, reflecting the global demand for Tetrakis(Acetonitrile)Copper(I) Hexafluorophosphate in diverse chemical applications. As advancements in chemical research and manufacturing continue, the Tetrakis(Acetonitrile)Copper(I) Hexafluorophosphate market is expected to expand further, supporting innovation and progress in various chemical industries.

#### Key Features:

The report on Tetrakis(Acetonitrile)Copper(I) Hexafluorophosphate market reflects various aspects and provide valuable insights into the industry.

Market Size and Growth: The research report provide an overview of the current size and growth of the Tetrakis(Acetonitrile)Copper(I) Hexafluorophosphate market. It may include historical data, market segmentation by Type (e.g., Minimum 95% Purity, Minimum 97% Purity), and regional breakdowns.

Market Drivers and Challenges: The report can identify and analyse the factors driving the growth of the Tetrakis(Acetonitrile)Copper(I) Hexafluorophosphate market, such as government regulations, environmental concerns, technological advancements, and changing consumer preferences. It can also highlight the challenges faced by the industry, including infrastructure limitations, range anxiety, and high upfront costs.

Competitive Landscape: The research report provides analysis of the competitive landscape within the Tetrakis(Acetonitrile)Copper(I) Hexafluorophosphate market. It includes profiles of key players, their market share, strategies, and product offerings. The report can also highlight emerging players and their potential impact on the market.

Technological Developments: The research report can delve into the latest technological developments in the Tetrakis(Acetonitrile)Copper(I) Hexafluorophosphate industry. This include advancements in Tetrakis(Acetonitrile)Copper(I) Hexafluorophosphate technology, Tetrakis(Acetonitrile)Copper(I) Hexafluorophosphate new entrants, Tetrakis(Acetonitrile)Copper(I) Hexafluorophosphate new investment, and



other innovations that are shaping the future of Tetrakis(Acetonitrile)Copper(I) Hexafluorophosphate.

Downstream Procumbent Preference: The report can shed light on customer procumbent behaviour and adoption trends in the Tetrakis(Acetonitrile)Copper(I) Hexafluorophosphate market. It includes factors influencing customer 'purchasing decisions, preferences for Tetrakis(Acetonitrile)Copper(I) Hexafluorophosphate product.

Government Policies and Incentives: The research report analyse the impact of government policies and incentives on the Tetrakis(Acetonitrile)Copper(I)

Hexafluorophosphate market. This may include an assessment of regulatory frameworks, subsidies, tax incentives, and other measures aimed at promoting Tetrakis(Acetonitrile)Copper(I) Hexafluorophosphate market. The report also evaluates the effectiveness of these policies in driving market growth.

Environmental Impact and Sustainability: The research report assess the environmental impact and sustainability aspects of the Tetrakis(Acetonitrile)Copper(I) Hexafluorophosphate market.

Market Forecasts and Future Outlook: Based on the analysis conducted, the research report provide market forecasts and outlook for the Tetrakis(Acetonitrile)Copper(I) Hexafluorophosphate industry. This includes projections of market size, growth rates, regional trends, and predictions on technological advancements and policy developments.

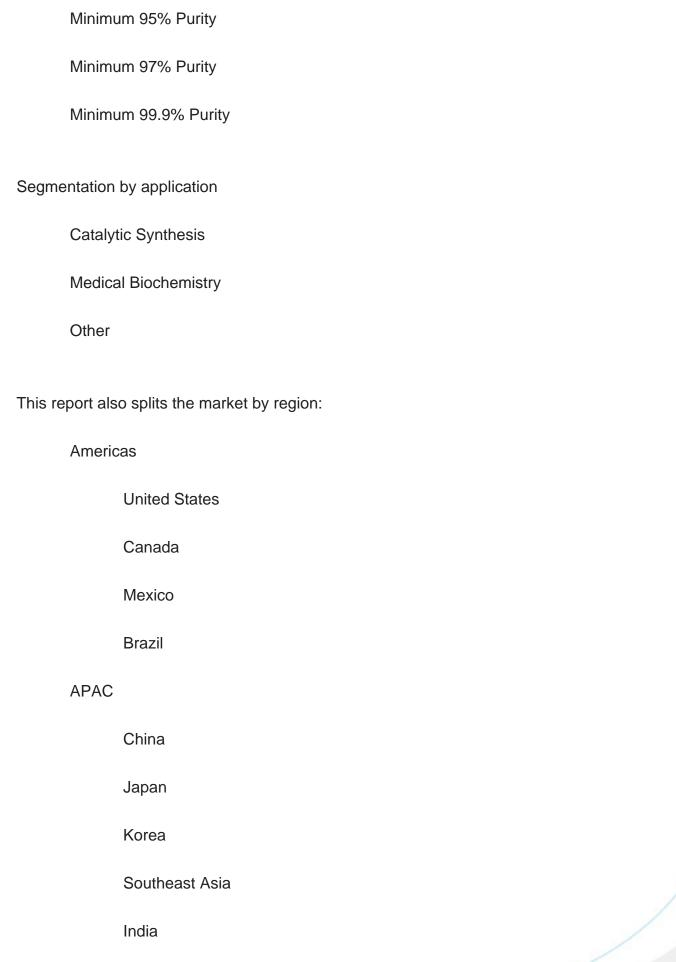
Recommendations and Opportunities: The report conclude with recommendations for industry stakeholders, policymakers, and investors. It highlights potential opportunities for market players to capitalize on emerging trends, overcome challenges, and contribute to the growth and development of the Tetrakis(Acetonitrile)Copper(I) Hexafluorophosphate market.

# Market Segmentation:

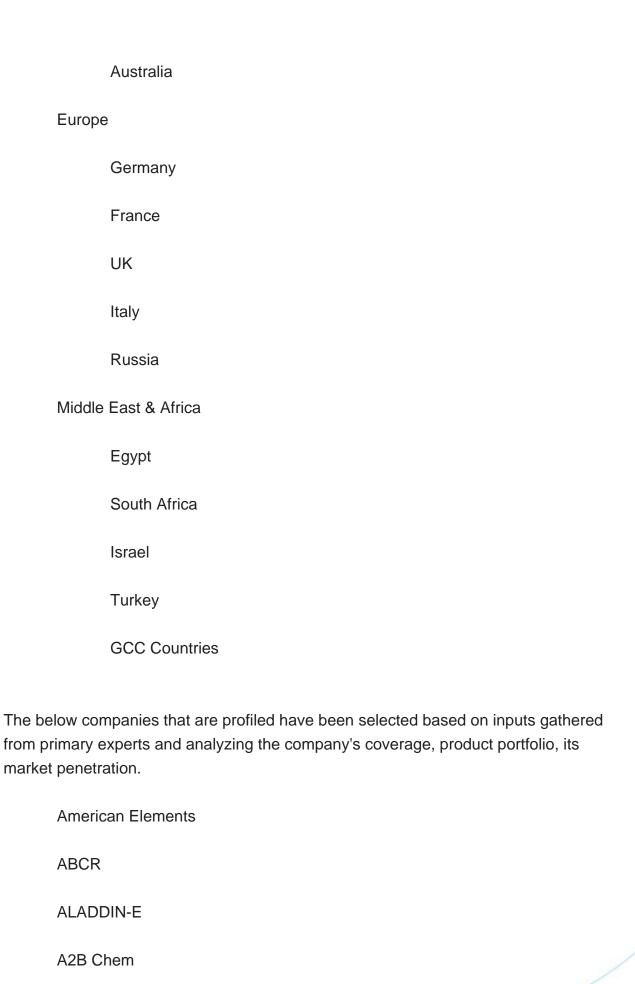
Tetrakis(Acetonitrile)Copper(I) Hexafluorophosphate market is split by Type and by Application. For the period 2019-2030, the growth among segments provides accurate calculations and forecasts for consumption value by Type, and by Application in terms of volume and value.

#### Segmentation by type

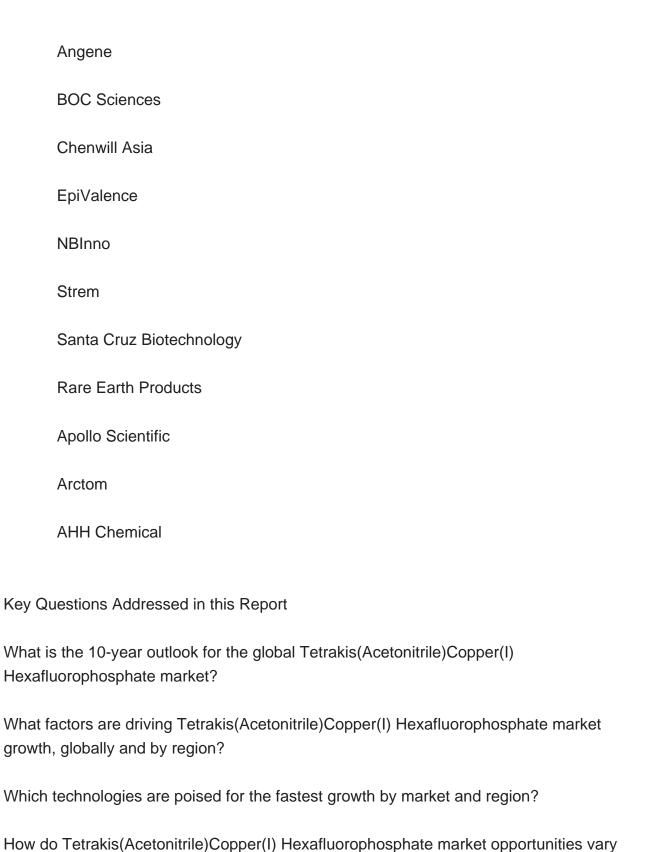












How does Tetrakis(Acetonitrile)Copper(I) Hexafluorophosphate break out type, application?

by end market size?



## **Contents**

#### 1 SCOPE OF THE REPORT

- 1.1 Market Introduction
- 1.2 Years Considered
- 1.3 Research Objectives
- 1.4 Market Research Methodology
- 1.5 Research Process and Data Source
- 1.6 Economic Indicators
- 1.7 Currency Considered
- 1.8 Market Estimation Caveats

#### **2 EXECUTIVE SUMMARY**

- 2.1 World Market Overview
- 2.1.1 Global Tetrakis(Acetonitrile)Copper(I) Hexafluorophosphate Annual Sales 2019-2030
  - 2.1.2 World Current & Future Analysis for Tetrakis(Acetonitrile)Copper(I)

Hexafluorophosphate by Geographic Region, 2019, 2023 & 2030

2.1.3 World Current & Future Analysis for Tetrakis(Acetonitrile)Copper(I)

Hexafluorophosphate by Country/Region, 2019, 2023 & 2030

- 2.2 Tetrakis(Acetonitrile)Copper(I) Hexafluorophosphate Segment by Type
  - 2.2.1 Minimum 95% Purity
  - 2.2.2 Minimum 97% Purity
  - 2.2.3 Minimum 99.9% Purity
- 2.3 Tetrakis(Acetonitrile)Copper(I) Hexafluorophosphate Sales by Type
- 2.3.1 Global Tetrakis(Acetonitrile)Copper(I) Hexafluorophosphate Sales Market Share by Type (2019-2024)
- 2.3.2 Global Tetrakis(Acetonitrile)Copper(I) Hexafluorophosphate Revenue and Market Share by Type (2019-2024)
- 2.3.3 Global Tetrakis(Acetonitrile)Copper(I) Hexafluorophosphate Sale Price by Type (2019-2024)
- 2.4 Tetrakis(Acetonitrile)Copper(I) Hexafluorophosphate Segment by Application
  - 2.4.1 Catalytic Synthesis
  - 2.4.2 Medical Biochemistry
  - 2.4.3 Other
- 2.5 Tetrakis(Acetonitrile)Copper(I) Hexafluorophosphate Sales by Application
- 2.5.1 Global Tetrakis(Acetonitrile)Copper(I) Hexafluorophosphate Sale Market Share



by Application (2019-2024)

- 2.5.2 Global Tetrakis(Acetonitrile)Copper(I) Hexafluorophosphate Revenue and Market Share by Application (2019-2024)
- 2.5.3 Global Tetrakis(Acetonitrile)Copper(I) Hexafluorophosphate Sale Price by Application (2019-2024)

# 3 GLOBAL TETRAKIS(ACETONITRILE)COPPER(I) HEXAFLUOROPHOSPHATE BY COMPANY

- 3.1 Global Tetrakis(Acetonitrile)Copper(I) Hexafluorophosphate Breakdown Data by Company
- 3.1.1 Global Tetrakis(Acetonitrile)Copper(I) Hexafluorophosphate Annual Sales by Company (2019-2024)
- 3.1.2 Global Tetrakis(Acetonitrile)Copper(I) Hexafluorophosphate Sales Market Share by Company (2019-2024)
- 3.2 Global Tetrakis(Acetonitrile)Copper(I) Hexafluorophosphate Annual Revenue by Company (2019-2024)
- 3.2.1 Global Tetrakis(Acetonitrile)Copper(I) Hexafluorophosphate Revenue by Company (2019-2024)
- 3.2.2 Global Tetrakis(Acetonitrile)Copper(I) Hexafluorophosphate Revenue Market Share by Company (2019-2024)
- 3.3 Global Tetrakis(Acetonitrile)Copper(I) Hexafluorophosphate Sale Price by Company
- 3.4 Key Manufacturers Tetrakis(Acetonitrile)Copper(I) Hexafluorophosphate Producing Area Distribution, Sales Area, Product Type
- 3.4.1 Key Manufacturers Tetrakis(Acetonitrile)Copper(I) Hexafluorophosphate Product Location Distribution
- 3.4.2 Players Tetrakis(Acetonitrile)Copper(I) Hexafluorophosphate Products Offered
- 3.5 Market Concentration Rate Analysis
  - 3.5.1 Competition Landscape Analysis
  - 3.5.2 Concentration Ratio (CR3, CR5 and CR10) & (2019-2024)
- 3.6 New Products and Potential Entrants
- 3.7 Mergers & Acquisitions, Expansion

# 4 WORLD HISTORIC REVIEW FOR TETRAKIS(ACETONITRILE)COPPER(I) HEXAFLUOROPHOSPHATE BY GEOGRAPHIC REGION

- 4.1 World Historic Tetrakis(Acetonitrile)Copper(I) Hexafluorophosphate Market Size by Geographic Region (2019-2024)
  - 4.1.1 Global Tetrakis(Acetonitrile)Copper(I) Hexafluorophosphate Annual Sales by



# Geographic Region (2019-2024)

- 4.1.2 Global Tetrakis(Acetonitrile)Copper(I) Hexafluorophosphate Annual Revenue by Geographic Region (2019-2024)
- 4.2 World Historic Tetrakis(Acetonitrile)Copper(I) Hexafluorophosphate Market Size by Country/Region (2019-2024)
- 4.2.1 Global Tetrakis(Acetonitrile)Copper(I) Hexafluorophosphate Annual Sales by Country/Region (2019-2024)
- 4.2.2 Global Tetrakis(Acetonitrile)Copper(I) Hexafluorophosphate Annual Revenue by Country/Region (2019-2024)
- 4.3 Americas Tetrakis(Acetonitrile)Copper(I) Hexafluorophosphate Sales Growth
- 4.4 APAC Tetrakis(Acetonitrile)Copper(I) Hexafluorophosphate Sales Growth
- 4.5 Europe Tetrakis(Acetonitrile)Copper(I) Hexafluorophosphate Sales Growth
- 4.6 Middle East & Africa Tetrakis(Acetonitrile)Copper(I) Hexafluorophosphate Sales Growth

#### **5 AMERICAS**

- 5.1 Americas Tetrakis(Acetonitrile)Copper(I) Hexafluorophosphate Sales by Country
- 5.1.1 Americas Tetrakis(Acetonitrile)Copper(I) Hexafluorophosphate Sales by Country (2019-2024)
- 5.1.2 Americas Tetrakis(Acetonitrile)Copper(I) Hexafluorophosphate Revenue by Country (2019-2024)
- 5.2 Americas Tetrakis(Acetonitrile)Copper(I) Hexafluorophosphate Sales by Type
- 5.3 Americas Tetrakis(Acetonitrile)Copper(I) Hexafluorophosphate Sales by Application
- 5.4 United States
- 5.5 Canada
- 5.6 Mexico
- 5.7 Brazil

#### 6 APAC

- 6.1 APAC Tetrakis(Acetonitrile)Copper(I) Hexafluorophosphate Sales by Region
- 6.1.1 APAC Tetrakis(Acetonitrile)Copper(I) Hexafluorophosphate Sales by Region (2019-2024)
- 6.1.2 APAC Tetrakis(Acetonitrile)Copper(I) Hexafluorophosphate Revenue by Region (2019-2024)
- 6.2 APAC Tetrakis(Acetonitrile)Copper(I) Hexafluorophosphate Sales by Type
- 6.3 APAC Tetrakis(Acetonitrile)Copper(I) Hexafluorophosphate Sales by Application
- 6.4 China



- 6.5 Japan
- 6.6 South Korea
- 6.7 Southeast Asia
- 6.8 India
- 6.9 Australia
- 6.10 China Taiwan

#### **7 EUROPE**

- 7.1 Europe Tetrakis(Acetonitrile)Copper(I) Hexafluorophosphate by Country
- 7.1.1 Europe Tetrakis(Acetonitrile)Copper(I) Hexafluorophosphate Sales by Country (2019-2024)
- 7.1.2 Europe Tetrakis(Acetonitrile)Copper(I) Hexafluorophosphate Revenue by Country (2019-2024)
- 7.2 Europe Tetrakis(Acetonitrile)Copper(I) Hexafluorophosphate Sales by Type
- 7.3 Europe Tetrakis(Acetonitrile)Copper(I) Hexafluorophosphate Sales by Application
- 7.4 Germany
- 7.5 France
- 7.6 UK
- 7.7 Italy
- 7.8 Russia

#### **8 MIDDLE EAST & AFRICA**

- 8.1 Middle East & Africa Tetrakis(Acetonitrile)Copper(I) Hexafluorophosphate by Country
- 8.1.1 Middle East & Africa Tetrakis(Acetonitrile)Copper(I) Hexafluorophosphate Sales by Country (2019-2024)
- 8.1.2 Middle East & Africa Tetrakis(Acetonitrile)Copper(I) Hexafluorophosphate Revenue by Country (2019-2024)
- 8.2 Middle East & Africa Tetrakis(Acetonitrile)Copper(I) Hexafluorophosphate Sales by Type
- 8.3 Middle East & Africa Tetrakis(Acetonitrile)Copper(I) Hexafluorophosphate Sales by Application
- 8.4 Egypt
- 8.5 South Africa
- 8.6 Israel
- 8.7 Turkey
- 8.8 GCC Countries



#### 9 MARKET DRIVERS, CHALLENGES AND TRENDS

- 9.1 Market Drivers & Growth Opportunities
- 9.2 Market Challenges & Risks
- 9.3 Industry Trends

#### 10 MANUFACTURING COST STRUCTURE ANALYSIS

- 10.1 Raw Material and Suppliers
- 10.2 Manufacturing Cost Structure Analysis of Tetrakis(Acetonitrile)Copper(I) Hexafluorophosphate
- 10.3 Manufacturing Process Analysis of Tetrakis(Acetonitrile)Copper(I) Hexafluorophosphate
- 10.4 Industry Chain Structure of Tetrakis(Acetonitrile)Copper(I) Hexafluorophosphate

### 11 MARKETING, DISTRIBUTORS AND CUSTOMER

- 11.1 Sales Channel
  - 11.1.1 Direct Channels
  - 11.1.2 Indirect Channels
- 11.2 Tetrakis(Acetonitrile)Copper(I) Hexafluorophosphate Distributors
- 11.3 Tetrakis(Acetonitrile)Copper(I) Hexafluorophosphate Customer

# 12 WORLD FORECAST REVIEW FOR TETRAKIS(ACETONITRILE)COPPER(I) HEXAFLUOROPHOSPHATE BY GEOGRAPHIC REGION

- 12.1 Global Tetrakis(Acetonitrile)Copper(I) Hexafluorophosphate Market Size Forecast by Region
- 12.1.1 Global Tetrakis(Acetonitrile)Copper(I) Hexafluorophosphate Forecast by Region (2025-2030)
- 12.1.2 Global Tetrakis(Acetonitrile)Copper(I) Hexafluorophosphate Annual Revenue Forecast by Region (2025-2030)
- 12.2 Americas Forecast by Country
- 12.3 APAC Forecast by Region
- 12.4 Europe Forecast by Country
- 12.5 Middle East & Africa Forecast by Country
- 12.6 Global Tetrakis(Acetonitrile)Copper(I) Hexafluorophosphate Forecast by Type
- 12.7 Global Tetrakis(Acetonitrile)Copper(I) Hexafluorophosphate Forecast by



#### Application

#### 13 KEY PLAYERS ANALYSIS

- 13.1 American Elements
- 13.1.1 American Elements Company Information
- 13.1.2 American Elements Tetrakis(Acetonitrile)Copper(I) Hexafluorophosphate

**Product Portfolios and Specifications** 

13.1.3 American Elements Tetrakis(Acetonitrile)Copper(I) Hexafluorophosphate Sales,

Revenue, Price and Gross Margin (2019-2024)

- 13.1.4 American Elements Main Business Overview
- 13.1.5 American Elements Latest Developments
- 13.2 ABCR
  - 13.2.1 ABCR Company Information
- 13.2.2 ABCR Tetrakis(Acetonitrile)Copper(I) Hexafluorophosphate Product Portfolios and Specifications
- 13.2.3 ABCR Tetrakis(Acetonitrile)Copper(I) Hexafluorophosphate Sales, Revenue, Price and Gross Margin (2019-2024)
  - 13.2.4 ABCR Main Business Overview
  - 13.2.5 ABCR Latest Developments
- 13.3 ALADDIN-E
  - 13.3.1 ALADDIN-E Company Information
- 13.3.2 ALADDIN-E Tetrakis(Acetonitrile)Copper(I) Hexafluorophosphate Product

Portfolios and Specifications

13.3.3 ALADDIN-E Tetrakis(Acetonitrile)Copper(I) Hexafluorophosphate Sales,

Revenue, Price and Gross Margin (2019-2024)

- 13.3.4 ALADDIN-E Main Business Overview
- 13.3.5 ALADDIN-E Latest Developments
- 13.4 A2B Chem
  - 13.4.1 A2B Chem Company Information
- 13.4.2 A2B Chem Tetrakis(Acetonitrile)Copper(I) Hexafluorophosphate Product

Portfolios and Specifications

13.4.3 A2B Chem Tetrakis(Acetonitrile)Copper(I) Hexafluorophosphate Sales,

Revenue, Price and Gross Margin (2019-2024)

- 13.4.4 A2B Chem Main Business Overview
- 13.4.5 A2B Chem Latest Developments
- 13.5 Angene
- 13.5.1 Angene Company Information
- 13.5.2 Angene Tetrakis(Acetonitrile)Copper(I) Hexafluorophosphate Product Portfolios



#### and Specifications

13.5.3 Angene Tetrakis(Acetonitrile)Copper(I) Hexafluorophosphate Sales, Revenue, Price and Gross Margin (2019-2024)

10 F 1 Angene Main Business Overvi

13.5.4 Angene Main Business Overview

13.5.5 Angene Latest Developments

13.6 BOC Sciences

13.6.1 BOC Sciences Company Information

13.6.2 BOC Sciences Tetrakis(Acetonitrile)Copper(I) Hexafluorophosphate Product Portfolios and Specifications

13.6.3 BOC Sciences Tetrakis(Acetonitrile)Copper(I) Hexafluorophosphate Sales,

Revenue, Price and Gross Margin (2019-2024)

13.6.4 BOC Sciences Main Business Overview

13.6.5 BOC Sciences Latest Developments

13.7 Chenwill Asia

13.7.1 Chenwill Asia Company Information

13.7.2 Chenwill Asia Tetrakis(Acetonitrile)Copper(I) Hexafluorophosphate Product

Portfolios and Specifications

13.7.3 Chenwill Asia Tetrakis(Acetonitrile)Copper(I) Hexafluorophosphate Sales,

Revenue, Price and Gross Margin (2019-2024)

13.7.4 Chenwill Asia Main Business Overview

13.7.5 Chenwill Asia Latest Developments

13.8 EpiValence

13.8.1 EpiValence Company Information

13.8.2 EpiValence Tetrakis(Acetonitrile)Copper(I) Hexafluorophosphate Product

Portfolios and Specifications

13.8.3 EpiValence Tetrakis(Acetonitrile)Copper(I) Hexafluorophosphate Sales,

Revenue, Price and Gross Margin (2019-2024)

13.8.4 EpiValence Main Business Overview

13.8.5 EpiValence Latest Developments

13.9 NBInno

13.9.1 NBInno Company Information

13.9.2 NBInno Tetrakis(Acetonitrile)Copper(I) Hexafluorophosphate Product Portfolios and Specifications

13.9.3 NBInno Tetrakis(Acetonitrile)Copper(I) Hexafluorophosphate Sales, Revenue,

Price and Gross Margin (2019-2024)

13.9.4 NBInno Main Business Overview

13.9.5 NBInno Latest Developments

13.10 Strem

13.10.1 Strem Company Information



- 13.10.2 Strem Tetrakis(Acetonitrile)Copper(I) Hexafluorophosphate Product Portfolios and Specifications
  - 13.10.3 Strem Tetrakis(Acetonitrile)Copper(I) Hexafluorophosphate Sales, Revenue,

Price and Gross Margin (2019-2024)

- 13.10.4 Strem Main Business Overview
- 13.10.5 Strem Latest Developments
- 13.11 Santa Cruz Biotechnology
  - 13.11.1 Santa Cruz Biotechnology Company Information
  - 13.11.2 Santa Cruz Biotechnology Tetrakis(Acetonitrile)Copper(I)

Hexafluorophosphate Product Portfolios and Specifications

13.11.3 Santa Cruz Biotechnology Tetrakis(Acetonitrile)Copper(I)

Hexafluorophosphate Sales, Revenue, Price and Gross Margin (2019-2024)

- 13.11.4 Santa Cruz Biotechnology Main Business Overview
- 13.11.5 Santa Cruz Biotechnology Latest Developments
- 13.12 Rare Earth Products
  - 13.12.1 Rare Earth Products Company Information
- 13.12.2 Rare Earth Products Tetrakis(Acetonitrile)Copper(I) Hexafluorophosphate Product Portfolios and Specifications
- 13.12.3 Rare Earth Products Tetrakis(Acetonitrile)Copper(I) Hexafluorophosphate Sales, Revenue, Price and Gross Margin (2019-2024)
  - 13.12.4 Rare Earth Products Main Business Overview
  - 13.12.5 Rare Earth Products Latest Developments
- 13.13 Apollo Scientific
  - 13.13.1 Apollo Scientific Company Information
- 13.13.2 Apollo Scientific Tetrakis(Acetonitrile)Copper(I) Hexafluorophosphate Product Portfolios and Specifications
- 13.13.3 Apollo Scientific Tetrakis(Acetonitrile)Copper(I) Hexafluorophosphate Sales,

Revenue, Price and Gross Margin (2019-2024)

- 13.13.4 Apollo Scientific Main Business Overview
- 13.13.5 Apollo Scientific Latest Developments
- 13.14 Arctom
  - 13.14.1 Arctom Company Information
- 13.14.2 Arctom Tetrakis(Acetonitrile)Copper(I) Hexafluorophosphate Product Portfolios and Specifications
  - 13.14.3 Arctom Tetrakis(Acetonitrile)Copper(I) Hexafluorophosphate Sales, Revenue,

Price and Gross Margin (2019-2024)

- 13.14.4 Arctom Main Business Overview
- 13.14.5 Arctom Latest Developments
- 13.15 AHH Chemical



13.15.1 AHH Chemical Company Information

13.15.2 AHH Chemical Tetrakis(Acetonitrile)Copper(I) Hexafluorophosphate Product Portfolios and Specifications

13.15.3 AHH Chemical Tetrakis(Acetonitrile)Copper(I) Hexafluorophosphate Sales, Revenue, Price and Gross Margin (2019-2024)

13.15.4 AHH Chemical Main Business Overview

13.15.5 AHH Chemical Latest Developments

#### 14 RESEARCH FINDINGS AND CONCLUSION



## **List Of Tables**

#### LIST OF TABLES

- Table 1. Tetrakis(Acetonitrile)Copper(I) Hexafluorophosphate Annual Sales CAGR by Geographic Region (2019, 2023 & 2030) & (\$ millions)
- Table 2. Tetrakis(Acetonitrile)Copper(I) Hexafluorophosphate Annual Sales CAGR by Country/Region (2019, 2023 & 2030) & (\$ millions)
- Table 3. Major Players of Minimum 95% Purity
- Table 4. Major Players of Minimum 97% Purity
- Table 5. Major Players of Minimum 99.9% Purity
- Table 6. Global Tetrakis(Acetonitrile)Copper(I) Hexafluorophosphate Sales by Type (2019-2024) & (Gram)
- Table 7. Global Tetrakis(Acetonitrile)Copper(I) Hexafluorophosphate Sales Market Share by Type (2019-2024)
- Table 8. Global Tetrakis(Acetonitrile)Copper(I) Hexafluorophosphate Revenue by Type (2019-2024) & (\$ million)
- Table 9. Global Tetrakis(Acetonitrile)Copper(I) Hexafluorophosphate Revenue Market Share by Type (2019-2024)
- Table 10. Global Tetrakis(Acetonitrile)Copper(I) Hexafluorophosphate Sale Price by Type (2019-2024) & (US\$/Gram)
- Table 11. Global Tetrakis(Acetonitrile)Copper(I) Hexafluorophosphate Sales by Application (2019-2024) & (Gram)
- Table 12. Global Tetrakis(Acetonitrile)Copper(I) Hexafluorophosphate Sales Market Share by Application (2019-2024)
- Table 13. Global Tetrakis(Acetonitrile)Copper(I) Hexafluorophosphate Revenue by Application (2019-2024)
- Table 14. Global Tetrakis(Acetonitrile)Copper(I) Hexafluorophosphate Revenue Market Share by Application (2019-2024)
- Table 15. Global Tetrakis(Acetonitrile)Copper(I) Hexafluorophosphate Sale Price by Application (2019-2024) & (US\$/Gram)
- Table 16. Global Tetrakis(Acetonitrile)Copper(I) Hexafluorophosphate Sales by Company (2019-2024) & (Gram)
- Table 17. Global Tetrakis(Acetonitrile)Copper(I) Hexafluorophosphate Sales Market Share by Company (2019-2024)
- Table 18. Global Tetrakis(Acetonitrile)Copper(I) Hexafluorophosphate Revenue by Company (2019-2024) (\$ Millions)
- Table 19. Global Tetrakis(Acetonitrile)Copper(I) Hexafluorophosphate Revenue Market Share by Company (2019-2024)



- Table 20. Global Tetrakis(Acetonitrile)Copper(I) Hexafluorophosphate Sale Price by Company (2019-2024) & (US\$/Gram)
- Table 21. Key Manufacturers Tetrakis(Acetonitrile)Copper(I) Hexafluorophosphate Producing Area Distribution and Sales Area
- Table 22. Players Tetrakis(Acetonitrile)Copper(I) Hexafluorophosphate Products Offered
- Table 23. Tetrakis(Acetonitrile)Copper(I) Hexafluorophosphate Concentration Ratio (CR3, CR5 and CR10) & (2019-2024)
- Table 24. New Products and Potential Entrants
- Table 25. Mergers & Acquisitions, Expansion
- Table 26. Global Tetrakis(Acetonitrile)Copper(I) Hexafluorophosphate Sales by Geographic Region (2019-2024) & (Gram)
- Table 27. Global Tetrakis(Acetonitrile)Copper(I) Hexafluorophosphate Sales Market Share Geographic Region (2019-2024)
- Table 28. Global Tetrakis(Acetonitrile)Copper(I) Hexafluorophosphate Revenue by Geographic Region (2019-2024) & (\$ millions)
- Table 29. Global Tetrakis(Acetonitrile)Copper(I) Hexafluorophosphate Revenue Market Share by Geographic Region (2019-2024)
- Table 30. Global Tetrakis(Acetonitrile)Copper(I) Hexafluorophosphate Sales by Country/Region (2019-2024) & (Gram)
- Table 31. Global Tetrakis(Acetonitrile)Copper(I) Hexafluorophosphate Sales Market Share by Country/Region (2019-2024)
- Table 32. Global Tetrakis(Acetonitrile)Copper(I) Hexafluorophosphate Revenue by Country/Region (2019-2024) & (\$ millions)
- Table 33. Global Tetrakis(Acetonitrile)Copper(I) Hexafluorophosphate Revenue Market Share by Country/Region (2019-2024)
- Table 34. Americas Tetrakis(Acetonitrile)Copper(I) Hexafluorophosphate Sales by Country (2019-2024) & (Gram)
- Table 35. Americas Tetrakis(Acetonitrile)Copper(I) Hexafluorophosphate Sales Market Share by Country (2019-2024)
- Table 36. Americas Tetrakis(Acetonitrile)Copper(I) Hexafluorophosphate Revenue by Country (2019-2024) & (\$ Millions)
- Table 37. Americas Tetrakis(Acetonitrile)Copper(I) Hexafluorophosphate Revenue Market Share by Country (2019-2024)
- Table 38. Americas Tetrakis(Acetonitrile)Copper(I) Hexafluorophosphate Sales by Type (2019-2024) & (Gram)
- Table 39. Americas Tetrakis(Acetonitrile)Copper(I) Hexafluorophosphate Sales by Application (2019-2024) & (Gram)
- Table 40. APAC Tetrakis(Acetonitrile)Copper(I) Hexafluorophosphate Sales by Region



(2019-2024) & (Gram)

Table 41. APAC Tetrakis(Acetonitrile)Copper(I) Hexafluorophosphate Sales Market Share by Region (2019-2024)

Table 42. APAC Tetrakis(Acetonitrile)Copper(I) Hexafluorophosphate Revenue by Region (2019-2024) & (\$ Millions)

Table 43. APAC Tetrakis(Acetonitrile)Copper(I) Hexafluorophosphate Revenue Market Share by Region (2019-2024)

Table 44. APAC Tetrakis(Acetonitrile)Copper(I) Hexafluorophosphate Sales by Type (2019-2024) & (Gram)

Table 45. APAC Tetrakis(Acetonitrile)Copper(I) Hexafluorophosphate Sales by Application (2019-2024) & (Gram)

Table 46. Europe Tetrakis(Acetonitrile)Copper(I) Hexafluorophosphate Sales by Country (2019-2024) & (Gram)

Table 47. Europe Tetrakis(Acetonitrile)Copper(I) Hexafluorophosphate Sales Market Share by Country (2019-2024)

Table 48. Europe Tetrakis(Acetonitrile)Copper(I) Hexafluorophosphate Revenue by Country (2019-2024) & (\$ Millions)

Table 49. Europe Tetrakis(Acetonitrile)Copper(I) Hexafluorophosphate Revenue Market Share by Country (2019-2024)

Table 50. Europe Tetrakis(Acetonitrile)Copper(I) Hexafluorophosphate Sales by Type (2019-2024) & (Gram)

Table 51. Europe Tetrakis(Acetonitrile)Copper(I) Hexafluorophosphate Sales by Application (2019-2024) & (Gram)

Table 52. Middle East & Africa Tetrakis(Acetonitrile)Copper(I) Hexafluorophosphate Sales by Country (2019-2024) & (Gram)

Table 53. Middle East & Africa Tetrakis(Acetonitrile)Copper(I) Hexafluorophosphate Sales Market Share by Country (2019-2024)

Table 54. Middle East & Africa Tetrakis(Acetonitrile)Copper(I) Hexafluorophosphate Revenue by Country (2019-2024) & (\$ Millions)

Table 55. Middle East & Africa Tetrakis(Acetonitrile)Copper(I) Hexafluorophosphate Revenue Market Share by Country (2019-2024)

Table 56. Middle East & Africa Tetrakis(Acetonitrile)Copper(I) Hexafluorophosphate Sales by Type (2019-2024) & (Gram)

Table 57. Middle East & Africa Tetrakis(Acetonitrile)Copper(I) Hexafluorophosphate Sales by Application (2019-2024) & (Gram)

Table 58. Key Market Drivers & Growth Opportunities of Tetrakis(Acetonitrile)Copper(I) Hexafluorophosphate

Table 59. Key Market Challenges & Risks of Tetrakis(Acetonitrile)Copper(I) Hexafluorophosphate



- Table 60. Key Industry Trends of Tetrakis(Acetonitrile)Copper(I) Hexafluorophosphate
- Table 61. Tetrakis(Acetonitrile)Copper(I) Hexafluorophosphate Raw Material
- Table 62. Key Suppliers of Raw Materials
- Table 63. Tetrakis(Acetonitrile)Copper(I) Hexafluorophosphate Distributors List
- Table 64. Tetrakis(Acetonitrile)Copper(I) Hexafluorophosphate Customer List
- Table 65. Global Tetrakis(Acetonitrile)Copper(I) Hexafluorophosphate Sales Forecast by Region (2025-2030) & (Gram)
- Table 66. Global Tetrakis(Acetonitrile)Copper(I) Hexafluorophosphate Revenue Forecast by Region (2025-2030) & (\$ millions)
- Table 67. Americas Tetrakis(Acetonitrile)Copper(I) Hexafluorophosphate Sales Forecast by Country (2025-2030) & (Gram)
- Table 68. Americas Tetrakis(Acetonitrile)Copper(I) Hexafluorophosphate Revenue Forecast by Country (2025-2030) & (\$ millions)
- Table 69. APAC Tetrakis(Acetonitrile)Copper(I) Hexafluorophosphate Sales Forecast by Region (2025-2030) & (Gram)
- Table 70. APAC Tetrakis(Acetonitrile)Copper(I) Hexafluorophosphate Revenue Forecast by Region (2025-2030) & (\$ millions)
- Table 71. Europe Tetrakis(Acetonitrile)Copper(I) Hexafluorophosphate Sales Forecast by Country (2025-2030) & (Gram)
- Table 72. Europe Tetrakis(Acetonitrile)Copper(I) Hexafluorophosphate Revenue Forecast by Country (2025-2030) & (\$ millions)
- Table 73. Middle East & Africa Tetrakis(Acetonitrile)Copper(I) Hexafluorophosphate Sales Forecast by Country (2025-2030) & (Gram)
- Table 74. Middle East & Africa Tetrakis(Acetonitrile)Copper(I) Hexafluorophosphate Revenue Forecast by Country (2025-2030) & (\$ millions)
- Table 75. Global Tetrakis(Acetonitrile)Copper(I) Hexafluorophosphate Sales Forecast by Type (2025-2030) & (Gram)
- Table 76. Global Tetrakis(Acetonitrile)Copper(I) Hexafluorophosphate Revenue Forecast by Type (2025-2030) & (\$ Millions)
- Table 77. Global Tetrakis(Acetonitrile)Copper(I) Hexafluorophosphate Sales Forecast by Application (2025-2030) & (Gram)
- Table 78. Global Tetrakis(Acetonitrile)Copper(I) Hexafluorophosphate Revenue Forecast by Application (2025-2030) & (\$ Millions)
- Table 79. American Elements Basic Information, Tetrakis(Acetonitrile)Copper(I)
- Hexafluorophosphate Manufacturing Base, Sales Area and Its Competitors
- Table 80. American Elements Tetrakis(Acetonitrile)Copper(I) Hexafluorophosphate Product Portfolios and Specifications
- Table 81. American Elements Tetrakis(Acetonitrile)Copper(I) Hexafluorophosphate Sales (Gram), Revenue (\$ Million), Price (US\$/Gram) and Gross Margin (2019-2024)



Table 82. American Elements Main Business

Table 83. American Elements Latest Developments

Table 84. ABCR Basic Information, Tetrakis(Acetonitrile)Copper(I) Hexafluorophosphate Manufacturing Base, Sales Area and Its Competitors

Table 85. ABCR Tetrakis(Acetonitrile)Copper(I) Hexafluorophosphate Product Portfolios and Specifications

Table 86. ABCR Tetrakis(Acetonitrile)Copper(I) Hexafluorophosphate Sales (Gram),

Revenue (\$ Million), Price (US\$/Gram) and Gross Margin (2019-2024)

Table 87. ABCR Main Business

Table 88. ABCR Latest Developments

Table 89. ALADDIN-E Basic Information, Tetrakis(Acetonitrile)Copper(I)

Hexafluorophosphate Manufacturing Base, Sales Area and Its Competitors

Table 90. ALADDIN-E Tetrakis(Acetonitrile)Copper(I) Hexafluorophosphate Product Portfolios and Specifications

Table 91. ALADDIN-E Tetrakis(Acetonitrile)Copper(I) Hexafluorophosphate Sales (Gram), Revenue (\$ Million), Price (US\$/Gram) and Gross Margin (2019-2024)

Table 92. ALADDIN-E Main Business

Table 93. ALADDIN-E Latest Developments

Table 94. A2B Chem Basic Information, Tetrakis(Acetonitrile)Copper(I)

Hexafluorophosphate Manufacturing Base, Sales Area and Its Competitors

Table 95. A2B Chem Tetrakis(Acetonitrile)Copper(I) Hexafluorophosphate Product Portfolios and Specifications

Table 96. A2B Chem Tetrakis(Acetonitrile)Copper(I) Hexafluorophosphate Sales (Gram), Revenue (\$ Million), Price (US\$/Gram) and Gross Margin (2019-2024)

Table 97. A2B Chem Main Business

Table 98. A2B Chem Latest Developments

Table 99. Angene Basic Information, Tetrakis(Acetonitrile)Copper(I)

Hexafluorophosphate Manufacturing Base, Sales Area and Its Competitors

Table 100. Angene Tetrakis(Acetonitrile)Copper(I) Hexafluorophosphate Product Portfolios and Specifications

Table 101. Angene Tetrakis(Acetonitrile)Copper(I) Hexafluorophosphate Sales (Gram),

Revenue (\$ Million), Price (US\$/Gram) and Gross Margin (2019-2024)

Table 102. Angene Main Business

Table 103. Angene Latest Developments

Table 104. BOC Sciences Basic Information, Tetrakis(Acetonitrile)Copper(I)

Hexafluorophosphate Manufacturing Base, Sales Area and Its Competitors

Table 105. BOC Sciences Tetrakis(Acetonitrile)Copper(I) Hexafluorophosphate Product Portfolios and Specifications

Table 106. BOC Sciences Tetrakis(Acetonitrile)Copper(I) Hexafluorophosphate Sales



(Gram), Revenue (\$ Million), Price (US\$/Gram) and Gross Margin (2019-2024)

Table 107, BOC Sciences Main Business

Table 108. BOC Sciences Latest Developments

Table 109. Chenwill Asia Basic Information, Tetrakis(Acetonitrile)Copper(I)

Hexafluorophosphate Manufacturing Base, Sales Area and Its Competitors

Table 110. Chenwill Asia Tetrakis(Acetonitrile)Copper(I) Hexafluorophosphate Product Portfolios and Specifications

Table 111. Chenwill Asia Tetrakis(Acetonitrile)Copper(I) Hexafluorophosphate Sales

(Gram), Revenue (\$ Million), Price (US\$/Gram) and Gross Margin (2019-2024)

Table 112. Chenwill Asia Main Business

Table 113. Chenwill Asia Latest Developments

Table 114. EpiValence Basic Information, Tetrakis(Acetonitrile)Copper(I)

Hexafluorophosphate Manufacturing Base, Sales Area and Its Competitors

Table 115. EpiValence Tetrakis(Acetonitrile)Copper(I) Hexafluorophosphate Product Portfolios and Specifications

Table 116. EpiValence Tetrakis(Acetonitrile)Copper(I) Hexafluorophosphate Sales

(Gram), Revenue (\$ Million), Price (US\$/Gram) and Gross Margin (2019-2024)

Table 117. EpiValence Main Business

Table 118. EpiValence Latest Developments

Table 119. NBInno Basic Information, Tetrakis(Acetonitrile)Copper(I)

Hexafluorophosphate Manufacturing Base, Sales Area and Its Competitors

Table 120. NBInno Tetrakis(Acetonitrile)Copper(I) Hexafluorophosphate Product Portfolios and Specifications

Table 121. NBInno Tetrakis(Acetonitrile)Copper(I) Hexafluorophosphate Sales (Gram),

Revenue (\$ Million), Price (US\$/Gram) and Gross Margin (2019-2024)

Table 122. NBInno Main Business

Table 123. NBInno Latest Developments

Table 124. Strem Basic Information, Tetrakis(Acetonitrile)Copper(I)

Hexafluorophosphate Manufacturing Base, Sales Area and Its Competitors

Table 125. Strem Tetrakis(Acetonitrile)Copper(I) Hexafluorophosphate Product

Portfolios and Specifications

Table 126. Strem Tetrakis(Acetonitrile)Copper(I) Hexafluorophosphate Sales (Gram),

Revenue (\$ Million), Price (US\$/Gram) and Gross Margin (2019-2024)

Table 127. Strem Main Business

Table 128. Strem Latest Developments

Table 129. Santa Cruz Biotechnology Basic Information, Tetrakis(Acetonitrile)Copper(I)

Hexafluorophosphate Manufacturing Base, Sales Area and Its Competitors

Table 130. Santa Cruz Biotechnology Tetrakis(Acetonitrile)Copper(I)

Hexafluorophosphate Product Portfolios and Specifications



Table 131. Santa Cruz Biotechnology Tetrakis(Acetonitrile)Copper(I)

Hexafluorophosphate Sales (Gram), Revenue (\$ Million), Price (US\$/Gram) and Gross Margin (2019-2024)

Table 132. Santa Cruz Biotechnology Main Business

Table 133. Santa Cruz Biotechnology Latest Developments

Table 134. Rare Earth Products Basic Information, Tetrakis(Acetonitrile)Copper(I)

Hexafluorophosphate Manufacturing Base, Sales Area and Its Competitors

Table 135. Rare Earth Products Tetrakis(Acetonitrile)Copper(I) Hexafluorophosphate Product Portfolios and Specifications

Table 136. Rare Earth Products Tetrakis(Acetonitrile)Copper(I) Hexafluorophosphate

Sales (Gram), Revenue (\$ Million), Price (US\$/Gram) and Gross Margin (2019-2024)

Table 137. Rare Earth Products Main Business

Table 138. Rare Earth Products Latest Developments

Table 139. Apollo Scientific Basic Information, Tetrakis(Acetonitrile)Copper(I)

Hexafluorophosphate Manufacturing Base, Sales Area and Its Competitors

Table 140. Apollo Scientific Tetrakis(Acetonitrile)Copper(I) Hexafluorophosphate

Product Portfolios and Specifications

Table 141. Apollo Scientific Tetrakis(Acetonitrile)Copper(I) Hexafluorophosphate Sales

(Gram), Revenue (\$ Million), Price (US\$/Gram) and Gross Margin (2019-2024)

Table 142. Apollo Scientific Main Business

Table 143. Apollo Scientific Latest Developments

Table 144. Arctom Basic Information, Tetrakis(Acetonitrile)Copper(I)

Hexafluorophosphate Manufacturing Base, Sales Area and Its Competitors

Table 145. Arctom Tetrakis(Acetonitrile)Copper(I) Hexafluorophosphate Product

Portfolios and Specifications

Table 146. Arctom Tetrakis(Acetonitrile)Copper(I) Hexafluorophosphate Sales (Gram),

Revenue (\$ Million), Price (US\$/Gram) and Gross Margin (2019-2024)

Table 147. Arctom Main Business

Table 148. Arctom Latest Developments

Table 149. AHH Chemical Basic Information, Tetrakis(Acetonitrile)Copper(I)

Hexafluorophosphate Manufacturing Base, Sales Area and Its Competitors

Table 150. AHH Chemical Tetrakis(Acetonitrile)Copper(I) Hexafluorophosphate Product Portfolios and Specifications

Table 151. AHH Chemical Tetrakis(Acetonitrile)Copper(I) Hexafluorophosphate Sales

(Gram), Revenue (\$ Million), Price (US\$/Gram) and Gross Margin (2019-2024)

Table 152. AHH Chemical Main Business

Table 153. AHH Chemical Latest Developments



# **List Of Figures**

#### **LIST OF FIGURES**

- Figure 1. Picture of Tetrakis(Acetonitrile)Copper(I) Hexafluorophosphate
- Figure 2. Tetrakis(Acetonitrile)Copper(I) Hexafluorophosphate Report Years Considered
- Figure 3. Research Objectives
- Figure 4. Research Methodology
- Figure 5. Research Process and Data Source
- Figure 6. Global Tetrakis(Acetonitrile)Copper(I) Hexafluorophosphate Sales Growth Rate 2019-2030 (Gram)
- Figure 7. Global Tetrakis(Acetonitrile)Copper(I) Hexafluorophosphate Revenue Growth Rate 2019-2030 (\$ Millions)
- Figure 8. Tetrakis(Acetonitrile)Copper(I) Hexafluorophosphate Sales by Region (2019, 2023 & 2030) & (\$ Millions)
- Figure 9. Product Picture of Minimum 95% Purity
- Figure 10. Product Picture of Minimum 97% Purity
- Figure 11. Product Picture of Minimum 99.9% Purity
- Figure 12. Global Tetrakis(Acetonitrile)Copper(I) Hexafluorophosphate Sales Market Share by Type in 2023
- Figure 13. Global Tetrakis(Acetonitrile)Copper(I) Hexafluorophosphate Revenue Market Share by Type (2019-2024)
- Figure 14. Tetrakis(Acetonitrile)Copper(I) Hexafluorophosphate Consumed in Catalytic Synthesis
- Figure 15. Global Tetrakis(Acetonitrile)Copper(I) Hexafluorophosphate Market: Catalytic Synthesis (2019-2024) & (Gram)
- Figure 16. Tetrakis(Acetonitrile)Copper(I) Hexafluorophosphate Consumed in Medical Biochemistry
- Figure 17. Global Tetrakis(Acetonitrile)Copper(I) Hexafluorophosphate Market: Medical Biochemistry (2019-2024) & (Gram)
- Figure 18. Tetrakis(Acetonitrile)Copper(I) Hexafluorophosphate Consumed in Other
- Figure 19. Global Tetrakis(Acetonitrile)Copper(I) Hexafluorophosphate Market: Other (2019-2024) & (Gram)
- Figure 20. Global Tetrakis(Acetonitrile)Copper(I) Hexafluorophosphate Sales Market Share by Application (2023)
- Figure 21. Global Tetrakis(Acetonitrile)Copper(I) Hexafluorophosphate Revenue Market Share by Application in 2023
- Figure 22. Tetrakis(Acetonitrile)Copper(I) Hexafluorophosphate Sales Market by Company in 2023 (Gram)



- Figure 23. Global Tetrakis(Acetonitrile)Copper(I) Hexafluorophosphate Sales Market Share by Company in 2023
- Figure 24. Tetrakis(Acetonitrile)Copper(I) Hexafluorophosphate Revenue Market by Company in 2023 (\$ Million)
- Figure 25. Global Tetrakis(Acetonitrile)Copper(I) Hexafluorophosphate Revenue Market Share by Company in 2023
- Figure 26. Global Tetrakis(Acetonitrile)Copper(I) Hexafluorophosphate Sales Market Share by Geographic Region (2019-2024)
- Figure 27. Global Tetrakis(Acetonitrile)Copper(I) Hexafluorophosphate Revenue Market Share by Geographic Region in 2023
- Figure 28. Americas Tetrakis(Acetonitrile)Copper(I) Hexafluorophosphate Sales 2019-2024 (Gram)
- Figure 29. Americas Tetrakis(Acetonitrile)Copper(I) Hexafluorophosphate Revenue 2019-2024 (\$ Millions)
- Figure 30. APAC Tetrakis(Acetonitrile)Copper(I) Hexafluorophosphate Sales 2019-2024 (Gram)
- Figure 31. APAC Tetrakis(Acetonitrile)Copper(I) Hexafluorophosphate Revenue 2019-2024 (\$ Millions)
- Figure 32. Europe Tetrakis(Acetonitrile)Copper(I) Hexafluorophosphate Sales 2019-2024 (Gram)
- Figure 33. Europe Tetrakis(Acetonitrile)Copper(I) Hexafluorophosphate Revenue 2019-2024 (\$ Millions)
- Figure 34. Middle East & Africa Tetrakis(Acetonitrile)Copper(I) Hexafluorophosphate Sales 2019-2024 (Gram)
- Figure 35. Middle East & Africa Tetrakis(Acetonitrile)Copper(I) Hexafluorophosphate Revenue 2019-2024 (\$ Millions)
- Figure 36. Americas Tetrakis(Acetonitrile)Copper(I) Hexafluorophosphate Sales Market Share by Country in 2023
- Figure 37. Americas Tetrakis(Acetonitrile)Copper(I) Hexafluorophosphate Revenue Market Share by Country in 2023
- Figure 38. Americas Tetrakis(Acetonitrile)Copper(I) Hexafluorophosphate Sales Market Share by Type (2019-2024)
- Figure 39. Americas Tetrakis(Acetonitrile)Copper(I) Hexafluorophosphate Sales Market Share by Application (2019-2024)
- Figure 40. United States Tetrakis(Acetonitrile)Copper(I) Hexafluorophosphate Revenue Growth 2019-2024 (\$ Millions)
- Figure 41. Canada Tetrakis(Acetonitrile)Copper(I) Hexafluorophosphate Revenue Growth 2019-2024 (\$ Millions)
- Figure 42. Mexico Tetrakis(Acetonitrile)Copper(I) Hexafluorophosphate Revenue



Growth 2019-2024 (\$ Millions)

Figure 43. Brazil Tetrakis(Acetonitrile)Copper(I) Hexafluorophosphate Revenue Growth 2019-2024 (\$ Millions)

Figure 44. APAC Tetrakis(Acetonitrile)Copper(I) Hexafluorophosphate Sales Market Share by Region in 2023

Figure 45. APAC Tetrakis(Acetonitrile)Copper(I) Hexafluorophosphate Revenue Market Share by Regions in 2023

Figure 46. APAC Tetrakis(Acetonitrile)Copper(I) Hexafluorophosphate Sales Market Share by Type (2019-2024)

Figure 47. APAC Tetrakis(Acetonitrile)Copper(I) Hexafluorophosphate Sales Market Share by Application (2019-2024)

Figure 48. China Tetrakis(Acetonitrile)Copper(I) Hexafluorophosphate Revenue Growth 2019-2024 (\$ Millions)

Figure 49. Japan Tetrakis(Acetonitrile)Copper(I) Hexafluorophosphate Revenue Growth 2019-2024 (\$ Millions)

Figure 50. South Korea Tetrakis(Acetonitrile)Copper(I) Hexafluorophosphate Revenue Growth 2019-2024 (\$ Millions)

Figure 51. Southeast Asia Tetrakis(Acetonitrile)Copper(I) Hexafluorophosphate Revenue Growth 2019-2024 (\$ Millions)

Figure 52. India Tetrakis(Acetonitrile)Copper(I) Hexafluorophosphate Revenue Growth 2019-2024 (\$ Millions)

Figure 53. Australia Tetrakis(Acetonitrile)Copper(I) Hexafluorophosphate Revenue Growth 2019-2024 (\$ Millions)

Figure 54. China Taiwan Tetrakis(Acetonitrile)Copper(I) Hexafluorophosphate Revenue Growth 2019-2024 (\$ Millions)

Figure 55. Europe Tetrakis(Acetonitrile)Copper(I) Hexafluorophosphate Sales Market Share by Country in 2023

Figure 56. Europe Tetrakis(Acetonitrile)Copper(I) Hexafluorophosphate Revenue Market Share by Country in 2023

Figure 57. Europe Tetrakis(Acetonitrile)Copper(I) Hexafluorophosphate Sales Market Share by Type (2019-2024)

Figure 58. Europe Tetrakis(Acetonitrile)Copper(I) Hexafluorophosphate Sales Market Share by Application (2019-2024)

Figure 59. Germany Tetrakis(Acetonitrile)Copper(I) Hexafluorophosphate Revenue Growth 2019-2024 (\$ Millions)

Figure 60. France Tetrakis(Acetonitrile)Copper(I) Hexafluorophosphate Revenue Growth 2019-2024 (\$ Millions)

Figure 61. UK Tetrakis(Acetonitrile)Copper(I) Hexafluorophosphate Revenue Growth 2019-2024 (\$ Millions)



Figure 62. Italy Tetrakis(Acetonitrile)Copper(I) Hexafluorophosphate Revenue Growth 2019-2024 (\$ Millions)

Figure 63. Russia Tetrakis(Acetonitrile)Copper(I) Hexafluorophosphate Revenue Growth 2019-2024 (\$ Millions)

Figure 64. Middle East & Africa Tetrakis(Acetonitrile)Copper(I) Hexafluorophosphate Sales Market Share by Country in 2023

Figure 65. Middle East & Africa Tetrakis(Acetonitrile)Copper(I) Hexafluorophosphate Revenue Market Share by Country in 2023

Figure 66. Middle East & Africa Tetrakis(Acetonitrile)Copper(I) Hexafluorophosphate Sales Market Share by Type (2019-2024)

Figure 67. Middle East & Africa Tetrakis(Acetonitrile)Copper(I) Hexafluorophosphate Sales Market Share by Application (2019-2024)

Figure 68. Egypt Tetrakis(Acetonitrile)Copper(I) Hexafluorophosphate Revenue Growth 2019-2024 (\$ Millions)

Figure 69. South Africa Tetrakis(Acetonitrile)Copper(I) Hexafluorophosphate Revenue Growth 2019-2024 (\$ Millions)

Figure 70. Israel Tetrakis(Acetonitrile)Copper(I) Hexafluorophosphate Revenue Growth 2019-2024 (\$ Millions)

Figure 71. Turkey Tetrakis(Acetonitrile)Copper(I) Hexafluorophosphate Revenue Growth 2019-2024 (\$ Millions)

Figure 72. GCC Country Tetrakis(Acetonitrile)Copper(I) Hexafluorophosphate Revenue Growth 2019-2024 (\$ Millions)

Figure 73. Manufacturing Cost Structure Analysis of Tetrakis(Acetonitrile)Copper(I) Hexafluorophosphate in 2023

Figure 74. Manufacturing Process Analysis of Tetrakis(Acetonitrile)Copper(I) Hexafluorophosphate

Figure 75. Industry Chain Structure of Tetrakis(Acetonitrile)Copper(I)

Hexafluorophosphate

Figure 76. Channels of Distribution

Figure 77. Global Tetrakis(Acetonitrile)Copper(I) Hexafluorophosphate Sales Market Forecast by Region (2025-2030)

Figure 78. Global Tetrakis(Acetonitrile)Copper(I) Hexafluorophosphate Revenue Market Share Forecast by Region (2025-2030)

Figure 79. Global Tetrakis(Acetonitrile)Copper(I) Hexafluorophosphate Sales Market Share Forecast by Type (2025-2030)

Figure 80. Global Tetrakis(Acetonitrile)Copper(I) Hexafluorophosphate Revenue Market Share Forecast by Type (2025-2030)

Figure 81. Global Tetrakis(Acetonitrile)Copper(I) Hexafluorophosphate Sales Market Share Forecast by Application (2025-2030)



Figure 82. Global Tetrakis(Acetonitrile)Copper(I) Hexafluorophosphate Revenue Market Share Forecast by Application (2025-2030)



#### I would like to order

Product name: Global Tetrakis(Acetonitrile)Copper(I) Hexafluorophosphate Market Growth 2024-2030

Product link: https://marketpublishers.com/r/GEC5F5CF1B54EN.html

Price: US\$ 3,660.00 (Single User License / Electronic Delivery)

If you want to order Corporate License or Hard Copy, please, contact our Customer

Service:

info@marketpublishers.com

# **Payment**

To pay by Credit Card (Visa, MasterCard, American Express, PayPal), please, click button on product page <a href="https://marketpublishers.com/r/GEC5F5CF1B54EN.html">https://marketpublishers.com/r/GEC5F5CF1B54EN.html</a>

To pay by Wire Transfer, please, fill in your contact details in the form below:

First name:		
Last name:		
Email:		
Company:		
Address:		
City:		
Zip code:		
Country:		
Tel:		
Fax:		
Your message:		
	**All fields are required	
	Custumer signature	

Please, note that by ordering from marketpublishers.com you are agreeing to our Terms & Conditions at <a href="https://marketpublishers.com/docs/terms.html">https://marketpublishers.com/docs/terms.html</a>

To place an order via fax simply print this form, fill in the information below and fax the completed form to +44 20 7900 3970