

Global Tetracosactide Market Growth 2024-2030

https://marketpublishers.com/r/GC981C6D55BCEN.html

Date: June 2024

Pages: 122

Price: US\$ 3,660.00 (Single User License)

ID: GC981C6D55BCEN

Abstracts

The report requires updating with new data and is sent in 48 hours after order is placed.

According to our LPI (LP Information) latest study, the global Tetracosactide market size was valued at US\$ million in 2023. With growing demand in downstream market, the Tetracosactide is forecast to a readjusted size of US\$ million by 2030 with a CAGR of % during review period.

The research report highlights the growth potential of the global Tetracosactide market. Tetracosactide are expected to show stable growth in the future market. However, product differentiation, reducing costs, and supply chain optimization remain crucial for the widespread adoption of Tetracosactide. Market players need to invest in research and development, forge strategic partnerships, and align their offerings with evolving consumer preferences to capitalize on the immense opportunities presented by the Tetracosactide market.

Tetracosactide is a 303-amino acid hormone protein.

Key Features:

The report on Tetracosactide market reflects various aspects and provide valuable insights into the industry.

Market Size and Growth: The research report provide an overview of the current size and growth of the Tetracosactide market. It may include historical data, market segmentation by Type (e.g., Min Purity Less Than 98%, Min Purity 98%-99%), and regional breakdowns.

Market Drivers and Challenges: The report can identify and analyse the factors driving



the growth of the Tetracosactide market, such as government regulations, environmental concerns, technological advancements, and changing consumer preferences. It can also highlight the challenges faced by the industry, including infrastructure limitations, range anxiety, and high upfront costs.

Competitive Landscape: The research report provides analysis of the competitive landscape within the Tetracosactide market. It includes profiles of key players, their market share, strategies, and product offerings. The report can also highlight emerging players and their potential impact on the market.

Technological Developments: The research report can delve into the latest technological developments in the Tetracosactide industry. This include advancements in Tetracosactide technology, Tetracosactide new entrants, Tetracosactide new investment, and other innovations that are shaping the future of Tetracosactide.

Downstream Procumbent Preference: The report can shed light on customer procumbent behaviour and adoption trends in the Tetracosactide market. It includes factors influencing customer 'purchasing decisions, preferences for Tetracosactide product.

Government Policies and Incentives: The research report analyse the impact of government policies and incentives on the Tetracosactide market. This may include an assessment of regulatory frameworks, subsidies, tax incentives, and other measures aimed at promoting Tetracosactide market. The report also evaluates the effectiveness of these policies in driving market growth.

Environmental Impact and Sustainability: The research report assess the environmental impact and sustainability aspects of the Tetracosactide market.

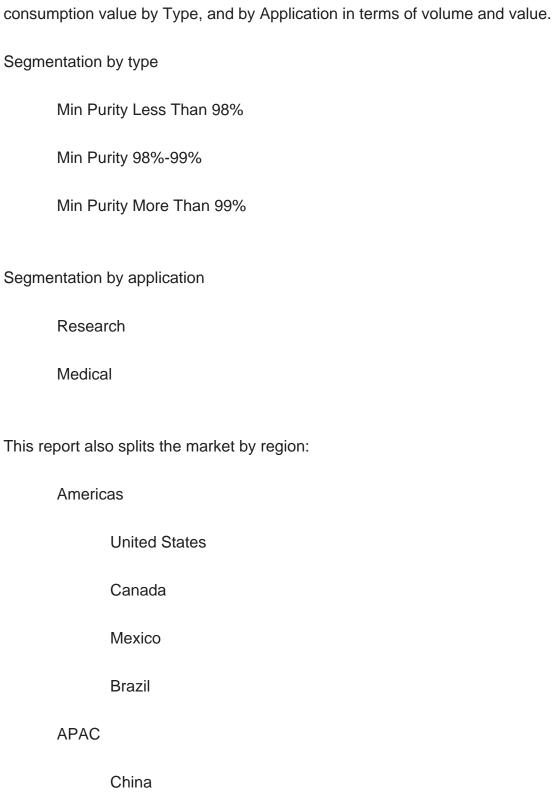
Market Forecasts and Future Outlook: Based on the analysis conducted, the research report provide market forecasts and outlook for the Tetracosactide industry. This includes projections of market size, growth rates, regional trends, and predictions on technological advancements and policy developments.

Recommendations and Opportunities: The report conclude with recommendations for industry stakeholders, policymakers, and investors. It highlights potential opportunities for market players to capitalize on emerging trends, overcome challenges, and contribute to the growth and development of the Tetracosactide market.



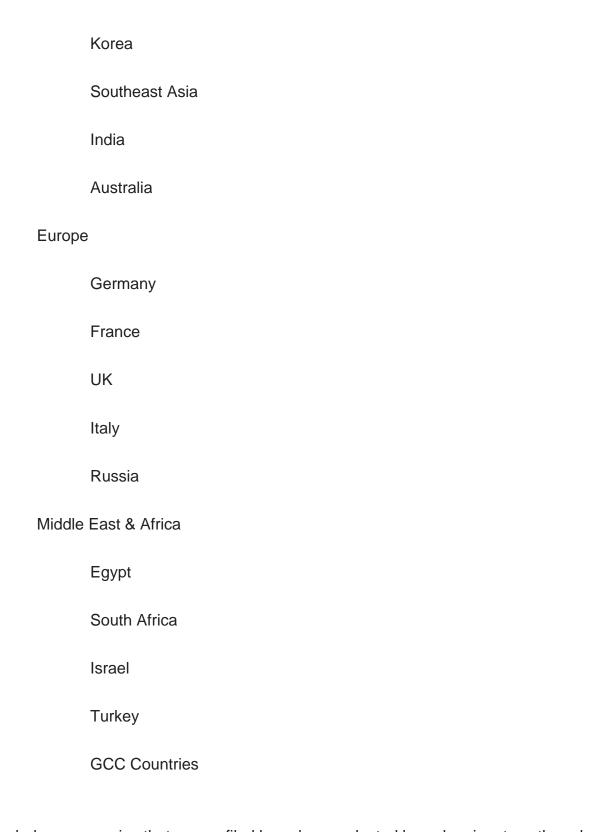
Market Segmentation:

Tetracosactide market is split by Type and by Application. For the period 2019-2030, the growth among segments provides accurate calculations and forecasts for consumption value by Type, and by Application in terms of volume and value.



Japan

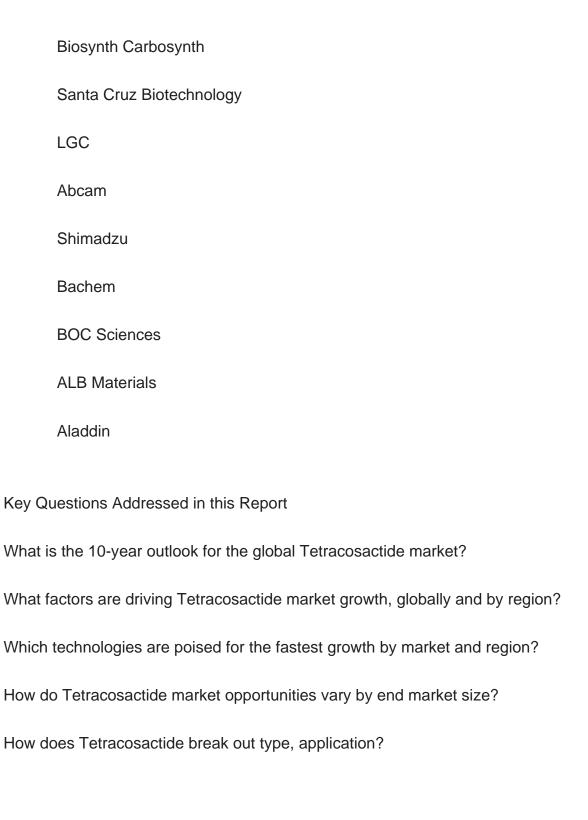




The below companies that are profiled have been selected based on inputs gathered from primary experts and analyzing the company's coverage, product portfolio, its market penetration.

Merck







Contents

1 SCOPE OF THE REPORT

- 1.1 Market Introduction
- 1.2 Years Considered
- 1.3 Research Objectives
- 1.4 Market Research Methodology
- 1.5 Research Process and Data Source
- 1.6 Economic Indicators
- 1.7 Currency Considered
- 1.8 Market Estimation Caveats

2 EXECUTIVE SUMMARY

- 2.1 World Market Overview
 - 2.1.1 Global Tetracosactide Annual Sales 2019-2030
- 2.1.2 World Current & Future Analysis for Tetracosactide by Geographic Region, 2019, 2023 & 2030
- 2.1.3 World Current & Future Analysis for Tetracosactide by Country/Region, 2019, 2023 & 2030
- 2.2 Tetracosactide Segment by Type
 - 2.2.1 Min Purity Less Than 98%
 - 2.2.2 Min Purity 98%-99%
 - 2.2.3 Min Purity More Than 99%
- 2.3 Tetracosactide Sales by Type
 - 2.3.1 Global Tetracosactide Sales Market Share by Type (2019-2024)
 - 2.3.2 Global Tetracosactide Revenue and Market Share by Type (2019-2024)
 - 2.3.3 Global Tetracosactide Sale Price by Type (2019-2024)
- 2.4 Tetracosactide Segment by Application
 - 2.4.1 Research
 - 2.4.2 Medical
- 2.5 Tetracosactide Sales by Application
 - 2.5.1 Global Tetracosactide Sale Market Share by Application (2019-2024)
 - 2.5.2 Global Tetracosactide Revenue and Market Share by Application (2019-2024)
 - 2.5.3 Global Tetracosactide Sale Price by Application (2019-2024)

3 GLOBAL TETRACOSACTIDE BY COMPANY



- 3.1 Global Tetracosactide Breakdown Data by Company
 - 3.1.1 Global Tetracosactide Annual Sales by Company (2019-2024)
 - 3.1.2 Global Tetracosactide Sales Market Share by Company (2019-2024)
- 3.2 Global Tetracosactide Annual Revenue by Company (2019-2024)
 - 3.2.1 Global Tetracosactide Revenue by Company (2019-2024)
- 3.2.2 Global Tetracosactide Revenue Market Share by Company (2019-2024)
- 3.3 Global Tetracosactide Sale Price by Company
- 3.4 Key Manufacturers Tetracosactide Producing Area Distribution, Sales Area, Product Type
 - 3.4.1 Key Manufacturers Tetracosactide Product Location Distribution
 - 3.4.2 Players Tetracosactide Products Offered
- 3.5 Market Concentration Rate Analysis
 - 3.5.1 Competition Landscape Analysis
 - 3.5.2 Concentration Ratio (CR3, CR5 and CR10) & (2019-2024)
- 3.6 New Products and Potential Entrants
- 3.7 Mergers & Acquisitions, Expansion

4 WORLD HISTORIC REVIEW FOR TETRACOSACTIDE BY GEOGRAPHIC REGION

- 4.1 World Historic Tetracosactide Market Size by Geographic Region (2019-2024)
- 4.1.1 Global Tetracosactide Annual Sales by Geographic Region (2019-2024)
- 4.1.2 Global Tetracosactide Annual Revenue by Geographic Region (2019-2024)
- 4.2 World Historic Tetracosactide Market Size by Country/Region (2019-2024)
- 4.2.1 Global Tetracosactide Annual Sales by Country/Region (2019-2024)
- 4.2.2 Global Tetracosactide Annual Revenue by Country/Region (2019-2024)
- 4.3 Americas Tetracosactide Sales Growth
- 4.4 APAC Tetracosactide Sales Growth
- 4.5 Europe Tetracosactide Sales Growth
- 4.6 Middle East & Africa Tetracosactide Sales Growth

5 AMERICAS

- 5.1 Americas Tetracosactide Sales by Country
 - 5.1.1 Americas Tetracosactide Sales by Country (2019-2024)
 - 5.1.2 Americas Tetracosactide Revenue by Country (2019-2024)
- 5.2 Americas Tetracosactide Sales by Type
- 5.3 Americas Tetracosactide Sales by Application
- 5.4 United States
- 5.5 Canada



- 5.6 Mexico
- 5.7 Brazil

6 APAC

- 6.1 APAC Tetracosactide Sales by Region
 - 6.1.1 APAC Tetracosactide Sales by Region (2019-2024)
 - 6.1.2 APAC Tetracosactide Revenue by Region (2019-2024)
- 6.2 APAC Tetracosactide Sales by Type
- 6.3 APAC Tetracosactide Sales by Application
- 6.4 China
- 6.5 Japan
- 6.6 South Korea
- 6.7 Southeast Asia
- 6.8 India
- 6.9 Australia
- 6.10 China Taiwan

7 EUROPE

- 7.1 Europe Tetracosactide by Country
 - 7.1.1 Europe Tetracosactide Sales by Country (2019-2024)
 - 7.1.2 Europe Tetracosactide Revenue by Country (2019-2024)
- 7.2 Europe Tetracosactide Sales by Type
- 7.3 Europe Tetracosactide Sales by Application
- 7.4 Germany
- 7.5 France
- 7.6 UK
- 7.7 Italy
- 7.8 Russia

8 MIDDLE EAST & AFRICA

- 8.1 Middle East & Africa Tetracosactide by Country
 - 8.1.1 Middle East & Africa Tetracosactide Sales by Country (2019-2024)
 - 8.1.2 Middle East & Africa Tetracosactide Revenue by Country (2019-2024)
- 8.2 Middle East & Africa Tetracosactide Sales by Type
- 8.3 Middle East & Africa Tetracosactide Sales by Application
- 8.4 Egypt



- 8.5 South Africa
- 8.6 Israel
- 8.7 Turkey
- 8.8 GCC Countries

9 MARKET DRIVERS, CHALLENGES AND TRENDS

- 9.1 Market Drivers & Growth Opportunities
- 9.2 Market Challenges & Risks
- 9.3 Industry Trends

10 MANUFACTURING COST STRUCTURE ANALYSIS

- 10.1 Raw Material and Suppliers
- 10.2 Manufacturing Cost Structure Analysis of Tetracosactide
- 10.3 Manufacturing Process Analysis of Tetracosactide
- 10.4 Industry Chain Structure of Tetracosactide

11 MARKETING, DISTRIBUTORS AND CUSTOMER

- 11.1 Sales Channel
 - 11.1.1 Direct Channels
 - 11.1.2 Indirect Channels
- 11.2 Tetracosactide Distributors
- 11.3 Tetracosactide Customer

12 WORLD FORECAST REVIEW FOR TETRACOSACTIDE BY GEOGRAPHIC REGION

- 12.1 Global Tetracosactide Market Size Forecast by Region
 - 12.1.1 Global Tetracosactide Forecast by Region (2025-2030)
- 12.1.2 Global Tetracosactide Annual Revenue Forecast by Region (2025-2030)
- 12.2 Americas Forecast by Country
- 12.3 APAC Forecast by Region
- 12.4 Europe Forecast by Country
- 12.5 Middle East & Africa Forecast by Country
- 12.6 Global Tetracosactide Forecast by Type
- 12.7 Global Tetracosactide Forecast by Application



13 KEY PLAYERS ANALYSIS

1	3	1	П	١/	۵	r	$\overline{}$	k

- 13.1.1 Merck Company Information
- 13.1.2 Merck Tetracosactide Product Portfolios and Specifications
- 13.1.3 Merck Tetracosactide Sales, Revenue, Price and Gross Margin (2019-2024)
- 13.1.4 Merck Main Business Overview
- 13.1.5 Merck Latest Developments
- 13.2 Biosynth Carbosynth
 - 13.2.1 Biosynth Carbosynth Company Information
 - 13.2.2 Biosynth Carbosynth Tetracosactide Product Portfolios and Specifications
- 13.2.3 Biosynth Carbosynth Tetracosactide Sales, Revenue, Price and Gross Margin (2019-2024)
 - 13.2.4 Biosynth Carbosynth Main Business Overview
 - 13.2.5 Biosynth Carbosynth Latest Developments
- 13.3 Santa Cruz Biotechnology
 - 13.3.1 Santa Cruz Biotechnology Company Information
 - 13.3.2 Santa Cruz Biotechnology Tetracosactide Product Portfolios and Specifications
- 13.3.3 Santa Cruz Biotechnology Tetracosactide Sales, Revenue, Price and Gross Margin (2019-2024)
 - 13.3.4 Santa Cruz Biotechnology Main Business Overview
 - 13.3.5 Santa Cruz Biotechnology Latest Developments
- 13.4 LGC
 - 13.4.1 LGC Company Information
 - 13.4.2 LGC Tetracosactide Product Portfolios and Specifications
 - 13.4.3 LGC Tetracosactide Sales, Revenue, Price and Gross Margin (2019-2024)
 - 13.4.4 LGC Main Business Overview
 - 13.4.5 LGC Latest Developments
- 13.5 Abcam
 - 13.5.1 Abcam Company Information
 - 13.5.2 Abcam Tetracosactide Product Portfolios and Specifications
 - 13.5.3 Abcam Tetracosactide Sales, Revenue, Price and Gross Margin (2019-2024)
 - 13.5.4 Abcam Main Business Overview
 - 13.5.5 Abcam Latest Developments
- 13.6 Shimadzu
- 13.6.1 Shimadzu Company Information
- 13.6.2 Shimadzu Tetracosactide Product Portfolios and Specifications
- 13.6.3 Shimadzu Tetracosactide Sales, Revenue, Price and Gross Margin (2019-2024)



- 13.6.4 Shimadzu Main Business Overview
- 13.6.5 Shimadzu Latest Developments
- 13.7 Bachem
 - 13.7.1 Bachem Company Information
 - 13.7.2 Bachem Tetracosactide Product Portfolios and Specifications
 - 13.7.3 Bachem Tetracosactide Sales, Revenue, Price and Gross Margin (2019-2024)
 - 13.7.4 Bachem Main Business Overview
 - 13.7.5 Bachem Latest Developments
- 13.8 BOC Sciences
 - 13.8.1 BOC Sciences Company Information
 - 13.8.2 BOC Sciences Tetracosactide Product Portfolios and Specifications
- 13.8.3 BOC Sciences Tetracosactide Sales, Revenue, Price and Gross Margin (2019-2024)
 - 13.8.4 BOC Sciences Main Business Overview
 - 13.8.5 BOC Sciences Latest Developments
- 13.9 ALB Materials
 - 13.9.1 ALB Materials Company Information
 - 13.9.2 ALB Materials Tetracosactide Product Portfolios and Specifications
- 13.9.3 ALB Materials Tetracosactide Sales, Revenue, Price and Gross Margin (2019-2024)
 - 13.9.4 ALB Materials Main Business Overview
 - 13.9.5 ALB Materials Latest Developments
- 13.10 Aladdin
 - 13.10.1 Aladdin Company Information
 - 13.10.2 Aladdin Tetracosactide Product Portfolios and Specifications
 - 13.10.3 Aladdin Tetracosactide Sales, Revenue, Price and Gross Margin (2019-2024)
 - 13.10.4 Aladdin Main Business Overview
 - 13.10.5 Aladdin Latest Developments

14 RESEARCH FINDINGS AND CONCLUSION



List Of Tables

LIST OF TABLES

- Table 1. Tetracosactide Annual Sales CAGR by Geographic Region (2019, 2023 &
- 2030) & (\$ millions)
- Table 2. Tetracosactide Annual Sales CAGR by Country/Region (2019, 2023 & 2030) & (\$ millions)
- Table 3. Major Players of Min Purity Less Than 98%
- Table 4. Major Players of Min Purity 98%-99%
- Table 5. Major Players of Min Purity More Than 99%
- Table 6. Global Tetracosactide Sales by Type (2019-2024) & (Kg)
- Table 7. Global Tetracosactide Sales Market Share by Type (2019-2024)
- Table 8. Global Tetracosactide Revenue by Type (2019-2024) & (\$ million)
- Table 9. Global Tetracosactide Revenue Market Share by Type (2019-2024)
- Table 10. Global Tetracosactide Sale Price by Type (2019-2024) & (K USD/Kg)
- Table 11. Global Tetracosactide Sales by Application (2019-2024) & (Kg)
- Table 12. Global Tetracosactide Sales Market Share by Application (2019-2024)
- Table 13. Global Tetracosactide Revenue by Application (2019-2024)
- Table 14. Global Tetracosactide Revenue Market Share by Application (2019-2024)
- Table 15. Global Tetracosactide Sale Price by Application (2019-2024) & (K USD/Kg)
- Table 16. Global Tetracosactide Sales by Company (2019-2024) & (Kg)
- Table 17. Global Tetracosactide Sales Market Share by Company (2019-2024)
- Table 18. Global Tetracosactide Revenue by Company (2019-2024) (\$ Millions)
- Table 19. Global Tetracosactide Revenue Market Share by Company (2019-2024)
- Table 20. Global Tetracosactide Sale Price by Company (2019-2024) & (K USD/Kg)
- Table 21. Key Manufacturers Tetracosactide Producing Area Distribution and Sales Area
- Table 22. Players Tetracosactide Products Offered
- Table 23. Tetracosactide Concentration Ratio (CR3, CR5 and CR10) & (2019-2024)
- Table 24. New Products and Potential Entrants
- Table 25. Mergers & Acquisitions, Expansion
- Table 26. Global Tetracosactide Sales by Geographic Region (2019-2024) & (Kg)
- Table 27. Global Tetracosactide Sales Market Share Geographic Region (2019-2024)
- Table 28. Global Tetracosactide Revenue by Geographic Region (2019-2024) & (\$ millions)
- Table 29. Global Tetracosactide Revenue Market Share by Geographic Region (2019-2024)
- Table 30. Global Tetracosactide Sales by Country/Region (2019-2024) & (Kg)



- Table 31. Global Tetracosactide Sales Market Share by Country/Region (2019-2024)
- Table 32. Global Tetracosactide Revenue by Country/Region (2019-2024) & (\$ millions)
- Table 33. Global Tetracosactide Revenue Market Share by Country/Region (2019-2024)
- Table 34. Americas Tetracosactide Sales by Country (2019-2024) & (Kg)
- Table 35. Americas Tetracosactide Sales Market Share by Country (2019-2024)
- Table 36. Americas Tetracosactide Revenue by Country (2019-2024) & (\$ Millions)
- Table 37. Americas Tetracosactide Revenue Market Share by Country (2019-2024)
- Table 38. Americas Tetracosactide Sales by Type (2019-2024) & (Kg)
- Table 39. Americas Tetracosactide Sales by Application (2019-2024) & (Kg)
- Table 40. APAC Tetracosactide Sales by Region (2019-2024) & (Kg)
- Table 41. APAC Tetracosactide Sales Market Share by Region (2019-2024)
- Table 42. APAC Tetracosactide Revenue by Region (2019-2024) & (\$ Millions)
- Table 43. APAC Tetracosactide Revenue Market Share by Region (2019-2024)
- Table 44. APAC Tetracosactide Sales by Type (2019-2024) & (Kg)
- Table 45. APAC Tetracosactide Sales by Application (2019-2024) & (Kg)
- Table 46. Europe Tetracosactide Sales by Country (2019-2024) & (Kg)
- Table 47. Europe Tetracosactide Sales Market Share by Country (2019-2024)
- Table 48. Europe Tetracosactide Revenue by Country (2019-2024) & (\$ Millions)
- Table 49. Europe Tetracosactide Revenue Market Share by Country (2019-2024)
- Table 50. Europe Tetracosactide Sales by Type (2019-2024) & (Kg)
- Table 51. Europe Tetracosactide Sales by Application (2019-2024) & (Kg)
- Table 52. Middle East & Africa Tetracosactide Sales by Country (2019-2024) & (Kg)
- Table 53. Middle East & Africa Tetracosactide Sales Market Share by Country (2019-2024)
- Table 54. Middle East & Africa Tetracosactide Revenue by Country (2019-2024) & (\$ Millions)
- Table 55. Middle East & Africa Tetracosactide Revenue Market Share by Country (2019-2024)
- Table 56. Middle East & Africa Tetracosactide Sales by Type (2019-2024) & (Kg)
- Table 57. Middle East & Africa Tetracosactide Sales by Application (2019-2024) & (Kg)
- Table 58. Key Market Drivers & Growth Opportunities of Tetracosactide
- Table 59. Key Market Challenges & Risks of Tetracosactide
- Table 60. Key Industry Trends of Tetracosactide
- Table 61. Tetracosactide Raw Material
- Table 62. Key Suppliers of Raw Materials
- Table 63. Tetracosactide Distributors List
- Table 64. Tetracosactide Customer List
- Table 65. Global Tetracosactide Sales Forecast by Region (2025-2030) & (Kg)



- Table 66. Global Tetracosactide Revenue Forecast by Region (2025-2030) & (\$ millions)
- Table 67. Americas Tetracosactide Sales Forecast by Country (2025-2030) & (Kg)
- Table 68. Americas Tetracosactide Revenue Forecast by Country (2025-2030) & (\$ millions)
- Table 69. APAC Tetracosactide Sales Forecast by Region (2025-2030) & (Kg)
- Table 70. APAC Tetracosactide Revenue Forecast by Region (2025-2030) & (\$ millions)
- Table 71. Europe Tetracosactide Sales Forecast by Country (2025-2030) & (Kg)
- Table 72. Europe Tetracosactide Revenue Forecast by Country (2025-2030) & (\$ millions)
- Table 73. Middle East & Africa Tetracosactide Sales Forecast by Country (2025-2030) & (Kg)
- Table 74. Middle East & Africa Tetracosactide Revenue Forecast by Country (2025-2030) & (\$ millions)
- Table 75. Global Tetracosactide Sales Forecast by Type (2025-2030) & (Kg)
- Table 76. Global Tetracosactide Revenue Forecast by Type (2025-2030) & (\$ Millions)
- Table 77. Global Tetracosactide Sales Forecast by Application (2025-2030) & (Kg)
- Table 78. Global Tetracosactide Revenue Forecast by Application (2025-2030) & (\$ Millions)
- Table 79. Merck Basic Information, Tetracosactide Manufacturing Base, Sales Area and Its Competitors
- Table 80. Merck Tetracosactide Product Portfolios and Specifications
- Table 81. Merck Tetracosactide Sales (Kg), Revenue (\$ Million), Price (K USD/Kg) and Gross Margin (2019-2024)
- Table 82. Merck Main Business
- Table 83. Merck Latest Developments
- Table 84. Biosynth Carbosynth Basic Information, Tetracosactide Manufacturing Base,
- Sales Area and Its Competitors
- Table 85. Biosynth Carbosynth Tetracosactide Product Portfolios and Specifications
- Table 86. Biosynth Carbosynth Tetracosactide Sales (Kg), Revenue (\$ Million), Price (K USD/Kg) and Gross Margin (2019-2024)
- Table 87. Biosynth Carbosynth Main Business
- Table 88. Biosynth Carbosynth Latest Developments
- Table 89. Santa Cruz Biotechnology Basic Information, Tetracosactide Manufacturing Base, Sales Area and Its Competitors
- Table 90. Santa Cruz Biotechnology Tetracosactide Product Portfolios and Specifications
- Table 91. Santa Cruz Biotechnology Tetracosactide Sales (Kg), Revenue (\$ Million),



Price (K USD/Kg) and Gross Margin (2019-2024)

Table 92. Santa Cruz Biotechnology Main Business

Table 93. Santa Cruz Biotechnology Latest Developments

Table 94. LGC Basic Information, Tetracosactide Manufacturing Base, Sales Area and Its Competitors

Table 95. LGC Tetracosactide Product Portfolios and Specifications

Table 96. LGC Tetracosactide Sales (Kg), Revenue (\$ Million), Price (K USD/Kg) and Gross Margin (2019-2024)

Table 97. LGC Main Business

Table 98. LGC Latest Developments

Table 99. Abcam Basic Information, Tetracosactide Manufacturing Base, Sales Area and Its Competitors

Table 100. Abcam Tetracosactide Product Portfolios and Specifications

Table 101. Abcam Tetracosactide Sales (Kg), Revenue (\$ Million), Price (K USD/Kg) and Gross Margin (2019-2024)

Table 102. Abcam Main Business

Table 103. Abcam Latest Developments

Table 104. Shimadzu Basic Information, Tetracosactide Manufacturing Base, Sales Area and Its Competitors

Table 105. Shimadzu Tetracosactide Product Portfolios and Specifications

Table 106. Shimadzu Tetracosactide Sales (Kg), Revenue (\$ Million), Price (K USD/Kg) and Gross Margin (2019-2024)

Table 107. Shimadzu Main Business

Table 108. Shimadzu Latest Developments

Table 109. Bachem Basic Information, Tetracosactide Manufacturing Base, Sales Area and Its Competitors

Table 110. Bachem Tetracosactide Product Portfolios and Specifications

Table 111. Bachem Tetracosactide Sales (Kg), Revenue (\$ Million), Price (K USD/Kg) and Gross Margin (2019-2024)

Table 112. Bachem Main Business

Table 113. Bachem Latest Developments

Table 114. BOC Sciences Basic Information, Tetracosactide Manufacturing Base, Sales Area and Its Competitors

Table 115. BOC Sciences Tetracosactide Product Portfolios and Specifications

Table 116. BOC Sciences Tetracosactide Sales (Kg), Revenue (\$ Million), Price (K USD/Kg) and Gross Margin (2019-2024)

Table 117. BOC Sciences Main Business

Table 118. BOC Sciences Latest Developments

Table 119. ALB Materials Basic Information, Tetracosactide Manufacturing Base, Sales



Area and Its Competitors

Table 120. ALB Materials Tetracosactide Product Portfolios and Specifications

Table 121. ALB Materials Tetracosactide Sales (Kg), Revenue (\$ Million), Price (K

USD/Kg) and Gross Margin (2019-2024)

Table 122. ALB Materials Main Business

Table 123. ALB Materials Latest Developments

Table 124. Aladdin Basic Information, Tetracosactide Manufacturing Base, Sales Area and Its Competitors

Table 125. Aladdin Tetracosactide Product Portfolios and Specifications

Table 126. Aladdin Tetracosactide Sales (Kg), Revenue (\$ Million), Price (K USD/Kg)

and Gross Margin (2019-2024)

Table 127. Aladdin Main Business

Table 128. Aladdin Latest Developments



List Of Figures

LIST OF FIGURES

- Figure 1. Picture of Tetracosactide
- Figure 2. Tetracosactide Report Years Considered
- Figure 3. Research Objectives
- Figure 4. Research Methodology
- Figure 5. Research Process and Data Source
- Figure 6. Global Tetracosactide Sales Growth Rate 2019-2030 (Kg)
- Figure 7. Global Tetracosactide Revenue Growth Rate 2019-2030 (\$ Millions)
- Figure 8. Tetracosactide Sales by Region (2019, 2023 & 2030) & (\$ Millions)
- Figure 9. Product Picture of Min Purity Less Than 98%
- Figure 10. Product Picture of Min Purity 98%-99%
- Figure 11. Product Picture of Min Purity More Than 99%
- Figure 12. Global Tetracosactide Sales Market Share by Type in 2023
- Figure 13. Global Tetracosactide Revenue Market Share by Type (2019-2024)
- Figure 14. Tetracosactide Consumed in Research
- Figure 15. Global Tetracosactide Market: Research (2019-2024) & (Kg)
- Figure 16. Tetracosactide Consumed in Medical
- Figure 17. Global Tetracosactide Market: Medical (2019-2024) & (Kg)
- Figure 18. Global Tetracosactide Sales Market Share by Application (2023)
- Figure 19. Global Tetracosactide Revenue Market Share by Application in 2023
- Figure 20. Tetracosactide Sales Market by Company in 2023 (Kg)
- Figure 21. Global Tetracosactide Sales Market Share by Company in 2023
- Figure 22. Tetracosactide Revenue Market by Company in 2023 (\$ Million)
- Figure 23. Global Tetracosactide Revenue Market Share by Company in 2023
- Figure 24. Global Tetracosactide Sales Market Share by Geographic Region (2019-2024)
- Figure 25. Global Tetracosactide Revenue Market Share by Geographic Region in 2023
- Figure 26. Americas Tetracosactide Sales 2019-2024 (Kg)
- Figure 27. Americas Tetracosactide Revenue 2019-2024 (\$ Millions)
- Figure 28. APAC Tetracosactide Sales 2019-2024 (Kg)
- Figure 29. APAC Tetracosactide Revenue 2019-2024 (\$ Millions)
- Figure 30. Europe Tetracosactide Sales 2019-2024 (Kg)
- Figure 31. Europe Tetracosactide Revenue 2019-2024 (\$ Millions)
- Figure 32. Middle East & Africa Tetracosactide Sales 2019-2024 (Kg)
- Figure 33. Middle East & Africa Tetracosactide Revenue 2019-2024 (\$ Millions)
- Figure 34. Americas Tetracosactide Sales Market Share by Country in 2023



- Figure 35. Americas Tetracosactide Revenue Market Share by Country in 2023
- Figure 36. Americas Tetracosactide Sales Market Share by Type (2019-2024)
- Figure 37. Americas Tetracosactide Sales Market Share by Application (2019-2024)
- Figure 38. United States Tetracosactide Revenue Growth 2019-2024 (\$ Millions)
- Figure 39. Canada Tetracosactide Revenue Growth 2019-2024 (\$ Millions)
- Figure 40. Mexico Tetracosactide Revenue Growth 2019-2024 (\$ Millions)
- Figure 41. Brazil Tetracosactide Revenue Growth 2019-2024 (\$ Millions)
- Figure 42. APAC Tetracosactide Sales Market Share by Region in 2023
- Figure 43. APAC Tetracosactide Revenue Market Share by Regions in 2023
- Figure 44. APAC Tetracosactide Sales Market Share by Type (2019-2024)
- Figure 45. APAC Tetracosactide Sales Market Share by Application (2019-2024)
- Figure 46. China Tetracosactide Revenue Growth 2019-2024 (\$ Millions)
- Figure 47. Japan Tetracosactide Revenue Growth 2019-2024 (\$ Millions)
- Figure 48. South Korea Tetracosactide Revenue Growth 2019-2024 (\$ Millions)
- Figure 49. Southeast Asia Tetracosactide Revenue Growth 2019-2024 (\$ Millions)
- Figure 50. India Tetracosactide Revenue Growth 2019-2024 (\$ Millions)
- Figure 51. Australia Tetracosactide Revenue Growth 2019-2024 (\$ Millions)
- Figure 52. China Taiwan Tetracosactide Revenue Growth 2019-2024 (\$ Millions)
- Figure 53. Europe Tetracosactide Sales Market Share by Country in 2023
- Figure 54. Europe Tetracosactide Revenue Market Share by Country in 2023
- Figure 55. Europe Tetracosactide Sales Market Share by Type (2019-2024)
- Figure 56. Europe Tetracosactide Sales Market Share by Application (2019-2024)
- Figure 57. Germany Tetracosactide Revenue Growth 2019-2024 (\$ Millions)
- Figure 58. France Tetracosactide Revenue Growth 2019-2024 (\$ Millions)
- Figure 59. UK Tetracosactide Revenue Growth 2019-2024 (\$ Millions)
- Figure 60. Italy Tetracosactide Revenue Growth 2019-2024 (\$ Millions)
- Figure 61. Russia Tetracosactide Revenue Growth 2019-2024 (\$ Millions)
- Figure 62. Middle East & Africa Tetracosactide Sales Market Share by Country in 2023
- Figure 63. Middle East & Africa Tetracosactide Revenue Market Share by Country in 2023
- Figure 64. Middle East & Africa Tetracosactide Sales Market Share by Type (2019-2024)
- Figure 65. Middle East & Africa Tetracosactide Sales Market Share by Application (2019-2024)
- Figure 66. Egypt Tetracosactide Revenue Growth 2019-2024 (\$ Millions)
- Figure 67. South Africa Tetracosactide Revenue Growth 2019-2024 (\$ Millions)
- Figure 68. Israel Tetracosactide Revenue Growth 2019-2024 (\$ Millions)
- Figure 69. Turkey Tetracosactide Revenue Growth 2019-2024 (\$ Millions)
- Figure 70. GCC Country Tetracosactide Revenue Growth 2019-2024 (\$ Millions)



- Figure 71. Manufacturing Cost Structure Analysis of Tetracosactide in 2023
- Figure 72. Manufacturing Process Analysis of Tetracosactide
- Figure 73. Industry Chain Structure of Tetracosactide
- Figure 74. Channels of Distribution
- Figure 75. Global Tetracosactide Sales Market Forecast by Region (2025-2030)
- Figure 76. Global Tetracosactide Revenue Market Share Forecast by Region (2025-2030)
- Figure 77. Global Tetracosactide Sales Market Share Forecast by Type (2025-2030)
- Figure 78. Global Tetracosactide Revenue Market Share Forecast by Type (2025-2030)
- Figure 79. Global Tetracosactide Sales Market Share Forecast by Application (2025-2030)
- Figure 80. Global Tetracosactide Revenue Market Share Forecast by Application (2025-2030)



I would like to order

Product name: Global Tetracosactide Market Growth 2024-2030

Product link: https://marketpublishers.com/r/GC981C6D55BCEN.html

Price: US\$ 3,660.00 (Single User License / Electronic Delivery)

If you want to order Corporate License or Hard Copy, please, contact our Customer

Service:

info@marketpublishers.com

Payment

To pay by Credit Card (Visa, MasterCard, American Express, PayPal), please, click button on product page https://marketpublishers.com/r/GC981C6D55BCEN.html

To pay by Wire Transfer, please, fill in your contact details in the form below:

First name:	
Last name:	
Email:	
Company:	
Address:	
City:	
Zip code:	
Country:	
Tel:	
Fax:	
Your message:	
	**All fields are required
	Custumer signature

& Conditions at https://marketpublishers.com/docs/terms.html

To place an order via fax simply print this form, fill in the information below and fax the completed form to +44 20 7900 3970

Please, note that by ordering from marketpublishers.com you are agreeing to our Terms