

Global Teriparatide Acetate Market Growth 2024-2030

https://marketpublishers.com/r/G4CF2BA8AD20EN.html

Date: June 2024

Pages: 106

Price: US\$ 3,660.00 (Single User License)

ID: G4CF2BA8AD20EN

Abstracts

The report requires updating with new data and is sent in 48 hours after order is placed.

According to our LPI (LP Information) latest study, the global Teriparatide Acetate market size was valued at US\$ million in 2023. With growing demand in downstream market, the Teriparatide Acetate is forecast to a readjusted size of US\$ million by 2030 with a CAGR of % during review period.

The research report highlights the growth potential of the global Teriparatide Acetate market. Teriparatide Acetate are expected to show stable growth in the future market. However, product differentiation, reducing costs, and supply chain optimization remain crucial for the widespread adoption of Teriparatide Acetate. Market players need to invest in research and development, forge strategic partnerships, and align their offerings with evolving consumer preferences to capitalize on the immense opportunities presented by the Teriparatide Acetate market.

Teriparatide Acetate (CAS 52232-67-4) is a recombinant form of parathyroid hormone, used in the treatment of some forms of osteoporosis.

Key Features:

The report on Teriparatide Acetate market reflects various aspects and provide valuable insights into the industry.

Market Size and Growth: The research report provide an overview of the current size and growth of the Teriparatide Acetate market. It may include historical data, market segmentation by Type (e.g., Min Purity Less Than 98%, Min Purity 98%-99%), and regional breakdowns.



Market Drivers and Challenges: The report can identify and analyse the factors driving the growth of the Teriparatide Acetate market, such as government regulations, environmental concerns, technological advancements, and changing consumer preferences. It can also highlight the challenges faced by the industry, including infrastructure limitations, range anxiety, and high upfront costs.

Competitive Landscape: The research report provides analysis of the competitive landscape within the Teriparatide Acetate market. It includes profiles of key players, their market share, strategies, and product offerings. The report can also highlight emerging players and their potential impact on the market.

Technological Developments: The research report can delve into the latest technological developments in the Teriparatide Acetate industry. This include advancements in Teriparatide Acetate technology, Teriparatide Acetate new entrants, Teriparatide Acetate new investment, and other innovations that are shaping the future of Teriparatide Acetate.

Downstream Procumbent Preference: The report can shed light on customer procumbent behaviour and adoption trends in the Teriparatide Acetate market. It includes factors influencing customer 'purchasing decisions, preferences for Teriparatide Acetate product.

Government Policies and Incentives: The research report analyse the impact of government policies and incentives on the Teriparatide Acetate market. This may include an assessment of regulatory frameworks, subsidies, tax incentives, and other measures aimed at promoting Teriparatide Acetate market. The report also evaluates the effectiveness of these policies in driving market growth.

Environmental Impact and Sustainability: The research report assess the environmental impact and sustainability aspects of the Teriparatide Acetate market.

Market Forecasts and Future Outlook: Based on the analysis conducted, the research report provide market forecasts and outlook for the Teriparatide Acetate industry. This includes projections of market size, growth rates, regional trends, and predictions on technological advancements and policy developments.

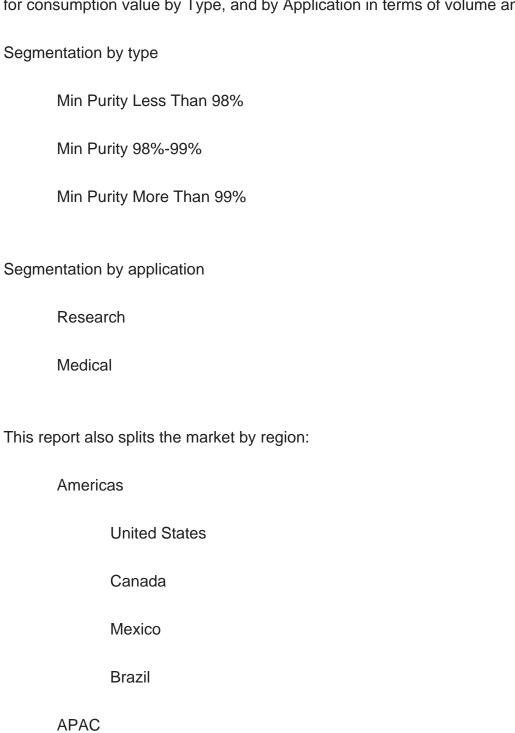
Recommendations and Opportunities: The report conclude with recommendations for industry stakeholders, policymakers, and investors. It highlights potential opportunities for market players to capitalize on emerging trends, overcome challenges, and



contribute to the growth and development of the Teriparatide Acetate market.

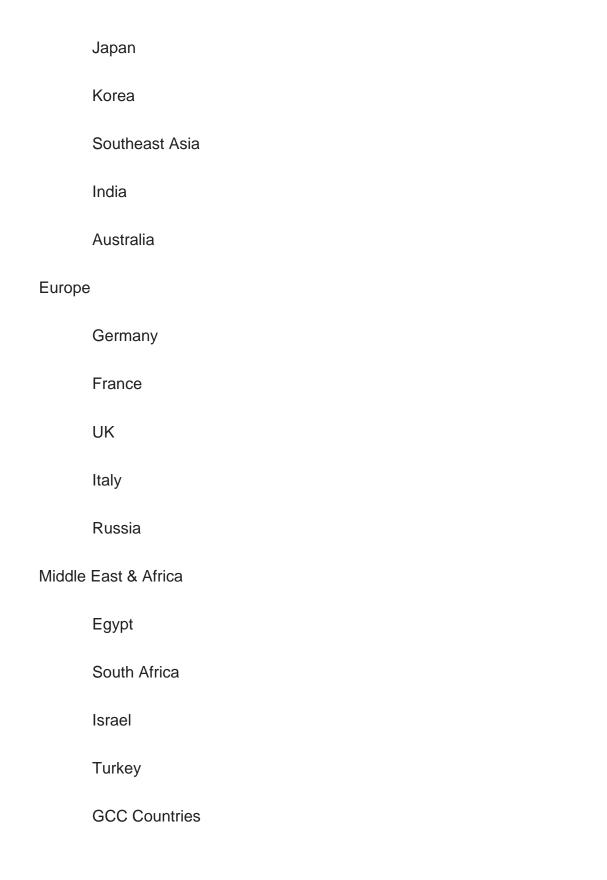
Market Segmentation:

Teriparatide Acetate market is split by Type and by Application. For the period 2019-2030, the growth among segments provides accurate calculations and forecasts for consumption value by Type, and by Application in terms of volume and value.



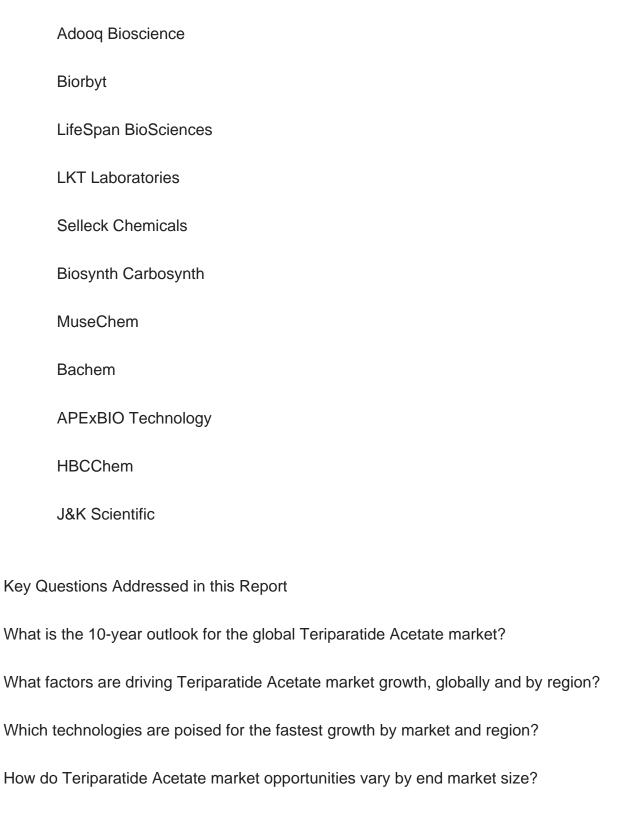
China





The below companies that are profiled have been selected based on inputs gathered from primary experts and analyzing the company's coverage, product portfolio, its market penetration.





How does Teriparatide Acetate break out type, application?



Contents

1 SCOPE OF THE REPORT

- 1.1 Market Introduction
- 1.2 Years Considered
- 1.3 Research Objectives
- 1.4 Market Research Methodology
- 1.5 Research Process and Data Source
- 1.6 Economic Indicators
- 1.7 Currency Considered
- 1.8 Market Estimation Caveats

2 EXECUTIVE SUMMARY

- 2.1 World Market Overview
 - 2.1.1 Global Teriparatide Acetate Annual Sales 2019-2030
- 2.1.2 World Current & Future Analysis for Teriparatide Acetate by Geographic Region, 2019, 2023 & 2030
- 2.1.3 World Current & Future Analysis for Teriparatide Acetate by Country/Region, 2019, 2023 & 2030
- 2.2 Teriparatide Acetate Segment by Type
 - 2.2.1 Min Purity Less Than 98%
 - 2.2.2 Min Purity 98%-99%
 - 2.2.3 Min Purity More Than 99%
- 2.3 Teriparatide Acetate Sales by Type
- 2.3.1 Global Teriparatide Acetate Sales Market Share by Type (2019-2024)
- 2.3.2 Global Teriparatide Acetate Revenue and Market Share by Type (2019-2024)
- 2.3.3 Global Teriparatide Acetate Sale Price by Type (2019-2024)
- 2.4 Teriparatide Acetate Segment by Application
 - 2.4.1 Research
 - 2.4.2 Medical
- 2.5 Teriparatide Acetate Sales by Application
 - 2.5.1 Global Teriparatide Acetate Sale Market Share by Application (2019-2024)
- 2.5.2 Global Teriparatide Acetate Revenue and Market Share by Application (2019-2024)
 - 2.5.3 Global Teriparatide Acetate Sale Price by Application (2019-2024)

3 GLOBAL TERIPARATIDE ACETATE BY COMPANY



- 3.1 Global Teriparatide Acetate Breakdown Data by Company
 - 3.1.1 Global Teriparatide Acetate Annual Sales by Company (2019-2024)
 - 3.1.2 Global Teriparatide Acetate Sales Market Share by Company (2019-2024)
- 3.2 Global Teriparatide Acetate Annual Revenue by Company (2019-2024)
 - 3.2.1 Global Teriparatide Acetate Revenue by Company (2019-2024)
- 3.2.2 Global Teriparatide Acetate Revenue Market Share by Company (2019-2024)
- 3.3 Global Teriparatide Acetate Sale Price by Company
- 3.4 Key Manufacturers Teriparatide Acetate Producing Area Distribution, Sales Area, Product Type
 - 3.4.1 Key Manufacturers Teriparatide Acetate Product Location Distribution
 - 3.4.2 Players Teriparatide Acetate Products Offered
- 3.5 Market Concentration Rate Analysis
 - 3.5.1 Competition Landscape Analysis
 - 3.5.2 Concentration Ratio (CR3, CR5 and CR10) & (2019-2024)
- 3.6 New Products and Potential Entrants
- 3.7 Mergers & Acquisitions, Expansion

4 WORLD HISTORIC REVIEW FOR TERIPARATIDE ACETATE BY GEOGRAPHIC REGION

- 4.1 World Historic Teriparatide Acetate Market Size by Geographic Region (2019-2024)
- 4.1.1 Global Teriparatide Acetate Annual Sales by Geographic Region (2019-2024)
- 4.1.2 Global Teriparatide Acetate Annual Revenue by Geographic Region (2019-2024)
- 4.2 World Historic Teriparatide Acetate Market Size by Country/Region (2019-2024)
 - 4.2.1 Global Teriparatide Acetate Annual Sales by Country/Region (2019-2024)
 - 4.2.2 Global Teriparatide Acetate Annual Revenue by Country/Region (2019-2024)
- 4.3 Americas Teriparatide Acetate Sales Growth
- 4.4 APAC Teriparatide Acetate Sales Growth
- 4.5 Europe Teriparatide Acetate Sales Growth
- 4.6 Middle East & Africa Teriparatide Acetate Sales Growth

5 AMERICAS

- 5.1 Americas Teriparatide Acetate Sales by Country
 - 5.1.1 Americas Teriparatide Acetate Sales by Country (2019-2024)
 - 5.1.2 Americas Teriparatide Acetate Revenue by Country (2019-2024)
- 5.2 Americas Teriparatide Acetate Sales by Type
- 5.3 Americas Teriparatide Acetate Sales by Application



- 5.4 United States
- 5.5 Canada
- 5.6 Mexico
- 5.7 Brazil

6 APAC

- 6.1 APAC Teriparatide Acetate Sales by Region
 - 6.1.1 APAC Teriparatide Acetate Sales by Region (2019-2024)
 - 6.1.2 APAC Teriparatide Acetate Revenue by Region (2019-2024)
- 6.2 APAC Teriparatide Acetate Sales by Type
- 6.3 APAC Teriparatide Acetate Sales by Application
- 6.4 China
- 6.5 Japan
- 6.6 South Korea
- 6.7 Southeast Asia
- 6.8 India
- 6.9 Australia
- 6.10 China Taiwan

7 EUROPE

- 7.1 Europe Teriparatide Acetate by Country
- 7.1.1 Europe Teriparatide Acetate Sales by Country (2019-2024)
- 7.1.2 Europe Teriparatide Acetate Revenue by Country (2019-2024)
- 7.2 Europe Teriparatide Acetate Sales by Type
- 7.3 Europe Teriparatide Acetate Sales by Application
- 7.4 Germany
- 7.5 France
- 7.6 UK
- 7.7 Italy
- 7.8 Russia

8 MIDDLE EAST & AFRICA

- 8.1 Middle East & Africa Teriparatide Acetate by Country
 - 8.1.1 Middle East & Africa Teriparatide Acetate Sales by Country (2019-2024)
 - 8.1.2 Middle East & Africa Teriparatide Acetate Revenue by Country (2019-2024)
- 8.2 Middle East & Africa Teriparatide Acetate Sales by Type



- 8.3 Middle East & Africa Teriparatide Acetate Sales by Application
- 8.4 Egypt
- 8.5 South Africa
- 8.6 Israel
- 8.7 Turkey
- 8.8 GCC Countries

9 MARKET DRIVERS, CHALLENGES AND TRENDS

- 9.1 Market Drivers & Growth Opportunities
- 9.2 Market Challenges & Risks
- 9.3 Industry Trends

10 MANUFACTURING COST STRUCTURE ANALYSIS

- 10.1 Raw Material and Suppliers
- 10.2 Manufacturing Cost Structure Analysis of Teriparatide Acetate
- 10.3 Manufacturing Process Analysis of Teriparatide Acetate
- 10.4 Industry Chain Structure of Teriparatide Acetate

11 MARKETING, DISTRIBUTORS AND CUSTOMER

- 11.1 Sales Channel
 - 11.1.1 Direct Channels
 - 11.1.2 Indirect Channels
- 11.2 Teriparatide Acetate Distributors
- 11.3 Teriparatide Acetate Customer

12 WORLD FORECAST REVIEW FOR TERIPARATIDE ACETATE BY GEOGRAPHIC REGION

- 12.1 Global Teriparatide Acetate Market Size Forecast by Region
 - 12.1.1 Global Teriparatide Acetate Forecast by Region (2025-2030)
 - 12.1.2 Global Teriparatide Acetate Annual Revenue Forecast by Region (2025-2030)
- 12.2 Americas Forecast by Country
- 12.3 APAC Forecast by Region
- 12.4 Europe Forecast by Country
- 12.5 Middle East & Africa Forecast by Country
- 12.6 Global Teriparatide Acetate Forecast by Type



12.7 Global Teriparatide Acetate Forecast by Application

13 KEY PLAYERS ANALYSIS

- 13.1 Adooq Bioscience
 - 13.1.1 Adoog Bioscience Company Information
- 13.1.2 Adooq Bioscience Teriparatide Acetate Product Portfolios and Specifications
- 13.1.3 Adooq Bioscience Teriparatide Acetate Sales, Revenue, Price and Gross Margin (2019-2024)
 - 13.1.4 Adooq Bioscience Main Business Overview
 - 13.1.5 Adoog Bioscience Latest Developments
- 13.2 Biorbyt
- 13.2.1 Biorbyt Company Information
- 13.2.2 Biorbyt Teriparatide Acetate Product Portfolios and Specifications
- 13.2.3 Biorbyt Teriparatide Acetate Sales, Revenue, Price and Gross Margin (2019-2024)
 - 13.2.4 Biorbyt Main Business Overview
 - 13.2.5 Biorbyt Latest Developments
- 13.3 LifeSpan BioSciences
 - 13.3.1 LifeSpan BioSciences Company Information
- 13.3.2 LifeSpan BioSciences Teriparatide Acetate Product Portfolios and Specifications
- 13.3.3 LifeSpan BioSciences Teriparatide Acetate Sales, Revenue, Price and Gross Margin (2019-2024)
 - 13.3.4 LifeSpan BioSciences Main Business Overview
 - 13.3.5 LifeSpan BioSciences Latest Developments
- 13.4 LKT Laboratories
 - 13.4.1 LKT Laboratories Company Information
 - 13.4.2 LKT Laboratories Teriparatide Acetate Product Portfolios and Specifications
- 13.4.3 LKT Laboratories Teriparatide Acetate Sales, Revenue, Price and Gross Margin (2019-2024)
 - 13.4.4 LKT Laboratories Main Business Overview
 - 13.4.5 LKT Laboratories Latest Developments
- 13.5 Selleck Chemicals
- 13.5.1 Selleck Chemicals Company Information
- 13.5.2 Selleck Chemicals Teriparatide Acetate Product Portfolios and Specifications
- 13.5.3 Selleck Chemicals Teriparatide Acetate Sales, Revenue, Price and Gross Margin (2019-2024)
 - 13.5.4 Selleck Chemicals Main Business Overview



- 13.5.5 Selleck Chemicals Latest Developments
- 13.6 Biosynth Carbosynth
 - 13.6.1 Biosynth Carbosynth Company Information
 - 13.6.2 Biosynth Carbosynth Teriparatide Acetate Product Portfolios and Specifications
- 13.6.3 Biosynth Carbosynth Teriparatide Acetate Sales, Revenue, Price and Gross Margin (2019-2024)
 - 13.6.4 Biosynth Carbosynth Main Business Overview
 - 13.6.5 Biosynth Carbosynth Latest Developments
- 13.7 MuseChem
 - 13.7.1 MuseChem Company Information
 - 13.7.2 MuseChem Teriparatide Acetate Product Portfolios and Specifications
- 13.7.3 MuseChem Teriparatide Acetate Sales, Revenue, Price and Gross Margin (2019-2024)
 - 13.7.4 MuseChem Main Business Overview
 - 13.7.5 MuseChem Latest Developments
- 13.8 Bachem
 - 13.8.1 Bachem Company Information
 - 13.8.2 Bachem Teriparatide Acetate Product Portfolios and Specifications
- 13.8.3 Bachem Teriparatide Acetate Sales, Revenue, Price and Gross Margin (2019-2024)
 - 13.8.4 Bachem Main Business Overview
 - 13.8.5 Bachem Latest Developments
- 13.9 APExBIO Technology
 - 13.9.1 APExBIO Technology Company Information
- 13.9.2 APExBIO Technology Teriparatide Acetate Product Portfolios and Specifications
- 13.9.3 APExBIO Technology Teriparatide Acetate Sales, Revenue, Price and Gross Margin (2019-2024)
 - 13.9.4 APExBIO Technology Main Business Overview
 - 13.9.5 APExBIO Technology Latest Developments
- 13.10 HBCChem
 - 13.10.1 HBCChem Company Information
 - 13.10.2 HBCChem Teriparatide Acetate Product Portfolios and Specifications
- 13.10.3 HBCChem Teriparatide Acetate Sales, Revenue, Price and Gross Margin (2019-2024)
 - 13.10.4 HBCChem Main Business Overview
 - 13.10.5 HBCChem Latest Developments
- 13.11 J&K Scientific
- 13.11.1 J&K Scientific Company Information



13.11.2 J&K Scientific Teriparatide Acetate Product Portfolios and Specifications 13.11.3 J&K Scientific Teriparatide Acetate Sales, Revenue, Price and Gross Margin (2019-2024)

13.11.4 J&K Scientific Main Business Overview

13.11.5 J&K Scientific Latest Developments

14 RESEARCH FINDINGS AND CONCLUSION



List Of Tables

LIST OF TABLES

- Table 1. Teriparatide Acetate Annual Sales CAGR by Geographic Region (2019, 2023 & 2030) & (\$ millions)
- Table 2. Teriparatide Acetate Annual Sales CAGR by Country/Region (2019, 2023 & 2030) & (\$ millions)
- Table 3. Major Players of Min Purity Less Than 98%
- Table 4. Major Players of Min Purity 98%-99%
- Table 5. Major Players of Min Purity More Than 99%
- Table 6. Global Teriparatide Acetate Sales by Type (2019-2024) & (Kg)
- Table 7. Global Teriparatide Acetate Sales Market Share by Type (2019-2024)
- Table 8. Global Teriparatide Acetate Revenue by Type (2019-2024) & (\$ million)
- Table 9. Global Teriparatide Acetate Revenue Market Share by Type (2019-2024)
- Table 10. Global Teriparatide Acetate Sale Price by Type (2019-2024) & (K USD/Kg)
- Table 11. Global Teriparatide Acetate Sales by Application (2019-2024) & (Kg)
- Table 12. Global Teriparatide Acetate Sales Market Share by Application (2019-2024)
- Table 13. Global Teriparatide Acetate Revenue by Application (2019-2024)
- Table 14. Global Teriparatide Acetate Revenue Market Share by Application (2019-2024)
- Table 15. Global Teriparatide Acetate Sale Price by Application (2019-2024) & (K USD/Kg)
- Table 16. Global Teriparatide Acetate Sales by Company (2019-2024) & (Kg)
- Table 17. Global Teriparatide Acetate Sales Market Share by Company (2019-2024)
- Table 18. Global Teriparatide Acetate Revenue by Company (2019-2024) (\$ Millions)
- Table 19. Global Teriparatide Acetate Revenue Market Share by Company (2019-2024)
- Table 20. Global Teriparatide Acetate Sale Price by Company (2019-2024) & (K USD/Kg)
- Table 21. Key Manufacturers Teriparatide Acetate Producing Area Distribution and Sales Area
- Table 22. Players Teriparatide Acetate Products Offered
- Table 23. Teriparatide Acetate Concentration Ratio (CR3, CR5 and CR10) & (2019-2024)
- Table 24. New Products and Potential Entrants
- Table 25. Mergers & Acquisitions, Expansion
- Table 26. Global Teriparatide Acetate Sales by Geographic Region (2019-2024) & (Kg)
- Table 27. Global Teriparatide Acetate Sales Market Share Geographic Region (2019-2024)



- Table 28. Global Teriparatide Acetate Revenue by Geographic Region (2019-2024) & (\$ millions)
- Table 29. Global Teriparatide Acetate Revenue Market Share by Geographic Region (2019-2024)
- Table 30. Global Teriparatide Acetate Sales by Country/Region (2019-2024) & (Kg)
- Table 31. Global Teriparatide Acetate Sales Market Share by Country/Region (2019-2024)
- Table 32. Global Teriparatide Acetate Revenue by Country/Region (2019-2024) & (\$ millions)
- Table 33. Global Teriparatide Acetate Revenue Market Share by Country/Region (2019-2024)
- Table 34. Americas Teriparatide Acetate Sales by Country (2019-2024) & (Kg)
- Table 35. Americas Teriparatide Acetate Sales Market Share by Country (2019-2024)
- Table 36. Americas Teriparatide Acetate Revenue by Country (2019-2024) & (\$ Millions)
- Table 37. Americas Teriparatide Acetate Revenue Market Share by Country (2019-2024)
- Table 38. Americas Teriparatide Acetate Sales by Type (2019-2024) & (Kg)
- Table 39. Americas Teriparatide Acetate Sales by Application (2019-2024) & (Kg)
- Table 40. APAC Teriparatide Acetate Sales by Region (2019-2024) & (Kg)
- Table 41. APAC Teriparatide Acetate Sales Market Share by Region (2019-2024)
- Table 42. APAC Teriparatide Acetate Revenue by Region (2019-2024) & (\$ Millions)
- Table 43. APAC Teriparatide Acetate Revenue Market Share by Region (2019-2024)
- Table 44. APAC Teriparatide Acetate Sales by Type (2019-2024) & (Kg)
- Table 45. APAC Teriparatide Acetate Sales by Application (2019-2024) & (Kg)
- Table 46. Europe Teriparatide Acetate Sales by Country (2019-2024) & (Kg)
- Table 47. Europe Teriparatide Acetate Sales Market Share by Country (2019-2024)
- Table 48. Europe Teriparatide Acetate Revenue by Country (2019-2024) & (\$ Millions)
- Table 49. Europe Teriparatide Acetate Revenue Market Share by Country (2019-2024)
- Table 50. Europe Teriparatide Acetate Sales by Type (2019-2024) & (Kg)
- Table 51. Europe Teriparatide Acetate Sales by Application (2019-2024) & (Kg)
- Table 52. Middle East & Africa Teriparatide Acetate Sales by Country (2019-2024) & (Kg)
- Table 53. Middle East & Africa Teriparatide Acetate Sales Market Share by Country (2019-2024)
- Table 54. Middle East & Africa Teriparatide Acetate Revenue by Country (2019-2024) & (\$ Millions)
- Table 55. Middle East & Africa Teriparatide Acetate Revenue Market Share by Country (2019-2024)



- Table 56. Middle East & Africa Teriparatide Acetate Sales by Type (2019-2024) & (Kg)
- Table 57. Middle East & Africa Teriparatide Acetate Sales by Application (2019-2024) & (Kg)
- Table 58. Key Market Drivers & Growth Opportunities of Teriparatide Acetate
- Table 59. Key Market Challenges & Risks of Teriparatide Acetate
- Table 60. Key Industry Trends of Teriparatide Acetate
- Table 61. Teriparatide Acetate Raw Material
- Table 62. Key Suppliers of Raw Materials
- Table 63. Teriparatide Acetate Distributors List
- Table 64. Teriparatide Acetate Customer List
- Table 65. Global Teriparatide Acetate Sales Forecast by Region (2025-2030) & (Kg)
- Table 66. Global Teriparatide Acetate Revenue Forecast by Region (2025-2030) & (\$ millions)
- Table 67. Americas Teriparatide Acetate Sales Forecast by Country (2025-2030) & (Kg)
- Table 68. Americas Teriparatide Acetate Revenue Forecast by Country (2025-2030) & (\$ millions)
- Table 69. APAC Teriparatide Acetate Sales Forecast by Region (2025-2030) & (Kg)
- Table 70. APAC Teriparatide Acetate Revenue Forecast by Region (2025-2030) & (\$ millions)
- Table 71. Europe Teriparatide Acetate Sales Forecast by Country (2025-2030) & (Kg)
- Table 72. Europe Teriparatide Acetate Revenue Forecast by Country (2025-2030) & (\$ millions)
- Table 73. Middle East & Africa Teriparatide Acetate Sales Forecast by Country (2025-2030) & (Kg)
- Table 74. Middle East & Africa Teriparatide Acetate Revenue Forecast by Country (2025-2030) & (\$ millions)
- Table 75. Global Teriparatide Acetate Sales Forecast by Type (2025-2030) & (Kg)
- Table 76. Global Teriparatide Acetate Revenue Forecast by Type (2025-2030) & (\$ Millions)
- Table 77. Global Teriparatide Acetate Sales Forecast by Application (2025-2030) & (Kg)
- Table 78. Global Teriparatide Acetate Revenue Forecast by Application (2025-2030) & (\$ Millions)
- Table 79. Adooq Bioscience Basic Information, Teriparatide Acetate Manufacturing Base, Sales Area and Its Competitors
- Table 80. Adooq Bioscience Teriparatide Acetate Product Portfolios and Specifications
- Table 81. Adooq Bioscience Teriparatide Acetate Sales (Kg), Revenue (\$ Million), Price (K USD/Kg) and Gross Margin (2019-2024)
- Table 82. Adoog Bioscience Main Business
- Table 83. Adoog Bioscience Latest Developments



Table 84. Biorbyt Basic Information, Teriparatide Acetate Manufacturing Base, Sales Area and Its Competitors

Table 85. Biorbyt Teriparatide Acetate Product Portfolios and Specifications

Table 86. Biorbyt Teriparatide Acetate Sales (Kg), Revenue (\$ Million), Price (K

USD/Kg) and Gross Margin (2019-2024)

Table 87. Biorbyt Main Business

Table 88. Biorbyt Latest Developments

Table 89. LifeSpan BioSciences Basic Information, Teriparatide Acetate Manufacturing

Base, Sales Area and Its Competitors

Table 90. LifeSpan BioSciences Teriparatide Acetate Product Portfolios and Specifications

Table 91. LifeSpan BioSciences Teriparatide Acetate Sales (Kg), Revenue (\$ Million),

Price (K USD/Kg) and Gross Margin (2019-2024)

Table 92. LifeSpan BioSciences Main Business

Table 93. LifeSpan BioSciences Latest Developments

Table 94. LKT Laboratories Basic Information, Teriparatide Acetate Manufacturing

Base, Sales Area and Its Competitors

Table 95. LKT Laboratories Teriparatide Acetate Product Portfolios and Specifications

Table 96. LKT Laboratories Teriparatide Acetate Sales (Kg), Revenue (\$ Million), Price (K USD/Kg) and Gross Margin (2019-2024)

Table 97. LKT Laboratories Main Business

Table 98. LKT Laboratories Latest Developments

Table 99. Selleck Chemicals Basic Information, Teriparatide Acetate Manufacturing

Base, Sales Area and Its Competitors

Table 100. Selleck Chemicals Teriparatide Acetate Product Portfolios and Specifications

Table 101. Selleck Chemicals Teriparatide Acetate Sales (Kg), Revenue (\$ Million),

Price (K USD/Kg) and Gross Margin (2019-2024)

Table 102. Selleck Chemicals Main Business

Table 103. Selleck Chemicals Latest Developments

Table 104. Biosynth Carbosynth Basic Information, Teriparatide Acetate Manufacturing

Base, Sales Area and Its Competitors

Table 105. Biosynth Carbosynth Teriparatide Acetate Product Portfolios and Specifications

Table 106. Biosynth Carbosynth Teriparatide Acetate Sales (Kg), Revenue (\$ Million),

Price (K USD/Kg) and Gross Margin (2019-2024)

Table 107. Biosynth Carbosynth Main Business

Table 108. Biosynth Carbosynth Latest Developments

Table 109. MuseChem Basic Information, Teriparatide Acetate Manufacturing Base,



Sales Area and Its Competitors

Table 110. MuseChem Teriparatide Acetate Product Portfolios and Specifications

Table 111. MuseChem Teriparatide Acetate Sales (Kg), Revenue (\$ Million), Price (K

USD/Kg) and Gross Margin (2019-2024)

Table 112. MuseChem Main Business

Table 113. MuseChem Latest Developments

Table 114. Bachem Basic Information, Teriparatide Acetate Manufacturing Base, Sales

Area and Its Competitors

Table 115. Bachem Teriparatide Acetate Product Portfolios and Specifications

Table 116. Bachem Teriparatide Acetate Sales (Kg), Revenue (\$ Million), Price (K

USD/Kg) and Gross Margin (2019-2024)

Table 117. Bachem Main Business

Table 118. Bachem Latest Developments

Table 119. APExBIO Technology Basic Information, Teriparatide Acetate Manufacturing

Base, Sales Area and Its Competitors

Table 120. APExBIO Technology Teriparatide Acetate Product Portfolios and

Specifications

Table 121. APExBIO Technology Teriparatide Acetate Sales (Kg), Revenue (\$ Million),

Price (K USD/Kg) and Gross Margin (2019-2024)

Table 122. APExBIO Technology Main Business

Table 123. APExBIO Technology Latest Developments

Table 124. HBCChem Basic Information, Teriparatide Acetate Manufacturing Base,

Sales Area and Its Competitors

Table 125. HBCChem Teriparatide Acetate Product Portfolios and Specifications

Table 126. HBCChem Teriparatide Acetate Sales (Kg), Revenue (\$ Million), Price (K

USD/Kg) and Gross Margin (2019-2024)

Table 127. HBCChem Main Business

Table 128. HBCChem Latest Developments

Table 129. J&K Scientific Basic Information, Teriparatide Acetate Manufacturing Base,

Sales Area and Its Competitors

Table 130. J&K Scientific Teriparatide Acetate Product Portfolios and Specifications

Table 131. J&K Scientific Teriparatide Acetate Sales (Kg), Revenue (\$ Million), Price (K

USD/Kg) and Gross Margin (2019-2024)

Table 132. J&K Scientific Main Business

Table 133. J&K Scientific Latest Developments



List Of Figures

LIST OF FIGURES

- Figure 1. Picture of Teriparatide Acetate
- Figure 2. Teriparatide Acetate Report Years Considered
- Figure 3. Research Objectives
- Figure 4. Research Methodology
- Figure 5. Research Process and Data Source
- Figure 6. Global Teriparatide Acetate Sales Growth Rate 2019-2030 (Kg)
- Figure 7. Global Teriparatide Acetate Revenue Growth Rate 2019-2030 (\$ Millions)
- Figure 8. Teriparatide Acetate Sales by Region (2019, 2023 & 2030) & (\$ Millions)
- Figure 9. Product Picture of Min Purity Less Than 98%
- Figure 10. Product Picture of Min Purity 98%-99%
- Figure 11. Product Picture of Min Purity More Than 99%
- Figure 12. Global Teriparatide Acetate Sales Market Share by Type in 2023
- Figure 13. Global Teriparatide Acetate Revenue Market Share by Type (2019-2024)
- Figure 14. Teriparatide Acetate Consumed in Research
- Figure 15. Global Teriparatide Acetate Market: Research (2019-2024) & (Kg)
- Figure 16. Teriparatide Acetate Consumed in Medical
- Figure 17. Global Teriparatide Acetate Market: Medical (2019-2024) & (Kg)
- Figure 18. Global Teriparatide Acetate Sales Market Share by Application (2023)
- Figure 19. Global Teriparatide Acetate Revenue Market Share by Application in 2023
- Figure 20. Teriparatide Acetate Sales Market by Company in 2023 (Kg)
- Figure 21. Global Teriparatide Acetate Sales Market Share by Company in 2023
- Figure 22. Teriparatide Acetate Revenue Market by Company in 2023 (\$ Million)
- Figure 23. Global Teriparatide Acetate Revenue Market Share by Company in 2023
- Figure 24. Global Teriparatide Acetate Sales Market Share by Geographic Region (2019-2024)
- Figure 25. Global Teriparatide Acetate Revenue Market Share by Geographic Region in 2023
- Figure 26. Americas Teriparatide Acetate Sales 2019-2024 (Kg)
- Figure 27. Americas Teriparatide Acetate Revenue 2019-2024 (\$ Millions)
- Figure 28. APAC Teriparatide Acetate Sales 2019-2024 (Kg)
- Figure 29. APAC Teriparatide Acetate Revenue 2019-2024 (\$ Millions)
- Figure 30. Europe Teriparatide Acetate Sales 2019-2024 (Kg)
- Figure 31. Europe Teriparatide Acetate Revenue 2019-2024 (\$ Millions)
- Figure 32. Middle East & Africa Teriparatide Acetate Sales 2019-2024 (Kg)
- Figure 33. Middle East & Africa Teriparatide Acetate Revenue 2019-2024 (\$ Millions)



- Figure 34. Americas Teriparatide Acetate Sales Market Share by Country in 2023
- Figure 35. Americas Teriparatide Acetate Revenue Market Share by Country in 2023
- Figure 36. Americas Teriparatide Acetate Sales Market Share by Type (2019-2024)
- Figure 37. Americas Teriparatide Acetate Sales Market Share by Application (2019-2024)
- Figure 38. United States Teriparatide Acetate Revenue Growth 2019-2024 (\$ Millions)
- Figure 39. Canada Teriparatide Acetate Revenue Growth 2019-2024 (\$ Millions)
- Figure 40. Mexico Teriparatide Acetate Revenue Growth 2019-2024 (\$ Millions)
- Figure 41. Brazil Teriparatide Acetate Revenue Growth 2019-2024 (\$ Millions)
- Figure 42. APAC Teriparatide Acetate Sales Market Share by Region in 2023
- Figure 43. APAC Teriparatide Acetate Revenue Market Share by Regions in 2023
- Figure 44. APAC Teriparatide Acetate Sales Market Share by Type (2019-2024)
- Figure 45. APAC Teriparatide Acetate Sales Market Share by Application (2019-2024)
- Figure 46. China Teriparatide Acetate Revenue Growth 2019-2024 (\$ Millions)
- Figure 47. Japan Teriparatide Acetate Revenue Growth 2019-2024 (\$ Millions)
- Figure 48. South Korea Teriparatide Acetate Revenue Growth 2019-2024 (\$ Millions)
- Figure 49. Southeast Asia Teriparatide Acetate Revenue Growth 2019-2024 (\$ Millions)
- Figure 50. India Teriparatide Acetate Revenue Growth 2019-2024 (\$ Millions)
- Figure 51. Australia Teriparatide Acetate Revenue Growth 2019-2024 (\$ Millions)
- Figure 52. China Taiwan Teriparatide Acetate Revenue Growth 2019-2024 (\$ Millions)
- Figure 53. Europe Teriparatide Acetate Sales Market Share by Country in 2023
- Figure 54. Europe Teriparatide Acetate Revenue Market Share by Country in 2023
- Figure 55. Europe Teriparatide Acetate Sales Market Share by Type (2019-2024)
- Figure 56. Europe Teriparatide Acetate Sales Market Share by Application (2019-2024)
- Figure 57. Germany Teriparatide Acetate Revenue Growth 2019-2024 (\$ Millions)
- Figure 58. France Teriparatide Acetate Revenue Growth 2019-2024 (\$ Millions)
- Figure 59. UK Teriparatide Acetate Revenue Growth 2019-2024 (\$ Millions)
- Figure 60. Italy Teriparatide Acetate Revenue Growth 2019-2024 (\$ Millions)
- Figure 61. Russia Teriparatide Acetate Revenue Growth 2019-2024 (\$ Millions)
- Figure 62. Middle East & Africa Teriparatide Acetate Sales Market Share by Country in 2023
- Figure 63. Middle East & Africa Teriparatide Acetate Revenue Market Share by Country in 2023
- Figure 64. Middle East & Africa Teriparatide Acetate Sales Market Share by Type (2019-2024)
- Figure 65. Middle East & Africa Teriparatide Acetate Sales Market Share by Application (2019-2024)
- Figure 66. Egypt Teriparatide Acetate Revenue Growth 2019-2024 (\$ Millions)
- Figure 67. South Africa Teriparatide Acetate Revenue Growth 2019-2024 (\$ Millions)



- Figure 68. Israel Teriparatide Acetate Revenue Growth 2019-2024 (\$ Millions)
- Figure 69. Turkey Teriparatide Acetate Revenue Growth 2019-2024 (\$ Millions)
- Figure 70. GCC Country Teriparatide Acetate Revenue Growth 2019-2024 (\$ Millions)
- Figure 71. Manufacturing Cost Structure Analysis of Teriparatide Acetate in 2023
- Figure 72. Manufacturing Process Analysis of Teriparatide Acetate
- Figure 73. Industry Chain Structure of Teriparatide Acetate
- Figure 74. Channels of Distribution
- Figure 75. Global Teriparatide Acetate Sales Market Forecast by Region (2025-2030)
- Figure 76. Global Teriparatide Acetate Revenue Market Share Forecast by Region (2025-2030)
- Figure 77. Global Teriparatide Acetate Sales Market Share Forecast by Type (2025-2030)
- Figure 78. Global Teriparatide Acetate Revenue Market Share Forecast by Type (2025-2030)
- Figure 79. Global Teriparatide Acetate Sales Market Share Forecast by Application (2025-2030)
- Figure 80. Global Teriparatide Acetate Revenue Market Share Forecast by Application (2025-2030)



I would like to order

Product name: Global Teriparatide Acetate Market Growth 2024-2030
Product link: https://marketpublishers.com/r/G4CF2BA8AD20EN.html

Price: US\$ 3,660.00 (Single User License / Electronic Delivery)

If you want to order Corporate License or Hard Copy, please, contact our Customer

Service:

info@marketpublishers.com

Payment

To pay by Credit Card (Visa, MasterCard, American Express, PayPal), please, click button on product page https://marketpublishers.com/r/G4CF2BA8AD20EN.html

To pay by Wire Transfer, please, fill in your contact details in the form below:

First name:		
Last name:		
Email:		
Company:		
Address:		
City:		
Zip code:		
Country:		
Tel:		
Fax:		
Your message:		
	**All fields are required	
	Custumer signature	

Please, note that by ordering from marketpublishers.com you are agreeing to our Terms & Conditions at https://marketpublishers.com/docs/terms.html

To place an order via fax simply print this form, fill in the information below and fax the completed form to +44 20 7900 3970