

# Global Ten Key Market Growth 2023-2029

https://marketpublishers.com/r/GDC1BF85D1FDEN.html

Date: November 2023

Pages: 116

Price: US\$ 3,660.00 (Single User License)

ID: GDC1BF85D1FDEN

### **Abstracts**

The report requires updating with new data and is sent in 48 hours after order is placed.

According to our LPI (LP Information) latest study, the global Ten Key market size was valued at US\$ million in 2022. With growing demand in downstream market, the Ten Key is forecast to a readjusted size of US\$ million by 2029 with a CAGR of % during review period.

The research report highlights the growth potential of the global Ten Key market. Ten Key are expected to show stable growth in the future market. However, product differentiation, reducing costs, and supply chain optimization remain crucial for the widespread adoption of Ten Key. Market players need to invest in research and development, forge strategic partnerships, and align their offerings with evolving consumer preferences to capitalize on the immense opportunities presented by the Ten Key market.

Number pads, also known as numeric keypads or numeric keypads, are input devices featuring a set of numerical keys arranged in a grid or as a horizontal row. These keypads typically include the numbers 0 through 9, arithmetic operators (+, -, \*, /), and sometimes additional function keys. Number pads serve various purposes and are commonly found on computer keyboards, standalone devices, and other equipment.

## Key Features:

The report on Ten Key market reflects various aspects and provide valuable insights into the industry.

Market Size and Growth: The research report provide an overview of the current size and growth of the Ten Key market. It may include historical data, market segmentation.



by Type (e.g., Wired Type, Wireless Type), and regional breakdowns.

Market Drivers and Challenges: The report can identify and analyse the factors driving the growth of the Ten Key market, such as government regulations, environmental concerns, technological advancements, and changing consumer preferences. It can also highlight the challenges faced by the industry, including infrastructure limitations, range anxiety, and high upfront costs.

Competitive Landscape: The research report provides analysis of the competitive landscape within the Ten Key market. It includes profiles of key players, their market share, strategies, and product offerings. The report can also highlight emerging players and their potential impact on the market.

Technological Developments: The research report can delve into the latest technological developments in the Ten Key industry. This include advancements in Ten Key technology, Ten Key new entrants, Ten Key new investment, and other innovations that are shaping the future of Ten Key.

Downstream Procumbent Preference: The report can shed light on customer procumbent behaviour and adoption trends in the Ten Key market. It includes factors influencing customer 'purchasing decisions, preferences for Ten Key product.

Government Policies and Incentives: The research report analyse the impact of government policies and incentives on the Ten Key market. This may include an assessment of regulatory frameworks, subsidies, tax incentives, and other measures aimed at promoting Ten Key market. The report also evaluates the effectiveness of these policies in driving market growth.

Environmental Impact and Sustainability: The research report assess the environmental impact and sustainability aspects of the Ten Key market.

Market Forecasts and Future Outlook: Based on the analysis conducted, the research report provide market forecasts and outlook for the Ten Key industry. This includes projections of market size, growth rates, regional trends, and predictions on technological advancements and policy developments.

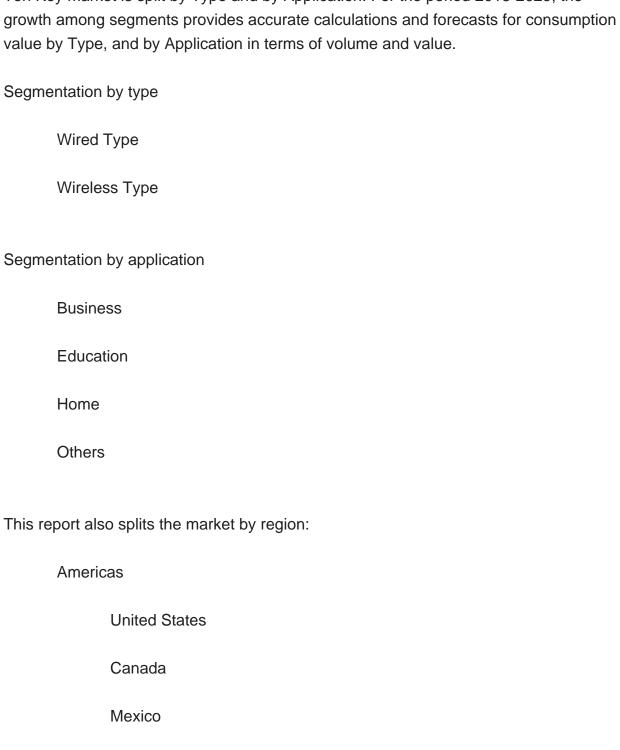
Recommendations and Opportunities: The report conclude with recommendations for industry stakeholders, policymakers, and investors. It highlights potential opportunities for market players to capitalize on emerging trends, overcome challenges, and



contribute to the growth and development of the Ten Key market.

Market Segmentation:

Ten Key market is split by Type and by Application. For the period 2018-2029, the



**APAC** 

Brazil



C	China
J	lapan
k	Korea
S	Southeast Asia
lı	ndia
A	Australia
Europe	
C	Germany
F	rance
L	JK
It	taly
F	Russia
Middle East & Africa	
E	Egypt
S	South Africa
ls	srael
Т	Turkey
C	GCC Countries

The below companies that are profiled have been selected based on inputs gathered



from primary experts and analyzing the company's coverage, product portfolio, its market penetration.

Lenovo
Microsoft
Sandberg A/S
Kensington (ACCO Brands)
Equip (Digital Data Communications GmbH)
Goldtouch
Techly
Trust
PORT Designs
ArgomTech
iKey
SANWA SUPPLY
Kanex
A4TECH

Key Questions Addressed in this Report

What is the 10-year outlook for the global Ten Key market?

What factors are driving Ten Key market growth, globally and by region?

Which technologies are poised for the fastest growth by market and region?



How do Ten Key market opportunities vary by end market size?

How does Ten Key break out type, application?



### **Contents**

The report requires updating with new data and is sent in 48 hours after order is placed.

According to our LPI (LP Information) latest study, the global Ten Key market size was valued at US\$ million in 2022. With growing demand in downstream market, the Ten Key is forecast to a readjusted size of US\$ million by 2029 with a CAGR of % during review period.

The research report highlights the growth potential of the global Ten Key market. Ten Key are expected to show stable growth in the future market. However, product differentiation, reducing costs, and supply chain optimization remain crucial for the widespread adoption of Ten Key. Market players need to invest in research and development, forge strategic partnerships, and align their offerings with evolving consumer preferences to capitalize on the immense opportunities presented by the Ten Key market.

Number pads, also known as numeric keypads or numeric keypads, are input devices featuring a set of numerical keys arranged in a grid or as a horizontal row. These keypads typically include the numbers 0 through 9, arithmetic operators (+, -, \*, /), and sometimes additional function keys. Number pads serve various purposes and are commonly found on computer keyboards, standalone devices, and other equipment.

#### Key Features:

The report on Ten Key market reflects various aspects and provide valuable insights into the industry.

Market Size and Growth: The research report provide an overview of the current size and growth of the Ten Key market. It may include historical data, market segmentation by Type (e.g., Wired Type, Wireless Type), and regional breakdowns.

Market Drivers and Challenges: The report can identify and analyse the factors driving the growth of the Ten Key market, such as government regulations, environmental concerns, technological advancements, and changing consumer preferences. It can also highlight the challenges faced by the industry, including infrastructure limitations, range anxiety, and high upfront costs.



Competitive Landscape: The research report provides analysis of the competitive landscape within the Ten Key market. It includes profiles of key players, their market share, strategies, and product offerings. The report can also highlight emerging players and their potential impact on the market.

Technological Developments: The research report can delve into the latest technological developments in the Ten Key industry. This include advancements in Ten Key technology, Ten Key new entrants, Ten Key new investment, and other innovations that are shaping the future of Ten Key.

Downstream Procumbent Preference: The report can shed light on customer procumbent behaviour and adoption trends in the Ten Key market. It includes factors influencing customer 'purchasing decisions, preferences for Ten Key product.

Government Policies and Incentives: The research report analyse the impact of government policies and incentives on the Ten Key market. This may include an assessment of regulatory frameworks, subsidies, tax incentives, and other measures aimed at promoting Ten Key market. The report also evaluates the effectiveness of these policies in driving market growth.

Environmental Impact and Sustainability: The research report assess the environmental impact and sustainability aspects of the Ten Key market.

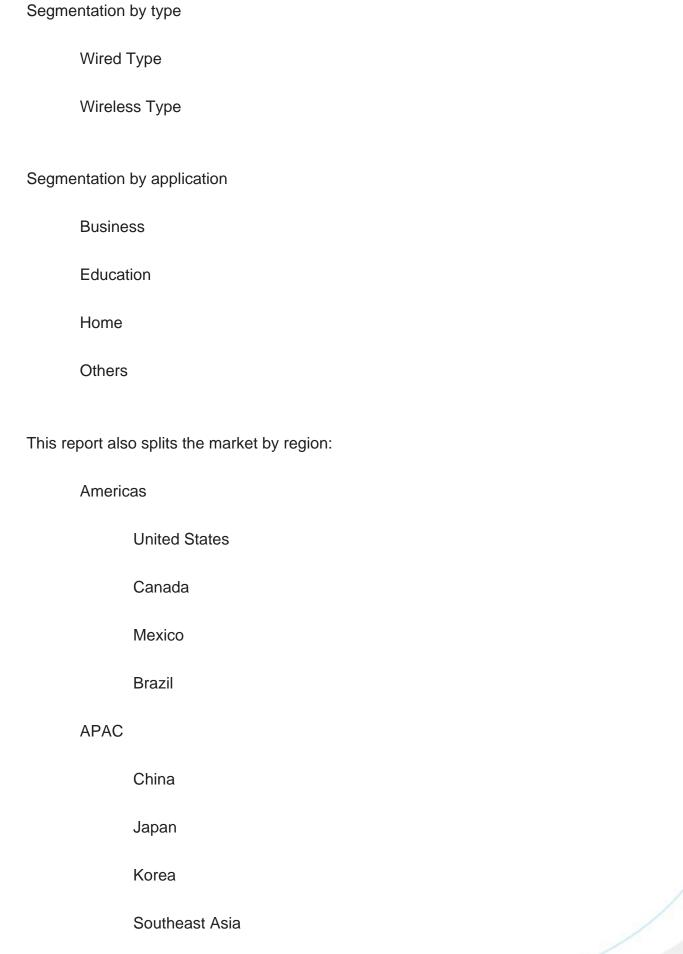
Market Forecasts and Future Outlook: Based on the analysis conducted, the research report provide market forecasts and outlook for the Ten Key industry. This includes projections of market size, growth rates, regional trends, and predictions on technological advancements and policy developments.

Recommendations and Opportunities: The report conclude with recommendations for industry stakeholders, policymakers, and investors. It highlights potential opportunities for market players to capitalize on emerging trends, overcome challenges, and contribute to the growth and development of the Ten Key market.


#### Market Segmentation:

Ten Key market is split by Type and by Application. For the period 2018-2029, the growth among segments provides accurate calculations and forecasts for consumption value by Type, and by Application in terms of volume and value.









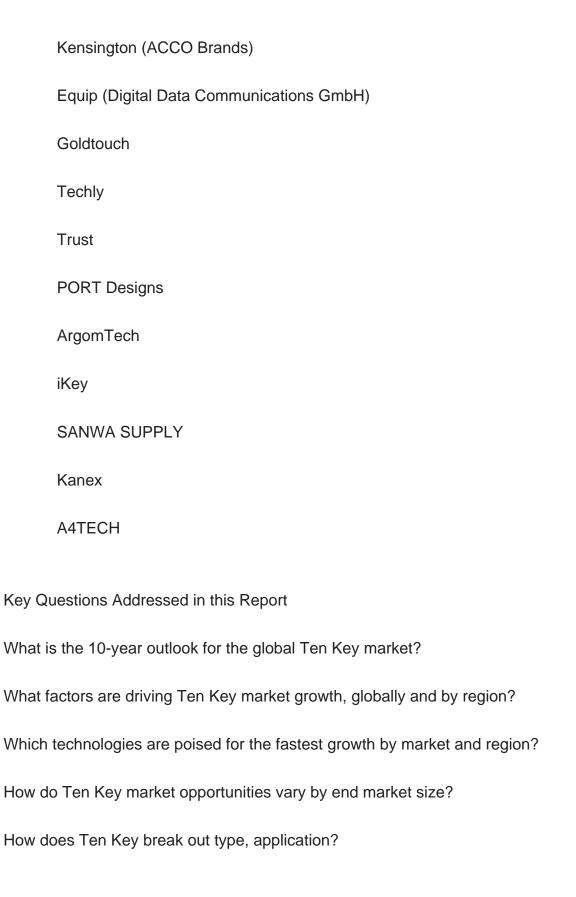
The below companies that are profiled have been selected based on inputs gathered from primary experts and analyzing the company's coverage, product portfolio, its market penetration.

Lenovo

Microsoft

Sandberg A/S







## **List Of Tables**

#### LIST OF TABLES

- Table 1. Ten Key Annual Sales CAGR by Geographic Region (2018, 2022 & 2029) & (\$ millions)
- Table 2. Ten Key Annual Sales CAGR by Country/Region (2018, 2022 & 2029) & (\$ millions)
- Table 3. Major Players of Wired Type
- Table 4. Major Players of Wireless Type
- Table 5. Global Ten Key Sales by Type (2018-2023) & (K Units)
- Table 6. Global Ten Key Sales Market Share by Type (2018-2023)
- Table 7. Global Ten Key Revenue by Type (2018-2023) & (\$ million)
- Table 8. Global Ten Key Revenue Market Share by Type (2018-2023)
- Table 9. Global Ten Key Sale Price by Type (2018-2023) & (US\$/Unit)
- Table 10. Global Ten Key Sales by Application (2018-2023) & (K Units)
- Table 11. Global Ten Key Sales Market Share by Application (2018-2023)
- Table 12. Global Ten Key Revenue by Application (2018-2023)
- Table 13. Global Ten Key Revenue Market Share by Application (2018-2023)
- Table 14. Global Ten Key Sale Price by Application (2018-2023) & (US\$/Unit)
- Table 15. Global Ten Key Sales by Company (2018-2023) & (K Units)
- Table 16. Global Ten Key Sales Market Share by Company (2018-2023)
- Table 17. Global Ten Key Revenue by Company (2018-2023) (\$ Millions)
- Table 18. Global Ten Key Revenue Market Share by Company (2018-2023)
- Table 19. Global Ten Key Sale Price by Company (2018-2023) & (US\$/Unit)
- Table 20. Key Manufacturers Ten Key Producing Area Distribution and Sales Area
- Table 21. Players Ten Key Products Offered
- Table 22. Ten Key Concentration Ratio (CR3, CR5 and CR10) & (2018-2023)
- Table 23. New Products and Potential Entrants
- Table 24. Mergers & Acquisitions, Expansion
- Table 25. Global Ten Key Sales by Geographic Region (2018-2023) & (K Units)
- Table 26. Global Ten Key Sales Market Share Geographic Region (2018-2023)
- Table 27. Global Ten Key Revenue by Geographic Region (2018-2023) & (\$ millions)
- Table 28. Global Ten Key Revenue Market Share by Geographic Region (2018-2023)
- Table 29. Global Ten Key Sales by Country/Region (2018-2023) & (K Units)
- Table 30. Global Ten Key Sales Market Share by Country/Region (2018-2023)
- Table 31. Global Ten Key Revenue by Country/Region (2018-2023) & (\$ millions)
- Table 32. Global Ten Key Revenue Market Share by Country/Region (2018-2023)
- Table 33. Americas Ten Key Sales by Country (2018-2023) & (K Units)



- Table 34. Americas Ten Key Sales Market Share by Country (2018-2023)
- Table 35. Americas Ten Key Revenue by Country (2018-2023) & (\$ Millions)
- Table 36. Americas Ten Key Revenue Market Share by Country (2018-2023)
- Table 37. Americas Ten Key Sales by Type (2018-2023) & (K Units)
- Table 38. Americas Ten Key Sales by Application (2018-2023) & (K Units)
- Table 39. APAC Ten Key Sales by Region (2018-2023) & (K Units)
- Table 40. APAC Ten Key Sales Market Share by Region (2018-2023)
- Table 41. APAC Ten Key Revenue by Region (2018-2023) & (\$ Millions)
- Table 42. APAC Ten Key Revenue Market Share by Region (2018-2023)
- Table 43. APAC Ten Key Sales by Type (2018-2023) & (K Units)
- Table 44. APAC Ten Key Sales by Application (2018-2023) & (K Units)
- Table 45. Europe Ten Key Sales by Country (2018-2023) & (K Units)
- Table 46. Europe Ten Key Sales Market Share by Country (2018-2023)
- Table 47. Europe Ten Key Revenue by Country (2018-2023) & (\$ Millions)
- Table 48. Europe Ten Key Revenue Market Share by Country (2018-2023)
- Table 49. Europe Ten Key Sales by Type (2018-2023) & (K Units)
- Table 50. Europe Ten Key Sales by Application (2018-2023) & (K Units)
- Table 51. Middle East & Africa Ten Key Sales by Country (2018-2023) & (K Units)
- Table 52. Middle East & Africa Ten Key Sales Market Share by Country (2018-2023)
- Table 53. Middle East & Africa Ten Key Revenue by Country (2018-2023) & (\$ Millions)
- Table 54. Middle East & Africa Ten Key Revenue Market Share by Country (2018-2023)
- Table 55. Middle East & Africa Ten Key Sales by Type (2018-2023) & (K Units)
- Table 56. Middle East & Africa Ten Key Sales by Application (2018-2023) & (K Units)
- Table 57. Key Market Drivers & Growth Opportunities of Ten Key
- Table 58. Key Market Challenges & Risks of Ten Key
- Table 59. Key Industry Trends of Ten Key
- Table 60. Ten Key Raw Material
- Table 61. Key Suppliers of Raw Materials
- Table 62. Ten Key Distributors List
- Table 63. Ten Key Customer List
- Table 64. Global Ten Key Sales Forecast by Region (2024-2029) & (K Units)
- Table 65. Global Ten Key Revenue Forecast by Region (2024-2029) & (\$ millions)
- Table 66. Americas Ten Key Sales Forecast by Country (2024-2029) & (K Units)
- Table 67. Americas Ten Key Revenue Forecast by Country (2024-2029) & (\$ millions)
- Table 68. APAC Ten Key Sales Forecast by Region (2024-2029) & (K Units)
- Table 69. APAC Ten Key Revenue Forecast by Region (2024-2029) & (\$ millions)
- Table 70. Europe Ten Key Sales Forecast by Country (2024-2029) & (K Units)
- Table 71. Europe Ten Key Revenue Forecast by Country (2024-2029) & (\$ millions)
- Table 72. Middle East & Africa Ten Key Sales Forecast by Country (2024-2029) & (K



#### Units)

- Table 73. Middle East & Africa Ten Key Revenue Forecast by Country (2024-2029) & (\$ millions)
- Table 74. Global Ten Key Sales Forecast by Type (2024-2029) & (K Units)
- Table 75. Global Ten Key Revenue Forecast by Type (2024-2029) & (\$ Millions)
- Table 76. Global Ten Key Sales Forecast by Application (2024-2029) & (K Units)
- Table 77. Global Ten Key Revenue Forecast by Application (2024-2029) & (\$ Millions)
- Table 78. Lenovo Basic Information, Ten Key Manufacturing Base, Sales Area and Its Competitors
- Table 79. Lenovo Ten Key Product Portfolios and Specifications
- Table 80. Lenovo Ten Key Sales (K Units), Revenue (\$ Million), Price (US\$/Unit) and Gross Margin (2018-2023)
- Table 81. Lenovo Main Business
- Table 82. Lenovo Latest Developments
- Table 83. Microsoft Basic Information, Ten Key Manufacturing Base, Sales Area and Its Competitors
- Table 84. Microsoft Ten Key Product Portfolios and Specifications
- Table 85. Microsoft Ten Key Sales (K Units), Revenue (\$ Million), Price (US\$/Unit) and Gross Margin (2018-2023)
- Table 86. Microsoft Main Business
- Table 87. Microsoft Latest Developments
- Table 88. Sandberg A/S Basic Information, Ten Key Manufacturing Base, Sales Area and Its Competitors
- Table 89. Sandberg A/S Ten Key Product Portfolios and Specifications
- Table 90. Sandberg A/S Ten Key Sales (K Units), Revenue (\$ Million), Price (US\$/Unit) and Gross Margin (2018-2023)
- Table 91. Sandberg A/S Main Business
- Table 92. Sandberg A/S Latest Developments
- Table 93. Kensington (ACCO Brands) Basic Information, Ten Key Manufacturing Base, Sales Area and Its Competitors
- Table 94. Kensington (ACCO Brands) Ten Key Product Portfolios and Specifications
- Table 95. Kensington (ACCO Brands) Ten Key Sales (K Units), Revenue (\$ Million),
- Price (US\$/Unit) and Gross Margin (2018-2023)
- Table 96. Kensington (ACCO Brands) Main Business
- Table 97. Kensington (ACCO Brands) Latest Developments
- Table 98. Equip (Digital Data Communications GmbH) Basic Information, Ten Key
- Manufacturing Base, Sales Area and Its Competitors
- Table 99. Equip (Digital Data Communications GmbH) Ten Key Product Portfolios and Specifications



Table 100. Equip (Digital Data Communications GmbH) Ten Key Sales (K Units),

Revenue (\$ Million), Price (US\$/Unit) and Gross Margin (2018-2023)

Table 101. Equip (Digital Data Communications GmbH) Main Business

Table 102. Equip (Digital Data Communications GmbH) Latest Developments

Table 103. Goldtouch Basic Information, Ten Key Manufacturing Base, Sales Area and Its Competitors

Table 104. Goldtouch Ten Key Product Portfolios and Specifications

Table 105. Goldtouch Ten Key Sales (K Units), Revenue (\$ Million), Price (US\$/Unit) and Gross Margin (2018-2023)

Table 106. Goldtouch Main Business

Table 107. Goldtouch Latest Developments

Table 108. Techly Basic Information, Ten Key Manufacturing Base, Sales Area and Its Competitors

Table 109. Techly Ten Key Product Portfolios and Specifications

Table 110. Techly Ten Key Sales (K Units), Revenue (\$ Million), Price (US\$/Unit) and Gross Margin (2018-2023)

Table 111. Techly Main Business

Table 112. Techly Latest Developments

Table 113. Trust Basic Information, Ten Key Manufacturing Base, Sales Area and Its Competitors

Table 114. Trust Ten Key Product Portfolios and Specifications

Table 115. Trust Ten Key Sales (K Units), Revenue (\$ Million), Price (US\$/Unit) and Gross Margin (2018-2023)

Table 116. Trust Main Business

Table 117. Trust Latest Developments

Table 118. PORT Designs Basic Information, Ten Key Manufacturing Base, Sales Area and Its Competitors

Table 119. PORT Designs Ten Key Product Portfolios and Specifications

Table 120. PORT Designs Ten Key Sales (K Units), Revenue (\$ Million), Price

(US\$/Unit) and Gross Margin (2018-2023)

Table 121. PORT Designs Main Business

Table 122. PORT Designs Latest Developments

Table 123. ArgomTech Basic Information, Ten Key Manufacturing Base, Sales Area and Its Competitors

Table 124. ArgomTech Ten Key Product Portfolios and Specifications

Table 125. ArgomTech Ten Key Sales (K Units), Revenue (\$ Million), Price (US\$/Unit) and Gross Margin (2018-2023)

Table 126. ArgomTech Main Business

Table 127. ArgomTech Latest Developments



Table 128. iKey Basic Information, Ten Key Manufacturing Base, Sales Area and Its Competitors

Table 129. iKey Ten Key Product Portfolios and Specifications

Table 130. iKey Ten Key Sales (K Units), Revenue (\$ Million), Price (US\$/Unit) and Gross Margin (2018-2023)

Table 131. iKey Main Business

Table 132. iKey Latest Developments

Table 133. SANWA SUPPLY Basic Information, Ten Key Manufacturing Base, Sales Area and Its Competitors

Table 134. SANWA SUPPLY Ten Key Product Portfolios and Specifications

Table 135. SANWA SUPPLY Ten Key Sales (K Units), Revenue (\$ Million), Price

(US\$/Unit) and Gross Margin (2018-2023)

Table 136. SANWA SUPPLY Main Business

Table 137. SANWA SUPPLY Latest Developments

Table 138. Kanex Basic Information, Ten Key Manufacturing Base, Sales Area and Its Competitors

Table 139. Kanex Ten Key Product Portfolios and Specifications

Table 140. Kanex Ten Key Sales (K Units), Revenue (\$ Million), Price (US\$/Unit) and Gross Margin (2018-2023)

Table 141. Kanex Main Business

Table 142. Kanex Latest Developments

Table 143. A4TECH Basic Information, Ten Key Manufacturing Base, Sales Area and Its Competitors

Table 144. A4TECH Ten Key Product Portfolios and Specifications

Table 145. A4TECH Ten Key Sales (K Units), Revenue (\$ Million), Price (US\$/Unit) and Gross Margin (2018-2023)

Table 146. A4TECH Main Business

Table 147. A4TECH Latest Developments



## **List Of Figures**

#### LIST OF FIGURES

- Figure 1. Picture of Ten Key
- Figure 2. Ten Key Report Years Considered
- Figure 3. Research Objectives
- Figure 4. Research Methodology
- Figure 5. Research Process and Data Source
- Figure 6. Global Ten Key Sales Growth Rate 2018-2029 (K Units)
- Figure 7. Global Ten Key Revenue Growth Rate 2018-2029 (\$ Millions)
- Figure 8. Ten Key Sales by Region (2018, 2022 & 2029) & (\$ Millions)
- Figure 9. Product Picture of Wired Type
- Figure 10. Product Picture of Wireless Type
- Figure 11. Global Ten Key Sales Market Share by Type in 2022
- Figure 12. Global Ten Key Revenue Market Share by Type (2018-2023)
- Figure 13. Ten Key Consumed in Business
- Figure 14. Global Ten Key Market: Business (2018-2023) & (K Units)
- Figure 15. Ten Key Consumed in Education
- Figure 16. Global Ten Key Market: Education (2018-2023) & (K Units)
- Figure 17. Ten Key Consumed in Home
- Figure 18. Global Ten Key Market: Home (2018-2023) & (K Units)
- Figure 19. Ten Key Consumed in Others
- Figure 20. Global Ten Key Market: Others (2018-2023) & (K Units)
- Figure 21. Global Ten Key Sales Market Share by Application (2022)
- Figure 22. Global Ten Key Revenue Market Share by Application in 2022
- Figure 23. Ten Key Sales Market by Company in 2022 (K Units)
- Figure 24. Global Ten Key Sales Market Share by Company in 2022
- Figure 25. Ten Key Revenue Market by Company in 2022 (\$ Million)
- Figure 26. Global Ten Key Revenue Market Share by Company in 2022
- Figure 27. Global Ten Key Sales Market Share by Geographic Region (2018-2023)
- Figure 28. Global Ten Key Revenue Market Share by Geographic Region in 2022
- Figure 29. Americas Ten Key Sales 2018-2023 (K Units)
- Figure 30. Americas Ten Key Revenue 2018-2023 (\$ Millions)
- Figure 31. APAC Ten Key Sales 2018-2023 (K Units)
- Figure 32. APAC Ten Key Revenue 2018-2023 (\$ Millions)
- Figure 33. Europe Ten Key Sales 2018-2023 (K Units)
- Figure 34. Europe Ten Key Revenue 2018-2023 (\$ Millions)
- Figure 35. Middle East & Africa Ten Key Sales 2018-2023 (K Units)



- Figure 36. Middle East & Africa Ten Key Revenue 2018-2023 (\$ Millions)
- Figure 37. Americas Ten Key Sales Market Share by Country in 2022
- Figure 38. Americas Ten Key Revenue Market Share by Country in 2022
- Figure 39. Americas Ten Key Sales Market Share by Type (2018-2023)
- Figure 40. Americas Ten Key Sales Market Share by Application (2018-2023)
- Figure 41. United States Ten Key Revenue Growth 2018-2023 (\$ Millions)
- Figure 42. Canada Ten Key Revenue Growth 2018-2023 (\$ Millions)
- Figure 43. Mexico Ten Key Revenue Growth 2018-2023 (\$ Millions)
- Figure 44. Brazil Ten Key Revenue Growth 2018-2023 (\$ Millions)
- Figure 45. APAC Ten Key Sales Market Share by Region in 2022
- Figure 46. APAC Ten Key Revenue Market Share by Regions in 2022
- Figure 47. APAC Ten Key Sales Market Share by Type (2018-2023)
- Figure 48. APAC Ten Key Sales Market Share by Application (2018-2023)
- Figure 49. China Ten Key Revenue Growth 2018-2023 (\$ Millions)
- Figure 50. Japan Ten Key Revenue Growth 2018-2023 (\$ Millions)
- Figure 51. South Korea Ten Key Revenue Growth 2018-2023 (\$ Millions)
- Figure 52. Southeast Asia Ten Key Revenue Growth 2018-2023 (\$ Millions)
- Figure 53. India Ten Key Revenue Growth 2018-2023 (\$ Millions)
- Figure 54. Australia Ten Key Revenue Growth 2018-2023 (\$ Millions)
- Figure 55. China Taiwan Ten Key Revenue Growth 2018-2023 (\$ Millions)
- Figure 56. Europe Ten Key Sales Market Share by Country in 2022
- Figure 57. Europe Ten Key Revenue Market Share by Country in 2022
- Figure 58. Europe Ten Key Sales Market Share by Type (2018-2023)
- Figure 59. Europe Ten Key Sales Market Share by Application (2018-2023)
- Figure 60. Germany Ten Key Revenue Growth 2018-2023 (\$ Millions)
- Figure 61. France Ten Key Revenue Growth 2018-2023 (\$ Millions)
- Figure 62. UK Ten Key Revenue Growth 2018-2023 (\$ Millions)
- Figure 63. Italy Ten Key Revenue Growth 2018-2023 (\$ Millions)
- Figure 64. Russia Ten Key Revenue Growth 2018-2023 (\$ Millions)
- Figure 65. Middle East & Africa Ten Key Sales Market Share by Country in 2022
- Figure 66. Middle East & Africa Ten Key Revenue Market Share by Country in 2022
- Figure 67. Middle East & Africa Ten Key Sales Market Share by Type (2018-2023)
- Figure 68. Middle East & Africa Ten Key Sales Market Share by Application (2018-2023)
- Figure 69. Egypt Ten Key Revenue Growth 2018-2023 (\$ Millions)
- Figure 70. South Africa Ten Key Revenue Growth 2018-2023 (\$ Millions)
- Figure 71. Israel Ten Key Revenue Growth 2018-2023 (\$ Millions)
- Figure 72. Turkey Ten Key Revenue Growth 2018-2023 (\$ Millions)
- Figure 73. GCC Country Ten Key Revenue Growth 2018-2023 (\$ Millions)



- Figure 74. Manufacturing Cost Structure Analysis of Ten Key in 2022
- Figure 75. Manufacturing Process Analysis of Ten Key
- Figure 76. Industry Chain Structure of Ten Key
- Figure 77. Channels of Distribution
- Figure 78. Global Ten Key Sales Market Forecast by Region (2024-2029)
- Figure 79. Global Ten Key Revenue Market Share Forecast by Region (2024-2029)
- Figure 80. Global Ten Key Sales Market Share Forecast by Type (2024-2029)
- Figure 81. Global Ten Key Revenue Market Share Forecast by Type (2024-2029)
- Figure 82. Global Ten Key Sales Market Share Forecast by Application (2024-2029)
- Figure 83. Global Ten Key Revenue Market Share Forecast by Application (2024-2029)



#### I would like to order

Product name: Global Ten Key Market Growth 2023-2029

Product link: <a href="https://marketpublishers.com/r/GDC1BF85D1FDEN.html">https://marketpublishers.com/r/GDC1BF85D1FDEN.html</a>

Price: US\$ 3,660.00 (Single User License / Electronic Delivery)

If you want to order Corporate License or Hard Copy, please, contact our Customer

Service:

info@marketpublishers.com

## **Payment**

First name:

To pay by Credit Card (Visa, MasterCard, American Express, PayPal), please, click button on product page <a href="https://marketpublishers.com/r/GDC1BF85D1FDEN.html">https://marketpublishers.com/r/GDC1BF85D1FDEN.html</a>

To pay by Wire Transfer, please, fill in your contact details in the form below:

Last name:	
Email:	
Company:	
Address:	
City:	
Zip code:	
Country:	
Tel:	
Fax:	
Your message:	
	**All fields are required
	Custumer signature

Please, note that by ordering from marketpublishers.com you are agreeing to our Terms & Conditions at <a href="https://marketpublishers.com/docs/terms.html">https://marketpublishers.com/docs/terms.html</a>

To place an order via fax simply print this form, fill in the information below and fax the completed form to +44 20 7900 3970