

Global Temporary Spacer For Knee Joint Market Growth 2023-2029

https://marketpublishers.com/r/G4F4952742C5EN.html

Date: November 2023

Pages: 118

Price: US\$ 3,660.00 (Single User License)

ID: G4F4952742C5EN

Abstracts

The report requires updating with new data and is sent in 48 hours after order is placed.

According to our LPI (LP Information) latest study, the global Temporary Spacer For Knee Joint market size was valued at US\$ million in 2022. With growing demand in downstream market, the Temporary Spacer For Knee Joint is forecast to a readjusted size of US\$ million by 2029 with a CAGR of % during review period.

The research report highlights the growth potential of the global Temporary Spacer For Knee Joint market. Temporary Spacer For Knee Joint are expected to show stable growth in the future market. However, product differentiation, reducing costs, and supply chain optimization remain crucial for the widespread adoption of Temporary Spacer For Knee Joint. Market players need to invest in research and development, forge strategic partnerships, and align their offerings with evolving consumer preferences to capitalize on the immense opportunities presented by the Temporary Spacer For Knee Joint market.

Key Features:

The report on Temporary Spacer For Knee Joint market reflects various aspects and provide valuable insights into the industry.

Market Size and Growth: The research report provide an overview of the current size and growth of the Temporary Spacer For Knee Joint market. It may include historical data, market segmentation by Type (e.g., Prefabricated, Homemade Type), and regional breakdowns.



Market Drivers and Challenges: The report can identify and analyse the factors driving the growth of the Temporary Spacer For Knee Joint market, such as government regulations, environmental concerns, technological advancements, and changing consumer preferences. It can also highlight the challenges faced by the industry, including infrastructure limitations, range anxiety, and high upfront costs.

Competitive Landscape: The research report provides analysis of the competitive landscape within the Temporary Spacer For Knee Joint market. It includes profiles of key players, their market share, strategies, and product offerings. The report can also highlight emerging players and their potential impact on the market.

Technological Developments: The research report can delve into the latest technological developments in the Temporary Spacer For Knee Joint industry. This include advancements in Temporary Spacer For Knee Joint technology, Temporary Spacer For Knee Joint new entrants, Temporary Spacer For Knee Joint new investment, and other innovations that are shaping the future of Temporary Spacer For Knee Joint.

Downstream Procumbent Preference: The report can shed light on customer procumbent behaviour and adoption trends in the Temporary Spacer For Knee Joint market. It includes factors influencing customer ' purchasing decisions, preferences for Temporary Spacer For Knee Joint product.

Government Policies and Incentives: The research report analyse the impact of government policies and incentives on the Temporary Spacer For Knee Joint market. This may include an assessment of regulatory frameworks, subsidies, tax incentives, and other measures aimed at promoting Temporary Spacer For Knee Joint market. The report also evaluates the effectiveness of these policies in driving market growth.

Environmental Impact and Sustainability: The research report assess the environmental impact and sustainability aspects of the Temporary Spacer For Knee Joint market.

Market Forecasts and Future Outlook: Based on the analysis conducted, the research report provide market forecasts and outlook for the Temporary Spacer For Knee Joint industry. This includes projections of market size, growth rates, regional trends, and predictions on technological advancements and policy developments.

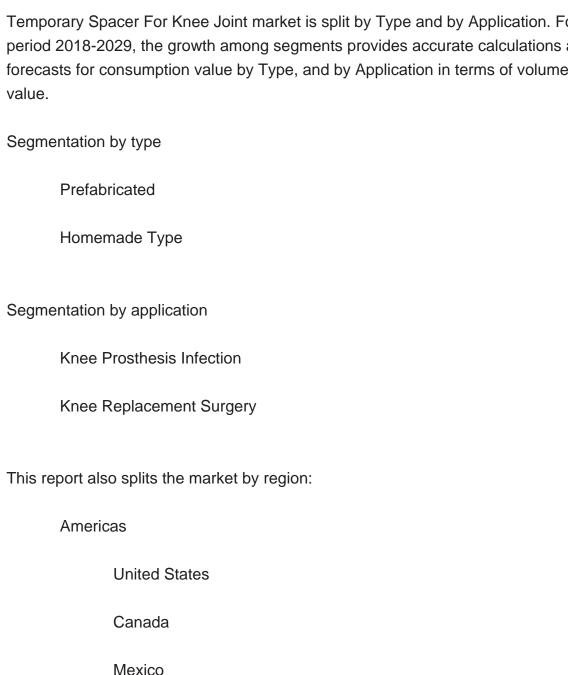
Recommendations and Opportunities: The report conclude with recommendations for industry stakeholders, policymakers, and investors. It highlights potential opportunities



for market players to capitalize on emerging trends, overcome challenges, and contribute to the growth and development of the Temporary Spacer For Knee Joint market.

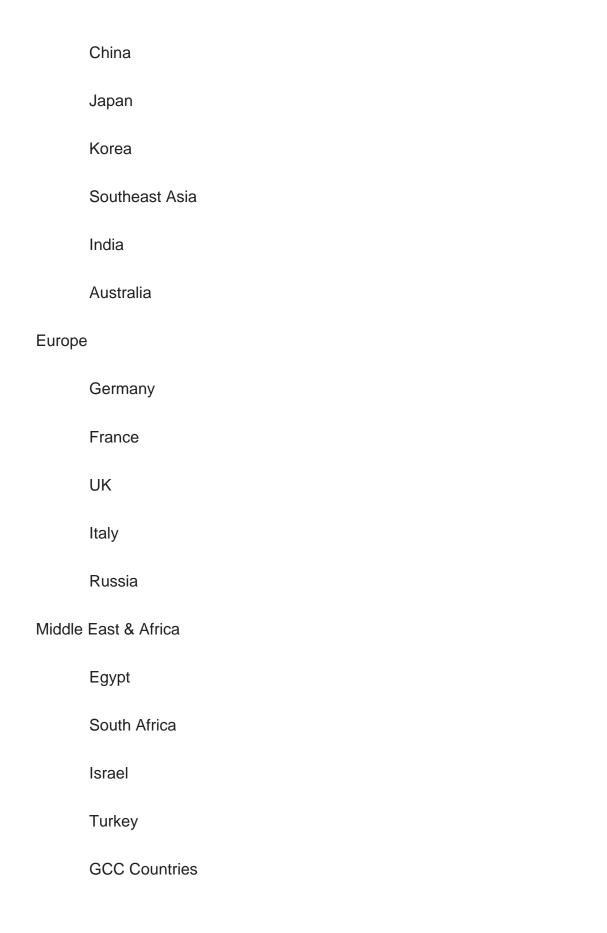
Market Segmentation:

Temporary Spacer For Knee Joint market is split by Type and by Application. For the period 2018-2029, the growth among segments provides accurate calculations and forecasts for consumption value by Type, and by Application in terms of volume and



Brazil





The below companies that are profiled have been selected based on inputs gathered from primary experts and analyzing the company's coverage, product portfolio, its



market penetration.		
Tecre		
ORMED GRUP MED?CAL		
Surgival		
Waldemar Link		
Synimed Synergie Ing?nierie M?dicale		
G-21		
Ortho Development		
Biomet		
Exactech		
Aditi Corporation		
Key Questions Addressed in this Report		
What is the 10-year outlook for the global Temporary Spacer For Knee Joint market?		
What factors are driving Temporary Spacer For Knee Joint market growth, globally and by region?		
Which technologies are poised for the fastest growth by market and region?		
How do Temporary Spacer For Knee Joint market opportunities vary by end market size?		
How does Temporary Spacer For Knee Joint break out type, application?		



Contents

The report requires updating with new data and is sent in 48 hours after order is placed.

According to our LPI (LP Information) latest study, the global Temporary Spacer For Knee Joint market size was valued at US\$ million in 2022. With growing demand in downstream market, the Temporary Spacer For Knee Joint is forecast to a readjusted size of US\$ million by 2029 with a CAGR of % during review period.

The research report highlights the growth potential of the global Temporary Spacer For Knee Joint market. Temporary Spacer For Knee Joint are expected to show stable growth in the future market. However, product differentiation, reducing costs, and supply chain optimization remain crucial for the widespread adoption of Temporary Spacer For Knee Joint. Market players need to invest in research and development, forge strategic partnerships, and align their offerings with evolving consumer preferences to capitalize on the immense opportunities presented by the Temporary Spacer For Knee Joint market.

Key Features:

The report on Temporary Spacer For Knee Joint market reflects various aspects and provide valuable insights into the industry.

Market Size and Growth: The research report provide an overview of the current size and growth of the Temporary Spacer For Knee Joint market. It may include historical data, market segmentation by Type (e.g., Prefabricated, Homemade Type), and regional breakdowns.

Market Drivers and Challenges: The report can identify and analyse the factors driving the growth of the Temporary Spacer For Knee Joint market, such as government regulations, environmental concerns, technological advancements, and changing consumer preferences. It can also highlight the challenges faced by the industry, including infrastructure limitations, range anxiety, and high upfront costs.

Competitive Landscape: The research report provides analysis of the competitive landscape within the Temporary Spacer For Knee Joint market. It includes profiles of key players, their market share, strategies, and product offerings. The report can also highlight emerging players and their potential impact on the market.



Technological Developments: The research report can delve into the latest technological developments in the Temporary Spacer For Knee Joint industry. This include advancements in Temporary Spacer For Knee Joint technology, Temporary Spacer For Knee Joint new entrants, Temporary Spacer For Knee Joint new investment, and other innovations that are shaping the future of Temporary Spacer For Knee Joint.

Downstream Procumbent Preference: The report can shed light on customer procumbent behaviour and adoption trends in the Temporary Spacer For Knee Joint market. It includes factors influencing customer 'purchasing decisions, preferences for Temporary Spacer For Knee Joint product.

Government Policies and Incentives: The research report analyse the impact of government policies and incentives on the Temporary Spacer For Knee Joint market. This may include an assessment of regulatory frameworks, subsidies, tax incentives, and other measures aimed at promoting Temporary Spacer For Knee Joint market. The report also evaluates the effectiveness of these policies in driving market growth.

Environmental Impact and Sustainability: The research report assess the environmental impact and sustainability aspects of the Temporary Spacer For Knee Joint market.

Market Forecasts and Future Outlook: Based on the analysis conducted, the research report provide market forecasts and outlook for the Temporary Spacer For Knee Joint industry. This includes projections of market size, growth rates, regional trends, and predictions on technological advancements and policy developments.

Recommendations and Opportunities: The report conclude with recommendations for industry stakeholders, policymakers, and investors. It highlights potential opportunities for market players to capitalize on emerging trends, overcome challenges, and contribute to the growth and development of the Temporary Spacer For Knee Joint market.

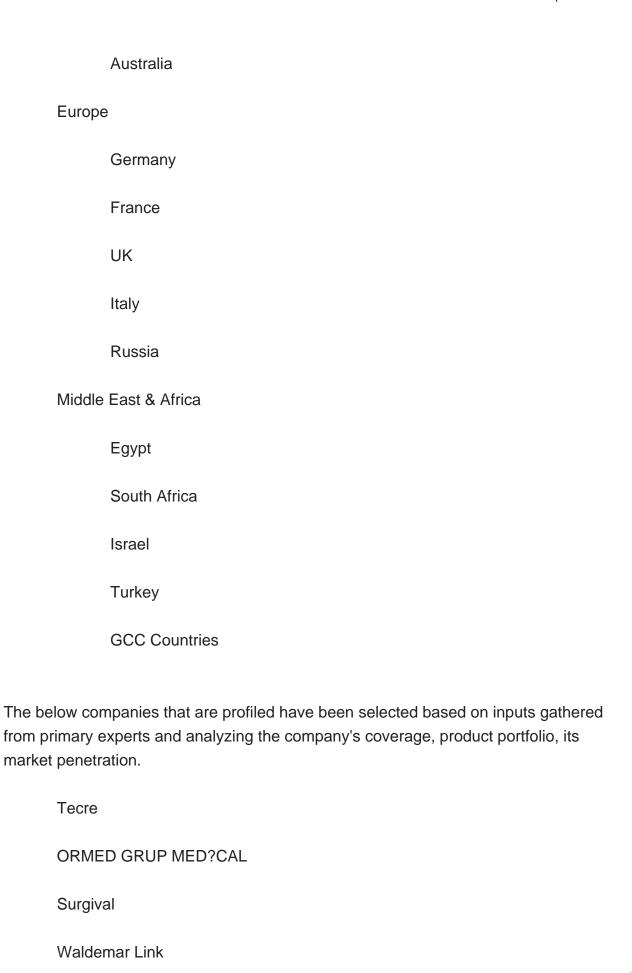
Market Segmentation:

Temporary Spacer For Knee Joint market is split by Type and by Application. For the period 2018-2029, the growth among segments provides accurate calculations and forecasts for consumption value by Type, and by Application in terms of volume and value.



Segmentation by type		
Prefal	bricated	
Home	emade Type	
Segmentation by application		
Knee Prosthesis Infection		
Knee Replacement Surgery		
This report also splits the market by region:		
Ameri	icas	
	United States	
	Canada	
	Mexico	
	Brazil	
APAC		
	China	
	Japan	
	Korea	
	Southeast Asia	
	India	







size?

Synimed Synergie Ing?nierie M?dicale

G-21
Ortho Development
Biomet
Exactech
Aditi Corporation
Key Questions Addressed in this Report
What is the 10-year outlook for the global Temporary Spacer For Knee Joint market?
What factors are driving Temporary Spacer For Knee Joint market growth, globally and by region?
Which technologies are poised for the fastest growth by market and region?

How do Temporary Spacer For Knee Joint market opportunities vary by end market

How does Temporary Spacer For Knee Joint break out type, application?



List Of Tables

LIST OF TABLES

- Table 1. Temporary Spacer For Knee Joint Annual Sales CAGR by Geographic Region (2018, 2022 & 2029) & (\$ millions)
- Table 2. Temporary Spacer For Knee Joint Annual Sales CAGR by Country/Region (2018, 2022 & 2029) & (\$ millions)
- Table 3. Major Players of Prefabricated
- Table 4. Major Players of Homemade Type
- Table 5. Global Temporary Spacer For Knee Joint Sales by Type (2018-2023) & (K Units)
- Table 6. Global Temporary Spacer For Knee Joint Sales Market Share by Type (2018-2023)
- Table 7. Global Temporary Spacer For Knee Joint Revenue by Type (2018-2023) & (\$ million)
- Table 8. Global Temporary Spacer For Knee Joint Revenue Market Share by Type (2018-2023)
- Table 9. Global Temporary Spacer For Knee Joint Sale Price by Type (2018-2023) & (US\$/Unit)
- Table 10. Global Temporary Spacer For Knee Joint Sales by Application (2018-2023) & (K Units)
- Table 11. Global Temporary Spacer For Knee Joint Sales Market Share by Application (2018-2023)
- Table 12. Global Temporary Spacer For Knee Joint Revenue by Application (2018-2023)
- Table 13. Global Temporary Spacer For Knee Joint Revenue Market Share by Application (2018-2023)
- Table 14. Global Temporary Spacer For Knee Joint Sale Price by Application (2018-2023) & (US\$/Unit)
- Table 15. Global Temporary Spacer For Knee Joint Sales by Company (2018-2023) & (K Units)
- Table 16. Global Temporary Spacer For Knee Joint Sales Market Share by Company (2018-2023)
- Table 17. Global Temporary Spacer For Knee Joint Revenue by Company (2018-2023) (\$ Millions)
- Table 18. Global Temporary Spacer For Knee Joint Revenue Market Share by Company (2018-2023)
- Table 19. Global Temporary Spacer For Knee Joint Sale Price by Company



(2018-2023) & (US\$/Unit)

Table 20. Key Manufacturers Temporary Spacer For Knee Joint Producing Area Distribution and Sales Area

Table 21. Players Temporary Spacer For Knee Joint Products Offered

Table 22. Temporary Spacer For Knee Joint Concentration Ratio (CR3, CR5 and CR10) & (2018-2023)

Table 23. New Products and Potential Entrants

Table 24. Mergers & Acquisitions, Expansion

Table 25. Global Temporary Spacer For Knee Joint Sales by Geographic Region (2018-2023) & (K Units)

Table 26. Global Temporary Spacer For Knee Joint Sales Market Share Geographic Region (2018-2023)

Table 27. Global Temporary Spacer For Knee Joint Revenue by Geographic Region (2018-2023) & (\$ millions)

Table 28. Global Temporary Spacer For Knee Joint Revenue Market Share by Geographic Region (2018-2023)

Table 29. Global Temporary Spacer For Knee Joint Sales by Country/Region (2018-2023) & (K Units)

Table 30. Global Temporary Spacer For Knee Joint Sales Market Share by Country/Region (2018-2023)

Table 31. Global Temporary Spacer For Knee Joint Revenue by Country/Region (2018-2023) & (\$ millions)

Table 32. Global Temporary Spacer For Knee Joint Revenue Market Share by Country/Region (2018-2023)

Table 33. Americas Temporary Spacer For Knee Joint Sales by Country (2018-2023) & (K Units)

Table 34. Americas Temporary Spacer For Knee Joint Sales Market Share by Country (2018-2023)

Table 35. Americas Temporary Spacer For Knee Joint Revenue by Country (2018-2023) & (\$ Millions)

Table 36. Americas Temporary Spacer For Knee Joint Revenue Market Share by Country (2018-2023)

Table 37. Americas Temporary Spacer For Knee Joint Sales by Type (2018-2023) & (K Units)

Table 38. Americas Temporary Spacer For Knee Joint Sales by Application (2018-2023) & (K Units)

Table 39. APAC Temporary Spacer For Knee Joint Sales by Region (2018-2023) & (K Units)

Table 40. APAC Temporary Spacer For Knee Joint Sales Market Share by Region



(2018-2023)

Table 41. APAC Temporary Spacer For Knee Joint Revenue by Region (2018-2023) & (\$ Millions)

Table 42. APAC Temporary Spacer For Knee Joint Revenue Market Share by Region (2018-2023)

Table 43. APAC Temporary Spacer For Knee Joint Sales by Type (2018-2023) & (K Units)

Table 44. APAC Temporary Spacer For Knee Joint Sales by Application (2018-2023) & (K Units)

Table 45. Europe Temporary Spacer For Knee Joint Sales by Country (2018-2023) & (K Units)

Table 46. Europe Temporary Spacer For Knee Joint Sales Market Share by Country (2018-2023)

Table 47. Europe Temporary Spacer For Knee Joint Revenue by Country (2018-2023) & (\$ Millions)

Table 48. Europe Temporary Spacer For Knee Joint Revenue Market Share by Country (2018-2023)

Table 49. Europe Temporary Spacer For Knee Joint Sales by Type (2018-2023) & (K Units)

Table 50. Europe Temporary Spacer For Knee Joint Sales by Application (2018-2023) & (K Units)

Table 51. Middle East & Africa Temporary Spacer For Knee Joint Sales by Country (2018-2023) & (K Units)

Table 52. Middle East & Africa Temporary Spacer For Knee Joint Sales Market Share by Country (2018-2023)

Table 53. Middle East & Africa Temporary Spacer For Knee Joint Revenue by Country (2018-2023) & (\$ Millions)

Table 54. Middle East & Africa Temporary Spacer For Knee Joint Revenue Market Share by Country (2018-2023)

Table 55. Middle East & Africa Temporary Spacer For Knee Joint Sales by Type (2018-2023) & (K Units)

Table 56. Middle East & Africa Temporary Spacer For Knee Joint Sales by Application (2018-2023) & (K Units)

Table 57. Key Market Drivers & Growth Opportunities of Temporary Spacer For Knee Joint

Table 58. Key Market Challenges & Risks of Temporary Spacer For Knee Joint

Table 59. Key Industry Trends of Temporary Spacer For Knee Joint

Table 60. Temporary Spacer For Knee Joint Raw Material

Table 61. Key Suppliers of Raw Materials



- Table 62. Temporary Spacer For Knee Joint Distributors List
- Table 63. Temporary Spacer For Knee Joint Customer List
- Table 64. Global Temporary Spacer For Knee Joint Sales Forecast by Region (2024-2029) & (K Units)
- Table 65. Global Temporary Spacer For Knee Joint Revenue Forecast by Region (2024-2029) & (\$ millions)
- Table 66. Americas Temporary Spacer For Knee Joint Sales Forecast by Country (2024-2029) & (K Units)
- Table 67. Americas Temporary Spacer For Knee Joint Revenue Forecast by Country (2024-2029) & (\$ millions)
- Table 68. APAC Temporary Spacer For Knee Joint Sales Forecast by Region (2024-2029) & (K Units)
- Table 69. APAC Temporary Spacer For Knee Joint Revenue Forecast by Region (2024-2029) & (\$ millions)
- Table 70. Europe Temporary Spacer For Knee Joint Sales Forecast by Country (2024-2029) & (K Units)
- Table 71. Europe Temporary Spacer For Knee Joint Revenue Forecast by Country (2024-2029) & (\$ millions)
- Table 72. Middle East & Africa Temporary Spacer For Knee Joint Sales Forecast by Country (2024-2029) & (K Units)
- Table 73. Middle East & Africa Temporary Spacer For Knee Joint Revenue Forecast by Country (2024-2029) & (\$ millions)
- Table 74. Global Temporary Spacer For Knee Joint Sales Forecast by Type (2024-2029) & (K Units)
- Table 75. Global Temporary Spacer For Knee Joint Revenue Forecast by Type (2024-2029) & (\$ Millions)
- Table 76. Global Temporary Spacer For Knee Joint Sales Forecast by Application (2024-2029) & (K Units)
- Table 77. Global Temporary Spacer For Knee Joint Revenue Forecast by Application (2024-2029) & (\$ Millions)
- Table 78. Tecre Basic Information, Temporary Spacer For Knee Joint Manufacturing Base, Sales Area and Its Competitors
- Table 79. Tecre Temporary Spacer For Knee Joint Product Portfolios and Specifications Table 80. Tecre Temporary Spacer For Knee Joint Sales (K Units), Revenue (\$ Million),
- Price (US\$/Unit) and Gross Margin (2018-2023)
- Table 81. Tecre Main Business
 Table 82. Tecre Latest Developments
- Table 83. ORMED GRUP MED?CAL Basic Information, Temporary Spacer For Knee Joint Manufacturing Base, Sales Area and Its Competitors



Table 84. ORMED GRUP MED?CAL Temporary Spacer For Knee Joint Product Portfolios and Specifications

Table 85. ORMED GRUP MED?CAL Temporary Spacer For Knee Joint Sales (K Units),

Revenue (\$ Million), Price (US\$/Unit) and Gross Margin (2018-2023)

Table 86. ORMED GRUP MED?CAL Main Business

Table 87. ORMED GRUP MED?CAL Latest Developments

Table 88. Surgival Basic Information, Temporary Spacer For Knee Joint Manufacturing

Base, Sales Area and Its Competitors

Table 89. Surgival Temporary Spacer For Knee Joint Product Portfolios and Specifications

Table 90. Surgival Temporary Spacer For Knee Joint Sales (K Units), Revenue (\$ Million), Price (US\$/Unit) and Gross Margin (2018-2023)

Table 91. Surgival Main Business

Table 92. Surgival Latest Developments

Table 93. Waldemar Link Basic Information, Temporary Spacer For Knee Joint

Manufacturing Base, Sales Area and Its Competitors

Table 94. Waldemar Link Temporary Spacer For Knee Joint Product Portfolios and Specifications

Table 95. Waldemar Link Temporary Spacer For Knee Joint Sales (K Units), Revenue (\$ Million), Price (US\$/Unit) and Gross Margin (2018-2023)

Table 96. Waldemar Link Main Business

Table 97. Waldemar Link Latest Developments

Table 98. Synimed Synergie Ing?nierie M?dicale Basic Information, Temporary Spacer

For Knee Joint Manufacturing Base, Sales Area and Its Competitors

Table 99. Synimed Synergie Ing?nierie M?dicale Temporary Spacer For Knee Joint Product Portfolios and Specifications

Table 100. Synimed Synergie Ing?nierie M?dicale Temporary Spacer For Knee Joint

Sales (K Units), Revenue (\$ Million), Price (US\$/Unit) and Gross Margin (2018-2023)

Table 101. Synimed Synergie Ing?nierie M?dicale Main Business

Table 102. Synimed Synergie Ing?nierie M?dicale Latest Developments

Table 103. G-21 Basic Information, Temporary Spacer For Knee Joint Manufacturing

Base, Sales Area and Its Competitors

Table 104. G-21 Temporary Spacer For Knee Joint Product Portfolios and Specifications

Table 105. G-21 Temporary Spacer For Knee Joint Sales (K Units), Revenue (\$ Million),

Price (US\$/Unit) and Gross Margin (2018-2023)

Table 106. G-21 Main Business

Table 107. G-21 Latest Developments

Table 108. Ortho Development Basic Information, Temporary Spacer For Knee Joint



Manufacturing Base, Sales Area and Its Competitors

Table 109. Ortho Development Temporary Spacer For Knee Joint Product Portfolios and Specifications

Table 110. Ortho Development Temporary Spacer For Knee Joint Sales (K Units),

Revenue (\$ Million), Price (US\$/Unit) and Gross Margin (2018-2023)

Table 111. Ortho Development Main Business

Table 112. Ortho Development Latest Developments

Table 113. Biomet Basic Information, Temporary Spacer For Knee Joint Manufacturing Base, Sales Area and Its Competitors

Table 114. Biomet Temporary Spacer For Knee Joint Product Portfolios and Specifications

Table 115. Biomet Temporary Spacer For Knee Joint Sales (K Units), Revenue (\$ Million), Price (US\$/Unit) and Gross Margin (2018-2023)

Table 116. Biomet Main Business

Table 117. Biomet Latest Developments

Table 118. Exactech Basic Information, Temporary Spacer For Knee Joint

Manufacturing Base, Sales Area and Its Competitors

Table 119. Exactech Temporary Spacer For Knee Joint Product Portfolios and Specifications

Table 120. Exactech Temporary Spacer For Knee Joint Sales (K Units), Revenue (\$ Million), Price (US\$/Unit) and Gross Margin (2018-2023)

Table 121. Exactech Main Business

Table 122. Exactech Latest Developments

Table 123. Aditi Corporation Basic Information, Temporary Spacer For Knee Joint Manufacturing Base, Sales Area and Its Competitors

Table 124. Aditi Corporation Temporary Spacer For Knee Joint Product Portfolios and Specifications

Table 125. Aditi Corporation Temporary Spacer For Knee Joint Sales (K Units),

Revenue (\$ Million), Price (US\$/Unit) and Gross Margin (2018-2023)

Table 126. Aditi Corporation Main Business

Table 127. Aditi Corporation Latest Developments



List Of Figures

LIST OF FIGURES

- Figure 1. Picture of Temporary Spacer For Knee Joint
- Figure 2. Temporary Spacer For Knee Joint Report Years Considered
- Figure 3. Research Objectives
- Figure 4. Research Methodology
- Figure 5. Research Process and Data Source
- Figure 6. Global Temporary Spacer For Knee Joint Sales Growth Rate 2018-2029 (K Units)
- Figure 7. Global Temporary Spacer For Knee Joint Revenue Growth Rate 2018-2029 (\$ Millions)
- Figure 8. Temporary Spacer For Knee Joint Sales by Region (2018, 2022 & 2029) & (\$ Millions)
- Figure 9. Product Picture of Prefabricated
- Figure 10. Product Picture of Homemade Type
- Figure 11. Global Temporary Spacer For Knee Joint Sales Market Share by Type in 2022
- Figure 12. Global Temporary Spacer For Knee Joint Revenue Market Share by Type (2018-2023)
- Figure 13. Temporary Spacer For Knee Joint Consumed in Knee Prosthesis Infection
- Figure 14. Global Temporary Spacer For Knee Joint Market: Knee Prosthesis Infection (2018-2023) & (K Units)
- Figure 15. Temporary Spacer For Knee Joint Consumed in Knee Replacement Surgery
- Figure 16. Global Temporary Spacer For Knee Joint Market: Knee Replacement Surgery (2018-2023) & (K Units)
- Figure 17. Global Temporary Spacer For Knee Joint Sales Market Share by Application (2022)
- Figure 18. Global Temporary Spacer For Knee Joint Revenue Market Share by Application in 2022
- Figure 19. Temporary Spacer For Knee Joint Sales Market by Company in 2022 (K Units)
- Figure 20. Global Temporary Spacer For Knee Joint Sales Market Share by Company in 2022
- Figure 21. Temporary Spacer For Knee Joint Revenue Market by Company in 2022 (\$ Million)
- Figure 22. Global Temporary Spacer For Knee Joint Revenue Market Share by Company in 2022



- Figure 23. Global Temporary Spacer For Knee Joint Sales Market Share by Geographic Region (2018-2023)
- Figure 24. Global Temporary Spacer For Knee Joint Revenue Market Share by Geographic Region in 2022
- Figure 25. Americas Temporary Spacer For Knee Joint Sales 2018-2023 (K Units)
- Figure 26. Americas Temporary Spacer For Knee Joint Revenue 2018-2023 (\$ Millions)
- Figure 27. APAC Temporary Spacer For Knee Joint Sales 2018-2023 (K Units)
- Figure 28. APAC Temporary Spacer For Knee Joint Revenue 2018-2023 (\$ Millions)
- Figure 29. Europe Temporary Spacer For Knee Joint Sales 2018-2023 (K Units)
- Figure 30. Europe Temporary Spacer For Knee Joint Revenue 2018-2023 (\$ Millions)
- Figure 31. Middle East & Africa Temporary Spacer For Knee Joint Sales 2018-2023 (K Units)
- Figure 32. Middle East & Africa Temporary Spacer For Knee Joint Revenue 2018-2023 (\$ Millions)
- Figure 33. Americas Temporary Spacer For Knee Joint Sales Market Share by Country in 2022
- Figure 34. Americas Temporary Spacer For Knee Joint Revenue Market Share by Country in 2022
- Figure 35. Americas Temporary Spacer For Knee Joint Sales Market Share by Type (2018-2023)
- Figure 36. Americas Temporary Spacer For Knee Joint Sales Market Share by Application (2018-2023)
- Figure 37. United States Temporary Spacer For Knee Joint Revenue Growth 2018-2023 (\$ Millions)
- Figure 38. Canada Temporary Spacer For Knee Joint Revenue Growth 2018-2023 (\$ Millions)
- Figure 39. Mexico Temporary Spacer For Knee Joint Revenue Growth 2018-2023 (\$ Millions)
- Figure 40. Brazil Temporary Spacer For Knee Joint Revenue Growth 2018-2023 (\$ Millions)
- Figure 41. APAC Temporary Spacer For Knee Joint Sales Market Share by Region in 2022
- Figure 42. APAC Temporary Spacer For Knee Joint Revenue Market Share by Regions in 2022
- Figure 43. APAC Temporary Spacer For Knee Joint Sales Market Share by Type (2018-2023)
- Figure 44. APAC Temporary Spacer For Knee Joint Sales Market Share by Application (2018-2023)
- Figure 45. China Temporary Spacer For Knee Joint Revenue Growth 2018-2023 (\$



Millions)

Figure 46. Japan Temporary Spacer For Knee Joint Revenue Growth 2018-2023 (\$ Millions)

Figure 47. South Korea Temporary Spacer For Knee Joint Revenue Growth 2018-2023 (\$ Millions)

Figure 48. Southeast Asia Temporary Spacer For Knee Joint Revenue Growth 2018-2023 (\$ Millions)

Figure 49. India Temporary Spacer For Knee Joint Revenue Growth 2018-2023 (\$ Millions)

Figure 50. Australia Temporary Spacer For Knee Joint Revenue Growth 2018-2023 (\$ Millions)

Figure 51. China Taiwan Temporary Spacer For Knee Joint Revenue Growth 2018-2023 (\$ Millions)

Figure 52. Europe Temporary Spacer For Knee Joint Sales Market Share by Country in 2022

Figure 53. Europe Temporary Spacer For Knee Joint Revenue Market Share by Country in 2022

Figure 54. Europe Temporary Spacer For Knee Joint Sales Market Share by Type (2018-2023)

Figure 55. Europe Temporary Spacer For Knee Joint Sales Market Share by Application (2018-2023)

Figure 56. Germany Temporary Spacer For Knee Joint Revenue Growth 2018-2023 (\$ Millions)

Figure 57. France Temporary Spacer For Knee Joint Revenue Growth 2018-2023 (\$ Millions)

Figure 58. UK Temporary Spacer For Knee Joint Revenue Growth 2018-2023 (\$ Millions)

Figure 59. Italy Temporary Spacer For Knee Joint Revenue Growth 2018-2023 (\$ Millions)

Figure 60. Russia Temporary Spacer For Knee Joint Revenue Growth 2018-2023 (\$ Millions)

Figure 61. Middle East & Africa Temporary Spacer For Knee Joint Sales Market Share by Country in 2022

Figure 62. Middle East & Africa Temporary Spacer For Knee Joint Revenue Market Share by Country in 2022

Figure 63. Middle East & Africa Temporary Spacer For Knee Joint Sales Market Share by Type (2018-2023)

Figure 64. Middle East & Africa Temporary Spacer For Knee Joint Sales Market Share by Application (2018-2023)



Figure 65. Egypt Temporary Spacer For Knee Joint Revenue Growth 2018-2023 (\$ Millions)

Figure 66. South Africa Temporary Spacer For Knee Joint Revenue Growth 2018-2023 (\$ Millions)

Figure 67. Israel Temporary Spacer For Knee Joint Revenue Growth 2018-2023 (\$ Millions)

Figure 68. Turkey Temporary Spacer For Knee Joint Revenue Growth 2018-2023 (\$ Millions)

Figure 69. GCC Country Temporary Spacer For Knee Joint Revenue Growth 2018-2023 (\$ Millions)

Figure 70. Manufacturing Cost Structure Analysis of Temporary Spacer For Knee Joint in 2022

Figure 71. Manufacturing Process Analysis of Temporary Spacer For Knee Joint

Figure 72. Industry Chain Structure of Temporary Spacer For Knee Joint

Figure 73. Channels of Distribution

Figure 74. Global Temporary Spacer For Knee Joint Sales Market Forecast by Region (2024-2029)

Figure 75. Global Temporary Spacer For Knee Joint Revenue Market Share Forecast by Region (2024-2029)

Figure 76. Global Temporary Spacer For Knee Joint Sales Market Share Forecast by Type (2024-2029)

Figure 77. Global Temporary Spacer For Knee Joint Revenue Market Share Forecast by Type (2024-2029)

Figure 78. Global Temporary Spacer For Knee Joint Sales Market Share Forecast by Application (2024-2029)

Figure 79. Global Temporary Spacer For Knee Joint Revenue Market Share Forecast by Application (2024-2029)



I would like to order

Product name: Global Temporary Spacer For Knee Joint Market Growth 2023-2029

Product link: https://marketpublishers.com/r/G4F4952742C5EN.html

Price: US\$ 3,660.00 (Single User License / Electronic Delivery)

If you want to order Corporate License or Hard Copy, please, contact our Customer

Service:

info@marketpublishers.com

Payment

First name:

To pay by Credit Card (Visa, MasterCard, American Express, PayPal), please, click button on product page https://marketpublishers.com/r/G4F4952742C5EN.html

To pay by Wire Transfer, please, fill in your contact details in the form below:

Last Haine.	
Email:	
Company:	
Address:	
City:	
Zip code:	
Country:	
Tel:	
Fax:	
Your message:	
	**All fields are required
	Custumer signature

Please, note that by ordering from marketpublishers.com you are agreeing to our Terms & Conditions at https://marketpublishers.com/docs/terms.html

To place an order via fax simply print this form, fill in the information below and fax the completed form to +44 20 7900 3970